Washington State Department of Transportation (WSDOT)

801 Alaskan Way Seattle, WA 98104 (206)515-3401

Modal Information


Chief Executive Officer: Paul Green, Director/CEO ID Number: 0035

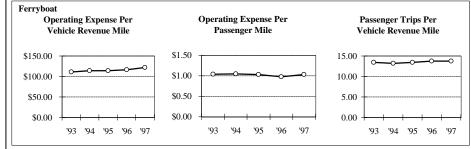
System Wide Information

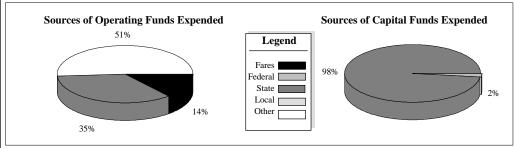
General Information		Financial Information			
Urbanized Area (UZA) Statistics - 1990 Census		Sources of Operating Funds Expended			
Seattle, WA		Passenger Fares	\$17,434,343		
Square Miles	588	Local Funds	0		
Population	1,744,086	State Funds	43,000,000		
Population Ranking Out of 405 UZA's	18	Federal Assistance	0		
Other UZA's Served:	60	Other Funds	62,826,400		
		Total Operating Funds Expended	\$123,260,743		
Service Area Statistics					
Square Miles	101				
Population	3,004,400	Summary of Operating Expenses			
		Salaries/Wages/Benefits	\$82,546,144		
Service Consumption		Materials & Supplies	32,757,669		
Annual Passenger Miles	119,352,156	Purchased Transportation	0		
Annual Unlinked Trips	13,968,253	Other Operating Expenses	7,956,930		
Average Weekday Unlinked Trips	32,266	Total Operating Expenses	\$123,260,743		
Average Saturday Unlinked Trips	39,083				
Average Sunday Unlinked Trips	32,436	Reconciling Cash Expenditures	\$0		
Service Supplied					
Annual Vehicle Revenue Miles	1,013,714	Sources of Capital Funds Expended			
Annual Vehicle Revenue Hours	126,028	Local Funds	\$0		
Total Fleet	24	State Funds	124,272,018		
Vehicles Operated in Maximum Service	24	Federal Assistance	2,912,000		
Base Period Requirement	16	Total Capital Funds Expended	\$127,184,018		
Which County I'm Markey County		Harris of Constant Francis			

Vehicles Operated in Maximum Service Uses of Capital Funds

	Directly Operated	Purchased Transportation		Rolling Stock	Facilities and Other	Total
Ferryboat	24	0	Ferryboat	\$99,049,662	\$28,134,356	\$127,184,018







Source: 1997 National Transit Database