Everett Transit (ET)

3225 Cedar Street Everett, WA 98201 (425)257-8806

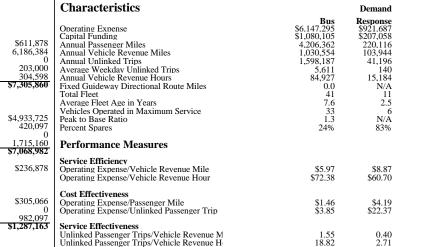
Chief Executive Officer: Kenneth C. Housden, Transportation Services Director ID Number: 0005 **Modal Information**

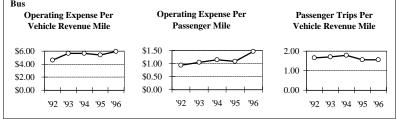
System Wide Information

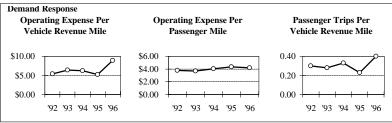
General Information Urbanized Area (UZA) Statistics - 1990 Census		Financial Information		
		Sources of Operating Funds Expended		
Seattle, WA	500	Passenger Fares	\$611,878	1
Square Miles	588	Local Funds	6,186,384	1
Population Problem Octobrill 405 UZA	1,744,086	State Funds	202.000	1
Population Ranking Out of 405 UZA	18	Federal Assistance	203,000	1
		Other Funds	304,598	1
C		Total Operating Funds Expended	\$7,305,860	1
Service Area Statistics	20			
Square Miles	30 78.240	Commons of Onesoting Francisco		4
Population	78,240	Summary of Operating Expenses	E4 022 725	`
Commiss Communities		Salaries/Wages/Benefits	\$4,933,725	ŀ
Service Consumption	1 126 179	Materials & Supplies	420,097	ŀ
Annual Passenger Miles	4,426,478	Purchased Transportation	1.715.160	١.
Annual Unlinked Trips	1,639,383	Other Operating Expenses	1,715,160	IJ
Average Weekday Unlinked Trips	5,751	Total Operating Expenses	\$7,068,982	١.
Average Saturday Unlinked Trips	2,235	D	6007.070	1
Average Sunday Unlinked Trips	997	Reconciling Cash Expenditures	\$236,878	9
C				(
Service Supplied	1 124 400	C		Ι.
Annual Vehicle Revenue Miles	1,134,498	Sources of Capital Funds Expended	E205.066	9
Annual Vehicle Revenue Hours	100,111	Local Funds	\$305,066	19
Total Fleet	52	State Funds	0	1
Vehicles Operated in Maximum Serv	39	Federal Assistance	982,097	١.
Base Period Requirement	25	Total Capital Funds Expended	\$1,287,163	1.5

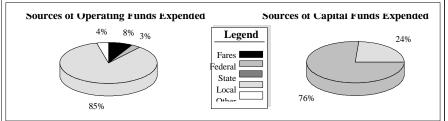
Vehicles Operated in Maximum Service **Uses of Capital Funds**

	Directly Operated Tr	Purchased ansportation		Rolling Stock	Facilities and Other	Total
Bus	33	0	Bus	\$920,856	\$159,249	\$1,080,105
Demand Response	6	0	Demand Respon	194,476	12,582	207,058
Total	39	0	Total	\$1,115,332	\$171,831	\$1,287,163









Source: 1996 National Transit Database