U.S. Department of Justice Particle Alcohol, Tobacco, Firearms and Explosives		National Trades Contact	OMB No. 1140-0043
		National Tracing Center	race
	and the second second	- man and a man	D
Contractor of the local division of the loca	Sector of Concession of the last		The second second
		10100	
	All and the second second		and the second se
	Local District		Contraction of the
Ter operations	D		
Part II - Crime Code Inform			
2a. NCIC Crime Code**: 2	b. Project Code, Project Title Fr Initia	tive (If you to obtain a)	
	Branch, ATF National Trac		101
Part III - ATF Agent Reque 3a. Organization Code*		3c. ATF Sp	THEFT A
Sa. Organization Code	3b. Phone Number: Fax Number: E-Mail:	JC. AIT S	I have a second
3d. Badge Number	3e. ATF Case Number	3f. Field Office	
Part IV - Other Agency Red	uesting Trace	100	Contraction .
4a. ORI Number*	4b. Phone Number: Fax Number: E-Mail:	4c. Other Agency Officer's	
4d. Badge Number	4e. Other Agency Case Number	4f. Department/Unit	
4g. Mailing Address			E(V)E
			ALC: NOT THE REAL PROPERTY OF
Part V - Firearms Informat 5a. Serial Number* (From)		yes, complete Sc. Firearms Manufacturer	THE PARTY NUMBER
	Part IX) Yes		
5d. Type*	5e. Caliber* 5f. Mo	del* 5g. Country of Origin* (Impo	orter required if other than U.S.)
5h. Importer*	5i. Add	itional Markings	
Part VI - Possessor Informa 6a. Name (Last, First, Mida			
Un. Panie (Lusi, Pirsi, Shu	ie, sujjavj		
6b. Alias (If given) (Last, F	irst, Middle, Suffix)		6c. Alias Date of Birth
6d. Height 6e. Weig	zht 6f. Sex 6g. Race (Check one on	5.)	6h. Address - Route Numb
ou. neight be, weij	American Indian or Ala	skan Native Asian	on. Address - Route Num
p			and the second s
Res and a second			200
6i. Apt.)			S
fon Con			A COLORIZATION OF THE OWNER OWNER OF THE OWNER OWNE
2			
Ý		ID Typ	pe/State
GI. Apt. 7			A 100 K (Conc. 2010)
			ATF E-Form 3312.1 Revised January 2007





Department of Justice Bureau of Alcohol, Tobacco, Firearms and Explosives

Office of Strategic Intelligence and Information Data Source: Firearms Tracing System

January 1, 2008 – December 31, 2008



ATF Firearms Trace Data Disclaimer



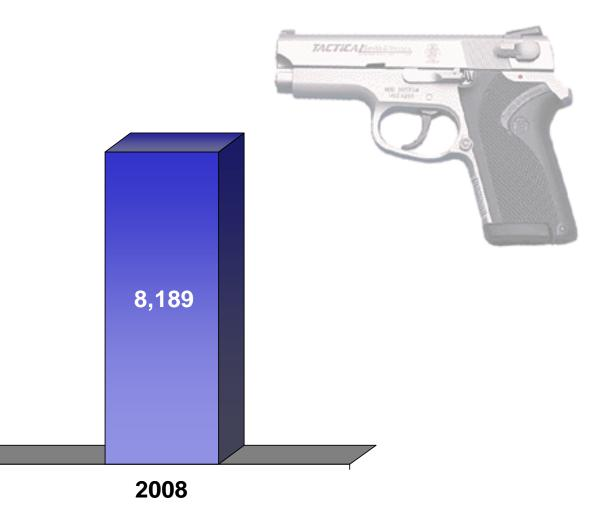
Public L. No. 110-161, Consolidated Appropriations Act of 2008, Sec. 518

(1) Firearm traces are designed to assist law enforcement authorities in conducting investigations by tracking the sale and possession of specific firearms. Law enforcement agencies may request firearms traces for any reason, and those reasons are not necessarily reported to the Federal Government. Not all firearms used in crime are traced and not all firearms traced are used in crime.

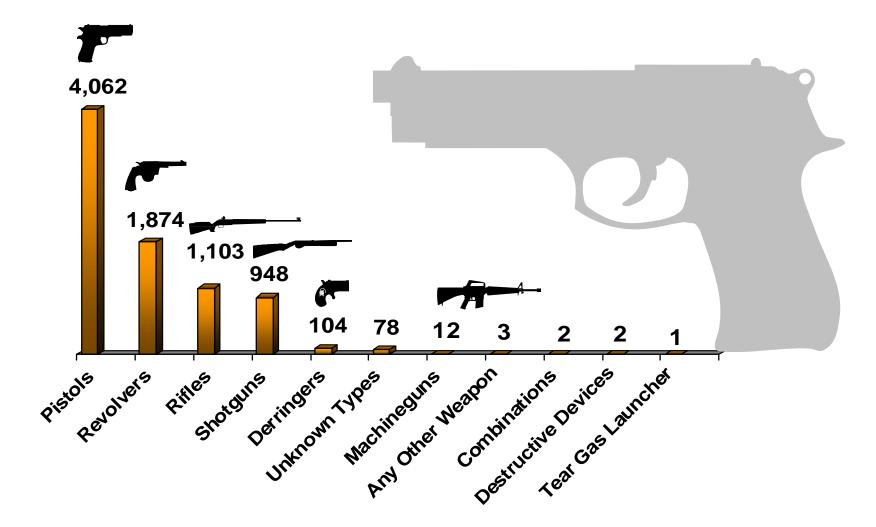
(2) Firearms selected for tracing are not chosen for purposes of determining which types, makes or models of firearms are used for illicit purposes. The firearms selected do not constitute a random sample and should not be considered representative of the larger universe of all firearms used by criminals, or any subset of that universe. Firearms are normally traced to the first retail seller, and sources reported for firearms traced do not necessarily represent the sources or methods by which firearms in general are acquired for use in crime.



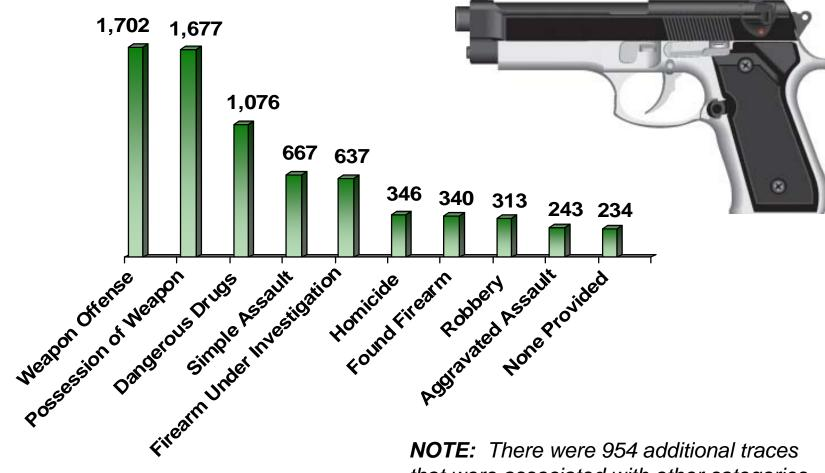
Total Number of Firearms Recovered and Traced in Tennessee by Calendar Year



Firearm Types with a Tennessee Recovery January 1, 2008 – December 31, 2008



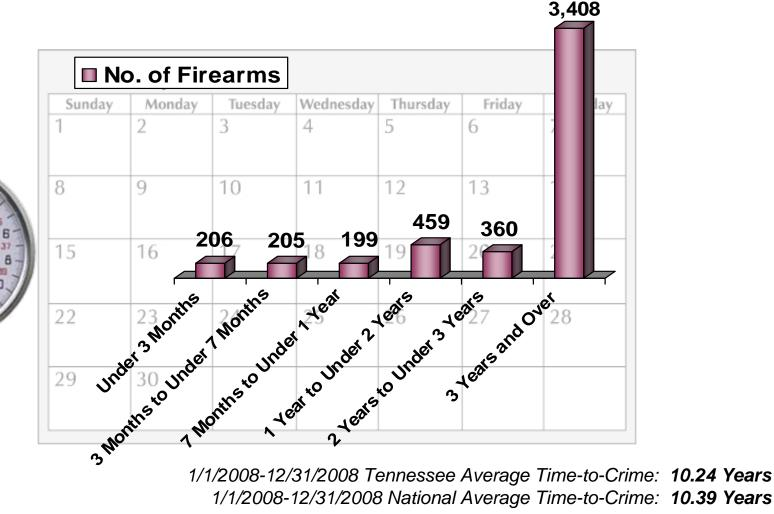
Top Categories Reported on Firearm Traces with a Tennessee Recovery January 1, 2008 – December 31, 2008



that were associated with other categories.

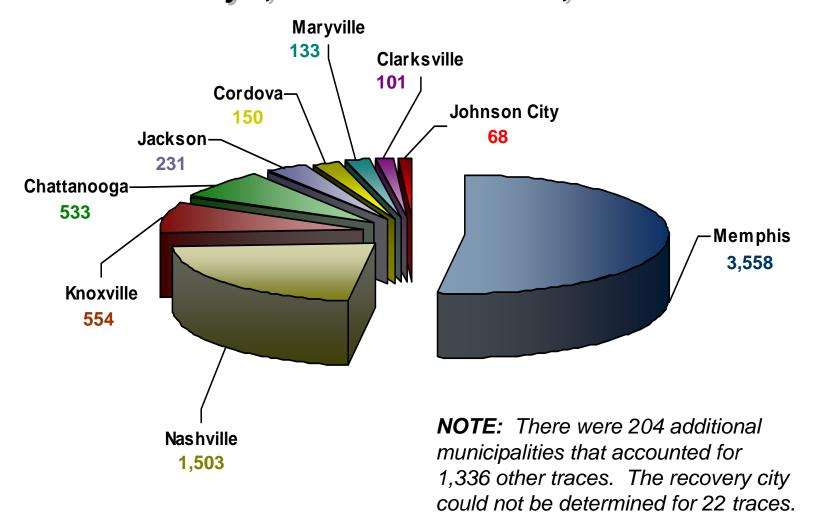
Top 15 Source States for Firearms with a Tennessee Recovery January 1, 2008 – December 31, 2008 40 **43 43** 36 33 127 61 3,327 115 374 150 **208** 57 **76 NOTE:** An additional 33 states 81 accounted for 258 other traces. The source state was identified in 5.029 total traces.

Time-To-Crime Rates for Firearms with a **Tennessee Recovery** January 1, 2008 – December 31, 2008



1/1/2008-12/31/2008 National Average Time-to-Crime: 10.39 Years

Top Recovery Cities for Firearms with a Tennessee Recovery January 1, 2008 – December 31, 2008



Analytical Criteria Used to Compile the Enclosed Statistics

Total Number of Firearms Recovered and Traced

•Includes traces with a recovery state of Tennessee. Traces in which the recovery state was not provided were included when the requesting agency state was equal to Tennessee.

•Includes Firearms Recovered and Traced between 1/1/2008 – 12/31/2008, or, if the recovery date was blank, the trace entry date was between 1/1/2008 – 12/31/2008.

•Duplicate traces, Firearms Not Recovered, Gun Buyback and Firearms Turned In are not included in this figure.

•Data was extracted from the Firearms Tracing System (FTS) on May 19, 2009.

Firearm Types with a Tennessee Recovery

•Includes same criteria as Total Number of Firearms Recovered and Traced.

Top Categories Reported on Firearm Traces with a Tennessee Recovery

•Includes same criteria as Total Number of Firearms Recovered and Traced.

Top Source States for Firearms with a Tennessee Recovery

Includes same criteria as Total Number of Firearms Recovered and Traced.Traces must identify a purchaser and the state in which the final dealer is located.

Time-to-Crime Rates for Firearms with a Tennessee Recovery

•Includes same criteria as Total Number of Firearms Recovered and Traced.

•Traces must identify a purchaser.

•Time-to-Crime was calculated for those traces in which the purchase date could be subtracted from the recovery date.

Top Recovery Cities for Firearms with a Tennessee Recovery

•Includes same criteria as Total Number of Firearms Recovered and Traced.

•Includes traces with a recovery city, or, if the recovery city was not provided, the requesting agency had jurisdiction only within that city.