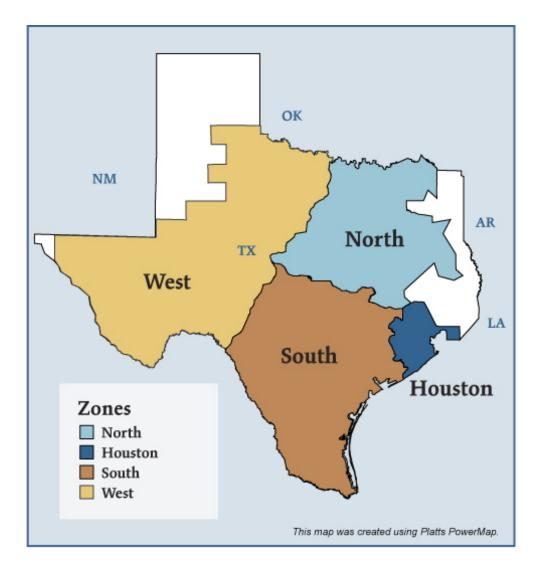
# **Texas (ERCOT) Electric Market Zones**



### **Texas Electric Market: Overview and Focal Points**

### Federal Energy Regulatory Commission • Market Oversight @ FERC.gov

### **Overview**

### Geography

States covered: Most of Texas

Reliability regions: Electric Reliability Council of Texas (ERCOT)

Balancing authority: Electric Reliability Council of Texas (ERCOT)

Zones: Houston, North, South, West.

### **RTO/ISO**

ERCOT schedules and centrally dispatches the grid within a single control area, ensures transmission reliability and wholesale open access, and manages financial settlement in the wholesale power market. It also administers the Texas competitive retail market, including customer switching. ERCOT operates wholesale markets for:

- Balancing energy
- Ancillary service markets with zonal congestion management.

Market participants trade electricity bilaterally directly, through brokers and through the IntercontinentalExchange (ICE). Physical products predominantly use the ERCOT hub pricing point, but physical and financial products priced at the four ERCOT zones are also traded.

ERCOT 2006 State of the Markets Report

Market Monitors: Dan Jones of Potomac Economics – Independent Market Monitor, ERCOT Jess Totten, Design Oversight and Pam Whittington Enforcement Oversight, PUC of Texas

### **Texas Electric Market: Overview and Focal Points**

### Federal Energy Regulatory Commission • Market Oversight @ FERC.gov

### **Generation/Supply**

Marginal fuel type: Coal and natural gas

Generating capacity (summer 2007): 71,244 MW

Capacity reserve (summer 2007): 8,744 MW

Reserve margin (summer 2007): 14%

As of December 2007, ERCOT expects reserve margins to be 13.1% in 2008 and 12.1% in 2009.

### Demand

All time peak demand: 62.5 GW (set August 13, 2007)

Peak demand growth: 0.0% (2006–2007)

Summer Peak Demand (GW): 60.2 (2005) 62.3 (2006) 62.5 (2007)

Source: PUC of Texas

## **Texas Electric Market: Overview and Focal Points**

#### Federal Energy Regulatory Commission • Market Oversight @ FERC.gov

#### Prices

Annual Average Real-Time Price at ERCOT North Hub **2004** \$42.33/MWh **2005** \$66.47/MWh **2006** \$51.39/MWh **2007** \$51.96/MWh

### Interconnections/Seams

The ERCOT control area is not synchronously connected to the Eastern or Western Interconnection (it is a separate interconnection) but it can exchange about 1,100 MW with SPP and Mexico through DC links. An additional 250 MW of exchange capacity with Mexico came online in 2007.

# **Supply and Demand Statistics for Texas**

Supply Demand Statistics				
	2004	2005	2006	2007
Summer Generating Capacity MW	75,056	69,380	70,756	71,244
Summer Peak Demand MW	58,506	60,214	62,339	62,500
Summer Reserves MW	15,324	9,166	8,417	8,744
Summer Reserve Margin:	26%	15%	14%	14%
Annual Load (GWh):	289,113	299,227	NA	NA
Annual Net Generation GWh	NA	NA	NA	NA

**Texas Electric Market: Annual Bilateral Prices** 

Federal Energy Regulatory Commission • Market Oversight @ FERC.gov

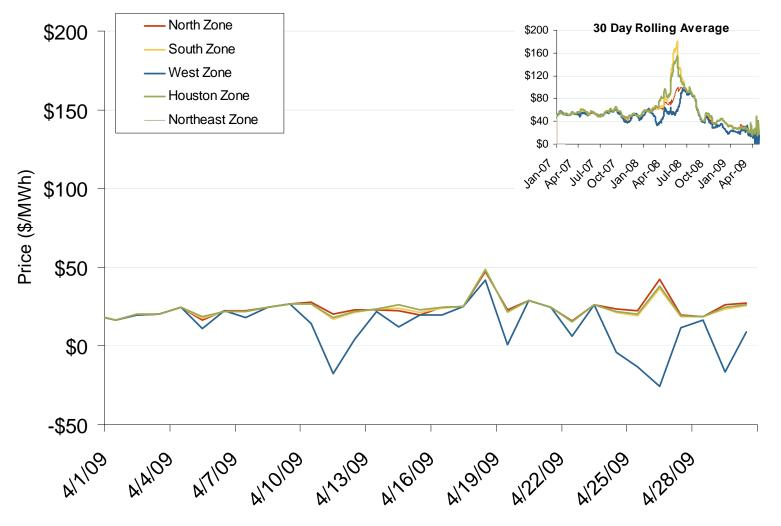
# **Annual Average Bilateral Prices**

Annual Average Day Ahead On Peak Prices	(\$/MWh)					
	2004	2005	2006	2007	2008	5-Year Avg
SPP North	\$45.19	\$67.44	\$55.84	\$60.21	\$68.77	\$59.48
ERCOT North	\$49.55	\$77.14	\$61.03	\$59.53	\$73.42	\$64.13

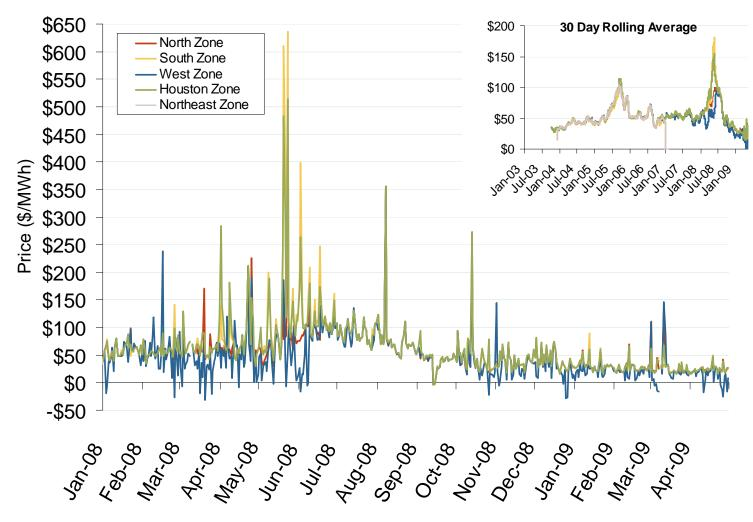
#### **Texas Electric Market: Last Month's RTO Prices**

Federal Energy Regulatory Commission • Market Oversight @ FERC.gov

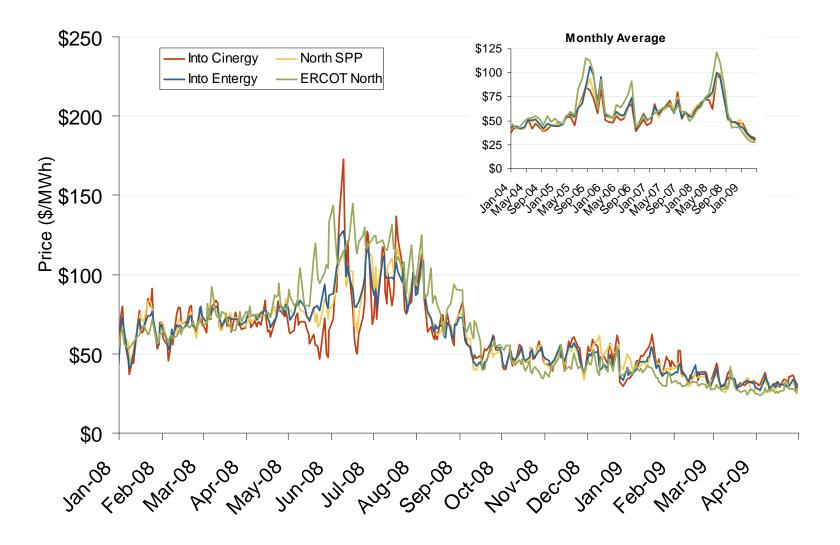
# **Daily Average of ERCOT Real Time Prices - All Hours**



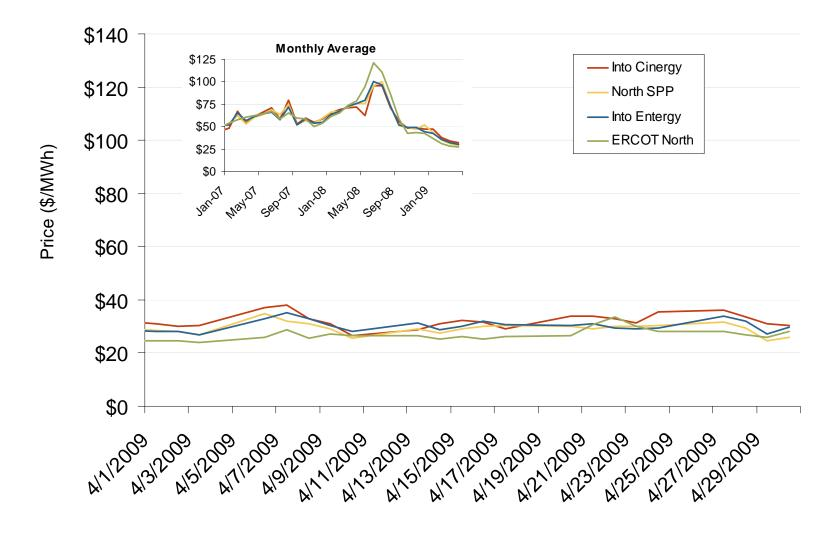
# **Daily Average of ERCOT Real Time Prices - All Hours**



# Midwestern Daily Bilateral Day-Ahead On-Peak Prices



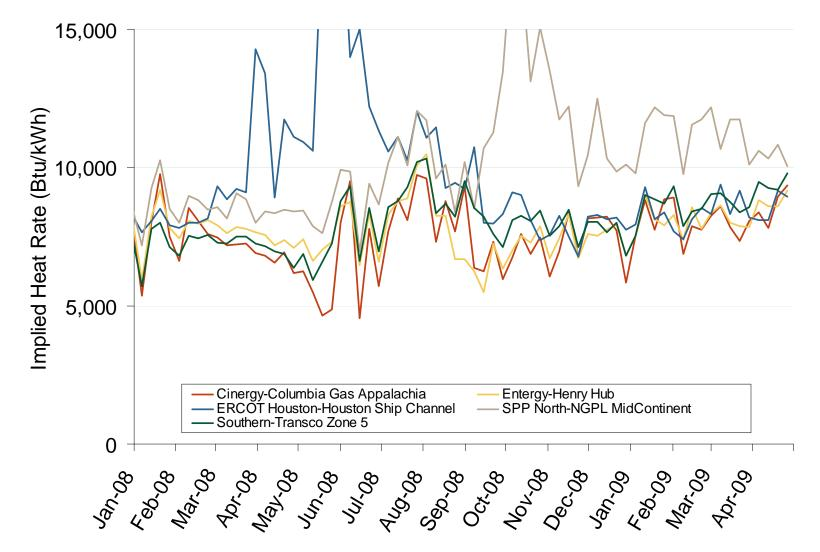
# Midwestern Daily Bilateral Day-Ahead On-Peak Prices



**Texas Electric Market: South Central Implied Heat Rates** 

Federal Energy Regulatory Commission • Market Oversight @ FERC.gov

# Implied Heat Rates at South Central Trading Points Weekly Averages

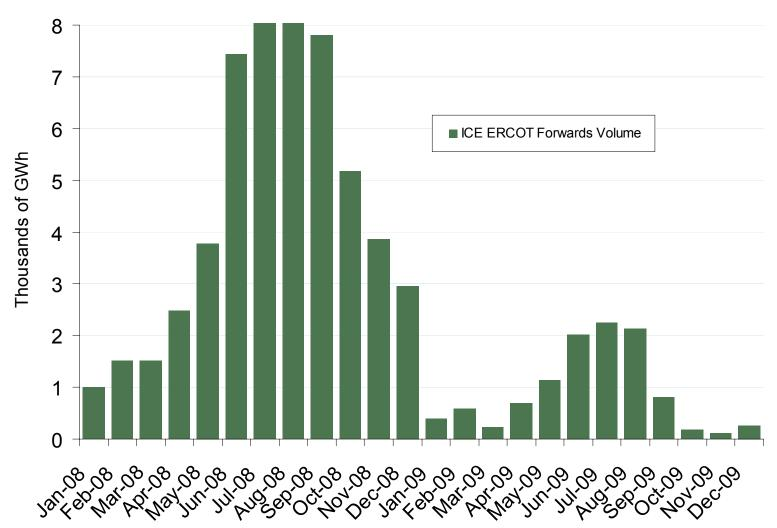


Source: Derived from Platts data

#### **Texas Electric Market: Physical Market Volumes**

Federal Energy Regulatory Commission • Market Oversight @ FERC.gov

## **ERCOT Forwards Volume**

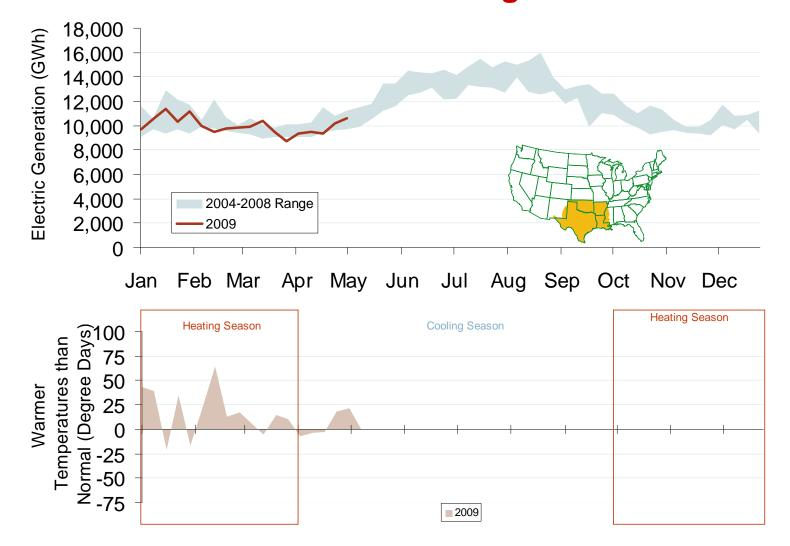


Source: Derived from *ICE* data. ICE forwards (physical) volume for ERCOT include on-peak monthly, dual month, quarterly, and calendar year contracts traded for each month.

### **Texas Electric Market: Generation Output and Temperatures**

Federal Energy Regulatory Commission • Market Oversight @ FERC.gov

# Weekly Electric Generation Output and Temperatures South Central Region



Source: Derived from EEI and NOAA data.