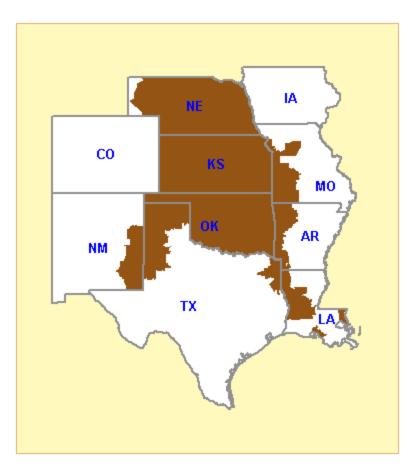
Federal Energy Regulatory Commission • Market Oversight • <u>www.ferc.gov/oversight</u>

Southwest Power Pool (SPP) Electric Region



Southwest Power Pool Electric Market: Overview and Focal Points

Federal Energy Regulatory Commission • Market Oversight • <u>www.ferc.gov/oversight</u>

Overview

Geography

On April 1, 2009, SPP added a new municipal member, Lincoln Electric System (LES); and two new state agencies, Nebraska Public Power District (NPPD) and Omaha Public Power District (OPPD).

States covered: Kansas, Oklahoma, most of Nebraska, and parts of New Mexico, Texas, Louisiana, Missouri, Mississippi and Arkansas

Reliability region: Southwest Power Pool (SPP)

Balancing authorities: Balancing authorities are responsible for managing the minute-to-minute supply/demand balance for electricity within their borders to assure reliability. The SPP regional footprint is comprised of 16 balancing authorities:

CSWS - (AEPW) American Electric Power West *	CLEC - CLECO Power
EDE - Empire District Electric	GRDA - Grand River Dam Authority
INDN - Independence Power & Light	KACY - Kansas City Board of Public Utilities
KCPL - Kansas City Power & Light	LAFA - City of Lafayette, Louisiana
LEPA - Louisiana Energy & Power Authority	MPS - KCP&L Greater Missouri Operations
OKGE - OG+E Electric Services	SECI - Sunflower Electric
SPA - Southwestern Power Administration	SPS - Southwestern Public Service
WR - Westar Energy	WFEC - Western Farmers Electric Cooperative

* Formerly Central and South West Services

There are five different SPP footprints: Regional Entity, Reserve Sharing Group, Reliability Coordinator (RC) Area, Regional Transmission Organization/Tariff, EIS Market Region. More information regarding these footprints is available at: http://www.spp.org/publications/SPP_Footprints.pdf

Southwest Power Pool Electric Market: Overview and Focal Points

Federal Energy Regulatory Commission • Market Oversight • www.ferc.gov/oversight

RTO/ISO

Southwest Power Pool (SPP) (granted RTO status in 2004) provides transmission service on the transmission facilities owned by its members and operates the region's real-time energy imbalance service (EIS) market. Market participants trade physical electricity bilaterally, either directly or through brokers, and through the EIS market.

SPP 2008 State of the Markets Report

Market Monitor:

Richard Dillon – Director, Market Development & Analysis Boston Pacific Company, Inc. – External Market Advisor

Generation/Supply

Marginal fuel type: Natural gas (55%) and coal (35%) Firm generating capacity - summer 2008: 50,600 MW Capacity reserve - summer 2008: 7,709 MW Reserve margin - summer 2008: 18%

Demand

Regional Footprint Peak Demand for 2008: 42,891 MW, reached in August. Peak Demand Growth 2007-2008: 0.7% All time peak demand: Reliability Footprint: 43.3 GW (set August 14, 2007) Market Footprint: 35.9 GW (set August 14, 2007) In the summer of 2007 demand reached record levels due to extremely hot weather.

Southwest Power Pool Electric Market: Overview and Focal Points

Federal Energy Regulatory Commission • Market Oversight • <u>www.ferc.gov/oversight</u>

Demand (continued)

Summer Peak Demand (GW):

2004: 39.4 2005: 40.5 2006: 42.2 2007: 43.2 2008: 42.9

Spot Prices

Annual Average of Platts SPP North Daily Spot Price Index

2004: \$45.19/MWh
2005: \$67.44/MWh
2006: \$55.84/MWh
2007: \$60.21/MWh
2008: \$68.77/MWh

Locational Imbalance Prices (From SPP's Monthly

SPP 2009 Average Monthly Locational Imbalance Price (LIP)													
													2009
	Jan	Feb	Mar	Apr	May	Jun	Jul	Aug	Sep	Oct	Nov	Dec	Avg
LIP (\$/MWh)	32.5	24.9	27.4	22.2	23.7	25.8	27.8	25.7	23.3	29.9	28.3	37.9	27.44

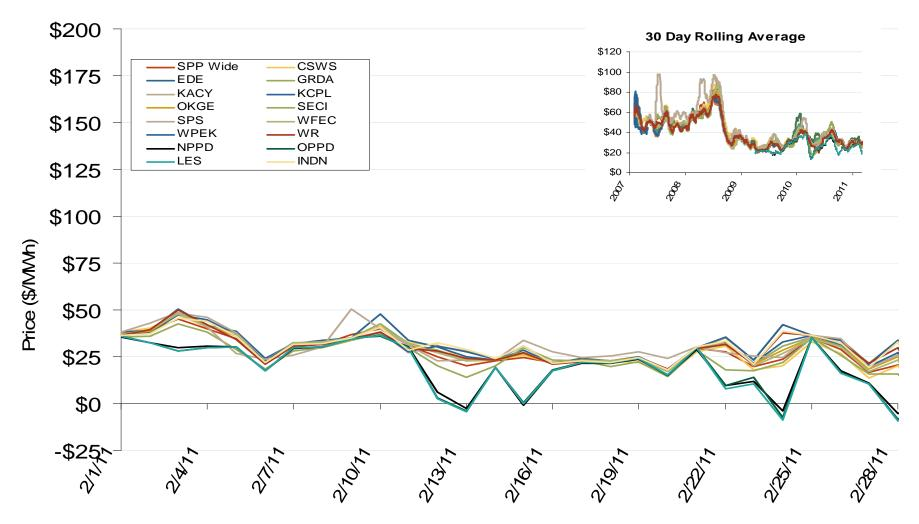
Contact Information

For specific issues regarding the Midwest Natural Gas Region please contact one of the following Analysts:

Laura Vallance – Laura.Vallance@ferc.gov

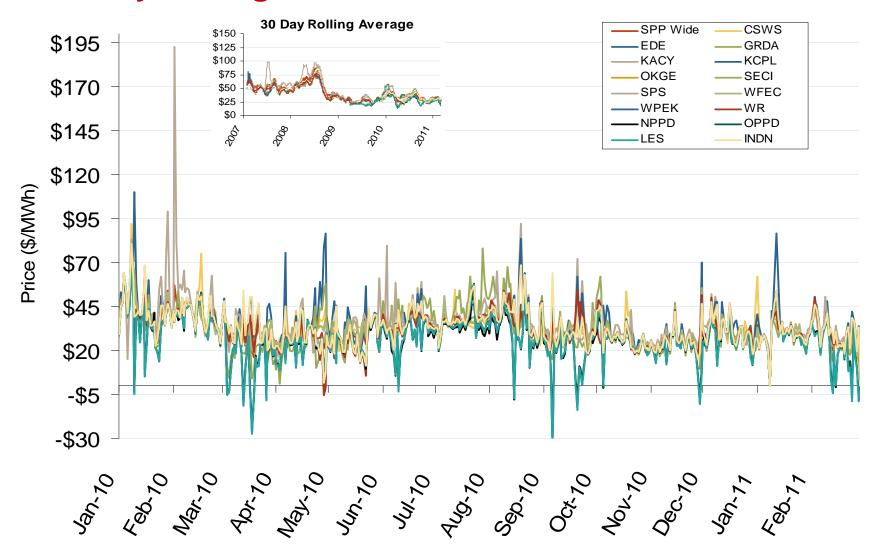
Federal Energy Regulatory Commission • Market Oversight • www.ferc.gov/oversight

Daily Average of SPP Real Time Prices - All Hours



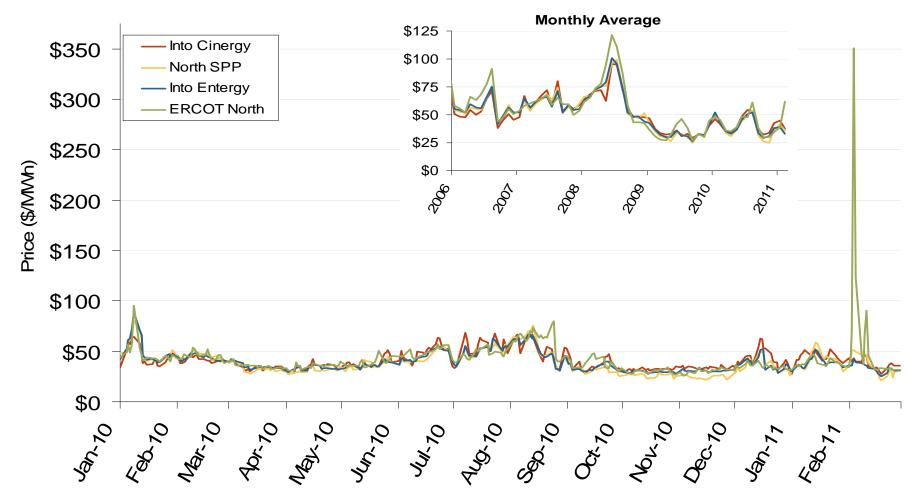
Federal Energy Regulatory Commission • Market Oversight • www.ferc.gov/oversight

Daily Average of SPP Real Time Prices - All Hours



Federal Energy Regulatory Commission • Market Oversight • www.ferc.gov/oversight

Central Daily Bilateral Day-Ahead On-Peak Prices

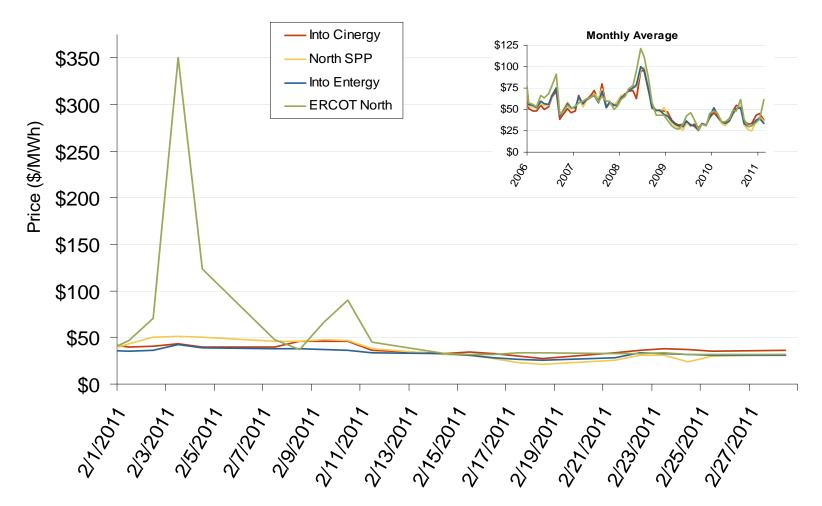


Source: Derived from Platts data.

Southwest Power Pool Electric Market: Last Month's Central Bilateral Prices

Federal Energy Regulatory Commission • Market Oversight • www.ferc.gov/oversight

Central Daily Bilateral Day-Ahead On-Peak Prices



Source: Derived from *Platts* data.

Southwest Power Pool Electric Market: Generation Output and Temperatures

Federal Energy Regulatory Commission • Market Oversight • <u>www.ferc.gov/oversight</u>

Weekly Electric Generation Output and Temperatures South Central Region



Source: Derived from *EEI* and *NOAA* data.