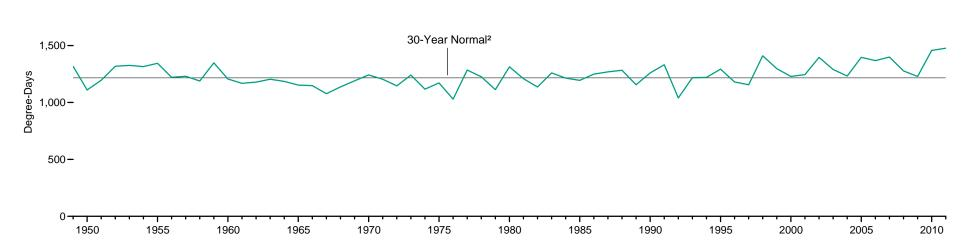
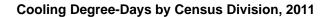
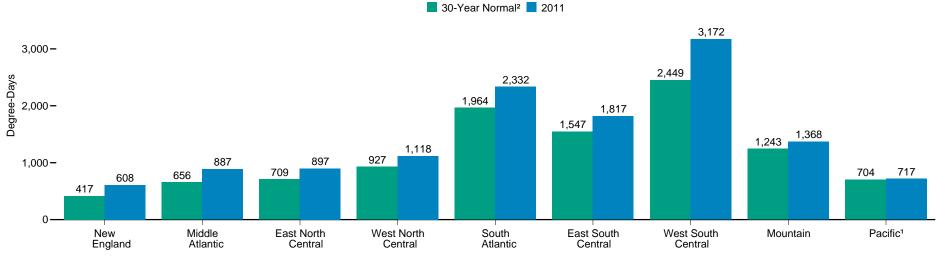


2,000-

4,000-







20 Veer Nermel<sup>2</sup> 2011

<sup>1</sup> Excludes Alaska and Hawaii.

<sup>2</sup> Based on calculations of data from 1971 through 2000.

Note: See Appendix C for map of Census divisions. Source: Table 1.10.