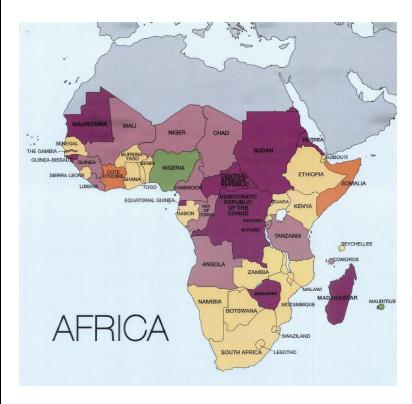
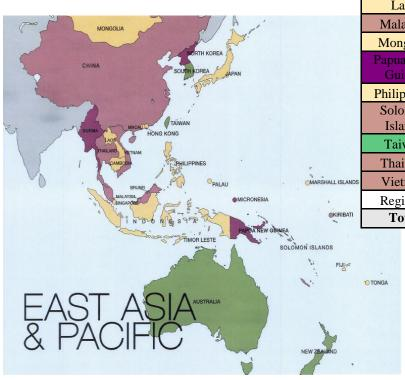
## **AF Grants Map**

Country	Amount	# of Projects
Burkina Faso	\$95,000	1
Burundi	\$250,000	1
Cameroon	\$500,000	1
Chad	\$900,000	2
Congo,		
Democratic Republic of	\$500,000	1
Congo, Republic	\$300,000	1
of the	\$300,000	1
Côte d'Ivoire	\$900,000	1
Djibouti	\$565,000	2
Ethiopia	\$500,000	1
Ghana	\$1,100,000	3
Guinea-Bissau	\$800,000	2
Mali	\$300,000	1
Niger	\$350,000	1
Nigeria	\$312,886	2
Senegal	\$400,000	2
Sierra Leone	\$618,535	1
Swaziland	\$500,000	1
Tanzania	\$1,438,000	1
Zambia	\$400,000	1
Regional	\$1,372,350	3
Total	\$12,101,771	29



# **EAP Grants Map**



Country	Amount	# of Projects
Burma	\$334,307	1
Cambodia	\$1,361,400	4
China	\$200,000	1
Fiji	\$226,767	1
Indonesia	\$2,245,933	6
Laos	\$850,000	2
Malaysia	\$200,000	1
Mongolia	\$974,400	2
Papua New Guinea	\$400,000	1
Philippines	\$2,080,000	4
Solomon Islands	\$150,000	1
Taiwan	\$178,231	1
Thailand	\$1,342,500	6
Vietnam	\$820,000	2
Regional	\$1,805,000	4
Total	\$13,168,538	37

## **EUR Grants Map**

Country	Amount	# of Projects
Albania	\$450,000	1
Armenia	\$200,000	1
Azerbaijan	\$600,000	1
Moldova	\$1,171,000	3
Montenegro	\$150,000	1
Russia	\$150,000	1
Total	\$2,721,000	8

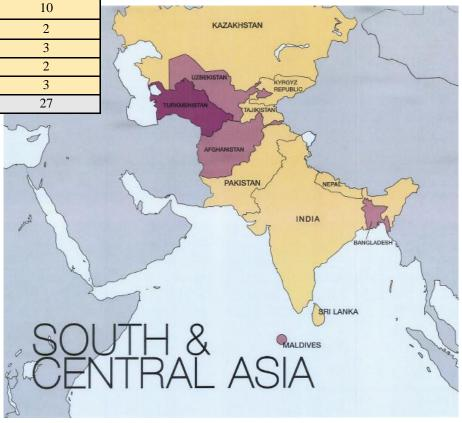


## **NEA Grants Map**

Country	Amount	# of Projects
Algeria	\$136,000	1
Bahrain	\$200,000	1
Egypt	\$1,030,000	3
Iraq	\$475,000	1
Israel	\$30,000	1
Jordan	\$975,000	2
Lebanon	\$770,000	2
Syria	\$250,000	1
Yemen	\$300,000	1
Regional	\$970,000	2
Total	\$5,136,000	15
		MOROCO
		NEA

#### **SCA Grants Map**

Country	Amount	# of Projects
Afghanistan	\$1,303,500	4
Bangladesh	\$988,000	3
India	\$3,598,934	10
Kyrgyzstan	\$600,834	2
Nepal	\$1,122,500	3
Pakistan	\$1,200,000	2
Sri Lanka	\$1,000,000	3
Total	\$9,813,768	27



## **WHA Grants Map**

Country	Amount	# of Projects
Argentina	\$500,000	1
Belize	\$311,000	2
Bolivia	\$671,760	2
Brazil	\$1,150,000	3
Costa Rica	\$461,841	3
Dominican Republic	\$777,000	3
Ecuador	\$255,000	3
Guatemala	\$755,000	2
Guyana	\$363,000	2
Haiti	\$5,583,705	12
Honduras	\$515,000	1
Mexico	\$4,409,365	10
Nicaragua	\$947,540	4
Panama	\$251,624	2
Peru	\$690,000	2
Suriname	\$279,600	3
Regional	\$890,800	3
Total	\$18,812,235	58

