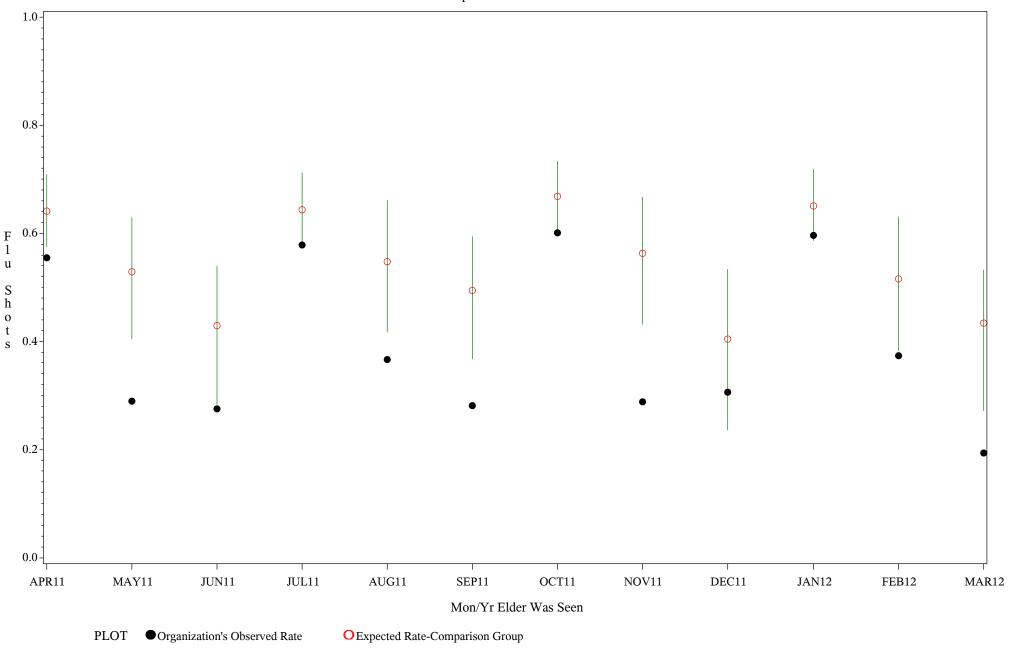
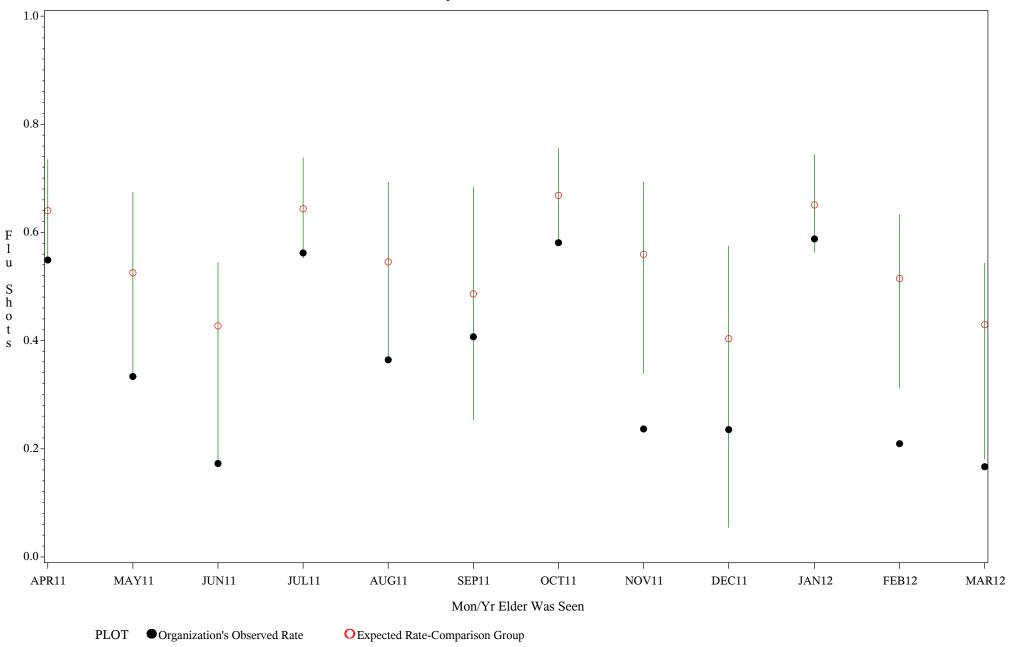
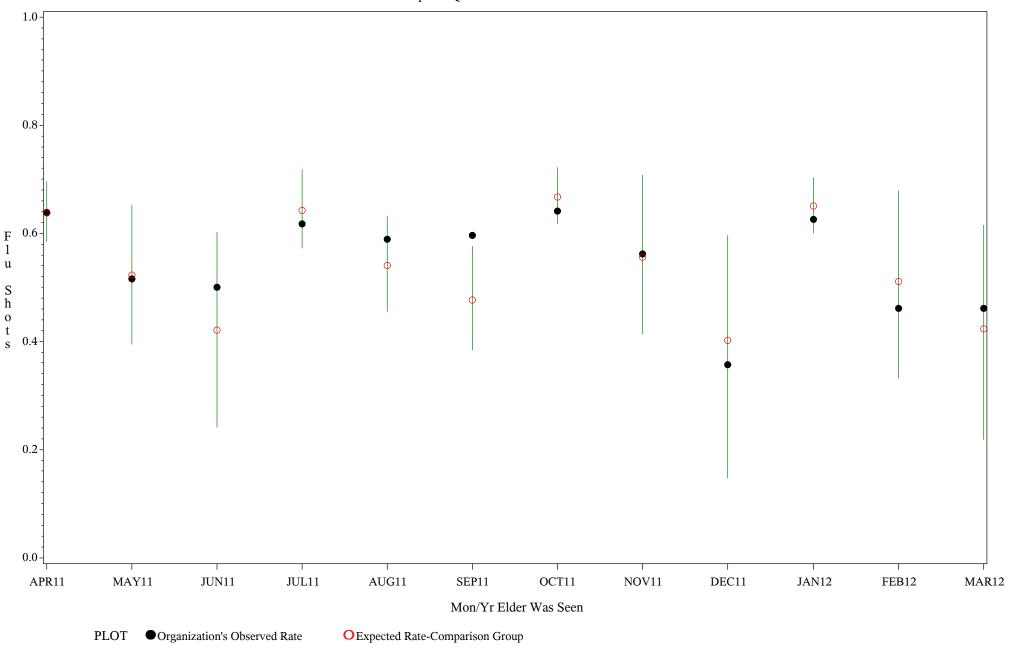
Comp Chart for Elder Immunization for Influenza (#15829 - 5127) Time Period: April 1, 2011 - March 31, 2012 Denominator=Patients 65 Yrs or Older, Numerator=Flu Vaccine Given Chart created: Friday, 11MAY2012 Hospital=Sells - Tucson



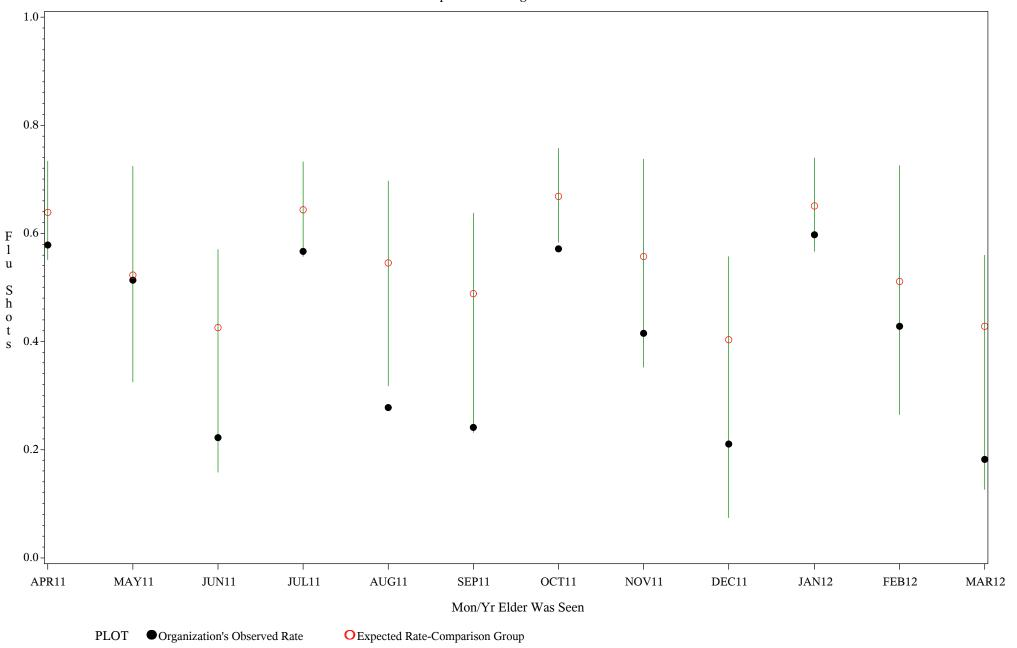
Comp Chart for Elder Immunization for Influenza (#15829 - 5127) Time Period: April 1, 2011 - March 31, 2012 Denominator=Patients 65 Yrs or Older, Numerator=Flu Vaccine Given Chart created: Friday, 11MAY2012 Hospital=Ft. Yates - Aberdeen



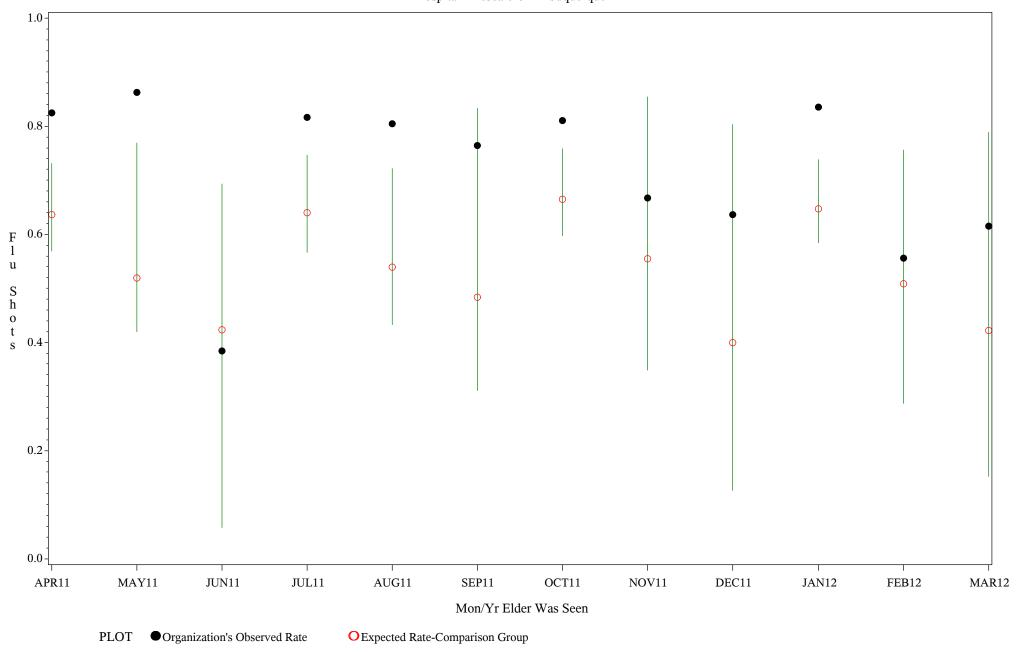
Comp Chart for Elder Immunization for Influenza (#15829 - 5127) Time Period: April 1, 2011 - March 31, 2012 Denominator=Patients 65 Yrs or Older, Numerator=Flu Vaccine Given Chart created: Friday, 11MAY2012 Hospital=Quentin N Burdick - Aberdeen



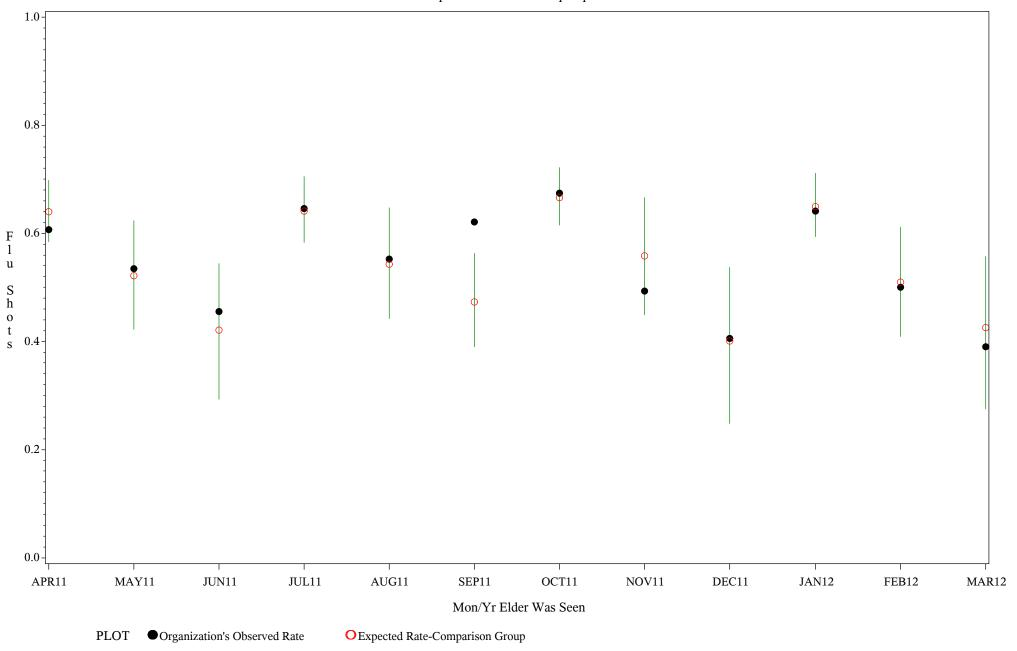
Comp Chart for Elder Immunization for Influenza (#15829 - 5127) Time Period: April 1, 2011 - March 31, 2012 Denominator=Patients 65 Yrs or Older, Numerator=Flu Vaccine Given Chart created: Friday, 11MAY2012 Hospital=Winnebago - Aberdeen



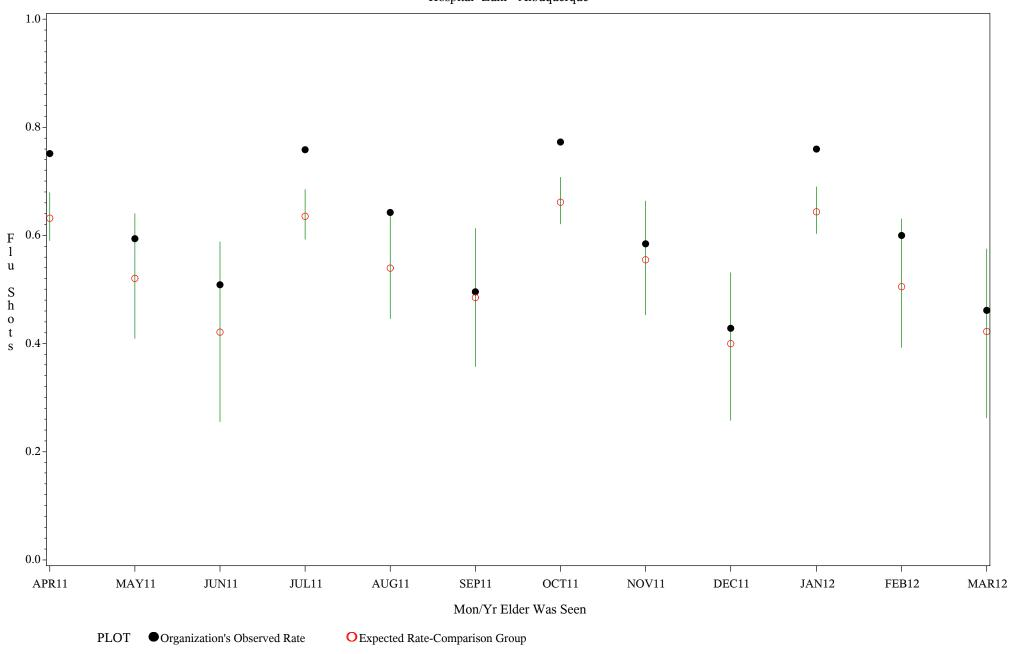
Comp Chart for Elder Immunization for Influenza (#15829 - 5127) Time Period: April 1, 2011 - March 31, 2012 Denominator=Patients 65 Yrs or Older, Numerator=Flu Vaccine Given Chart created: Friday, 11MAY2012 Hospital=Mescalero - Albuquerque



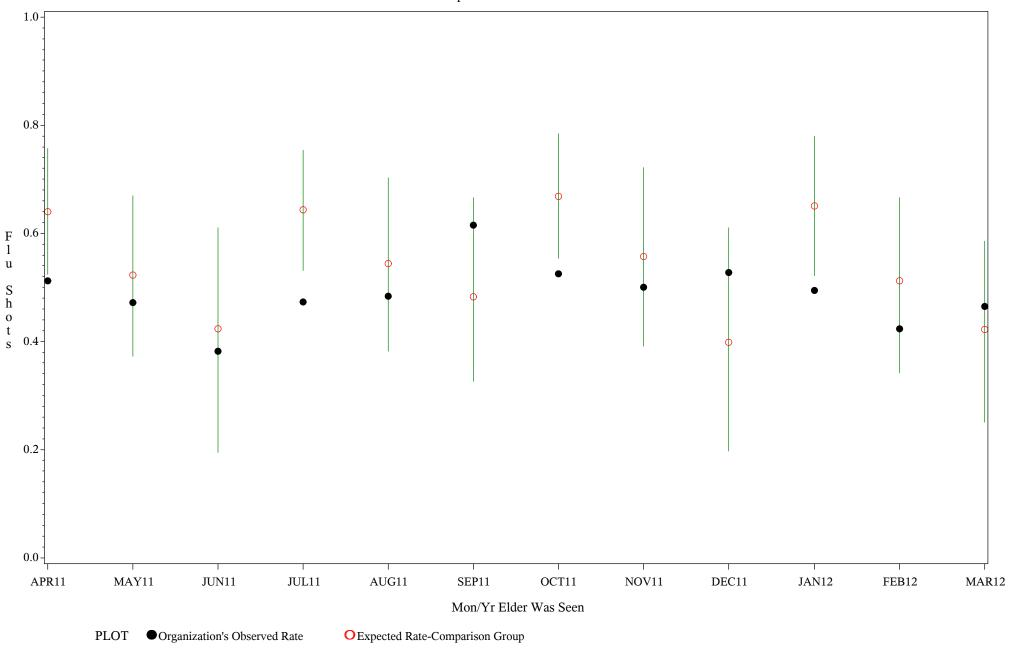
Comp Chart for Elder Immunization for Influenza (#15829 - 5127) Time Period: April 1, 2011 - March 31, 2012 Denominator=Patients 65 Yrs or Older, Numerator=Flu Vaccine Given Chart created: Friday, 11MAY2012 Hospital=Santa Fe - Albuquerque



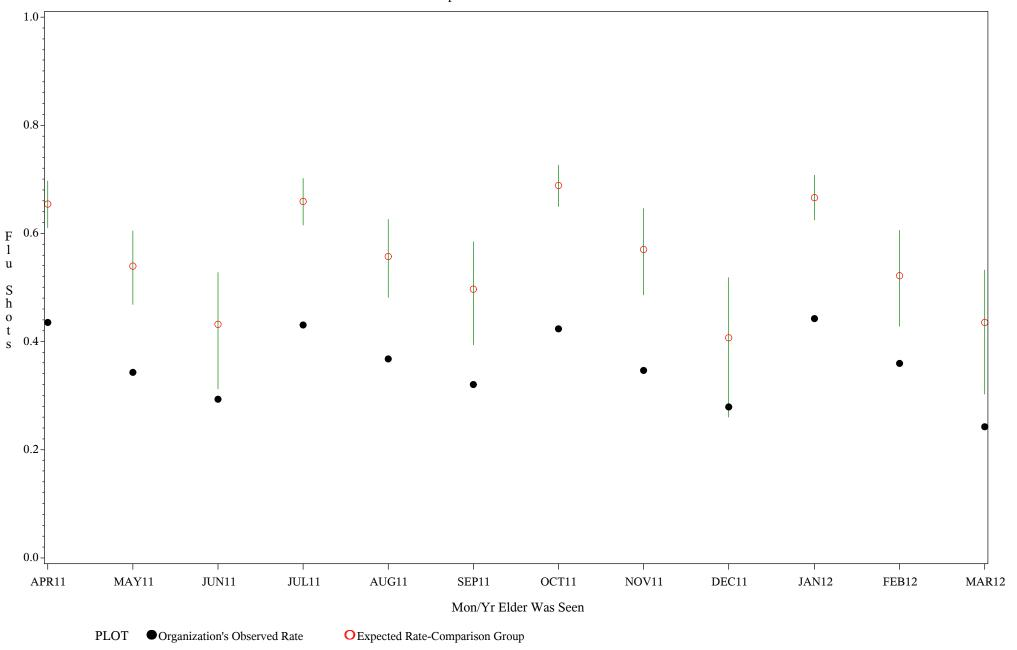
Comp Chart for Elder Immunization for Influenza (#15829 - 5127) Time Period: April 1, 2011 - March 31, 2012 Denominator=Patients 65 Yrs or Older, Numerator=Flu Vaccine Given Chart created: Friday, 11MAY2012 Hospital=Zuni - Albuquerque



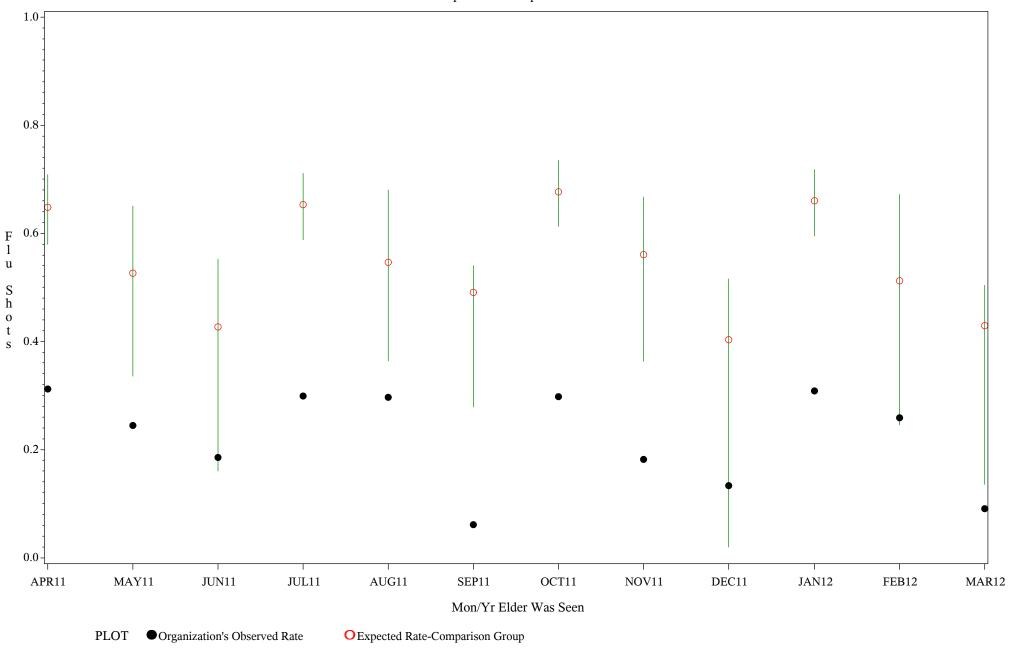
Comp Chart for Elder Immunization for Influenza (#15829 - 5127) Time Period: April 1, 2011 - March 31, 2012 Denominator=Patients 65 Yrs or Older, Numerator=Flu Vaccine Given Chart created: Friday, 11MAY2012 Hospital=Barrow - Alaska



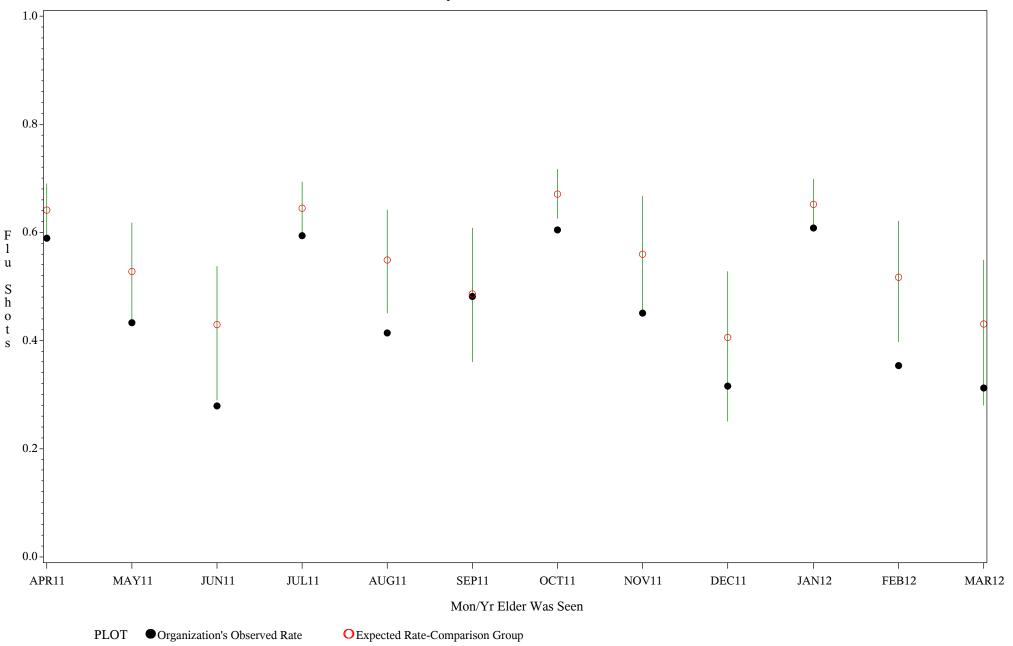
Comp Chart for Elder Immunization for Influenza (#15829 - 5127) Time Period: April 1, 2011 - March 31, 2012 Denominator=Patients 65 Yrs or Older, Numerator=Flu Vaccine Given Chart created: Friday, 11MAY2012 Hospital=YK Health - Alaska



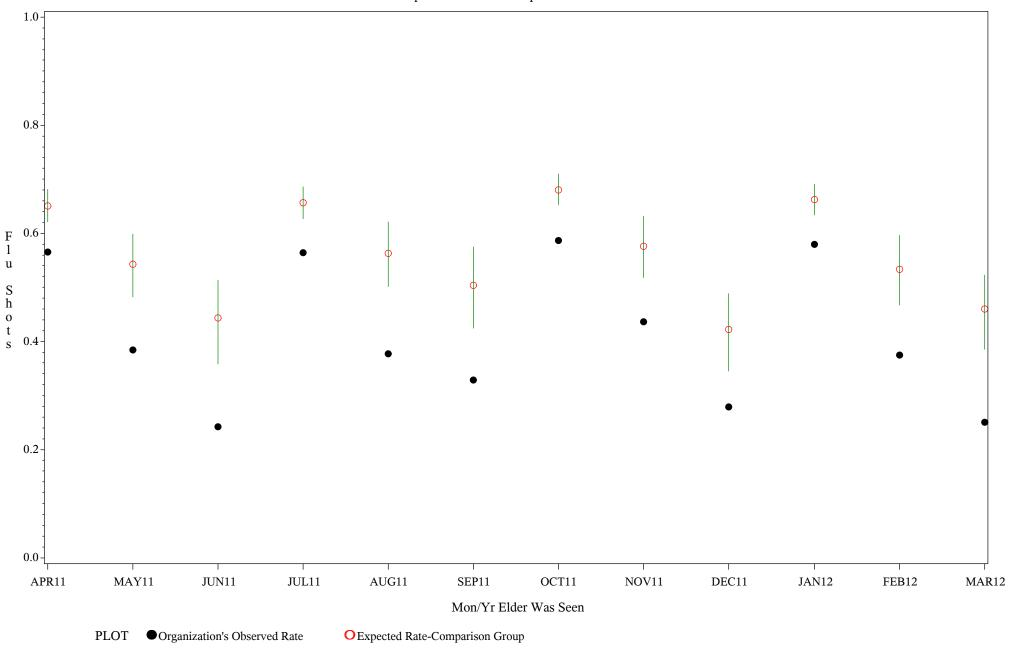
Comp Chart for Elder Immunization for Influenza (#15829 - 5127) Time Period: April 1, 2011 - March 31, 2012 Denominator=Patients 65 Yrs or Older, Numerator=Flu Vaccine Given Chart created: Friday, 11MAY2012 Hospital=Maniilag - Alaska



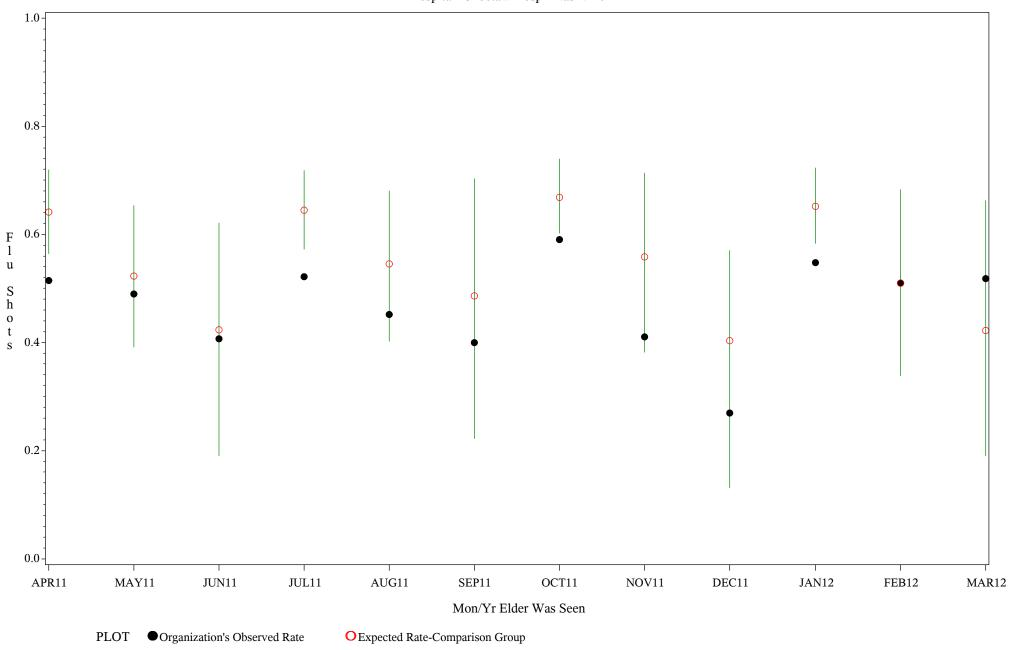
Comp Chart for Elder Immunization for Influenza (#15829 - 5127) Time Period: April 1, 2011 - March 31, 2012 Denominator=Patients 65 Yrs or Older, Numerator=Flu Vaccine Given Chart created: Friday, 11MAY2012 Hospital=Lawton - Oklahoma



Comp Chart for Elder Immunization for Influenza (#15829 - 5127) Time Period: April 1, 2011 - March 31, 2012 Denominator=Patients 65 Yrs or Older, Numerator=Flu Vaccine Given Chart created: Friday, 11MAY2012 Hospital=Chickasaw Hospital - Oklahoma

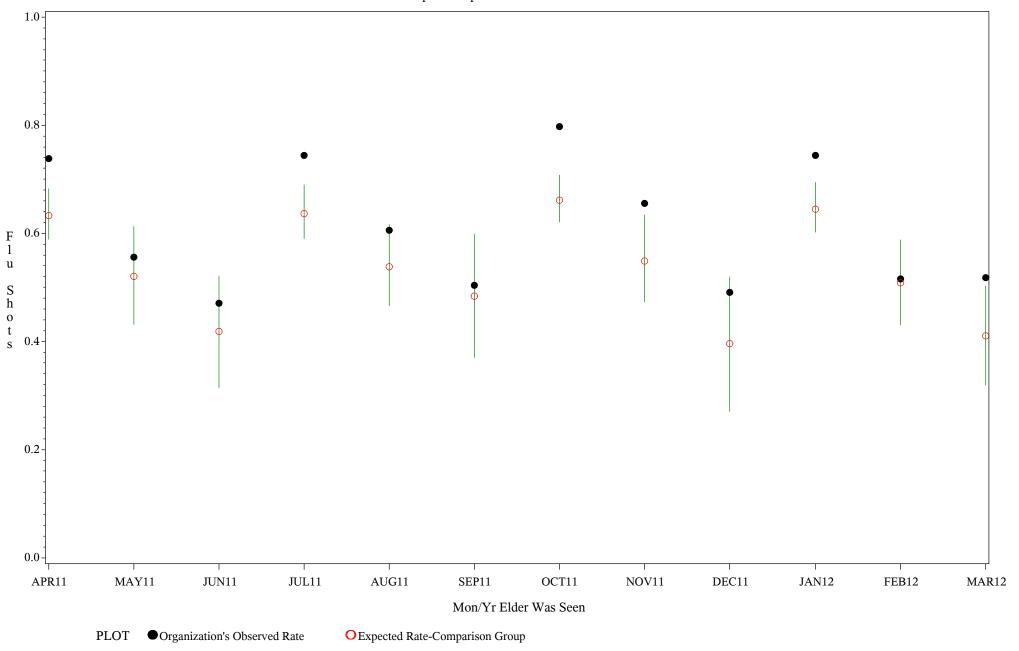


Comp Chart for Elder Immunization for Influenza (#15829 - 5127) Time Period: April 1, 2011 - March 31, 2012 Denominator=Patients 65 Yrs or Older, Numerator=Flu Vaccine Given Chart created: Friday, 11MAY2012 Hospital=Choctaw Hosp - Nashville

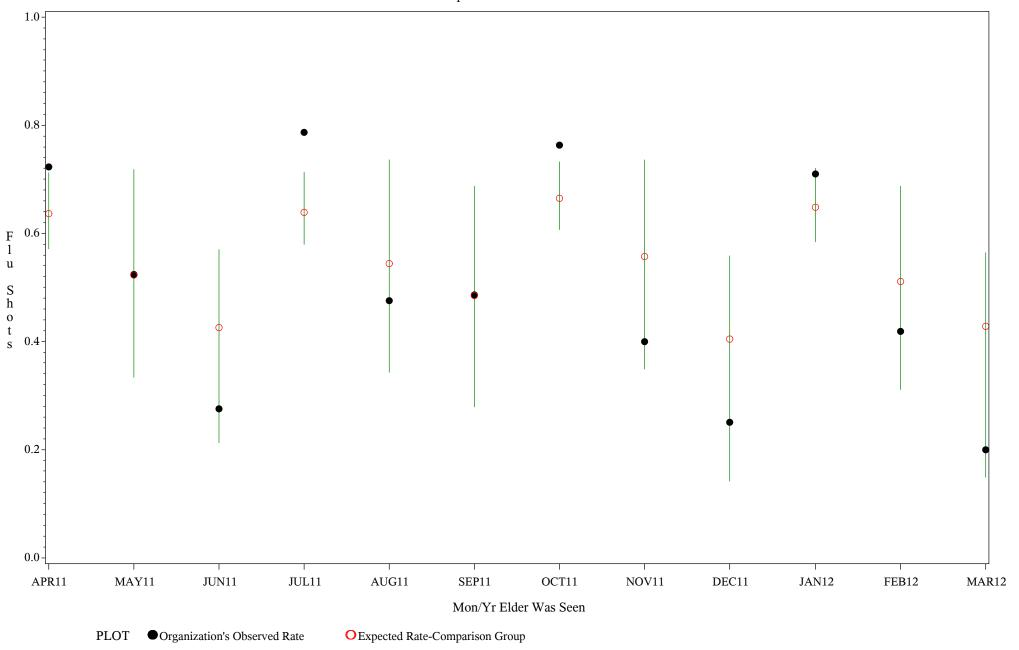


Source: ORYX2.rate15829

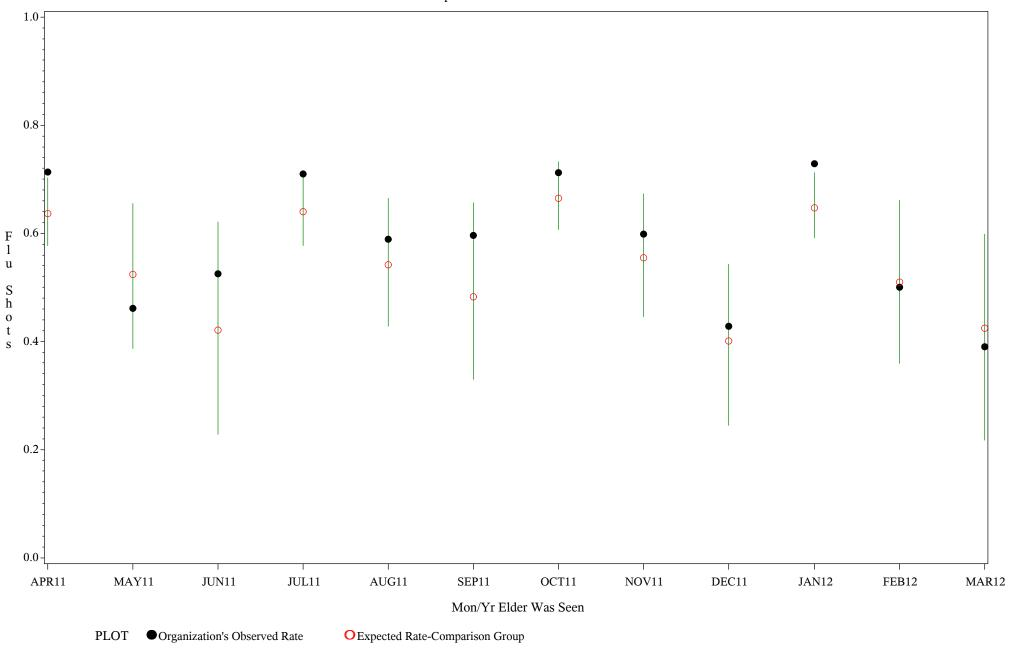
Comp Chart for Elder Immunization for Influenza (#15829 - 5127) Time Period: April 1, 2011 - March 31, 2012 Denominator=Patients 65 Yrs or Older, Numerator=Flu Vaccine Given Chart created: Friday, 11MAY2012 Hospital=Hopi Health Center - Phoenix



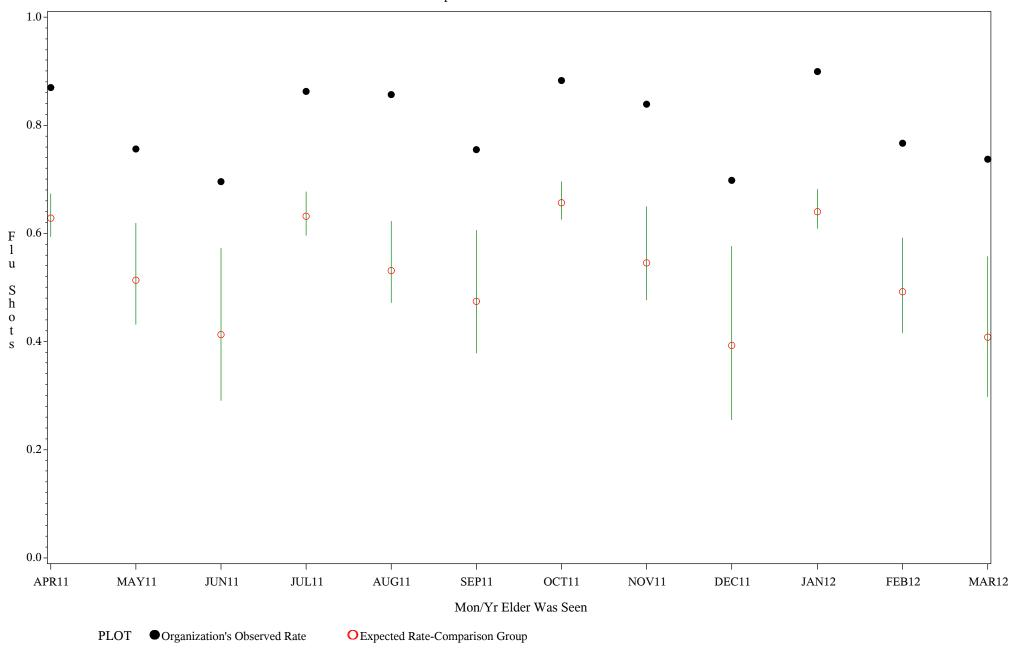
Comp Chart for Elder Immunization for Influenza (#15829 - 5127) Time Period: April 1, 2011 - March 31, 2012 Denominator=Patients 65 Yrs or Older, Numerator=Flu Vaccine Given Chart created: Friday, 11MAY2012 Hospital=Parker - Phoenix



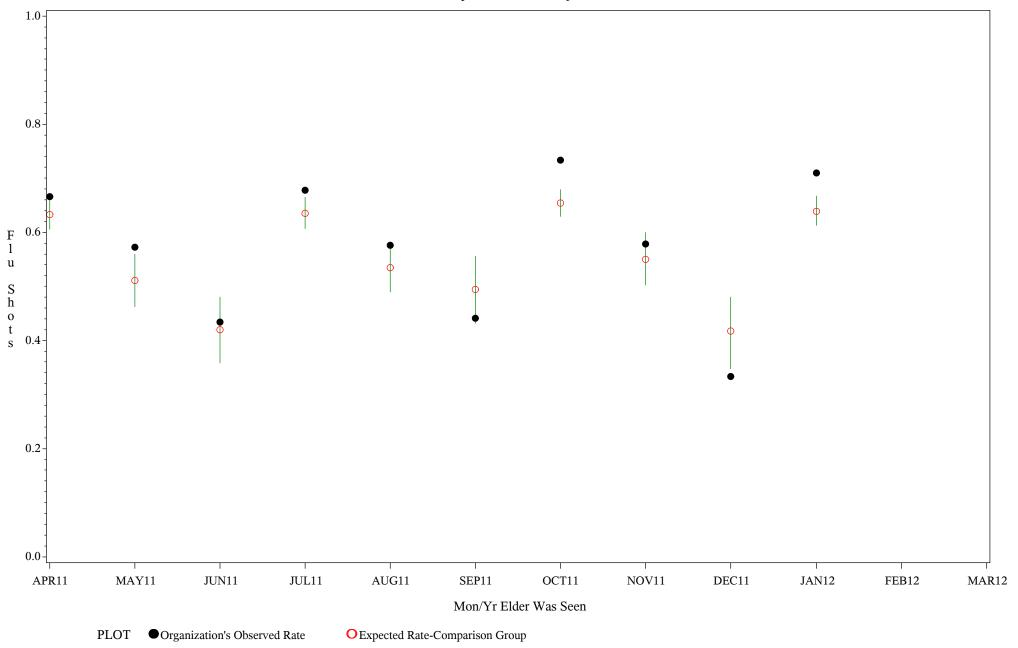
Comp Chart for Elder Immunization for Influenza (#15829 - 5127) Time Period: April 1, 2011 - March 31, 2012 Denominator=Patients 65 Yrs or Older, Numerator=Flu Vaccine Given Chart created: Friday, 11MAY2012 Hospital=San Carlos - Phoenix



Comp Chart for Elder Immunization for Influenza (#15829 - 5127) Time Period: April 1, 2011 - March 31, 2012 Denominator=Patients 65 Yrs or Older, Numerator=Flu Vaccine Given Chart created: Friday, 11MAY2012 Hospital=White River - Phoenix



Comp Chart for Elder Immunization for Influenza (#15829 - 5127) Time Period: April 1, 2011 - March 31, 2012 Denominator=Patients 65 Yrs or Older, Numerator=Flu Vaccine Given Chart created: Friday, 11MAY2012 Hospital=GIMC - Navajo



Comp Chart for Elder Immunization for Influenza (#15829 - 5127) Time Period: April 1, 2011 - March 31, 2012 Denominator=Patients 65 Yrs or Older, Numerator=Flu Vaccine Given Chart created: Friday, 11MAY2012 Hospital=Shiprock - Navajo

