Second Chance Act Reentry Court Program Performance Measurement Data

Second Chances and Safer Communities Conference Thursday, May 24, 2012





This session is designed to:

- Discuss the value of good performance data
- Explain how BJA uses performance data
- Elicit feedback from grantees
- Review performance measurement results
- Discuss common errors made
- Offer suggestions on data collection
- Discuss revisions to measures

Why Are Performance Measures Important?

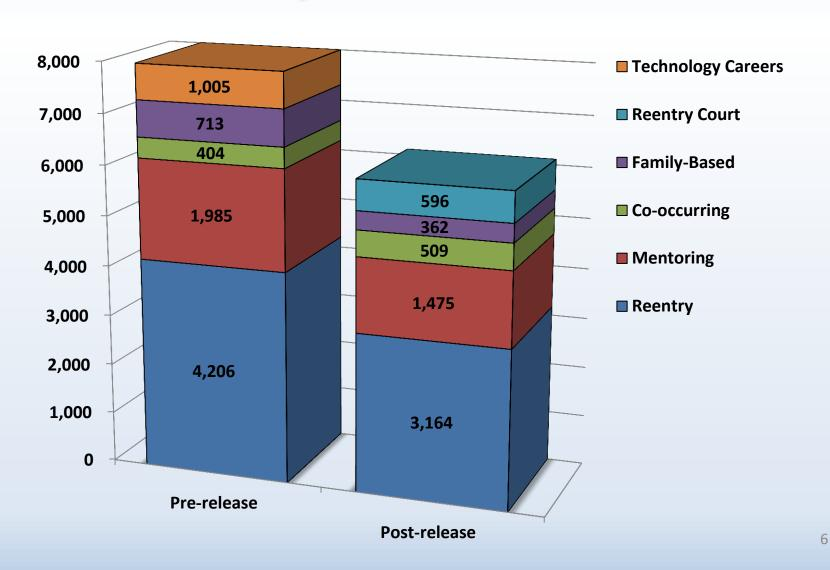
- Link people and dollars to performance
- Link programs and resources to results
- Help to justify continued funding
- Provide targeted technical assistance
- Improve program performance



Second Chance Act Program Accomplishments

- December 2009 through June 2011
 - Reentry and Mentoring Programs admitted 15,911 participants
- In Fiscal Year 2010
 - 4 SCA grant programs received awards and started reporting in July 2011
- Since July 2011
 - All grant programs admitted 8,313 participants to prerelease services and 6,106 to post-release services

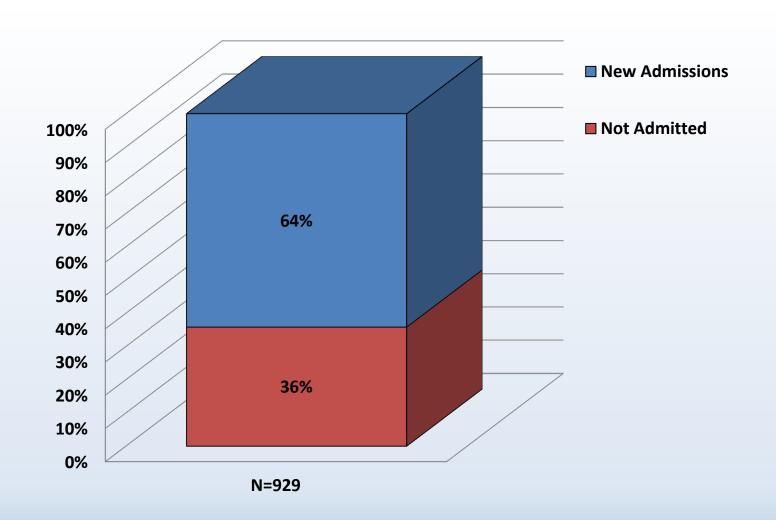
Second Chance Act, Participant Admissions from July to December 2011



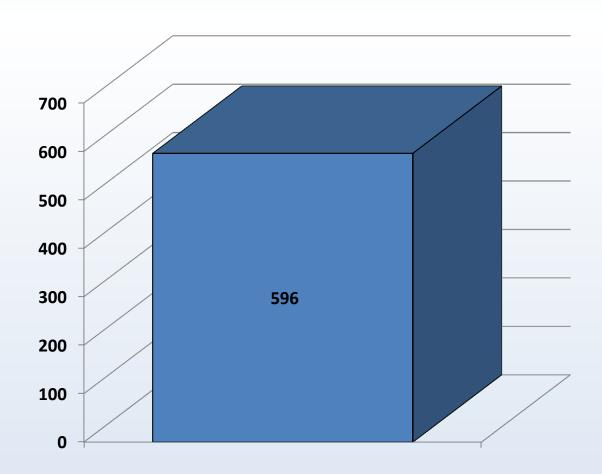
Performance Measurement Data from July to December 2011

- Reentry Court Performance Categories
 - Screening
 - Participant Characteristics
 - Demographic Information
 - Risk Assessment Activities
 - Positive Drug and Alcohol Tests at Intake
 - Graduated Sanctions
 - Service Enrollment
 - Successful Completion Rates

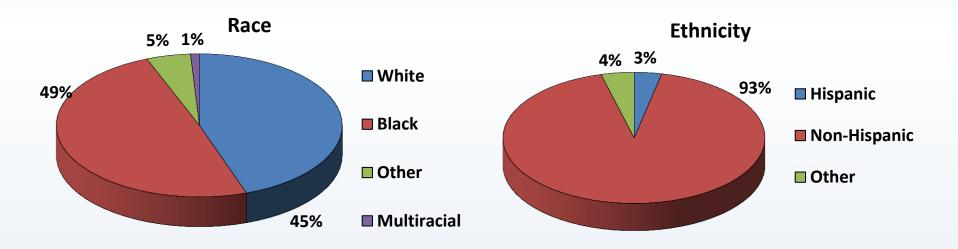
Participants Admitted to the Reentry Court Program of Those Eligible

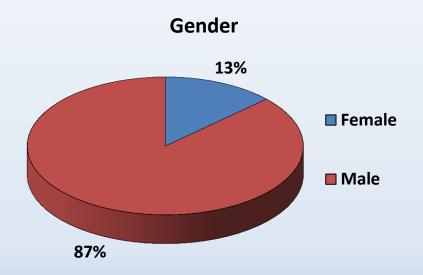


New Admissions

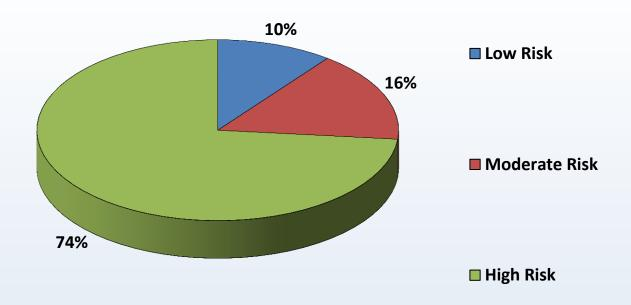


Demographic Characteristics

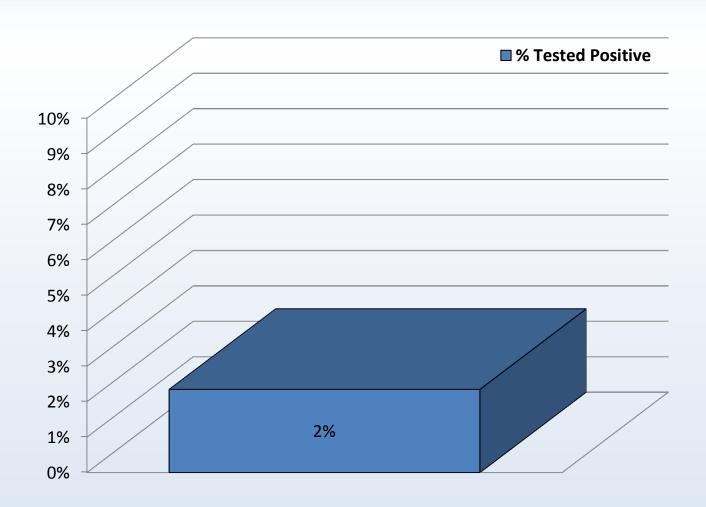




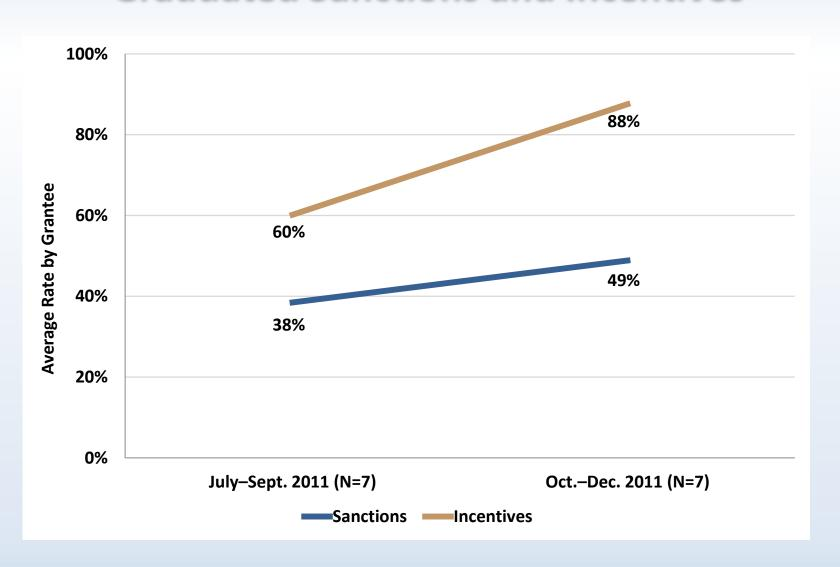
Risk Assessment Characteristics



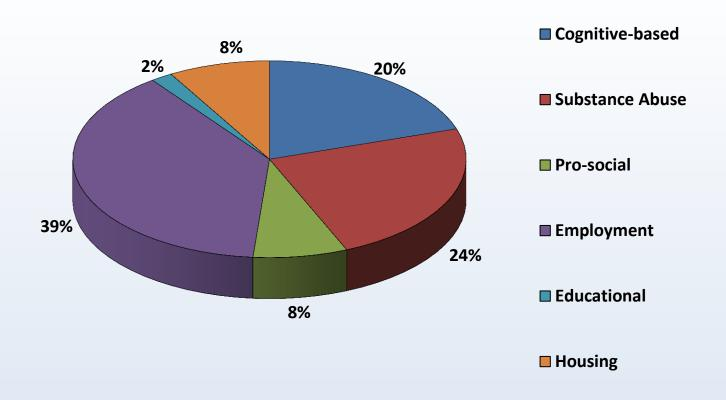
Positive Drug and Alcohol Tests at Intake



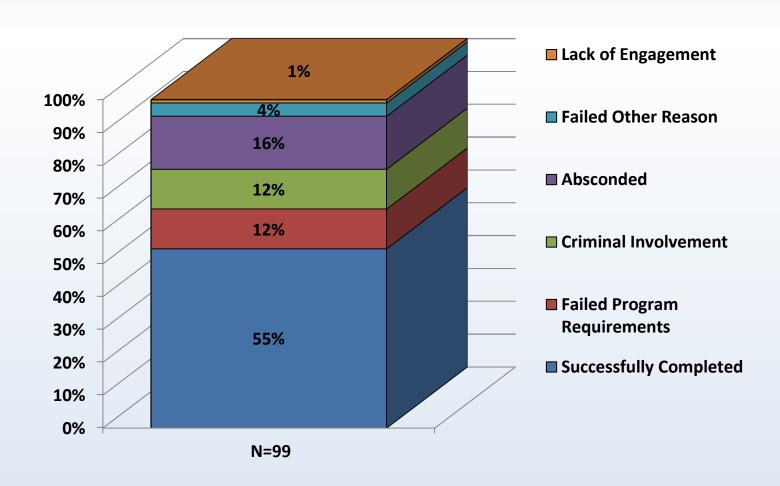
Graduated Sanctions and Incentives



Post-Release Service Enrollment from October to December 2011



Successful Completion Rates



Common Reporting Issues

- Questions about becoming operational
- Reporting all activities
- Reporting of baseline recidivism data
- New participants versus total participants
- Risk assessment data
- Incompletes—avoid "other" category
- Employment and housing outcomes
- Recidivism data

Tips to Help Improve the Data

- Dedicate staff to coordinate the data
- Ensure appropriate staff participate in PMT trainings
- Add relevant data collectors to additional contacts
- Review definitions of each performance measure
- Review, edit, and validate data
- Be mindful of the validation alerts
- Contact the PMT Help Desk (1-888-252-6867) with questions

Upcoming Revisions

- Reduce reporting burden
 - Pro-social Services
 - Staff Measures
 - Assessed as Needing Services
- Report recidivism measures less frequently

Questions?

BJA's Performance Measurement Tool (PMT) Web site:

https://www.bjaperformancetools.org

Help Desk:

Toll-free: 1 (888) 252-6867

bjapmt@csrincorporated.com



Presented by: Sean Goliday, Ph.D. Senior Research Associate CSR Incorporated Sean.Goliday@ojp.usdoj.gov (202) 353-0782