Second Chance Act Family-Based Program Performance Measurement Data

Second Chances and Safer Communities Conference Thursday, May 24, 2012





This session is designed to:

- Discuss the value of good performance data
- Explain how BJA uses performance data
- Elicit feedback from grantees
- Review performance measurement results
- Discuss common errors made
- Offer suggestions on data collection
- Discuss revisions to measures

Why Are Performance Measures Important?

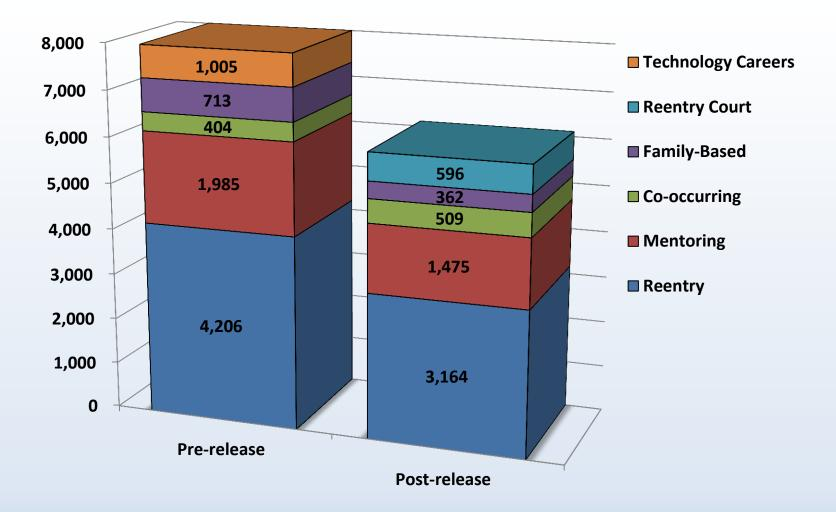
- Link people and dollars to performance
- Link programs and resources to results
- Help to justify continued funding
- Provide targeted technical assistance
- Improve program performance



Second Chance Act Program Accomplishments

- December 2009 through June 2011
 - Reentry and Mentoring Programs admitted 15,911 participants
- In Fiscal Year 2010
 - 4 SCA grant programs received awards and started reporting in July 2011
- Since July 2011
 - All grant programs admitted 8,313 participants to prerelease services and 6,106 to post-release services

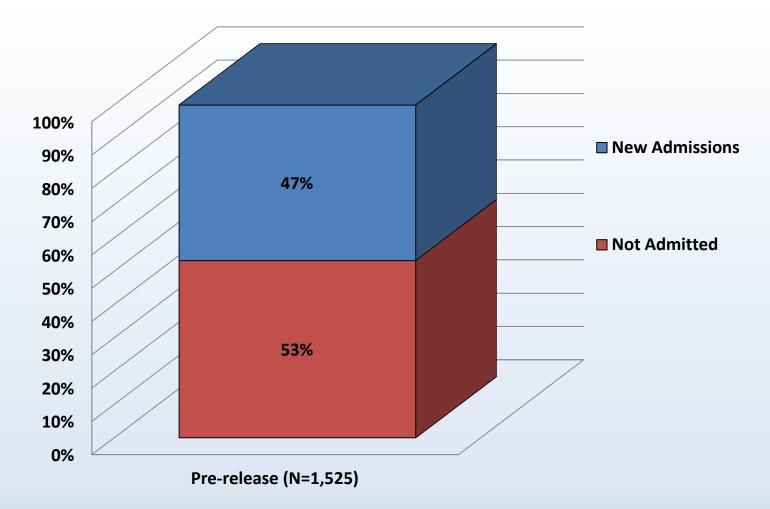
Second Chance Act, Participant Admissions From July to December 2011



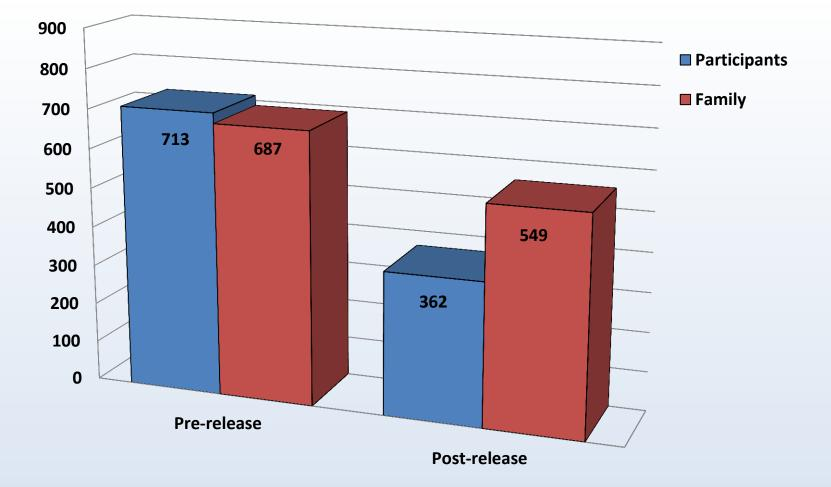
Performance Measurement Data from July to December 2011

- Family-Based Performance Categories
 - Screening
 - Participant/Family Characteristics
 - Demographic Information
 - Risk Assessment Activities
 - Positive Drug and Alcohol Tests at Intake
 - Service Enrollment
 - Successful Completion Rates

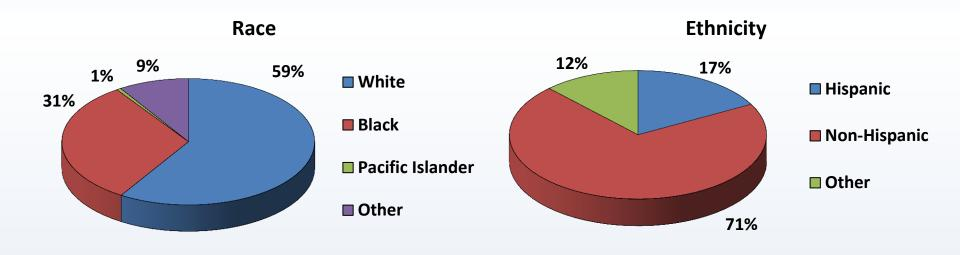
Participants Admitted to the Family-Based Program of Those Eligible



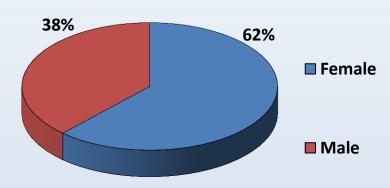
New Admissions, Participants and Family



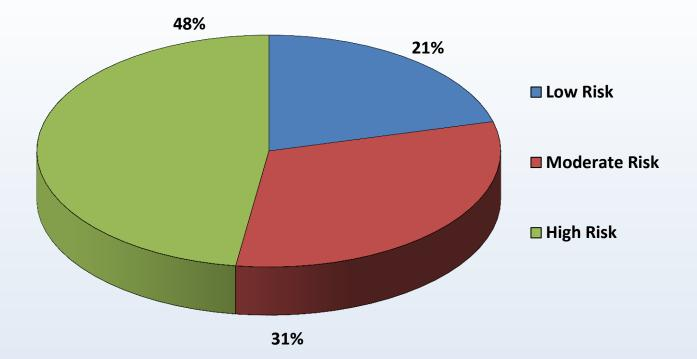
Demographic Characteristics



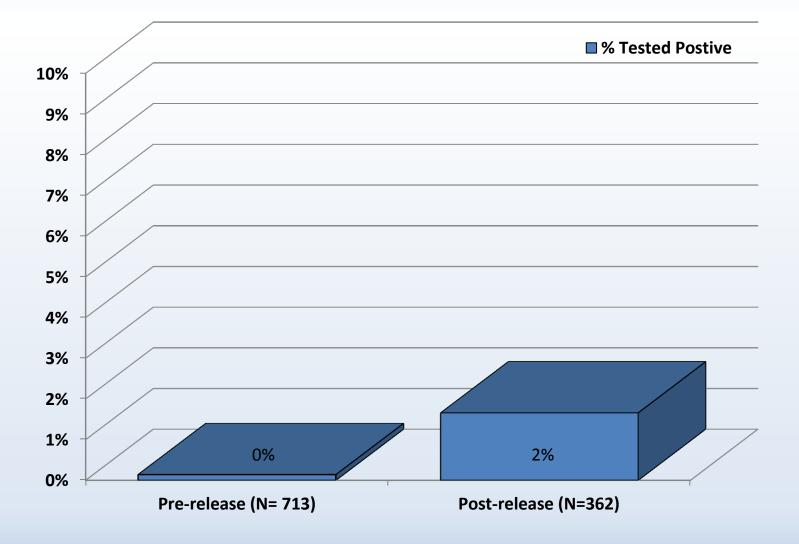
Gender



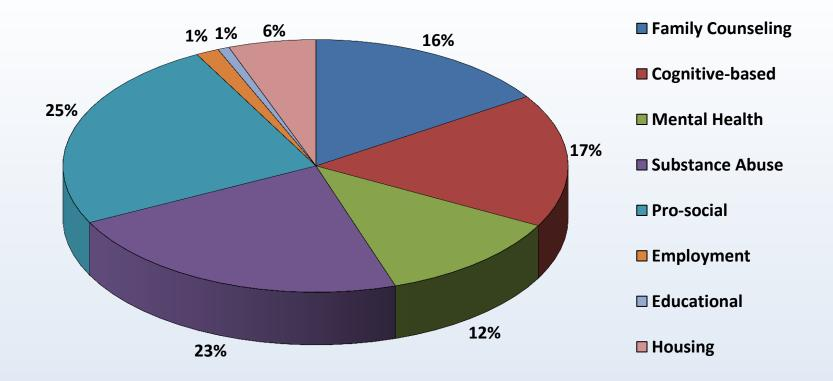
Risk Assessment Characteristics



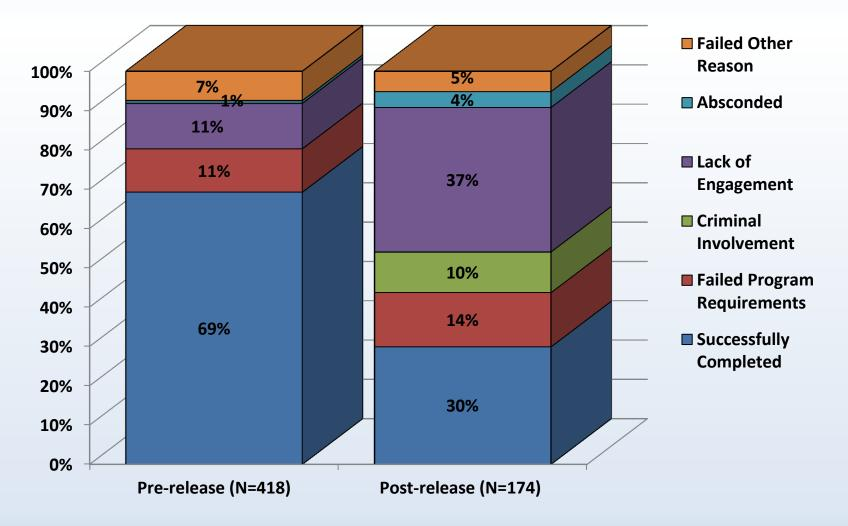
Positive Drug and Alcohol Tests at Intake



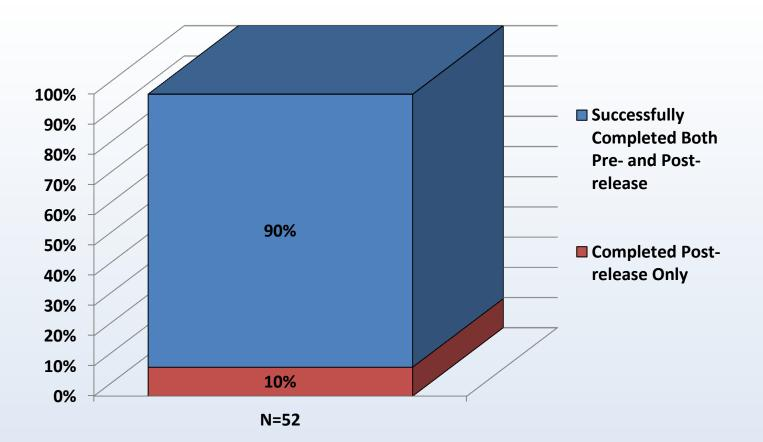
Post-Release Service Enrollment from October to December 2011



Successful Completion Rates



Successful Completion of Both Pre- and Post-Release Services



Common Reporting Issues

- Questions about becoming operational
- Reporting all activities
- Reporting of baseline recidivism data
- New participants versus total participants
- Risk assessment data
- Incompletes—avoid "other" category
- Employment and housing outcomes
- Recidivism data

Tips to Help Improve the Data

- Dedicate staff to coordinate the data
- Ensure appropriate staff participate in PMT trainings
- Add relevant data collectors to additional contacts
- Review definitions of each performance measure
- Review, edit, and validate data
- Be mindful of the validation alerts
- Contact the PMT Help Desk (1-888-252-6867) with questions

Upcoming Revisions

- Better define family counseling services
- Reduce reporting burden
 - Pro-social Services
 - Staff Measures
 - Assessed as Needing Services
 - Some Pre- or Post-release Questions
- Report recidivism measures less frequently

Questions?

BJA's Performance Measurement Tool (PMT) Web site: https://www.bjaperformancetools.org

Help Desk: Toll-free: 1 (888) 252-6867 bjapmt@csrincorporated.com



Presented by: Sean Goliday, Ph.D. Senior Research Associate CSR Incorporated Sean.Goliday@ojp.usdoj.gov (202) 353-0782