

Recent National and State Trends in Recidivism

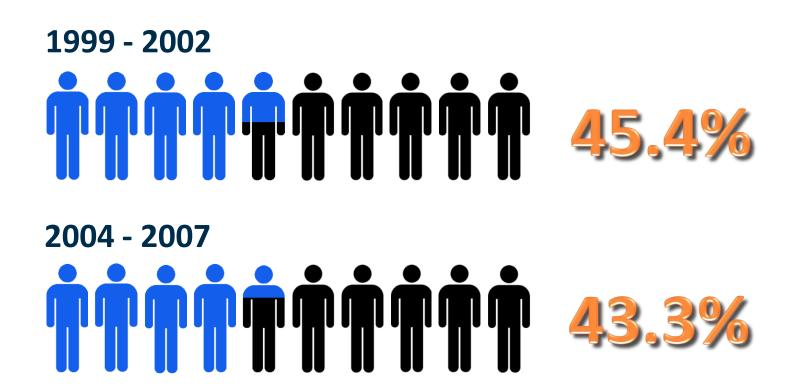
Ryan King, Public Safety Performance Project May 23, 2012

The State of Recidivism

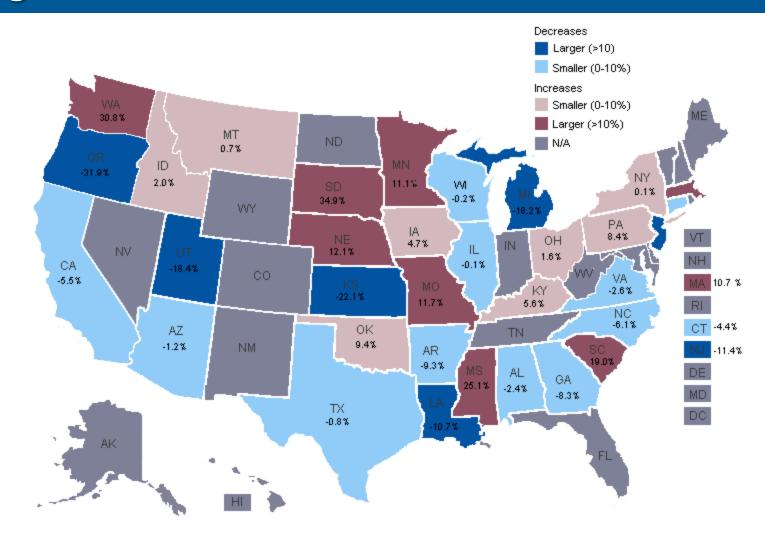
- 1. First-of-its-kind 50-state survey of recidivism (return to prison) rates
- 2. Data for offenders released in 1999, 2004 and followed for three years
- 3. States reported recidivism for new crime and technical violation of supervision
- 4. Differences in definitions, data collection procedures warrant caution about making interstate comparisons.

America's National Recidivism Rate Remains Stubbornly High

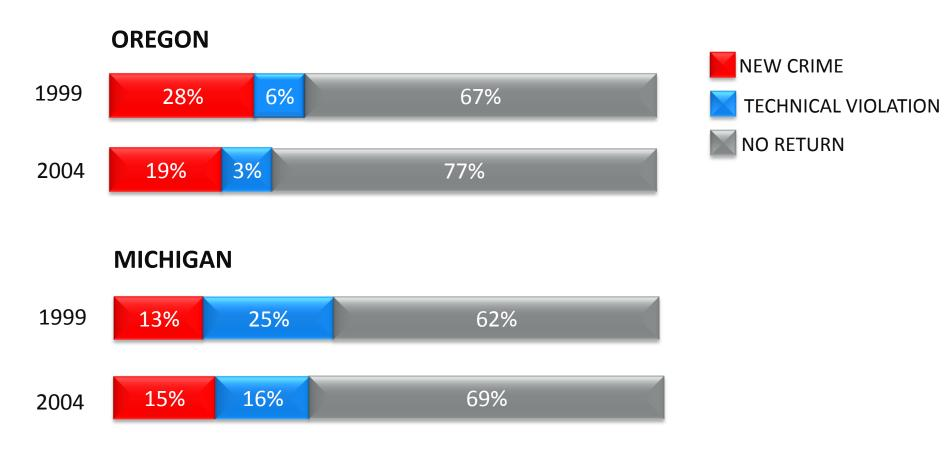
More than 4 out of 10 adult American offenders return to prison within three years of their release.



Changes in Recidivism: 1999 and 2004



The Cycle of Prison Release



Protecting Public Safety and Cutting Costs

If 10 states reduced recidivism by 10 percent:



Potential Cost Savings

Policies and Practices that Impact Recidivism

Pre-Entry

- Assessment
- Offender Risk Profile
- State Sentencing Laws



Behind the Walls

- Assessment
- Classification
- Transition Planning
- Programming
- Release Criteria



- Assessment
- Classification
- Reentry Handoff
- Supervision Length
- Violations Policy
- Incentives

Improving Public Safety and Cutting Correctional Costs

- 1. Define Success as Recidivism Reduction
- Begin Preparation for Release at Time of Prison Admission
- 3. Optimize Use of Supervision Resources
- 4. Impose Swift and Certain Sanctions
- 5. Create Incentives for Offenders to Succeed



Recent National and State Trends in Recidivism

Ryan King, Public Safety Performance Project May 23, 2012