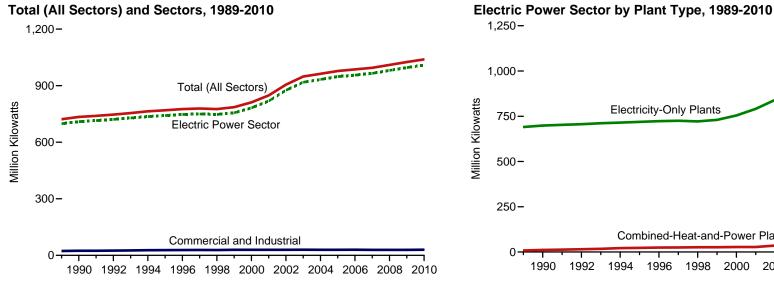
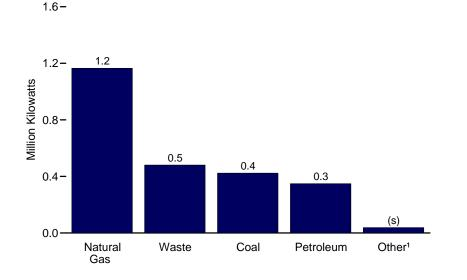
Figure 8.11b Electric Net Summer Capacity by Sector

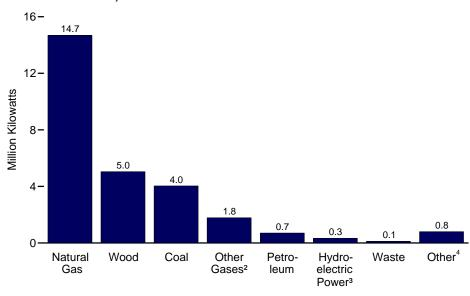


Electricity-Only Plants Combined-Heat-and-Power Plants 1992 1994 1996 1998 2000 2002 2004 2006 2008

Commercial Sector, 2010



Industrial Sector, 2010



¹ Conventional hydroelectric power, solar/PV, wood, wind, blast furnace gas, propane gas, and other manufactured and waste gases derived from fossil fuels.

Sources: Tables 8.11a-8.11d.

² Blast furnace gas, propane gas, and other manufactured and waste gases derived from fossil fuels

³ Conventional hydroelectric power.

⁴ Solar/PV, batteries, chemicals, hydrogen, pitch, purchased steam, sulfur, and miscellaneous technologies.

⁽s)=Less than 0.05 million kilowatts.