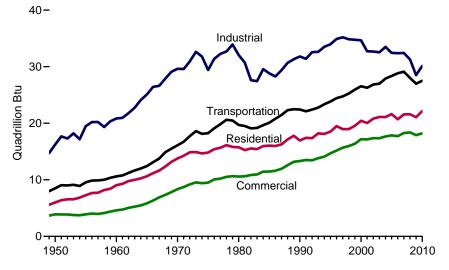
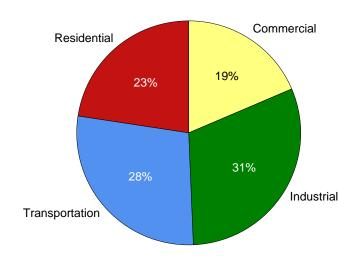
Figure 2.1a Energy Consumption Estimates by Sector Overview

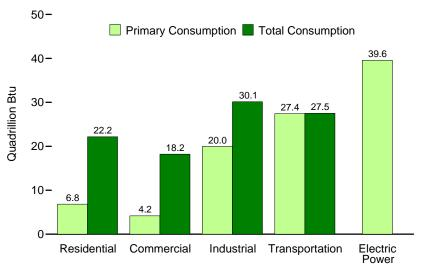
## Total Consumption by End-Use Sector, 1949-2010



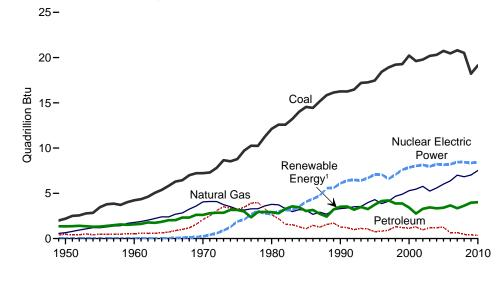
## **End-Use Sector Shares of Total Consumption, 2010**



## Primary and Total Consumption by Sector, 2010



## Electric Power Sector, 1949-2010



<sup>&</sup>lt;sup>1</sup> Conventional hydroelectric power, geothermal, solar/photovoltaic, wind, and biomass. Note: • See "Primary Energy Consumption" in Glossary. • Sum of components may not equal 100 percent due to independent rounding.

Sources: Tables 2.1a and 2.1f.