Customs Forms

USPS Web Tools™ Application Programming Interface Reference

Document Version 8.2d (01/22/2012)



To Our Customers

In registering for use of the USPS Web Tools[™] (Web Tools), you received a user ID that will allow you to begin sending calls to the server when you are ready. Any additional information or contact with you will occur as indicated on the registration form, please return to the Web Tools eCommerce API Technical Guides site for the most recent documentation from any of the Web Tools.

If you require technical support, contact the USPS Internet Customer Care Center (ICCC). This office is manned from 7:00 AM to 11:00 PM EST daily.

E-mail address: uspstechsupport@esecurecare.net

Telephone: 1-800-344-7779 (7:00 AM to 11:00 PM EST daily)

USPS Customer Commitment

The United States Postal Service fully understands the importance of providing information and service anytime day or night to your Internet and e-commerce customers. For that reason, the USPS is committed to providing 24 x 7 service from our Web Tools servers, 365 days a year.

Trademarks

Express Mail, First-Class Mail, Global Express Mail, GXG, Global Priority Mail, Parcel Post, Parcel Select, Priority Mail, Express Mail International, First Class Mail International, USPS, and ZIP + 4 are registered trademarks of the U.S. Postal Service.

Delivery Confirmation, Global Express Guaranteed, International Parcel Post, Priority Mail Global Guaranteed, Signature Confirmation, USPS Web Tools, and ZIP Code are trademarks of the U.S. Postal Service.

Microsoft and Visual Basic are registered trademarks of Microsoft Corporation.

Adobe Acrobat is a trademark of Adobe Systems Incorporated.

DUNS is a registered trademark of Dun & Bradstreet.

©Copyright 2012 United States Postal Service

USPS Web Tools Reference: Customs Forms (Document Version 8.2c)

Table of Contents

1	Intro	oduction	4
2	Cus	stoms Forms (CN22V2) API	6
	2.1	Customs Forms (CN22V2) Request	7
	2.1.1		
	2.1.2	_	
	2.1.3	Request Parameters	15
	2.1.4	Request Example	24
	2.2	Customs Forms (CN22V2) Response	26
	2.2.1		
	2.2.2	Response Parameters	27
	2.2.3	Label Diagram	28
	2.2.4	Tagged Label Diagram	30
	2.2.5	Response Example	31
3	Cus	stoms Forms (CP72V3) API	32
	3.1	Customs Forms (CP72V3) Request	32
	3.1.1	API Signature	34
	3.1.2	Request Diagram	35
	3.1.3	Request Parameters	44
	3.1.4	Request Example	55
	3.2	Customs Forms (CP72V3) Response	59
	3.2.1	Response Diagram	59
	3.2.2	Response Parameters	62
	3.2.3	Label Diagram	64
	3.2.4	Tagged Label Diagram	68
	3.2.5	Response Example	69

1 Introduction

Only two customs declaration forms are used, as required under section 123.6 of the *USPS International Mail Manual*, for international mail:

- 1. PS Form 2976, Customs Declaration CN 22 Sender's Declaration (green label);
- 2. PS Form 2976–A, Customs Declaration and Dispatch Note CP 72. PS Form 2976–E, Customs Declaration Envelope CP 91, is used as a carriage document for PS Form 2976–A.

Users must know which form is applicable for each shipment. An individual country will require a PS Form 2976 (CN 22) or PS Form 2976-A (CP 72) Customs Form, depending on the contents of the package. The correct form for each country and content combination can be found in <u>Section 123 of the USPS International Mail Manual</u> (IMM) or from the International Rates Calculator Web Tool.

Another way to determine which form is needed is to check the data returned by either of the Web Tools described in this guide. As part of the response, the appropriate form is specified. Refer to the *Response Parameters* sections for each Web Tool.

Both customs forms require signatures by the sender before submission to the post office.

Examples of both customs declaration forms are provided later in this guide, although the images presented may be smaller than actual size to conserve space.

Aviation Mail Security & Hazardous Materials

The Aviation Mail Security and Hazardous Materials Programs represent the U.S. Postal Service's commitment to provide a safe environment for our customers, employees, and the traveling public.

The U.S. Postal Service has taken a proactive role in the areas of aviation mail security and hazardous materials acceptance, handling, and transport for many years. Over 200,000 hours of training has been provided to our employees, supervisors, and managers in the last year alone. Each year these programs are modified to meet increased challenges through improved technology. Our multi-phased programs are in effect 365 days a year, 24 hours a day. The particulars of our programs are withheld for security reasons. However, complying with the following restrictions will assist us in securing a safe mailing environment for us all:

- Priority Mail envelopes or packages weighing 13 ounces or over with adhesive postage stamps cannot be deposited at
 unattended receptacles such as collection boxes and lobby drops. These mail pieces must be taken to your nearest USPS
 retail unit or may be given to your carrier if you are a known customer to him/her and have included your return address.
 Refer to <u>Domestic Mail Manual</u>, <u>Deposit for Priority Mail</u>.
- International Mail envelopes or packages weighing 13 ounces or over with adhesive postage stamps, pc postage or
 customer applied postage meter strips cannot be deposited at unattended mail receptacles such as collection boxes and
 lobby drops. These mail pieces must be taken to your nearest USPS retail unit or may be given to your carrier if you are a
 known customer and have included your return address along with a completed, signed, and dated PS Form 2976 or 2976A. Refer to International Mail Manual.

2 Customs Forms (CN22V2) API

A PS Form 2976, Customs Declaration CN22 – Sender's Declaration, must be used on all First-Class Mail International® package-size items (small packets), the Priority Mail International® Small Flat Rate Box, M-bags, and certain Express Mail International® items. Refer to International Mail Manual at pe.usps.com for additional information.

Also use this form on a First-Class Mail International mailpiece or the Priority Mail International Flat Rate Envelope if ANY of the following applies:

- o The mailpiece weighs 16 ounces or more (4 pound maximum weight limit);
- o The mailpiece exceeds ¾ inch thick; or
- o The mailpiece contains dutiable contents.

NOTE: Priority Mail International Flat Rate Envelopes and First-Class Mail International large envelopes (flats) containing only documents, weighing under 16 ounces, and meeting the flat-size characteristics do not require a PS Form 2976.

Do not use this form for mailpieces: 1) Containing items valued over \$400; 2) requiring an export license; 3) containing goods (non-documents) destined to Iran or Syria; or 4) containing goods destined to Cuba, North Korea, or Sudan, other than gift parcels or humanitarian donations as defined by 15 CFR § 740.12.

For APO, FPO and DPO destinations, PS Form 2976 may be used when sending certain items (all domestic mail classes). Refer to the current "Overseas Military/Diplomatic Mail" section of the latest *Postal Bulletin* at *usps.com* for additional information.

Your goods may be subject to restrictions (e.g quarantine, pharmaceutical, etc.). This form must be properly completed and applied to the address side of the mailpiece.

2.1 Customs Forms (CN22V2) Request

International Addressing and Customs Requirements

When using the tags described in the table below, it is imperative that the following guidelines be used:

- Addressee's full first, middle initial, and last name must be spelled out. Using "Grandma" or "Uncle" is not acceptable. Company names are acceptable.
- Sender's full first, middle initial, and last name must be spelled out. Using "Grandma" or "Uncle" is not acceptable. Company names are acceptable.
- Legible and complete customs declarations, including complete sender and addressee information, along with required import documentation, must be provided to specifically identify the content of any package. General descriptions such as "gift," "present," or "general merchandise" are not acceptable.
- List the value for each item enclosed in the package.

Refer to International Mail Manual, Section 120 for more addressing and custom forms details.

Without full sender and addressee information and a detailed description of the contents, the receiving country's customs organization may refuse to accept the parcel into their country.

Addressing Military Mail - APO, FPO, DPO

Military addresses must show the grade, full name with middle name or initial, and PSC number, unit number, or ship name. Replace the city name with "APO," "FPO," or "DPO," and the state with "AA," "AE," or "AP," and use a special ZIP Code. Enter the recipient APO, FPO, DPO ZIP code using tag <ToAPOFPOZip5>.

For example: <ToAPOFPOZip5>96612</ToAPOFPOZip5>

Use the tags <ToAddress1>, <ToAddress2>, <ToAddress3>, <ToAddress4> for the recipient address. Use the tag <ToAddress4> to enter the entire APO, FPO, DPO city, state, and ZIP code.

For example: <ToAddress4>FPO, AP 96612</ToAddress4>

Addressing the 50 states, DC, US Possessions, Territories and Freely Associated States

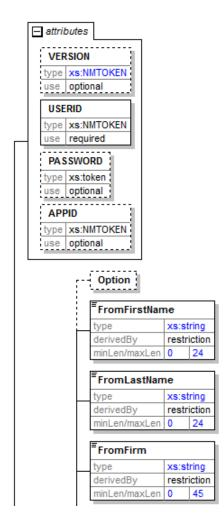
Packages addressed to the 50 states, DC and non-military destinations in US Possessions, Territories and Freely Associated States are addressed by entering the recipient zip code in the <ToAPOFPOZip5> tag. For example:

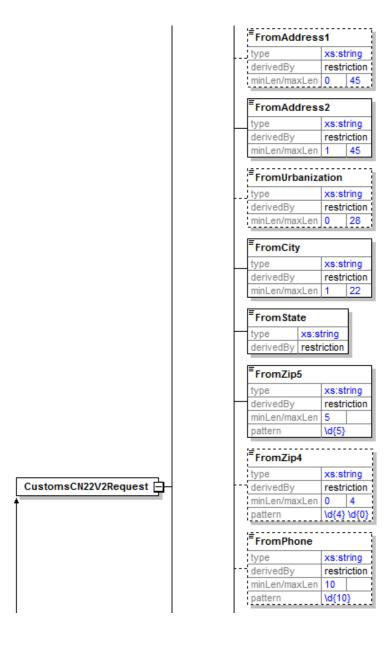
- <ToAddress1>Superintendent</ToAddress1>
- <ToAddress2>National Park of American Samoa</ToAddress2>
- <ToAddress3>P.O. Box 12345</ToAddress3>
- <ToAddress4/>
- <ToAddress5>Pago Pago</ToAddress5>
- <ToAddress6>AS</ToAddress6>
- <ToCountry/>
- <ToAPOFPOZip5>96799</ToAPOFPOZip5>


2.1.1 API Signature

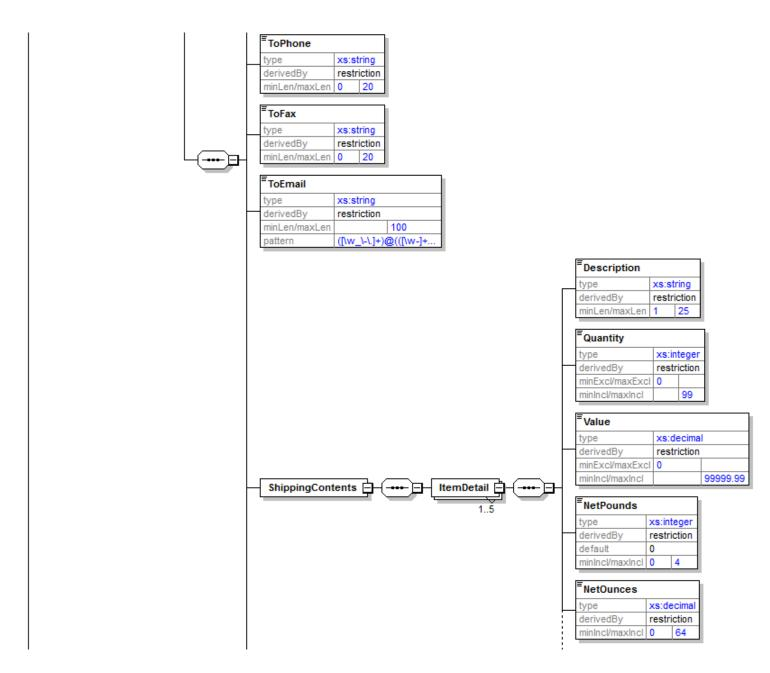
Scheme	Host	Path	API	XML
https://	secure.shippingapis.com	/ShippingAPI.dll	?API=CustomsCN22V2	&XML=(see below)
https://	secure.shippingapis.com	/ShippingAPI.dll	?API=CustomsCN22V2Certify	&XML=(see below)

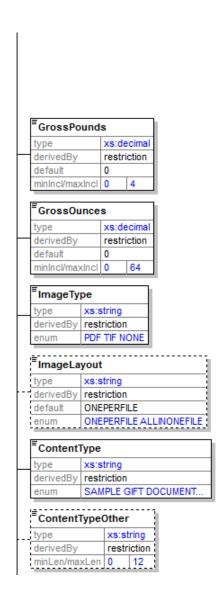
2.1.2 Request Diagram



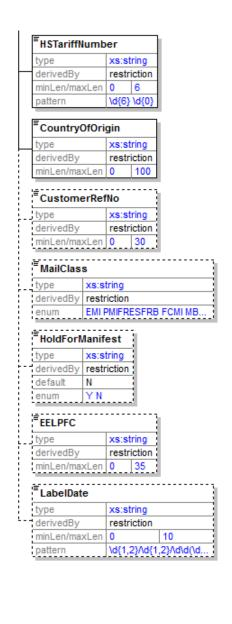








[≡] HSTariffNumber					
type xs:string					
derivedBy	restriction				
minLen/maxLen	0	6			
pattern \d{6} \d{0}					



CustomsCN22V2CertifyRequest substGrp CustomsCN22V2Request

2.1.3 Request Parameters

Tag Name	Occurs	Description	Туре	Validation
CustomsCN22V2Request	required once	API=CustomsCN22V2 PS Form 2976, Customs Declaration CN 22 - Sender's Declaration, is used by foreign customs' authorities to clear mail for entry into their country and, when appropriate, assess duty and taxes. Failure to fully and accurately complete this form may result in the delay of the mail, inconvenience to the recipient, or the incorrect assessment of duty and taxes. See section 2.0 for additional standards and authorized mailpieces this form may be applied to.	(group)	
CustomsCN22V2Request / @USERID	required	This attribute specifies your Web Tools ID. See the Developer's Guide for information on obtaining your USERID.	NMTOKEN	
CustomsCN22V2Request / @PASSWORD	optional	For backward compatibility; not validated.	token	
CustomsCN22V2Request / Option	optional	This tag is for future use. Do not enter any value. For example: <option></option>	empty	
CustomsCN22V2Request / FromFirstName	required once	Both FromFirstName and FromLastName are required if FromFirmName is left blank. For example: <fromfirstname>John</fromfirstname>	string	maxLength=24 minLength=0 whiteSpace=collapse First and last names are concatenated and then truncated to 45 characters to fit on label
CustomsCN22V2Request / FromLastName	required once	Both FromFirstName and FromLastName are required if FromFirmName is left blank. For example: <fromlastname>Doe</fromlastname>	string	maxLength=24 minLength=0 whiteSpace=collapse First and last names are concatenated and then truncated to 45 characters to fit on label

Tag Name	Occurs	Description	Туре	Validation
CustomsCN22V2Request / FromFirm	required once	FromFirm is required if FromFirstName or FromLastName (or both) are left blank. For example: <fromfirm></fromfirm>	string	maxLength=45 minLength=0 whiteSpace=collapse Maximum length restriction is handled by truncation
CustomsCN22V2Request / FromAddress1	optional	Use this tag for a suite or apartment number only. Otherwise, leave blank. For example: <fromaddress1></fromaddress1>	string	maxLength=45 minLength=0 whiteSpace=collapse Maximum length restriction is handled by truncation
CustomsCN22V2Request / FromAddress2	required once	Use this tag for the primary address line. For example: <fromaddress2>10 Elm Street </fromaddress2>	string	maxLength=45 minLength=1 whiteSpace=collapse Maximum length restriction is handled by truncation
CustomsCN22V2Request / FromUrbanization	optional	Use this tag for Puerto Rico only. ZIP Code prefixes 006 to 009, if area is so designated. For example: <fromurbanization>URB Caparra Ter</fromurbanization>	string	maxLength=28 minLength=0 whiteSpace=collapse Maximum length restriction is handled by truncation
CustomsCN22V2Request / FromCity	required once	The city is any acceptable mailing name for the five-digit ZIP Code serving the intended recipient. For example: <fromcity>Anytown</fromcity>	string	maxLength=22 minLength=1 whiteSpace=collapse Maximum length restriction is handled by truncation
CustomsCN22V2Request / FromState	required once	Use 2-letter USPS abbreviation. For example: <fromstate>TX</fromstate>	string	length=2 whiteSpace=collapse
CustomsCN22V2Request / FromZip5	required once	Use valid 5-digit ZIP code. For example: <fromzip5>01234</fromzip5>	string	whiteSpace=collapse minLength=5 pattern=\d{5}
CustomsCN22V2Request / FromZip4	optional	If value is entered, four digits are required. This is the ZIP+4 extension. For example: <fromzip4>5678</fromzip4>	string	whiteSpace=collapse minLength=0 maxLength=4 pattern=\d{4} pattern=\d{0}

Tag Name	Occurs	Description	Туре	Validation
CustomsCN22V2Request / FromPhone	optional	10 digits required (including area code), with no punctuation. Use format: 2125551234 For example: <fromphone>555555555/FromPhone></fromphone>	string	whiteSpace=collapse minLength=10 pattern=\d{10}
CustomsCN22V2Request / ToAddress1	required once	Six address lines are provided, but only one is required. Use as many as needed for complete address. For example: <toaddress1>Ms. C. P. Apple</toaddress1> <toaddress2></toaddress2> <toaddress3>Apartado 3068</toaddress3> <toaddress4></toaddress4>	string	maxLength=45 minLength=0 whiteSpace=collapse
CustomsCN22V2Request / ToAddress2	required once	Six address lines are provided, but only one is required. Use as many as needed for complete address.	string	maxLength=45 minLength=0 whiteSpace=collapse
CustomsCN22V2Request / ToAddress3	required once	Six address lines are provided, but only one is required. Use as many as needed for complete address.	string	maxLength=45 minLength=0 whiteSpace=collapse
CustomsCN22V2Request / ToAddress4	required once	Six address lines are provided, but only one is required. Use as many as needed for complete address.	string	maxLength=45 minLength=0 whiteSpace=collapse
CustomsCN22V2Request / ToAddress5	required once	Six address lines are provided, but only one is required. Use as many as needed for complete address. For example: <toaddress5>Paris</toaddress5>	string	maxLength=45 minLength=0 whiteSpace=collapse
CustomsCN22V2Request / ToAddress6	required once	Six address lines are provided, but only one is required. Use as many as needed for complete address. For example: <toaddress6>46807</toaddress6>	string	maxLength=45 minLength=0 whiteSpace=collapse
CustomsCN22V2Request / (sequence)	required once	Either a ToCountry or ToAPOFPOZip5 code may be specified but not both. Use ToAPOFPOZip5 when destination is an APO, FPO, DPO or US Possession, Territory or Freely Associated State ZIP code.	(group)	

Tag Name	Occurs	Description	Туре	Validation
CustomsCN22V2Request / (sequence) / ToCountry	required once	The country name entered must match an entry from the USPS-approved International Index of Countries and Localities (see http://pe.usps.com/text/imm/immctry.htm). To avoid request errors, use the country name exactly as it appears in the Index of Countries and Localities. For example: <tocountry>Japan</tocountry>	string	minLength=0 whiteSpace=collapse maxLength=80
CustomsCN22V2Request / (sequence) / ToAPOFPOZip5	optional	If destination is one of the 50 states or DC, an APO, FPO, DPO or US Possession, Territory or Freely Associated State supply the ZIP code here. Note that Address5 and Address6 are ignored when ToAPOFPOZip is supplied. Military addresses must show the grade, full name with middle name or initial, and PSC number, unit number, or ship name. Replace the city name with "APO", "FPO", "DPO" and the state with "AA," "AE," or "AP," and use a special ZIP Code. Enter the recipient APO/FPO ZIP code using tag <toapofpozip5>. For example: <toapofpozip5>96612</toapofpozip5> Use the tags <toaddress1>, <toaddress2>, <toaddress3>, <toaddress4> for the recipient address. Use the tag <toaddress4> to enter the entire APO, FPO, DPO city, state, and ZIP code. For example: <toaddress4>FPO, AP 96612</toaddress4></toaddress4></toaddress4></toaddress3></toaddress2></toaddress1></toapofpozip5> tag. Packages addressed to non-military destinations in US Possessions, Territories and Freely Associated States are addressed by entering the recipient zip code in the <toapofpozip5> tag. For example: <toapofpozip5>96799</toapofpozip5> Use the tags <toaddress1>, <toaddress2>, <toaddress3>, <toaddress4> for the recipient address.</toaddress4></toaddress3></toaddress2></toaddress1></toapofpozip5>	string	minLength=0 maxLength=5 whiteSpace=collapse pattern=\d{5} pattern=\d{0}

Tag Name	Occurs	Description	Туре	Validation
CustomsCN22V2Request / ToPhone	required once	No format checking is done on international phone numbers. For example: <tophone>011 52 (322)222- 0069</tophone>	string	maxLength=20 minLength=0 whiteSpace=collapse Maximum length restriction is handled by truncation
CustomsCN22V2Request / ToFax	required once	No format checking is done on international fax numbers. For example: <tofax>011 52 (322)222-0074</tofax>	string	maxLength=20 minLength=0 whiteSpace=collapse Maximum length restriction is handled by truncation
CustomsCN22V2Request / ToEmail	required once	Single, complete valid e-mail address is required if tag is used. For example: <toemail>cpapple@email.com</toemail>	string	maxLength=100 whiteSpace=collapse pattern=([\w_\-\.]+)@(([\w-]+\.))+[a-zA-Z]{2,4} Maximum length restriction is handled by truncation
CustomsCN22V2Request / ShippingContents	required once	Groups the ItemDetail elements.	(group)	
CustomsCN22V2Request / ShippingContents / ItemDetail	required once repeating up to 5 times	Each element represents a single content-declaration line item.	(group)	
CustomsCN22V2Request / ShippingContents / ItemDetail / Description	required once	Description of the item. For example: <description>Policy guidelines document</description>	string	maxLength=25 minLength=1 whiteSpace=collapse Maximum length restriction is handled by truncation
CustomsCN22V2Request / ShippingContents / ItemDetail / Quantity	required once	Quantity of the item. Integer value required. For example: <quantity>1</quantity>	integer	whiteSpace=collapse minExclusive=0 maxInclusive=99

Tag Name	Occurs	Description	Туре	Validation
CustomsCN22V2Request / ShippingContents / ItemDetail / Value	required once	The data entered with this tag provides the total value for the line item. If the item is 2 boxes of 50 pens and the value of each box is \$10.00, "20.00" (2 boxes x \$10.00) should be entered. If the value of each pen is .25 then "25.00" (100 pens x .25) should be entered. For example: <value>55.00</value> **NOTE: Greater values may be allowed to APO, FPO, DPO destinations, US Possessions, Territories and Freely Associated States.	decimal	whiteSpace=collapse minExclusive=0 totalDigits=8 maxInclusive=400.00
CustomsCN22V2Request / ShippingContents / ItemDetail / NetPounds	required once	Provide the integral pounds component of the weight of the entire line item. For example: <netpounds>1</netpounds> ** NOTE: Greater values may be allowed to APO, FPO, DPO destinations, US Possessions, Territories and Freely Associated States.	integer	default=0 whiteSpace=collapse totalDigits=2 minInclusive=0 maxInclusive=4
CustomsCN22V2Request / ShippingContents / ItemDetail / NetOunces	required once	Provide the ounces component of the weight of the entire line item. For example: <netounces>5</netounces> ** NOTE: Greater values may be allowed to APO, FPO, DPO destinations, US Possessions, Territories and Freely Associated States.	decimal	whiteSpace=collapse totalDigits=5 minInclusive=0 maxInclusive=64
CustomsCN22V2Request / ShippingContents / ItemDetail / HSTariffNumber	required once	For commercial items only. If known, the HS tariff number (6-digit) must be based on the Harmonized Commodity Description and Coding System developed by the World Customs Organization. For example: <hstariffnumber>490110</hstariffnumber>	string	whiteSpace=collapse maxLength=6 minLength=0 pattern=\d{6} pattern=\d{0}

Tag Name	Occurs	Description	Туре	Validation
CustomsCN22V2Request / GrossPounds	required once	Gross pounds and ounces together represent the total package weight, including packing material. For example, a package weighing 3 lbs 8 ounces would have "3" entered here and "8" entered with the <grossounces> tag. The Web Tool will check for maximum shipping weight of 4 pounds. Allowable weight may change based on the service used to send package and the destination country. For example: <grosspounds>3</grosspounds> ** NOTE: Greater values may be allowed to APO, FPO, DPO destinations, US Possessions, Territories and Freely Associated States.</grossounces>	decimal	default=0 minInclusive=0 maxInclusive=4 totalDigits=5 whiteSpace=collapse
CustomsCN22V2Request / GrossOunces	required once	Enter the ounces component of the total package weight with this tag. For example: <grossounces>8</grossounces> ** NOTE: Greater values may be allowed to APO, FPO, DPO destinations, US Possessions, Territories and Freely Associated States.	decimal	default=0 whiteSpace=collapse totalDigits=5 maxInclusive=64 minInclusive=0
CustomsCN22V2Request / ImageType	required once	Controls the type of image returned in the response. For example: <imagetype>PDF</imagetype>	string	whiteSpace=collapse enumeration=PDF enumeration=TIF enumeration=NONE
CustomsCN22V2Request / ImageLayout	optional	Controls how the multipage form is returned in the response tags. "ONEPERFILE" returns one page per response tag while ALLINONEFILE returns all pages in a single response tag. The TRIM options conserve page space if possible by combining two form parts on a single page. For example: <imagelayout>TRIMONEPERFILE</imagelayout>	string	default=ONEPERFILE whiteSpace=collapse enumeration=ONEPERFILE enumeration=ALLINONEFILE
CustomsCN22V2Request / ContentType	required once	Enter a Content Type from the choices available. For example: <contenttype>DOCUMENTS</contenttype>	string	whiteSpace=collapse enumeration=SAMPLE enumeration=GIFT enumeration=DOCUMENTS enumeration=MERCHANDISE enumeration=OTHER

Tag Name	Occurs	Description	Туре	Validation
CustomsCN22V2Request / ContentTypeOther	optional	For content type description when CustomsCN22V2Request / ContentType="OTHER" For example: <contenttypeother>Pharmaceuticals</contenttypeother>	string	whiteSpace=collapse minLength=0 maxLength=24
CustomsCN22V2Request / HSTariffNumber	required once	For backward compatibility only. Use <hstariffnumber> field within the Item Detail group.</hstariffnumber>	string	
CustomsCN22V2Request / CountryOfOrigin	required once	For commercial items only. Country of Origin means the country where the goods originated, e.g. were produced, manufactured, or assembled. It is recommended you supply this information and attach an invoice to the outside to accelerate customs clearance in processing the items. The country name entered must match an entry from the USPS-approved International Index of Countries and Localities (see http://pe.usps.com/text/imm/immctry.htm). To avoid request errors, use the country name exactly as it appears in the Index of Countries and Localities. For example: <countryoforigin>United States</countryoforigin>	string	minLength=0 maxLength=100 whiteSpace=collapse
CustomsCN22V2Request / CustomerRefNo	optional	Written to Postal Manifest Detail record. For example: <customerrefno>Ref #369246</customerrefno>	string	maxLength=30 minLength=0 Maximum length restriction is handled by truncation
CustomsCN22V2Request / MailClass	optional	Restricted use. For authorized users, if present, must contain one of the valid choices. Ignored for all other users.	string	whiteSpace=collapse enumeration= EMI enumeration= PMIFRESFRB enumeration= FCMI enumeration= MBAG
CustomsCN22V2Request / HoldForManifest	optional	Restricted use. Holds manifest record for possible inclusion in SCAN request.	string	enumeration=Y enumeration=N

Tag Name	Occurs	Description	Туре	Validation
CustomsCN22V2Request / EELPFC	optional	Exemption and Exclusion Legend or PFC Code. Currently optional, in the future it may be required for use. Please refer to the International Mail Manual for further information - http://pe.usps.gov/text/imm/immc5_007.htm . To activate check boxes use "30.37a" or "30.37h". For example: <eelpfc>30.37a</eelpfc>	string	whiteSpace=collapse minLength=0 maxLength=35
CustomsCN22V2Request / LabelDate	optional	Date the mail will enter the mail stream. No more than 3 days in the future. Default is day of request. For example: <labeldate>09/28/2010</labeldate>	string	whiteSpace=collapse maxLength=10 pattern=\d{1,2}\/d{1,2}\/d\d(\d\d)?
CustomsCN22V2CertifyRequest	required once	API=CustomsCN22V2Certify This API is used by integrators to provide samples and/or to evaluate their software without producing a "live" shipping document.	(alias)	
Note: whiteSpace=collapse processing is currently limited to trimming leading and trailing spaces.				

2.1.4 Request Example

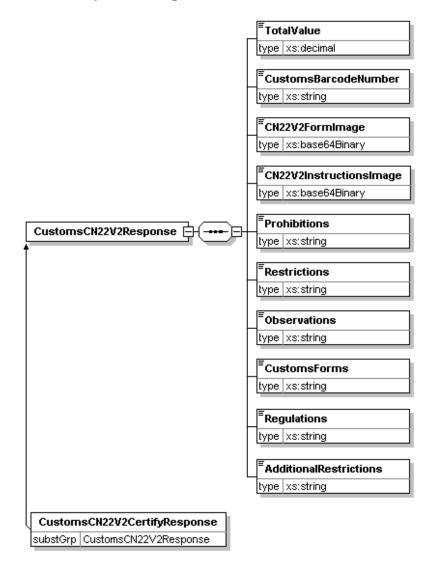
```
<CustomsCN22V2Request USERID="xxx" PASSWORD="">
 <FromFirstName/>
  <FromLastName/>
  <FromFirm>WASILLA PUBLIC LIBRARY
  <FromAddress2>391 N MAIN ST/FromAddress2>
 <FromCity>WASILLA/FromCity>
  <FromState>AK</FromState>
 <FromZip5>99654</FromZip5>
 <FromZip4/>
 <FromPhone>9073765913/FromPhone>
 <ToAddress1>The National Library of Russia</ToAddress1>
 <ToAddress2>Main Building</ToAddress2>
 <ToAddress3>1/3 Ostrovsky Square</ToAddress3>
 <ToAddress4>St. Petersburg</ToAddress4>
 <ToAddress5/>
  <ToAddress6/>
 <ToCountry>RUSSIA</ToCountry>
 <ToAPOFPOZip5/>
 <ToPhone>+7(812) 310-71-37</ToPhone>
  <ToFax/>
 <ToEmail>INF0@NLR.RU</ToEmail>
 <ShippingContents>
    <ltemDetail>
      <Description>Books (in English)/Description>
      <Quantity>2</Quantity>
```

USPS Web Tools Reference: Customs Forms (Document Version 8.2c)

```
<Value>20</Value>
     <NetPounds>3</NetPounds>
     <NetOunces>1</NetOunces>
     <HSTariffNumber>490199
   <ltemDetail>
     <Description>DVDs (in English)/Description>
     <Quantity>2</Quantity>
     <Value>50</Value>
     <NetPounds>0</NetPounds>
     <NetOunces>10</NetOunces>
     <HSTariffNumber>999099</HSTariffNumber>
   </ShippingContents>
 <GrossPounds>3</GrossPounds>
 <GrossOunces>11</GrossOunces>
 <ImageType>TIF</ImageType>
 <ImageLayout>ALLINONEFILE/ImageLayout>
 <ContentType>OTHER</ContentType>
 <ContentTypeOther>Language Materials</ContentTypeOther>
 <HSTariffNumber/>
 <CountryOfOrigin>UNITED STATES
 <EELPFC>30.37a</EELPFC>
</CustomsCN22V2Request>
```

2.2 Customs Forms (CN22V2) Response

2.2.1 Response Diagram

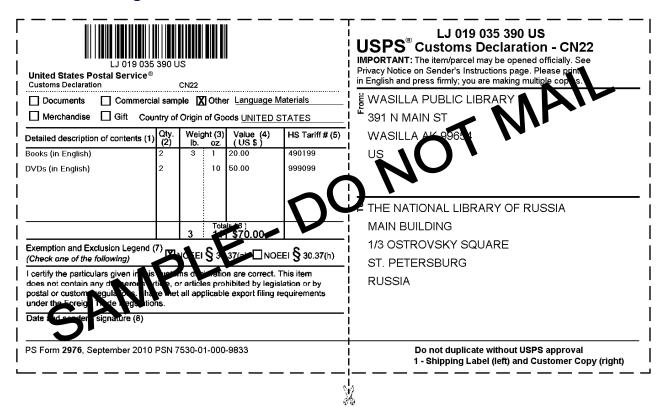


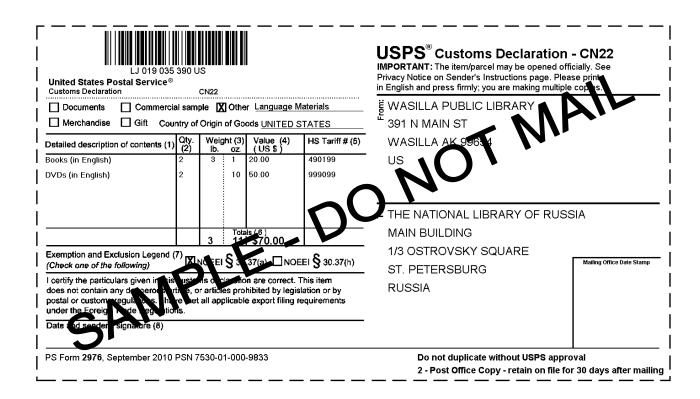
USPS Web Tools Reference: Customs Forms (Document Version 8.2c)

2.2.2 Response Parameters

Tag Name	Occurs	Description	Туре	Validation
CustomsCN22V2CertifyResponse	required once		(alias)	
CustomsCN22V2Response	required once		(group)	
CustomsCN22V2Response / TotalValue	required once	Value of all items being shipped	decimal	
CustomsCN22V2Response / CustomsBarcodeNumber	required once	Barcode number required by Customs Service	string	
CustomsCN22V2Response / CN22V2FormImage	required once	Encoded image of Customs Form CN 22 (empty if ImageType='NONE')	base64Binary	
CustomsCN22V2Response / CN22V2InstructionsImage	required once	Encoded image of Customs Form CN 22 instructions (empty if ImageType='NONE' or ImageLayout='ALLINONEFILE')	base64Binary	
CustomsCN22V2Response / Prohibitions	required once	List of items prohibited from mailing based on country of destination	string	
CustomsCN22V2Response / Restrictions	required once	Restrictions on items being shipped based on country of destination	string	
CustomsCN22V2Response / Observations	required once	Additional mailing information based on country of destination	string	
CustomsCN22V2Response / CustomsForms	required once	Customs forms required to mail to destination country	string	
CustomsCN22V2Response / Regulations	required once	Additional regulations for shipping to destination country	string	
CustomsCN22V2Response / AdditionalRestrictions	required once	Additional restrictions on items being shipped to destination country	string	

2.2.3 Label Diagram





Customs Forms 2976 Instructions

A PS Form 2976, Customs Declaration CN22 – Sender's Declaration, must be used on all First-Class Mail International® package-size items (small packets), the Priority Mail International® Small Flat Rate Box, M-bags, and certain Express Mail International® items. Refer to the International Mail Manual at pe.usps.com for additional information.

Also use this form on a First-Class Mail International mailpiece or the Priority Mail International Flat Rate Envelope if ANY of the following applies:

The mailpiece weighs 16 ounces or more (4 pound maximum weight limit);

The mailpiece exceeds 3/4 inch thick; or

The mailpiece contains dutiable contents.

NOTE: Priority Mail International Flat Rate Envelopes and First-Class Mail International large envelopes (flats) containing only documents, weighing under 16 ounces, and meeting the flat-size characteristics do not require a PS Form 2976.

Do not use this form for mailpieces: 1) Containing items valued over \$400; 2) requiring an export license; 3) containing goods (non-documents) destined to Iran or Syria; or 4) containing goods destined to Cuba, North Korea, or Sudan, other than gift parcels or humanitarian donations as defined by 15 CFR § 740.12.

For APO, FPO and DPO destinations, PS Form 2976 may be used when sending certain items (all domestic mail classes). Refer to the current "Overseas Military/Diplomatic Mail" section of the latest *Postal Bulletin* at *usps.com* for additional information.

Your goods may be subject to restrictions. It is the responsibility of the mailer to inquire about and to abide by any import and export regulations and restrictions (e.g., quarantine, pharmaceutical, etc.). This form must be properly completed.

FROM (Sender information) and TO (Addressee information) section: Sender and addressee's full name and full address must be entered in the blocks provided.

- (1) Enter a detailed description of each article e.g., "men's cotton shirts." General descriptions e.g., "samples", "food products" or "toiletries" are not permitted. (2), (3) and (4) Enter the quantity, net weight (pounds and ounces) and value of each article. (5) For commercial items only. If known, the 6-digit Harmonized System (HS) number must be based on the Harmonized Commodity Description Coding System developed by the World Customs Organization. (6) Enter the total quantity, weight and value of all articles.
- (7) Exemption and Exclusion Legend. In order to comply with U.S. Census Bureau Foreign Trade Regulations, check the box "NOEEI § 30.37(a)" or "NOEEI § 30.37(h)." Use the following explanations to help determine your choice:

NOEEI 30.37(a) may be used when the value of each class of goods is \$2,500 or less, when an export license is not required. This Exemption and Exclusion Legend may never be used for items sent to Cuba, North Korea, or Sudan.

NOEEI 30.37(h) may be used for gift parcels or humanitarian donations destined to certain sanctioned countries (as of 12/2009, this includes Cuba, North Korea, and Sudan), if the package complies with the conditions set forth in 15 CFR § 740.12.

(8) Sign and date the form. Your signature certifies that all entries are correct and the item(s) being mailed contain no dangerous, prohibited, or restricted contents per postal, customs, or destination country regulations. Your signature also certifies compliance with Foreign Trade Regulations and confirms your liability for the item(s) being mailed.

Privacy Act Statement: Your information will be used to satisfy reporting requirements for customs purposes. Collection is authorized by 39 U.S.C. 401, 403, 404, and 407; 13 U.S.C. 301 – 307; and 50 U.S.C. 1702. Providing this information is voluntary, but if not provided, we may not process your transaction. We do not disclose your information to third parties without your consent, except to facilitate the transaction, to act on your behalf or request, or as legally required. In addition to disclosures permitted by statute, this includes the following limited circumstances: to a congressional office on your behalf; to financial entities regarding financial transaction issues; to a USPS® auditor; to entities, including law enforcement, as required by law or in legal proceedings; to contractors and other entities aiding us to fulfill the service (service providers); and to domestic and international customs pursuant to federal law and agreements, the U.S. Census Bureau, and other governmental entities with authority over exportation.

2.2.4 Tagged Label Diagram

CustomsBarcodeNumber> United States Postal Service® Customs Declaration CN22 Documents Commercial sample Other Merchandise Gift Country of Origin of Goods CCountryofOrigin>	CustomsBarcodeNumber> USPS® Customs Declaration - CN22 IMPORTANT: The item/parcel may be opened officially. See Privacy Notice on Sender's Instructions page. Please print in English and press firmly; you are making multiple copies. E <pre></pre>	
Detailed description of contents (1) Qty. Weight (3) Value (4) HS Tariff # (5)	<pre><fromurbanization> <fromcity><fromstate><fromzip5><fromzip4></fromzip4></fromzip5></fromstate></fromcity></fromurbanization></pre>	
<description> <quantity> <value> <hstariffnumber> <netpounds> <netounces></netounces></netpounds></hstariffnumber></value></quantity></description>	8	
<grosspounds>Totals (6) <grossounces></grossounces></grosspounds>	├ . <toaddress1> <toaddress2> <toaddress3> <toaddress4></toaddress4></toaddress3></toaddress2></toaddress1>	
Exemption and Exclusion Legend (7) NOEEI § 30.37(a) NOEEI § 30.37(h)	<toaddress5> <toaddress6> <tocountry> Mailing Office Date Stamp</tocountry></toaddress6></toaddress5>	
I certify the particulars given in this customs declaration are correct. This item does not contain any dangerous article, or articles prohibited by legislation or by postal or customs regulations. I have met all applicable export filing requirements under the Foreign Trade Regulations.		
Date and sender's signature (8)		
PS Form 2976, September 2010 PSN 7530-01-000-9833	Do not duplicate without USPS approval 1 - Shipping Label (left) and Customer Copy (right)	

2.2.5 Response Example

3 Customs Forms (CP72V3) API

PS Form 2976-A, *Customs Declaration and Dispatch Note CP 72*, is used by foreign customs' authorities to clear mail for entry into their country and, when appropriate, assess duty and taxes. Failure to fully and accurately complete this form may result in the delay of the mail, inconvenience to the recipient, or the incorrect assessment of duty and taxes. This form is a six-part form that must be inserted into an adhesive-backed plastic carrier envelope (PS Form 2976-E, *Customs Declaration and Dispatch Note Envelope*).

The Customs Form PS 2976-A should be completed and properly affixed to the parcel so that copy 1, Customs Declaration, is flat and not folded and the contents can be read through the transparent plastic envelope. When required, place commercial invoices in the transparent plastic envelope with the customs declaration. The mailer is responsible for completing the appropriate customs declaration.

3.1 Customs Forms (CP72V3) Request

International Addressing and Customs Requirements

When using the tags described in the table below, it is imperative that the following guidelines be used:

- Addressee's full first, middle initial, and last name must be spelled out. Using "Grandma" or "Uncle" is not acceptable. Company names are acceptable.
- Sender's full first, middle initial, and last name must be spelled out. Using "Grandma" or "Uncle" is not acceptable. Company names are acceptable.
- Legible and complete customs declarations, including complete sender and addressee information, along with required import documentation, must be provided to specifically identify the content of any package. General descriptions such as "gift," "present," or "general merchandise" are not acceptable.
- List the value for each item enclosed in the package.

Refer to International Mail Manual, Section 120 for more addressing and custom forms details.

Without full sender and addressee information and a detailed description of the contents, the receiving country's customs organization may refuse to accept the parcel into their country.

Addressing Military Mail - APO, FPO, DPO

Military addresses must show the grade, full name with middle name or initial, and PSC number, unit number, or ship name. Replace the city name with "APO," "FPO," or "DPO," and the state with "AA," "AE," or "AP," and use a special ZIP Code. Enter the recipient APO, FPO, DPO ZIP code using tag <ToAPOFPOZip5>.

For example: <ToAPOFPOZip5>96612</ToAPOFPOZip5>

Use the tags <ToAddress1>, <ToAddress2>, <ToAddress3>, <ToAddress4> for the recipient address. Use the tag <ToAddress4> to enter the entire APO, FPO, DPO city, state, and ZIP code.

For example: <ToAddress4>FPO, AP 96612</ToAddress4>

Addressing the 50 states, DC, US Possessions, Territories and Freely Associated States

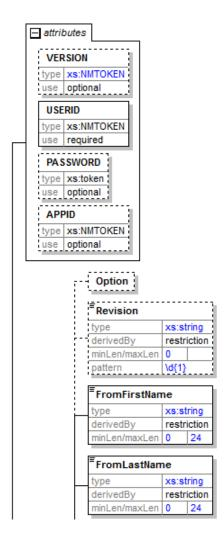
Packages addressed to the 50 states, DC and non-military destinations in US Possessions, Territories and Freely Associated States are addressed by entering the recipient zip code in the <ToAPOFPOZip5> tag. For example:

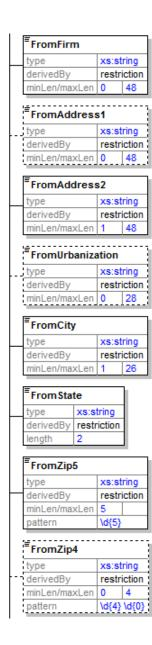
- <ToAddress1>Superintendent</ToAddress1>
- <ToAddress2>National Park of American Samoa</ToAddress2>
- <ToAddress3>P.O. Box 12345</Address3>
- <ToAddress4/>
- <ToPostalCode/>
- <ToCity>Pago Pago</City>
- <ToCountry/>
- <ToAPOFPOZip5/>96799<ToAPOFPOZip5/>


3.1.1 API Signature


Scheme	Host Path	API		XML
https://	secure.shippingapis.com	/ShippingAPI.dll	?API=CustomsCP72V3	&XML=(see below)
https://	secure.shippingapis.com	/ShippingAPI.dll	?API=CustomsCP72V3Certify	&XML=(see below)

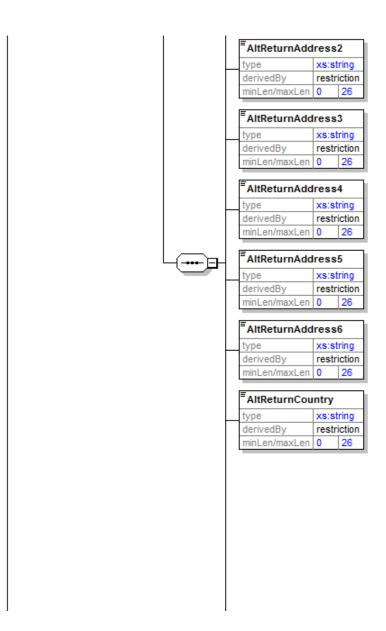
3.1.2 Request Diagram



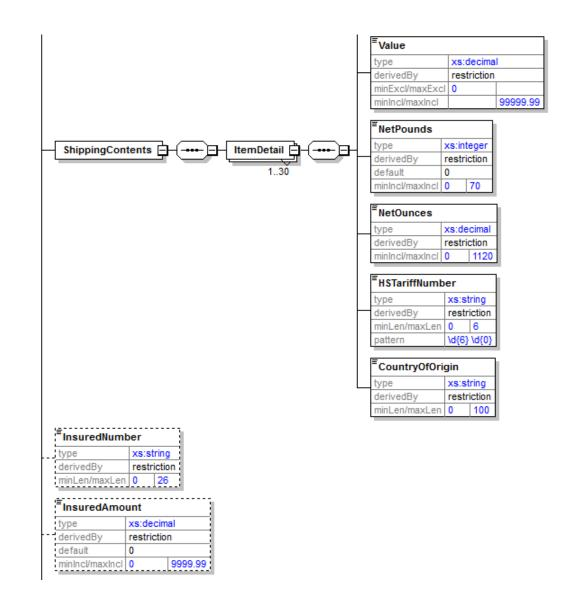


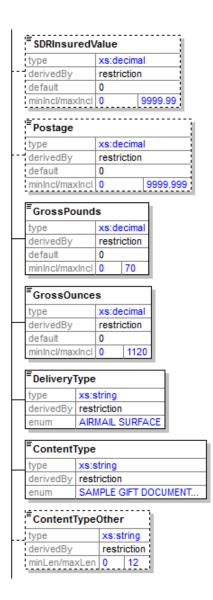


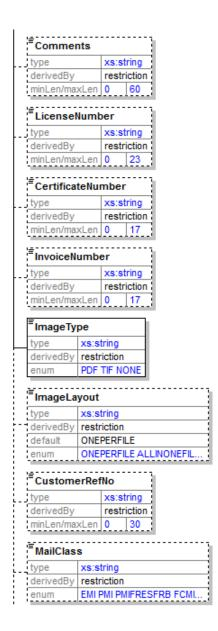





Description			
type	XS:	string	
derivedBy	res	triction	ī
minLen/maxLen	1	56	
Quantity			
	ve	intene	
type	-	s:intege	-
	-	s:intege strictio	-









CustomsCP72V3CertifyRequest substGrp CustomsCP72V3Request

3.1.3 Request Parameters

Tag Name	Occurs	Description	Туре	Validation
CustomsCP72V3Request	required once	API=CustomsCP72V3 PS Form 2976-A, Customs Declaration and Dispatch Note CP 72, is used by foreign customs' authorities to clear mail for entry into their country and, when appropriate, assess duty and taxes. Failure to fully and accurately complete this form may result in the delay of the mail, inconvenience to the recipient, or the incorrect assessment of duty and taxes. This form is a sixpart form that must be inserted into an adhesive-backed plastic carrier envelope (PS Form 2976-E, Customs Declaration and Dispatch Note Envelope).	(group)	
CustomsCP72V3Request / @USERID	required	This attribute specifies your Web Tools ID. See the Developer's Guide for information on obtaining your USERID.	NMTOKEN	
CustomsCP72V3Request / @PASSWORD	optional	For backward compatibility; not validated.	token	
CustomsCP72V3Request / Option	optional	This tag is for future use. Do not enter any value. For example: <option></option>	empty	
CustomsCP72V3Request / FromFirstName	required once	Both FromFirstName and FromLastName are required if FromFirmName is left blank. For example: <fromfirstname>John</fromfirstname>	string	maxLength=24 minLength=0 whiteSpace=collapse When length > 24, first and last names are concatenated and then truncated to fit on label
CustomsCP72V3Request / FromLastName	required once	Both FromFirstName and FromLastName are required if FromFirmName is left blank. For example: <fromlastname>Doe</fromlastname>	string	maxLength=24 minLength=0 whiteSpace=collapse When length > 24, first and last names are concatenated and then truncated to fit on label
CustomsCP72V3Request / FromFirm	required once	FromFirm is required if FromFirstName or FromLastName (or both) are left blank. For example: <fromfirm></fromfirm>	string	maxLength=48 minLength=0 whiteSpace=collapse Maximum length restriction is handled by truncation

Tag Name	Occurs	Description	Туре	Validation
CustomsCP72V3Request / FromAddress1	optional	Use this tag for a suite or apartment number only. Otherwise, leave blank. For example: <fromaddress1></fromaddress1>	string	maxLength=48 minLength=0 whiteSpace=collapse Maximum length restriction is handled by truncation
CustomsCP72V3Request / FromAddress2	required once	Use this tag for the primary address line. For example: <fromaddress2>10 Elm Street </fromaddress2>	string	maxLength=48 minLength=1 whiteSpace=collapse Maximum length restriction is handled by truncation
CustomsCP72V3Request / FromUrbanization	optional	Use this tag for Puerto Rico only. ZIP Code prefixes 006 to 009, if area is so designated. For example: <fromurbanization>URB Caparra Ter</fromurbanization>	string	maxLength=28 minLength=0 whiteSpace=collapse Maximum length restriction is handled by truncation
CustomsCP72V3Request / FromCity	required once	The city is any acceptable mailing name for the five-digit ZIP Code serving the intended recipient. For example: <fromcity>Anytown</fromcity>	string	maxLength=26 minLength=1 whiteSpace=collapse Maximum length restriction is handled by truncation
CustomsCP72V3Request / FromState	required once	Use 2-letter USPS abbreviation. For example: <fromstate>TX</fromstate>	string	length=2 whiteSpace=collapse
CustomsCP72V3Request / FromZip5	required once	Use valid 5-digit ZIP code. For example: <fromzip5>01234</fromzip5>	string	whiteSpace=collapse minLength=5 pattern=\d{5}
CustomsCP72V3Request / FromZip4	optional	If value is entered, four digits are required. This is the ZIP+4 extension. For example: <fromzip4>5678</fromzip4>	string	whiteSpace=collapse minLength=0 maxLength=4 pattern=\d{4} pattern=\d{0}
CustomsCP72V3Request / FromPhone	optional	10 digits required (including area code), with no punctuation. Use format: 2125551234 For example: <fromphone>555555555/FromPhone></fromphone>	string	whiteSpace=collapse minLength=10 pattern=\d{10}

Tag Name	Occurs	Description	Туре	Validation
CustomsCP72V3Request / FromCustomsReference	optional	Enter a value for the "Sender's Customs Reference" that will appear on the label. The text entered is any reference number that the sender wishes to use. For example: <fromcustomsreference></fromcustomsreference>	string	maxLength=10 minLength=0 whiteSpace=collapse Maximum length restriction is handled by truncation
CustomsCP72V3Request / ToAddress1	required once	Four address lines are provided, but only one is required. Use as many as needed for complete address. For example: <toaddress1>Ms. C. P. Apple</toaddress1> <toaddress2></toaddress2> <toaddress3>Apartado 3068</toaddress3> <toaddress4></toaddress4>	string	maxLength=48 minLength=0 whiteSpace=collapse
CustomsCP72V3Request / ToAddress2	required once	Four address lines are provided, but only one is required. Use as many as needed for complete address.	string	maxLength=48 minLength=0 whiteSpace=collapse
CustomsCP72V3Request / ToAddress3	required once	Four address lines are provided, but only one is required. Use as many as needed for complete address.	string	maxLength=48 minLength=0 whiteSpace=collapse
CustomsCP72V3Request / ToAddress4	required once	Four address lines are provided, but only one is required. Use as many as needed for complete address.	string	maxLength=48 minLength=0 whiteSpace=collapse
CustomsCP72V3Request / ToPostalCode	required once	Enter the postal code for the recipient. For example: <topostalcode>46807</topostalcode>	string	maxLength=9 minLength=0 whiteSpace=collapse
CustomsCP72V3Request / ToCity	required once	Recipient's city. For example: <tocity>PUERTO VALLARTA</tocity>	string	maxLength=18 minLength=0 whiteSpace=collapse
CustomsCP72V3Request / (sequence)	required once	Either a ToCountry or ToAPOFPOZip5 code may be specified but not both. Use ToAPOFPOZip5 when destination is an APO, FPO, DPO or US Possession, Territory or Freely Associated State ZIP code.	(group)	

Tag Name	Occurs	Description	Туре	Validation
CustomsCP72V3Request / (sequence) / ToCountry	required once	The country name entered must match an entry from the USPS-approved International Index of Countries and Localities (see http://pe.usps.com/text/imm/immctry.htm). To avoid request errors, use the country name exactly as it appears in the Index of Countries and Localities. For example: <tocountry>Netherlands West Indies (Netherlands Antilles)</tocountry>	string	minLength=0 whiteSpace=collapse maxLength=100
CustomsCP72V3Request / (sequence) / ToAPOFPOZip5	optional	If destination is one of the 50 states or DC, an APO, FPO, DPO or US Possession, Territory or Freely Associated State supply the ZIP code here. Note that ToPostalCode and ToCity are ignored when ToAPOFPOZip is supplied. Military addresses must show the grade, full name with middle name or initial, and PSC number, unit number, or ship name. Replace the city name with "APO", "FPO", or "DPO" and the state with "AA," "AE," or "AP," and use a special ZIP Code. Enter the recipient APO, FPO, DPO ZIP code using tag <toapofpozip5>. For example: <toapofpozip5>96612</toapofpozip5> Use the tags <toaddress1>, <toaddress2>, <toaddress3>, <toaddress4> to enter the entire APO, FPO, DPO city, state, and ZIP code. For example: <toaddress4>FPO, AP 96612</toaddress4> Packages addressed to non-military destinations in US Possessions, Territories and Freely Associated States are addressed by entering the recipient zip code in the <toapofpozip5> tag. For example: <toapofpozip5>96799</toapofpozip5> Use the tags <toapofpozip5>96799</toapofpozip5> Use the tags <toaddress1>, <toaddress2>, <toaddress3>, <toaddress3>, <toaddress4> for the recipient address.</toaddress4></toaddress3></toaddress3></toaddress2></toaddress1></toapofpozip5></toaddress4></toaddress3></toaddress2></toaddress1></toapofpozip5>	string	minLength=0 maxLength=5 whiteSpace=collapse pattern=\d{5} pattern=\d{0}

Tag Name	Occurs	Description	Туре	Validation
CustomsCP72V3Request / ToPhone	required once	No format checking is done on international phone numbers. For example: <tophone>011 52 (322)222-0069</tophone>	string	maxLength=20 minLength=0 whiteSpace=collapse Maximum length restriction is handled by truncation
CustomsCP72V3Request / ToFax	required once	No format checking is done on international fax numbers. For example: <tofax>011 52 (322)222-0074</tofax>	string	maxLength=20 minLength=0 whiteSpace=collapse Maximum length restriction is handled by truncation
CustomsCP72V3Request / ToEmail	required once	Single, complete valid e-mail address is required if tag is used. For example: <toemail>cpapple@email.com</toemail>	string	maxLength=36 whiteSpace=collapse pattern=([\w_\-\.]+)@(([\w-]+\.))+[a-zA-Z]{2,4} Maximum length restriction is handled by truncation
CustomsCP72V3Request / ToReference	optional	Enter a value for the "Importer's Reference" that will appear on the label. For example: <toreference>Order #23432</toreference>	string	maxLength=36 minLength=0 whiteSpace=collapse Maximum length restriction is handled by truncation
CustomsCP72V3Request / NonDeliveryOption	required once	To be used in the event the package is undeliverable, enter one of the following: "RETURN" for package to be returned to the address specified above in the From* tags; "REDIRECT" to return package to address specified below in the AltReturn* tags; "ABANDON" to dispose of undeliverable package. For example: <nondeliveryoption>RETURN</nondeliveryoption>	string	enumeration=RETURN enumeration=REDIRECT enumeration=ABANDON

Tag Name	Occurs	Description	Туре	Validation
CustomsCP72V3Request / AltReturnAddress1	required once	Corresponds to the "REDIRECT" option with the NonDeliveryOption tag; ignored, otherwise. Six address lines are provided but only one is required. Use as many as needed for complete address. For example: <altreturnaddress1></altreturnaddress1> <altreturnaddress2></altreturnaddress2> <altreturnaddress3>Punta Engano</altreturnaddress3> <altreturnaddress4>Mactan Island</altreturnaddress4> <altreturnaddress5>Cebu 6015</altreturnaddress5> <altreturnaddress6></altreturnaddress6>	string	maxLength=26 minLength=0 whiteSpace=collapse Maximum length restriction is handled by truncation
CustomsCP72V3Request / AltReturnAddress2	required once	Corresponds to the "REDIRECT" option with the NonDeliveryOption tag; ignored, otherwise. Six address lines are provided but only one is required. Use as many as needed for complete address.	string	maxLength=26 minLength=0 whiteSpace=collapse Maximum length restriction is handled by truncation
CustomsCP72V3Request / AltReturnAddress3	required once	Corresponds to the "REDIRECT" option with the NonDeliveryOption tag; ignored, otherwise. Six address lines are provided but only one is required. Use as many as needed for complete address.	string	maxLength=26 minLength=0 whiteSpace=collapse Maximum length restriction is handled by truncation
CustomsCP72V3Request / AltReturnAddress4	required once	Corresponds to the "REDIRECT" option with the NonDeliveryOption tag; ignored, otherwise. Six address lines are provided but only one is required. Use as many as needed for complete address.	string	maxLength=26 minLength=0 whiteSpace=collapse Maximum length restriction is handled by truncation
CustomsCP72V3Request / AltReturnAddress5	required once	Corresponds to the "REDIRECT" option with the NonDeliveryOption tag; ignored, otherwise. Six address lines are provided but only one is required. Use as many as needed for complete address.	string	maxLength=26 minLength=0 whiteSpace=collapse Maximum length restriction is handled by truncation
CustomsCP72V3Request / AltReturnAddress6	required once	Corresponds to the "REDIRECT" option with the NonDeliveryOption tag; ignored, otherwise. Six address lines are provided but only one is required. Use as many as needed for complete address.	string	maxLength=26 minLength=0 whiteSpace=collapse Maximum length restriction is handled by truncation

Tag Name	Occurs	Description	Туре	Validation
CustomsCP72V3Request / AltReturnCountry	required once	Required when NonDeliveryOption='REDIRECT' and displayed as last line of redirect address. Use "UNITED STATES" for redirect addresses in the US or US Possessions and Territories. For Example: <altreturncountry>MEXICO</altreturncountry>	string	minLength=0 maxLength=26 whiteSpace=collapse Maximum length restriction is handled by truncation
CustomsCP72V3Request / ShippingContents	required once	Groups the ItemDetail elements.	(group)	
CustomsCP72V3Request / ShippingContents / ItemDetail	required once repeating up to 30 times	Each element represents a single content-declaration line item.	(group)	
CustomsCP72V3Request / ShippingContents / ItemDetail / Description	required once	Description of the item. For example: <description>Policy guidelines document</description>	string	maxLength=56 minLength=1 whiteSpace=collapse Maximum length restriction is handled by truncation
CustomsCP72V3Request / ShippingContents / ItemDetail / Quantity	required once	Quantity of the item. Integer value required. For example: <quantity>1</quantity>	integer	whiteSpace=collapse minExclusive=0 maxInclusive=99
CustomsCP72V3Request / ShippingContents / ItemDetail / Value	required once	The data entered with this tag provides the total value for the line item. If the item is 2 boxes of 50 pens and the value of each box is \$10.00, "20.00" (2 boxes x \$10.00) should be entered. If the value of each pen is .25 then "25.00" (100 pens x .25) should be entered. For example: <value>55.00</value>	decimal	whiteSpace=collapse minExclusive=0 totalDigits=8 maxInclusive=99999.99
CustomsCP72V3Request / ShippingContents / ItemDetail / NetPounds	required once	Provide the integral pounds component of the weight of the entire line item. For example: <netpounds>1</netpounds>	integer	default=0 whiteSpace=collapse totalDigits=2 minInclusive=0 maxInclusive=70
CustomsCP72V3Request / ShippingContents / ItemDetail / NetOunces	required once	Provide the ounces component of the weight of the entire line item. For example: <netounces>5</netounces>	decimal	whiteSpace=collapse totalDigits=5 minInclusive=0 maxInclusive=1120

Tag Name	Occurs	Description	Type	Validation
CustomsCP72V3Request / ShippingContents / ItemDetail / HSTariffNumber	required once	For commercial items only. If known, the HS tariff number (6-digit) must be based on the Harmonized Commodity Description and Coding System developed by the World Customs Organization. For example: <hstariffnumber>490110</hstariffnumber>	string	whiteSpace=collapse maxLength=6 minLength=0 pattern=\d{6} pattern=\d{0}
CustomsCP72V3Request / ShippingContents / ItemDetail / CountryOfOrigin	required once	For commercial items only. Country of Origin means the country where the goods originated, e.g. were produced, manufactured, or assembled. It is recommended you supply this information and attach an invoice to the outside to accelerate customs clearance in processing the items. The country name entered must match an entry from the USPS-approved International Index of Countries and Localities (see http://pe.usps.com/text/imm/immctry.htm). To avoid request errors, use the country name exactly as it appears in the Index of Countries and Localities. For example: <countryoforigin>United States</countryoforigin>	string	minLength=0 maxLength=100 whiteSpace=collapse
CustomsCP72V3Request / InsuredNumber	optional	For backward compatibility; not validated.	string	
CustomsCP72V3Request / InsuredAmount	optional	Use this tag for entering an insurance amount, if applicable. For example: <insuredamount>100.00</insuredamount>	decimal	default=0 minInclusive=0 maxInclusive=9999.99 totalDigits=8 whiteSpace=collapse
CustomsCP72V3Request / SDRInsuredValue	optional	Convert the U.S. dollar amount to the special drawing right (SDR) value and enter it in the SDR value block. For example, if the SDR conversion factor is 1 U.S. \$ = 0.6592 SDR, and if the Insured Amount is \$100, then enter: <sdrinsuredvalue>65.92</sdrinsuredvalue>	decimal	default=0 totalDigits=8 minInclusive=0 maxInclusive=9999.99 whiteSpace=collapse
CustomsCP72V3Request / Postage	optional	Use this tag for entering a postage amount, if known. For example: <postage></postage>	decimal	default=0 minInclusive=0 maxInclusive=9999.999 totalDigits=8 whiteSpace=collapse

Tag Name	Occurs	Description	Туре	Validation
CustomsCP72V3Request / GrossPounds	required once	Gross pounds and ounces together represent the total package weight, including packing material. For example, a package weighing 3 lbs 8 ounces would have "3" entered here and "8" entered with the <grossounces> tag. The Web Tool will check for maximum shipping weight of 70 pounds. Allowable weight may change based on the service used to send package and the destination country. For example: <grosspounds>3</grosspounds></grossounces>	decimal	default=0 minInclusive=0 maxInclusive=70 totalDigits=5 whiteSpace=collapse
CustomsCP72V3Request / GrossOunces	required once	Enter the ounces component of the total package weight with this tag. For example: <grossounces>8</grossounces>	decimal	default=0 whiteSpace=collapse totalDigits=5 maxInclusive=1120 minInclusive=0
CustomsCP72V3Request / DeliveryType	required once	Airmail or Surface must be specified. For example: <deliverytype>AIRMAIL</deliverytype>	string	whiteSpace=collapse enumeration=AIRMAIL enumeration=SURFACE
CustomsCP72V3Request / ContentType	required once	Enter a Content Type from the choices available. If "OTHER" then CustomsCP72V3Request / ContentTypeOther is a required value. For example: <contenttype>DOCUMENTS</contenttype>	string	whiteSpace=collapse enumeration=SAMPLE enumeration=GIFT enumeration=DOCUMENTS enumeration=MERCHANDISE enumeration=RETURN enumeration=OTHER
CustomsCP72V3Request / ContentTypeOther	optional	Required when CustomsCP72V3Request / ContentType="OTHER" For example: <contenttypeother>Pharmaceuticals</contenttypeother>	string	maxLength=12 whiteSpace=collapse minLength=0 Maximum length restriction is handled by truncation
CustomsCP72V3Request / Comments	optional	Enter any comments to appear on the form. For example: <comments></comments>	string	maxLength=60 minLength=0 whiteSpace=collapse Maximum length restriction is handled by truncation

Tag Name	Occurs	Description	Туре	Validation
CustomsCP72V3Request / LicenseNumber	optional	Enter license number, if known or if included in package. For example: <licensenumber>LIC-24356879</licensenumber>	string	maxLength=23 minLength=0 whiteSpace=collapse Maximum length restriction is handled by truncation
CustomsCP72V3Request / CertificateNumber	optional	Enter certificate number, if known or if included in package. For example: <certificatenumber>CERT- 97865342</certificatenumber>	string	maxLength=17 minLength=0 whiteSpace=collapse Maximum length restriction is handled by truncation
CustomsCP72V3Request / InvoiceNumber	optional	Enter invoice number, if known or if included in package. For example: <invoicenumber>INV-040903</invoicenumber>	string	maxLength=17 minLength=0 whiteSpace=collapse Maximum length restriction is handled by truncation
CustomsCP72V3Request / ImageType	required once	Controls the type of image returned in the response. For example: <imagetype>PDF</imagetype>	string	whiteSpace=collapse enumeration=PDF enumeration=TIF enumeration=NONE
CustomsCP72V3Request / ImageLayout	optional	Controls how the multipage form is returned in the response tags. "ONEPERFILE" returns one page per response tag while ALLINONEFILE returns all pages in a single response tag. The TRIM options conserve page space if possible by combining two form parts on a single page. For example: <imagelayout>TRIMONEPERFILE</imagelayout>	string	default=ONEPERFILE whiteSpace=collapse enumeration=ONEPERFILE enumeration=ALLINONEFILE enumeration=TRIMONEPERFILE enumeration=TRIMALLINONEFILE
CustomsCP72V3Request / CustomerRefNo	optional	Written to Postal Manifest Detail record. For example: <customerrefno>Ref #369246</customerrefno>	string	maxLength=30 minLength=0 Maximum length restriction is handled by truncation
CustomsCP72V3Request / MailClass	optional	Restricted use. For authorized users, if present, must contain one of the valid choices. Ignored for all other users.	string	whiteSpace=collapse enumeration=EMI enumeration=PMI enumeration=PMIFRESFRB enumeration=FCMI enumeration=MBAG

Tag Name	Occurs	Description	Туре	Validation
CustomsCP72V3Request / EELPFC	optional	Exemption and Exclusion Legend or PFC Code. Currently optional, in the future it may be required for use. Please refer to the International Mail Manual for further information - http://pe.usps.gov/text/imm/immc5_007.htm . For example: <eelpfc>30.37a</eelpfc>	string	whiteSpace=collapse maxLength=35 minLength=0
CustomsCP72V3Request / LabelDate	optional	Date the mail will enter the mail stream. No more than 3 days in the future. Default is day of request. For example: <labeldate>09/28/2010</labeldate>	string	whiteSpace=collapse maxLength=10 pattern=\d{1,2}\/d{1,2}\/d\d(\d\d)?
CustomsCP72V3CertifyRequest	required once	API=CustomsCP72V3Certify This API is used by integrators to provide samples and/or to evaluate their software without producing a "live" shipping document.	(alias)	
Note: whiteSpace=collapse processing is currently limited to trimming leading and trailing spaces.				

3.1.4 Request Example

```
<CustomsCP72V3Request USERID="xxx">
  <Option/>
  <FromFirstName>Alan/FromFirstName>
  <FromLastName>Smithee/FromLastName>
  <FromFirm>DGA</FromFirm>
  <FromAddress1>LA Headquarters/FromAddress1>
  <FromAddress2>720 Sunset Blvd/FromAddress2>
  <FromUrbanization/>
  <FromCity>Los Angeles/FromCity>
  <FromState>CA</FromState>
  <FromZip5>90046</FromZip5>
  <FromZip4/>
  <FromPhone>3102892000</FromPhone>
  <FromCustomsReference>REF MMVIII/FromCustomsReference>
  <ToAddress1/>
  <ToAddress2>Directeur d'équipement et d'opérations</ToAddress2>
  <ToAddress3>Radiodiffusion Television Tunisienne TV 7</ToAddress3>
  <ToAddress4>71 av. de la liberte</ToAddress4>
  <ToPostalCode>1002</ToPostalCode>
  <ToCity>Tunis</ToCity>
  <ToCountry>Tunisia</ToCountry>
  <ToAPOFPOZip5/>
  <ToPhone>+216 7555 7555</ToPhone>
  <ToFax>+216 5557 5557</ToFax>
  <ToEmail>INF0@TUNISIATV.COM</ToEmail>
```

```
<ToReference>N/A</ToReference>
<NonDeliveryOption>REDIRECT</NonDeliveryOption>
<AltReturnAddress1>DGA</AltReturnAddress1>
<a href="mailto:</a></altReturnAddress2>NY Headquarters</altReturnAddress2>
<AltReturnAddress3>110 West 57th Street</AltReturnAddress3>
<AltReturnAddress4>New York, NY 10019</AltReturnAddress4>
<AltReturnAddress5/>
<AltReturnAddress6/>
<a href="mailto:</a></altReturnCountry>UNITED STATES</altReturnCountry>
<ShippingContents>
  < Item Detail>
    <Description>Unexposed film in canisters
    <Quantity>10</Quantity>
    <Value>714</Value>
    <NetPounds>30</NetPounds>
    <NetOunces>20</NetOunces>
    <HSTariffNumber>360256
    <CountryOfOrigin>JAPAN</CountryOfOrigin>
  < Item Detail>
    <Description>Microphones/Description>
    <Quantity>2</Quantity>
    <Value>320.5</Value>
    <NetPounds>6</NetPounds>
    <NetOunces>0</NetOunces>
    <HSTariffNumber>851810
    <CountryOfOrigin>UNITED STATES
```

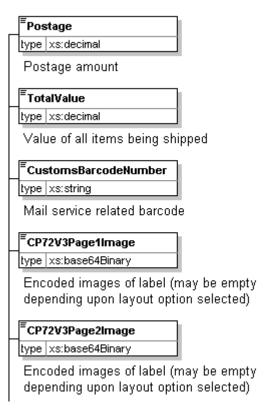
```
<ltemDetail>
   <Description>Panaflex™ Lens
   <Quantity>1</Quantity>
   <Value>298</Value>
   <NetPounds>4</NetPounds>
   <NetOunces>8</NetOunces>
   <HSTariffNumber>900211
   <CountryOfOrigin>GERMANY</CountryOfOrigin>
  </ShippingContents>
<InsuredNumber>INS-MM-16-35-70/InsuredNumber>
<InsuredAmount>1332.5/InsuredAmount>
<SDRInsuredValue>848.305</SDRInsuredValue>
<Postage>661.5</Postage>
<GrossPounds>41</GrossPounds>
<GrossOunces>12</GrossOunces>
<DeliveryType>AIRMAIL
<ContentType>OTHER</ContentType>
<ContentTypeOther>EQUIPMENT</ContentTypeOther>
<Comments>Fragile et sensible à la lumière, manipulez svp avec soin.
<LicenseNumber>LIC-2-86-007</LicenseNumber>
<CertificateNumber>CERT-MPAA-PG-13
<InvoiceNumber/>
<ImageType>TIF
<ImageLayout>ALLINONEFILE/ImageLayout>
<CustomerRefNo/>
```

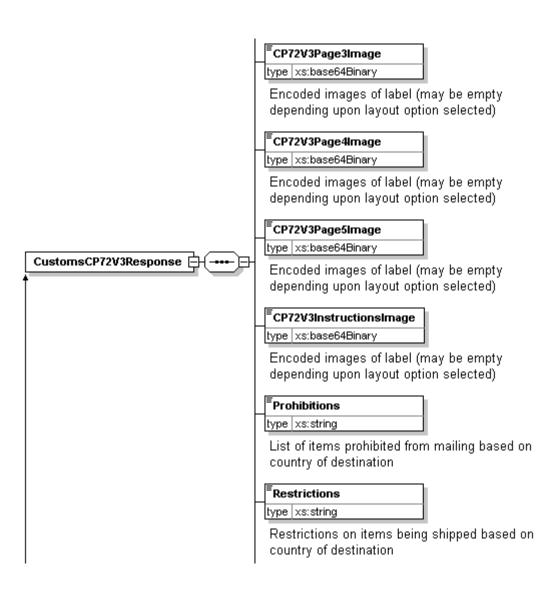
<EELPFC>NOEEI 30.37a</EELPFC>

</CustomsCP72V3Request>

3.2 Customs Forms (CP72V3) Response

3.2.1 Response Diagram





[≡]Observations

type xs:string

Additional mailing information based on country of destination

CustomsForms

type xs:string

Customs forms required to mail to destination country

ERegulations

type xs:string

Additional regulations for shipping to destination country

AdditionalRestrictions

type xs:string

Additional restrictions on items being shipped to destination country

 ${\bf Customs CP72V3 Certify Response}$

substGrp CustomsCP72V3Response

3.2.2 Response Parameters

Tag Name	Occurs	Description	Туре	Validation
CustomsCP72V3Response	required once		(group)	
CustomsCP72V3Response / Postage	required once	Postage amount	decimal	
CustomsCP72V3Response / TotalValue	required once	Value of all items being shipped	decimal	
CustomsCP72V3Response / CustomsBarcodeNumber	required once	Mail service related barcode	string	
CustomsCP72V3Response / CP72V3Page1Image	required once	Encoded images of label (may be empty depending upon layout option selected)	base64Binary	
CustomsCP72V3Response / CP72V3Page2Image	required once	Encoded images of label (may be empty depending upon layout option selected)	base64Binary	
CustomsCP72V3Response / CP72V3Page3Image	required once	Encoded images of label (may be empty depending upon layout option selected)	base64Binary	
CustomsCP72V3Response / CP72V3Page4Image	required once	Encoded images of label (may be empty depending upon layout option selected)	base64Binary	
CustomsCP72V3Response / CP72V3Page5Image	required once	Encoded images of label (may be empty depending upon layout option selected)	base64Binary	
CustomsCP72V3Response / CP72V3InstructionsImage	required once	Encoded images of label (may be empty depending upon layout option selected)	base64Binary	
CustomsCP72V3Response / Prohibitions	required once	List of items prohibited from mailing based on country of destination	string	
CustomsCP72V3Response / Restrictions	required once	Restrictions on items being shipped based on country of destination	string	
CustomsCP72V3Response / Observations	required once	Additional mailing information based on country of destination	string	
CustomsCP72V3Response / CustomsForms	required once	Customs forms required to mail to destination country	string	
CustomsCP72V3Response / Regulations	required once	Additional regulations for shipping to destination country	string	

Tag Name	Occurs	Description	Туре	Validation
CustomsCP72V3Response / AdditionalRestrictions	required once	Additional restrictions on items being shipped to destination country	string	
CustomsCP72V3CertifyResponse	required once		(alias)	

3.2.3 Label Diagram





CJ 049 993 219 US	C	Customs Decla	aration and Disp	Postal Service® atch Note — CP 72 ay be opened officially.
ALAN SMITHEE DGA LA HEADQUARTERS 720 SUNSET BLVD LOS ANGELES CA 90046 US		Sender's Customs Reference (<i>If any</i>) REF MMVIII	Insured V - VALEUR DECLAF Insured Amount (US \$) \$1332.50	SDR Value \$848.31
DIRECTEUR D'ÉQUIPEMENT ET D'OPÉRATIONS RADIODIFFUSION TELEVISION TUNISIENNE TV 7 71 AV. DE LA LIBERTE 1002 TUNIS TUNISIA	NOT	NA		
Office of Exchange	Customs Duty	Please affix labels h	ere when required	
Check One X Airmail/ Priorit Curfact Nonpriority	Total Gross Wt. (4) 41 lb 12 oz	Total Value (6) \$1332.50	Postage and Fees (9)	\$661.50
Check One (10) Gis Commercial sample Merchandis Returned goods Other: Ed Comments (11 (e.g., grods Subject to quarantine, sanitary/phytosanitary insp Fragile et sensibre à là Unière, manipulez svp avec soin. Declaration by ALDRESSEE: I have received the parcel described on this note Date and addressee's signature I certify the particulars given in this customs declaration are correct. This item do dangerous article, or articles prohibited by legislation or by postal or customs reg applicable export filing requirements under the Foreign Trade Regulations. Date and sender's signature (15)	Sender's Instructions (16) Redirect to DGA NY HEADQUARTE 110 WEST 57TH S NEW YORK, NY 10 UNITED STATES	ons in Case of Nondelivery to Address Below: TERS 1 STREET 10019		
PS Form 2976-A , September 2010 , Facsimile Do not dupl	cate this form without USP	S approval.		3 - Dispatch Note

$- \, oldsymbol{-} \, - \, oldsymbol{-} \, oldsymbol{-} \,$ Cut along line- $\, oldsymbol{-} \,$ -United States Postal Service® Declaration and Dispatch Note — CP 72 The item/parcel may be opened officially. DONOT ALAN SMITHEE DGA LA HEADQUARTERS 720 SUNSET BLVD LOS ANGELES CA 90046 US V - VALEUR DECLARE REF MMVIII Insured Amount (US \$) SDR Value \$848.31 \$1332.50 Importer's Reference - Optional (If any) (Tax code/ VAT no./ Importer code) DIRECTEUR D'ÉQUIPEMENT ET D'OPÉRATIONS RADIODIFFUSION TELEVISION TUNISIENNE TV 7 71 AV. DE LA LIBERTE 1002 TUNIS TUNIS TUNISIA N/A Importer's Telephone/ Fax/ Email (If known) Phone: 216 7555 7555 Fax: 216 5557 5557 Email: INF0@TUNISIATV.COM For Commercial Senders Only Value (US \$) (5) Detailed Description of Contents (1) HS tariff number (7) Country of origin of goods (8) 714.00 360256 JΡ Unexposed film in canisters 10 31 4 2 320.50 851810 ÜS Microphones 6 Panaflex Lens 8 298.00 900211 ĎĒ 4 Total Gross Wt. (4) Total Value (6) \$1332.50 Check One Postage and Fees (9) Surface/ Nonpriority 41 lb 12 oz \$661.50 Sender's Instructions in Case of Nondelivery Mailing Office Date Stamp Check One (10) Commercial sample Merchandise (16) Redirect to Address Below: DGA Returned goods ○ Other : EQUIPMENT Comments (11 ods subject to quarantine, sanitary/phytosanitary inspection, or other restrictions) NY HEADQUARTERS Fragile et sensible à la License Number(s) (12) umière, manipulez svp avec soin. 110 WEST 57TH STREET Certificate Number(s) (13) Invoice Number (14) NEW YORK, NY 10019 CERT-MPAA-PG-13 UNITED STATES I certify the particulars given in this customs declaration are correct. This item does not contain any dangerous article, or articles prohibited by legislation or by postal or customs regulations. I have met all applicable export filing requirements under the Foreign Trade Regulations. Exemption and Exclusion Legend or PFC (17) NOEEI 30.37a Date and sender's signature (15) PS Form2976-A, September 2010, Facsimile Do not duplicate this form without USPS approval 4 - Post Office Copy

CJ 049 993 219 US ALAN SMITHEE DGA		United States Postal Service Customs Declaration and Dispatch Note — CP 72 The item/parcel may be opened officially. Strider's Customs Insured Reperence (if any) V - VALEUR DECLARE				
LA HEADQUARTERS 720 SUNSET BLVD LOS ANGELES CA 90046 US		1	14	LREFMMVIII ∟	sured Amount (US \$) \$1332.50	SDR Value \$848.31
DIRECTEUR D'ÉQUIPEMENT ET D'OPÉRATIONS RADIODIFFUSION TELEVISION TUNISIENNE TV 7 71 AV. DE LA LIBERTE 1002 TUNIS TUNISIA	1)		Importer's Reference (Tax code/ VAT no./ Ir N/A Importer's Telephone/ Phone: 216 7555 7555 Fax: 216 5557 5557 Email: INF0@TUNISIA	mporter code) Fax/ Email (If known)	
Detailed Description of Contents (1)	Qty. (2)	Net We	eight (3) oz.	Value (US \$) (5)	For Commercial Sen HS tariff number (7)	ders Only Country of origin of goods (8)
Unexposed film in canisters Microphones Panaflex Lens	10 2 1	31 6 4	4 8	714.00 320.50 298.00	360256 851810 900211	JP US DE
Check One X Airmat Prior Surface/ Nonpriority	☐ Airmai Prior 1 Surface/ Nonpriority Total Gross Wt. (4) 41 lb 12 oz			Total Value (6) \$1332.50	Postage and Fees (9)	\$661.50
Check One (10) Graments Commercial sample Merchandise Do aments Returned goods Cother: EQUIPMENT Comments (11. S., y.d.ods subject to quarantine, sanitary/phytosanitary inspection, or Fragile et sensible à la umière, manipulez svp avec soin. License Number(s) (12) Certificate Number(s) (13) Invoice Numi CERT-MPAA-PG-13 I certify the particulars given in this customs declaration are correct. This item does not conidangerous article, or articles prohibited by legislation or by postal or customs regulations. I applicable export filing requirements under the Foreign Trade Regulations. Date and sender's signature (15) PS Form2976-A, September 2010, Facsimile Do not duplicate this			ions)	Sender's Instructions (16) Redirect to Ac DGA NY HEADQUARTER: 110 WEST 57TH STI NEW YORS, NY 100 UNITED STATES Exemption and Exclusi NOEEI 30.37a	Mailing Office Date Stamp	

— — — — — — — — — — — — Fold or cut along line — — — — — — — — — — — — —

Instructions

Before completing this form, please read the following instructions carefully. NOTE: Your goods may be subject to restrictions.

INSTRUCTIONS FOR COMPLETING THIS FORM

Complete the declaration fully; otherwise, delay and inconvenience may result for the addressee. A false or misleading declaration may lead to a fine or seizure of the item and additional penalties. You may add a translation of the contents in a language accepted in the destination country.

Your goods may be subject to restrictions. It is your responsibility to comply with import and export regulations and restrictions (e.g., quarantine, pharmaceutical, etc.), and to determine what documents (e.g., commercial invoice, certificate of origin, health certificate, license, authorization for goods subject to quarantine such as plant, animal, or food products, etc.), if any are required in the destination country. Check the country listings at http://pe.usps.gov/, as well as the UPU List of Prohibited Items available at http://www.upu.int/en/activities/customs/list-of-prohibited-articles.html

FROM (Sender information) and TO (Addressee information) sections: The sender's and addressee's full name and full address must be entered in the blocks provided on the 2976-A. Incomplete names (e.g., initials) or incomplete address entries on the 2976-A may result in delayed handling by Customs and/or the delivery office.

Block 1: Enter a detailed description of each article – e.g., "men's cotton shirts." General descriptions – e.g., "samples", "food products" or "toiletries" – are not permitted. If there is insufficient space on the form to list all articles, use additional form(s) as needed. Indicate on the first form (to the right of the barcode) the following: "Additional forms enclosed". Obliterate the tracking number and barcode on subsequent form(s) and place all the form(s) into PS Form 2976-E (plastic envelope).

Blocks 2 and 3: Enter the quantity and net weight (in pounds and ounces) of each article.

Block 4: Enter the total weight of the package in pounds and ounces which corresponds to the weight used to calculate the postage

Block 5: Enter the value (in U.S. dollars) of each article.

Block 6: Enter the total value in U.S. dollars.

Blocks 7 and 8: Enter the 6-digit HS tariff number (if known), which must be based on the Harmonized Commodity Description and Coding System developed by the World Customs Organization. In block 8, 'Country of Origin' (if known) means the country where the goods originated – e.g., where produced/manufactured or assembled.

Block 9: Enter any postage and fees associated with the mail piece.

Block 10: Check the box specifying the category of the item

Block 11: Identify if special conditions or restrictions apply to items being mailed, if applicable.

Block 12 - Block 14: Enter License, Certificate, and/or Invoice number, if applicable

Block 15: Sign and date the form. Your signature certifies that all entries are correct and the item(s) being mailed contains no dangerous, prohibited, or restricted contents per postal, customs, or destination country regulations. Your signature also certifies compliance with Foreign Trade Regulations and confirms your liability for the item(s) being mailed.

Block 16: Select an option specifying instructions in case of nondelivery. Items returned to sender are subject to return charges at the sender's expense.

Block 17: Except for shipments to APO/FPO/DPO addresses, enter an Exemption and Exclusion Legend or a Proof of Filing Citation (PFC). Either an Exemption and Exclusion Legend or PFC must be displayed in block 17 before a package is presented to the Postal Service for mailing internationally or to an overseas U.S. Territory. In general, mailpieces containing any type of goods (per Schedule B Export Codes at http://www.census.gov/foreign-trade/schedules/b) valued at more than \$2,500 or requiring an export license under U.S. law must have a Proof of Filing Citation (PFC) issued by the U.S. Census Bureau, subject to certain exceptions. Mailpieces that are exempt from filing must have an Exemption and Exclusion Legend. Regardless of exemptions, all mailpieces must have a PFC if they are destined for certain occupations of the U.S. Census Bureau's Automated Export System (AES), or for additional information, please go to http://www.census.gov/foreign-trade/ess or call 1-800-549-0595. Please also refer to US Postal Service Publication 613, Shipping International Packages, for additional information.

Insert the completed form(s) into PS Form 2976-E, Customs Declaration Envelope – CP 91. Enclose any commercial documents into the envelope. Do not fold form set or wrap around the package. The entire barcode and all information must be visible. Remove the backing sheet and affix the envelope to the package on the address side.

PS Form 2976-A ,September 2010, Facsimile

Do not duplicate this form without USPS approval.

Sender's Copy

Privacy Act Statement: Your information will be used to satisfy reporting requirements for customs purposes. Collection is authorized by 39 U.S.C. 401, 403, 404, and 407; 13 U.S.C. 301 – 307; and 50 U.S.C. 1702. Providing this information is voluntary, but if not provided, we may not process your transaction. We do not disclose your information to third parties without your consent, except to facilitate the transaction, to act on your behalf or request, or as legally required. In addition to disclosures permitted by statute, this includes the following limited circumstances: to a congressional office on your behalf; to financial entities regarding financial transaction issues; to a USPS® auditor; to entities, including law enforcement, as required by law or in legal proceedings; to contractors and other entities aiding us to fulfill the service (service providers); and to domestic and international customs pursuant to federal law and agreements, the U.S. Census Bureau, and other governmental entities with authority over exportation.

PARCEL INDEMNITY COVERAGE: Indemnity for Priority Mail International® parcels, including insured and ordinary (uninsured) parcels, is provided only in accordance with Postal Service regulations in the Domestic Mail Manual (DMM®) and the International Mail Manual (IMM®). The DMM and IMM are available for inspection at any Post Office™ or online at http://pe.usps.gov/. The addressee must report damage or missing contents to the delivering Post Office immediately.

Ordinary, i.e. uninsured, Priority Mail International parcels include indemnity coverage against loss, damage or missing contents. Indemnity is limited to the lesser of the actual value of the contents or the maximum indemnity based on the weight of the article. The Priority Mail International Flat Rate Envelope and Priority Mail International Small Flat Rate Box are letter post items and do not include indemnity coverage.

Insured mail service is available for a fee and replaces indemnity on ordinary parcels. Insurance coverage varies by country and is not available to some countries. Indemnity coverage is subject to both U.S. Postal Service® regulations and the domestic regulations of the destination country. Insurance for loss, damage, or missing contents covers the actual (depreciated) value of the contents.

Claims for lost ordinary and insured parcels may be payable only to the sender, and claims for damage and missing contents may be payable only to the addressee. The sender or addressee may waive the right of payment in favor of the other.

FILING CLAIMS: To initiate an inquiry for loss, damage or missing contents, call the International Inquiry Center at 800-222-1811. International indemnity inquiries and claims for loss must be filed within the time limits for the service purchased. All claims for damage or missing contents must be filed immediately and the article, containers, packaging, and all contents received must be presented to the destination Post Office. Evidence of mailing (e.g., original mailing receipts or wrapper), evidence of insurance, and evidence of value (e.g., sales receipt or repair estimate) must be submitted in support of all claims. See IMM and Individual Country Listings for complete regulations at http://pe.usps.gov/.

EXCEPTIONS: No coverage is provided for consequential losses, delay, concealed damage, spoilage of perishable items, articles improperly packaged, articles too fragile to withstand normal handling in the mails, or prohibited articles. See the DMM and the IMM for the specific types of losses that are covered, the limitations on coverage, terms of insurance or indemnity and conditions of payment.

IMPORTANT: Indemnity coverage is not paid for Express Mail International or ordinary (uninsured) Priority Mail International parcels containing coins; banknotes; currency notes (paper money); securities of any kind payable to the bearer; traveler's checks; platinum, gold, silver (manufactured or not); precious stones; jewelry, including watches; and other valuable or prohibited articles. See the IMM for complete regulations.

3.2.4 Tagged Label Diagram

<customsbarcodenumber></customsbarcodenumber>			c		aration and Disp	Postal Service® atch Note — CP 72 hay be opened officially.	
<fromfirstname><fromlastname> <fromfirm></fromfirm></fromlastname></fromfirstname>				Sender's Customs Reference (<i>If any</i>)	Insured		
<pre></pre>				Insured Amount (US \$)	SDR Value <sdrinsuredvalue></sdrinsuredvalue>		
<toaddress1> <toaddress2> _ <toaddress3></toaddress3></toaddress2></toaddress1>				Importer's Reference (Tax code/ VAT no. <toreference></toreference>	e - Optional (If any) / Importer code)	1	
♀ <toaddress4> <topostalcode><tocity> <tocountry></tocountry></tocity></topostalcode></toaddress4>			Importer's Telephone/ Fax/ Email (If known) Phone: <tophone> Fax: <tofax> Email: <toemail></toemail></tofax></tophone>				
Detailed Description of Contents (1)	Qty. (2)	Net We	eight (3) oz.	Value (US \$) (5)	For Commercial Senders Only HS tariff number (7) Country of origin of goods (8)		
<description></description>	<quantity></quantity>	<net Pounds></net 	<net Ounces></net 	<value></value>	<hstariffnumber></hstariffnumber>	<countryoforigin></countryoforigin>	
Check One Airmail/ Priority Surface/ Nonpriority Total Gross Wt. (4) <grosspounds><grossounce< td=""><td>,</td><td>Total Value (6) <totalvalue></totalvalue></td><td colspan="3">Postage and Fees (9) <pre> <pre> <pre> <pre> </pre> </pre></pre></pre></td></grossounce<></grosspounds>			,	Total Value (6) <totalvalue></totalvalue>	Postage and Fees (9) <pre> <pre> <pre> <pre> </pre> </pre></pre></pre>		
Check One (10) Gift Commercial sample Merchandise Documents Returned goods Other: <contenttype (="" (11)="" (12)="" (13)="" <licensenumber="" avec="" certificate="" comments="" e.g.,="" et="" fragile="" goods="" inspection,="" invoice="" la="" license="" lumière,="" manipulez="" num="" number(s)="" or="" phytosanitary="" quarantine,="" sanitary="" sensible="" soin.="" subject="" svp="" to="" à=""> Certify the particulars given in this customs declaration are correct. This item does not cordangerous article, or articles prohibited by legislation or by postal or customs regulations. I applicable export filing requirements under the Foreign Trade Regulations. Date and sender's signature (15)</contenttype>			ions)	(16) <nondelivery <returnaddress1=""> <returnaddress2> <returnaddress3> <returnaddress4> <returnaddress6> <returnaddress6> <returnaddress6> <returnaddress6></returnaddress6></returnaddress6></returnaddress6></returnaddress6></returnaddress4></returnaddress3></returnaddress2></nondelivery>	ns in Case of Nondelivery (Option) usion Legend or PFC (17)	Mailing Office Date Stamp	
PS Form 2976-A , September 2010, Facsimile Do not duplicate this form without USPS approval. 1 - Customs Declaration							

3.2.5 Response Example

```
<?xml version="1.0"?>
<CustomsCP72V3Response>
 <Postage>661.5</Postage>
  <TotalValue>1332.50</TotalValue>
  <CustomsBarcodeNumber>CJXXXXXXXXXUS</CustomsBarcodeNumber>
 <CP72V3Page2Image/>
 <CP72V3Page3Image/>
 <CP72V3Page4Image/>
 <CP72V3Page5Image/>
 <CP72V3InstructionsImage/>
 <Prohibitions>Arms of all kinds. Aspirin, sulfa drugs, and vi<!--1109 skipped-->.
 <Restrictions>Banknotes require a permit issued by the Tunisian <!--335 skipped-->.
  <Observations>None</Observations>
 <CustomsForms>First-Class Mail International items and Priority <!--155 skipped--->)
 < Regulations > Country Code: TN Reciprocal Service Name: <!--1662 skipped--->0</ Regulations >
  <AdditionalRestrictions>No Additional Restrictions Data found.</AdditionalRestrictions>
</CustomsCP72V3Response>
```