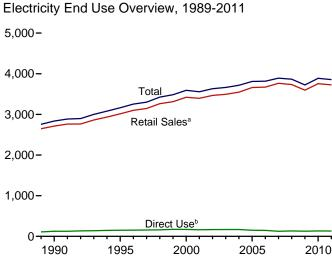
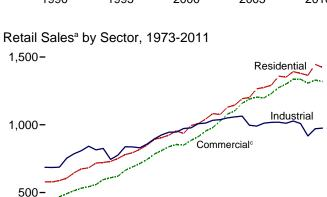
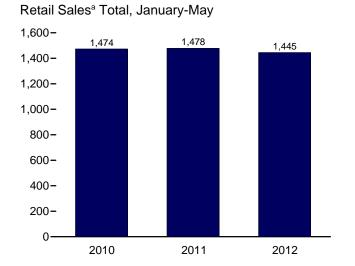
Figure 7.6 Electricity End Use (Billion Kilowatthours)



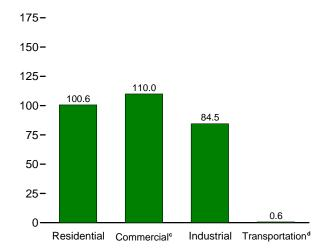




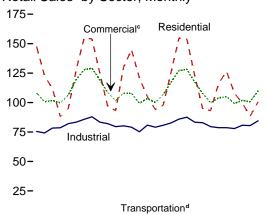



<sup>&</sup>lt;sup>a</sup> Electricity retail sales to ultimate customers reported by utilities and other energy service providers.

## Retail Sales<sup>a</sup> by Sector, May 2012

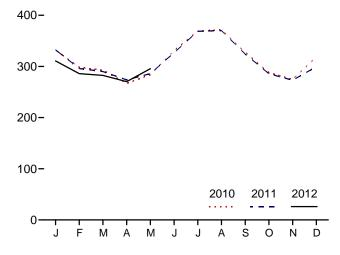


## Retail Sales<sup>a</sup> by Sector, Monthly





## Retail Sales<sup>a</sup> Total, Monthly



departmental sales, and other sales to public authorites.

d Transportation sector, including sales to railroads and railways.

Web Page: http://www.eia.gov/totalenergy/data/monthly/#electricity.

Source: Table 7.6.

<sup>&</sup>lt;sup>b</sup> See "Direct Use" in Glossary.

<sup>°</sup> Commercial sector, including public street and highway lighting, inter