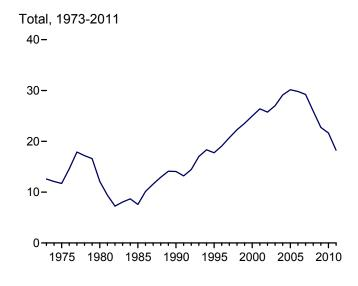
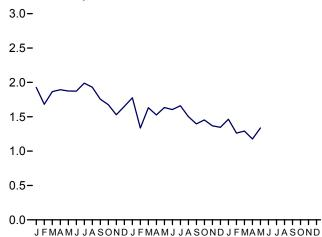
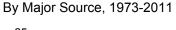
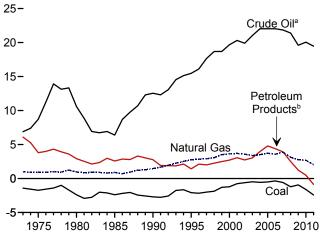
Figure 1.4b Primary Energy Net Imports

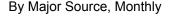
(Quadrillion Btu, Except as noted)









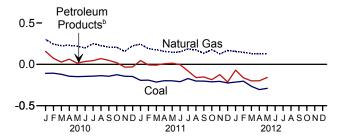


2010

Total, Monthly



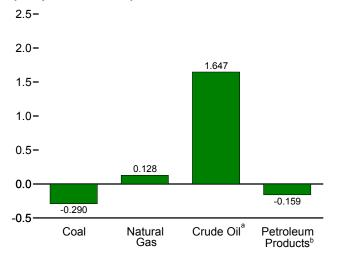




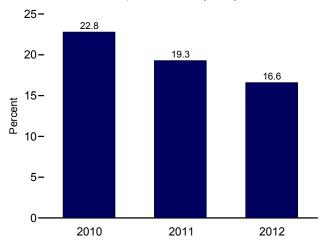
2011

2012

By Major Source, May 2012



As Share of Consumption, January-May



^a Crude oil and lease condensate. Includes imports into the Strategic Petroleum Reserve, which began in 1977.

blending components. Does not include biofuels.

Web Page: http://www.eia.gov/totalenergy/data/monthly/#summary.

Sources: Tables 1.3, 1.4a, and 1.4b.

^b Petroleum products, unfinished oils, pentanes plus, and gasoline