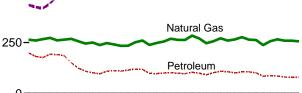
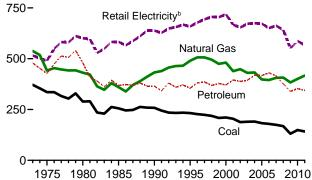


Retail Electricity

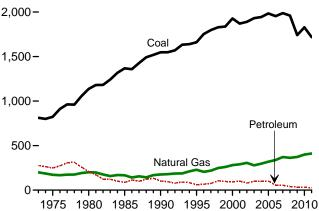


1975 1980 1985 1990 1995 2000 2005 2010

Industrial Sector by Major Source, 1973-2011



Electric Power Sector by Major Source, 1973-2011



^a Excludes emissions from biomass energy consumption.

^b Emissions from energy consumption in the electric power sector are allocated to the end-use sectors in proportion to each sector's share of total electricity retail Sales.

Web Page: http://www.eia.gov/totalenergy/data/monthly/#environment. Sources: Tables 12.2-12.6.