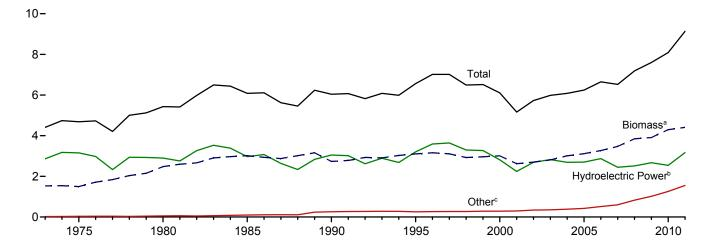
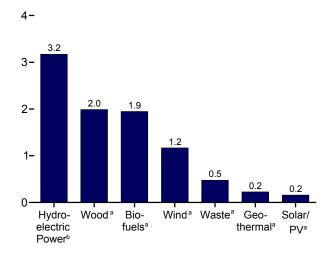
Figure 10.1 Renewable Energy Consumption (Quadrillion Btu)

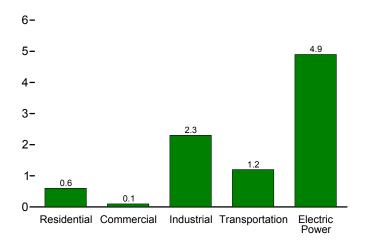
Total and Major Sources, 1973-2011



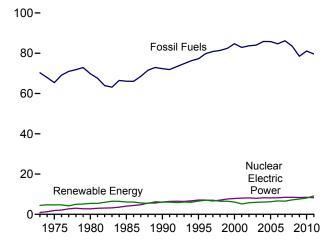
By Source, 2011



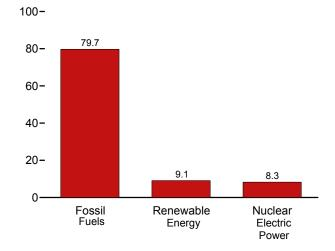
By Sector, 2011



Compared With Other Resources, 1973-2011



Compared With Other Resources, 2011



<sup>&</sup>lt;sup>a</sup> See Table 10.1 for definition.

<sup>&</sup>lt;sup>b</sup> Conventional hydroelectric power.

<sup>&</sup>lt;sup>c</sup> Geothermal, solar/PV, and wind.

Web Page: http://www.eia.gov/totalenergy/data/monthly/#renewable. Sources: Tables 1.3 and 10.1–10.2c.