Restrictions and regulations valid through Aug. 31, 2006. Contact

MCKINNEY FALLS STATE PARK

5808 McKinney Falls Parkway · Austin, TX 78744 (512) 243-1643



"takemefishing"

TEXAS PARKS AND WILDLIFE

Call 911 **Local Emergency:**

> Where to Fish: The park has ample shoreline access to Onion Creek.

Licenses and Restrictions: A fishing license is not required of anyone who fishes from the pier or shoreline

inside a state park. License requirements must be observed if you fish from a

boat and all size and bag limits apply whenever fishing.

STANDARD HARVEST RULES

SPECIES	DAILY BAG LIMIT	LENGTH: MIN-MAX
Bass: largemouth, spotted, Guadalupe	5 (in any combination)	Min: 14″ – Max: No Limit
Bass: hybrid-striped	5	Min: 18″ – Max: No Limit
Bass: white	25	Min: 10″ – Max: No Limit
Catfish: channel, blue	25 (in any combination)	Min: 12″ – Max: No Limit
Catfish: flathead	5	Min: 18″ – Max: No Limit
Crappie: black, white	25 (in any combination)	Min: 10″ – Max: No Limit
Sunfish: bluegill, redear, redbreast, green, warmouth and others	No Limit	No Limit

All other fish: statewide bag and length limits apply.

FISHING **OPPORTUNITIES** Largemouth Bass Catfish Crappie White Bass Sunfish

SPECIES


POOR FAIR

EXCELLENT

HANDY FISHING BASICS

HOW TO TIE A FISHING KNOT

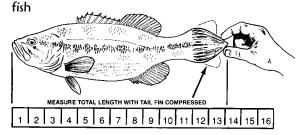
The palomar knot is very strong and easy to tie.

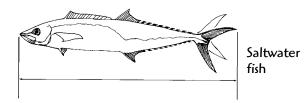


HOW TO MEASURE FISH

Pinch the tail together and take the longest measurement from nose to tail.

Freshwater

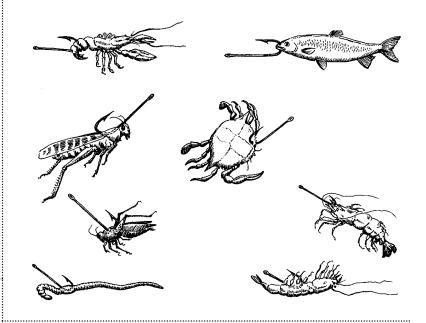




SAFETY

- Wear a hat, sunglasses and sunscreen to protect your head, eyes and skin
- Use insect repellent but keep off hands, you will be handling bait and live fish
- Look behind you before each cast to prevent hooking someone or getting caught in a tree (practice casting before you go fishing)
- Bring plenty of drinking water to prevent dehydration; soft drinks encourage dehydration
- Have a personal floatation device (PFD) for all young children and those that cannot swim;
 PFD is REQUIRED for EVERYONE if in a boat

NATURAL BAIT HOOK PLACEMENT



TIPS FOR RELEASING FISH SAFELY

- 1. For safety for you and a quick release of fish, mash down the barb of the hook with pliers.
- 2. Quickly play and release fish as soon as possible (take photos quickly).
- 3. Remove hook with pliers or cut line if the hook has been swallowed.
- 4. Gently place fish back into water.
- 5. Revive fish by holding upright in water and moving back and forth, *gently* forcing water through gills.
- 6. If you don't intend on eating the fish, **NEVER** place them on a stringer.

FISHING ETHICS

Before doing anything, ask yourself the following questions:

- Is it legal?
- Would it be good if everyone did it?
- Would it make you proud?

Ethical behavior is more than just following the fishing regulations. Ethical people go beyond what laws require and demonstrate good judgment and behavior for everyone – even if no one sees you do something ethical.

Ethical behavior includes picking up trash around the area you have been fishing, calmly and politely explaining to others if they are breaking fishing regulations, and respecting the rights of other anglers and those that use the water in other ways.