Restrictions and regulations valid through Aug. 31, 2006. Contact park for more info or questions.

# **BASTROP STATE PARK**

P.O. Box 518 · Bastrop, TX 78602-0518 (512) 321-2101



"takemefishing"

#### TEXAS PARKS AND WILDLIFE

Local Emergency:	During business hours call Park Headquarters; AFTER hours call <b>Bastrop County Sheriff's Department (512) 303-1080</b> .
Where to Fish:	Fishing restricted to shoreline or canoe access to 10-acre lake.
Licenses and Restrictions:	A fishing license is not required of anyone who fishes from the pier or shoreline inside a state park. A fishing license is not required to fish at Bastrop State Park Lake (our lake is completely within the boundaries of the park). Statewide bag and length limits apply whenever fishing.


# **STANDARD HARVEST RULES**

SPECIES	DAILY BAG LIMIT	LENGTH: MIN-MAX			
Bass: largemouth	5	Release all 14" – 21″ May keep any under 14″ & only 1/day over 21″			
Catfish: channel	25	Min: 18″ - Max: No Limit			
Sunfish	No Limit	No Limit			

# HANDY FISHING BASICS

# HOW TO TIE A FISHING KNOT

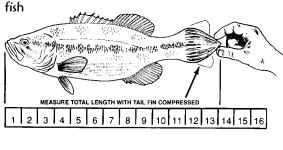
The palomar knot is very strong and easy to tie.

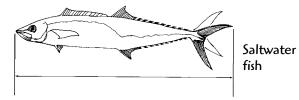


# HOW TO MEASURE FISH

Pinch the tail together and take the longest measurement from nose to tail.

Freshwater

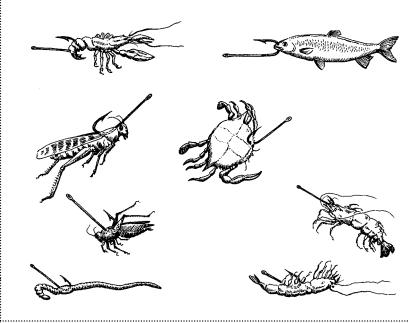




#### SAFETY

- Wear a hat, sunglasses and sunscreen to protect your head, eyes and skin
- Use insect repellent but keep off hands, you will be handling bait and live fish
- Look behind you before each cast to prevent hooking someone or getting caught in a tree (practice casting before you go fishing)
- Bring plenty of drinking water to prevent dehydration; soft drinks encourage dehydration
- Have a personal floatation device (PFD) for all young children and those that cannot swim;
  PFD is REQUIRED for EVERYONE if in a boat

#### NATURAL BAIT HOOK PLACEMENT



#### TIPS FOR RELEASING FISH SAFELY

- 1. For safety for you and a quick release of fish, mash down the barb of the hook with pliers.
- 2. Quickly play and release fish as soon as possible (take photos quickly).
- 3. Remove hook with pliers or cut line if the hook has been swallowed.
- 4. Gently place fish back into water.
- 5. Revive fish by holding upright in water and moving back and forth, *gently* forcing water through gills.
- 6. If you don't intend on eating the fish, *NEVER* place them on a stringer.

### **FISHING ETHICS**

Before doing anything, ask yourself the following questions:

- Is it legal?
- Would it be good if everyone did it?
- Would it make you proud?

Ethical behavior is more than just following the fishing regulations. Ethical people go beyond what laws require and demonstrate good judgment and behavior for everyone – even if no one sees you do something ethical.

Ethical behavior includes picking up trash around the area you have been fishing, calmly and politely explaining to others if they are breaking fishing regulations, and respecting the rights of other anglers and those that use the water in other ways.