Analysis of Activity for the Year Ended August 31, 1993

There are 14 Courts of Appeals in Texas which, since September 1, 1981, have heard intermediate appeals in civil and criminal cases.

Courts of Appeals are located in Fort Worth, Austin, San Antonio, Dallas, Texarkana, Amarillo, El Paso, Beaumont, Waco, Eastland, Tyler, Corpus Christi, and Houston. Houston has two Courts of Appeals. Each court has jurisdiction over a geographical district. The districts of the Houston courts are coterminous.

The number of justices for each court ranges from 3 each in five courts to 13 in Dallas, which is the largest. There are 80 justices statewide.

PENDING CASELOADS INCREASED AGAIN

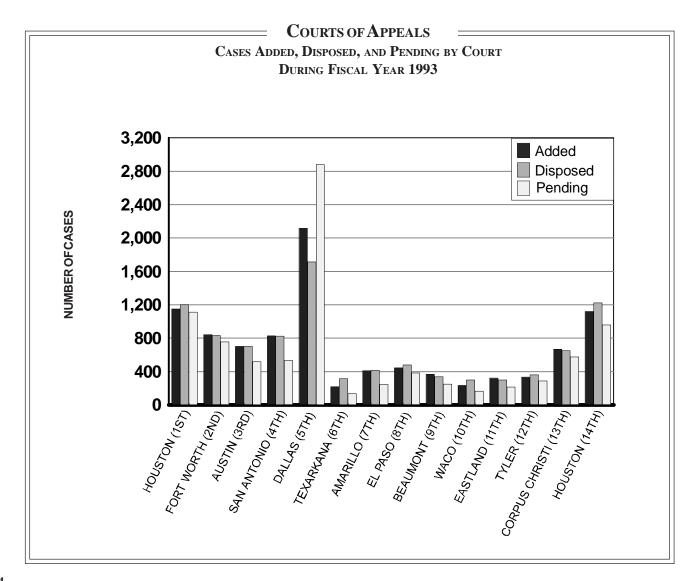
For the sixth consecutive year, total pending caseloads of the 14 Courts of Appeals increased

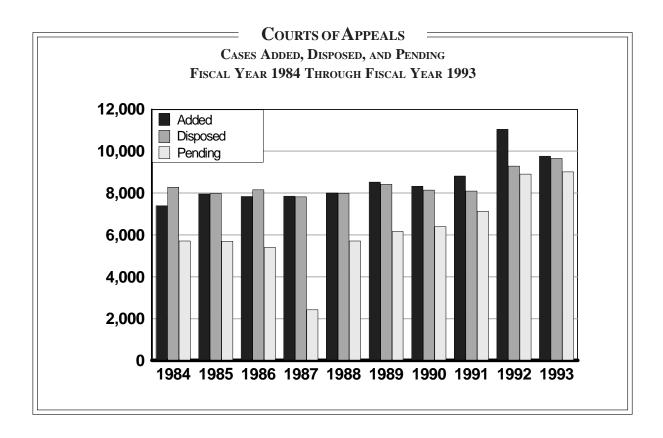
during the state fiscal year which ended August 31, 1993.

The pending caseload increased from 8,915 at the beginning of the fiscal year 1993 to 9,016 at the end of the fiscal year.

The Courts of Appeals had 5,806 criminal cases and 3,047 civil cases pending as of September 1, 1992. On August 31, 1993, 6,353 criminal cases and 2,663 civil cases were pending. The state average for pending cases at year's end was 113 per justice.

Of the 6,353 criminal cases pending in the Courts of Appeals at the end of fiscal year 1993, 39 percent had been on the docket less than 6 months, 29 percent from 6 to 12 months, and 32 percent more than 12 months.





At the end of fiscal year 1993, 2,663 civil cases were pending on the dockets of the Courts of Appeals, 13.4 percent fewer than the 3,076 pending on September 1, 1992. Of those civil cases pending on August 31, 1993, 53 percent had been on the docket less than 6 months, 30 percent from 6 to 12 months, and 17 percent for more than 12 months.

The largest number of pending cases per justice (217) at the end of the fiscal year was in the Fifth Court of Appeals in Dallas. The lowest number per justice (45) was in the Sixth Court of Appeals in Texarkana.

New Case Filings

A total of 9,420 new cases was filed in the Courts of Appeals during the fiscal year, which included 5,364 criminal cases and 4,056 civil cases. This was a decrease of 13.8 percent from the 10,722 total new cases filed in fiscal year 1992. New criminal cases decreased 10 percent from the 5,960 filed in fiscal year 1992 and civil cases decreased 14.8 percent from the 4,762 filed in fiscal year 1992.

Considering civil and criminal cases together, the Fifth Court of Appeals in Dallas had the highest average number of new cases filed per justice (178) during fiscal year 1993. The other courts ranged down to 55 cases per justice filed in the Sixth Court of Appeals in Texarkana. State average filings were 122 per justice.

Approximately 25 percent of all new cases filed in a Court of Appeals in Texas in fiscal year 1993 were filed in one of the two Courts located in Houston.

Approximately 24.2 percent of all new cases filed in the State were filed in the Fifth Court of Appeals in Dallas.

DISPOSITIONS

The Courts disposed of 9,654 total cases during the year, an average of 121 dispositions (63 criminal and 57 civil) per justice.

The Fourteenth Court of Appeals in Houston disposed of the largest total number of cases per justice (136) during fiscal year 1992. The lowest number per justice (99) was in the Tenth Court of Appeals in Waco. State average dispositions were 121 per justice.

CRIMINAL DISPOSITIONS

Criminal dispositions increased 5.4 percent from 4,799 dispositions in fiscal year 1992 to 5,057 dispositions in fiscal year 1993.

The average lapse of time between the filing of a criminal case in a Court of Appeals and its disposition ranged from 8.6 months in the Seventh Court of Appeals in Amarillo to 21.3 months in the Twelfth Court of Appeals in Tyler. The average lapse of time for the 14 courts was 11.5 months.

The average lapse of time between submission of a criminal appeal and its disposition ranged from 0.7 of a month in the Fifth Court of Appeals in Dallas to 3.5 months in the Thirteenth Court of Appeals in Corpus Christi. The average lapse of time for the 14 courts was 1.8 months.

CIVIL DISPOSITIONS

In fiscal year 1993, there were 4,597 civil dispositions by the Courts of Appeals, an increase of 3 percent from the 4,482 civil dispositions in fiscal year 1992.

The average lapse of time between the filing of a civil case in a Court of Appeals and its disposition ranged from 6.0 months in the Sixth Court of Appeals in Texarkana to 12.5 months in the Twelfth Court of Appeals in Tyler. The average lapse of time in the 14 courts for civil cases was 8.3 months.

The average lapse of time from the submission to the court of a civil case and its disposition ranged from one month in the Fourteenth Court of Appeals in Houston to 6.6 months in the Thirteenth Court of Appeals in Corpus Christi. The average lapse of time for the 14 courts was 2.6 months. A case is "submitted" when the court hears oral argument or when it is referred to the justices for formal consideration if no oral argument is heard.

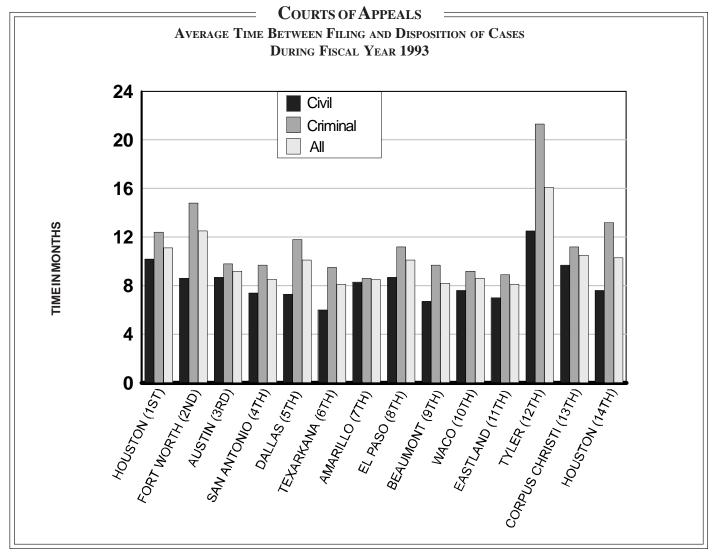
OPINIONS WRITTEN

In fiscal year 1993, the justices of the Courts of Appeals wrote 9,379 opinions, 5.7 percent more than the 8,875 written in 1992.

The Courts of Appeals reversed, at least in part, the decision of the trial court in 13.0 percent of the cases disposed of during fiscal year 1993, a 0.1 percent increase from fiscal year 1992.

CASES TRANSFERRED

While the 14 Courts of Appeals operate to a large extent as autonomous courts in specific geographic districts, some equalization of the dockets occurs by transfer of cases among the courts on order of the Supreme Court, pursuant to statutory authority. The Supreme Court transferred a total of 119 civil cases and 268 criminal cases among the courts in fiscal year 1993, compared with 205 civil cases and 536 criminal cases transferred in fiscal year 1992. In addition, the two Houston Courts (1st and 14th) are authorized by statute to transfer cases between those courts. During 1993, the 1st Court transferred one civil and one criminal case to the 14th. The 14th transferred one civil case and one criminal case to the 1st Court.



TOTAL OF REPORTED ACTIVITY FOR THE YEAR ENDED AUGUST 31, 1993

CIVIL & CRIMINAL CASES AVERAGES Per Justice1 TOTALS Cases Pending September 1, 1992 8,915 111 Cases Added During Year Ended August 31, 1993: New cases filed 9,420 118 TOTAL CASES ADDED DURING YEAR 9,755 122 Cases Disposed of During Year: Cases affirmed 4,925 Cases modified and/or reformed and affirmed 168 Cases affirmed in part and in part reversed and remanded 138 Cases affirmed in part and in part reversed and rendered 57 Cases reversed and remanded...... 891 TOTAL DISPOSITIONS DURING YEAR 121 9,654 Cases Pending August 31, 1993 9,016 113 Opinions Written During Year 9,379 117

¹Averages based on 80 justices

ACTIVITY FOR THE YEAR ENDED AUGUST 31, 1993

		ustor Justi			Worth Justic			stin-3 Justic		San A	Antoni Justic	
	<u>Civil</u>	<u>Crim</u>	<u>Total</u>	<u>Civil</u>	<u>Crim</u>	<u>Total</u>	<u>Civil</u>	<u>Crim</u>	Total	<u>Civil</u>	Crim	Total
Cases pending September 1, 1992	606	557	1,163	186	559	745	259	261	520	246	283	529
New cases filed during year ended August 31, 1993	556	649	1,205	270	557	827	382	289	671	413	372	785
Rehearings granted Cases reinstated Cases remanded from higher courts	1	5 3 1	15 4 1	6 5 0	0 6 0	6 11 0	10 5 2	2 4 6	12 9 8	11 13 5	2 6 6	13 19 11
Cases transferred in	0 <u>-26</u>	2 <u>-51</u>	2 77	0	0 0	0 0	0 0	0 0	0 0	0 0	0 0	0
TOTAL CASES ON DOCKET	1,147	7 1,166	6 2,313	467	1,122	1,589	658	562	1,220	688	669	1,357
Cases affirmed Cases modified and/or reformed and affirmed Cases affirmed in part and in part reversed and remanded	139 11	377 2	516 13	132 3	389 3	521 6 16	160 6	185 0	345 6	128 19	214 8 0	342 27
Cases affirmed in part and in part reversed and rendered Cases reversed and remanded Cases reversed and rendered Cases otherwise disposed Cases dismissed Case consolidations or voids	9 53 12 120	4 64 0 2 69 1	13 117 12 122 392 3	5 26 12 54 67 0	0 56 0 6 64 0	5 82 12 60 131 0	10 49 17 76 88 0	0 28 0 19 56 0	10 77 17 95 144 <u>0</u>	7 57 20 119 89 2	0 37 0 24 84 0	7 94 20 143 173 2
TOTAL CASES DISPOSED	681	520	1,201	312	521	833	413	288	701	458	367	825
Cases pending August 31, 1993: Pending up to 6 months Pending from 6 to 12 months Pending from 12 to 24 months Pending over 24 months	131 107	233	438 364 211 99	89 50 12 4	297 201 101 2	386 251 113 <u>6</u>	147 76 20 2	137 64 68 5	284 140 88 	143 63 20 4	163 107 29 <u>3</u>	306 170 49
TOTAL CASES PENDING AUGUST 31, 1993 .	466	646	1,112	155	601	756	245	274	519	230	302	532
Avg. time between filing & disposition (months)		2 12.4		8.6 3.9	14.8	12.5	8.7 2.8	9.8 1.4		7.4 3.2	9.7 1.7	

ACTIVITY FOR THE YEAR ENDED AUGUST 31, 1993

	_	allas- Just			arkana Justic			arillo-ī Justice			Paso-8 Justice	
	Civil	Crim	<u>Total</u>	<u>Civil</u>	<u>Crim</u>	Total	<u>Civil</u>	<u>Crim</u>	<u>Total</u>	<u>Civil</u>	<u>Crim</u>	Total
Cases pending September 1, 1992	392	2,088	2,480	72	159	231	98	153	251	122	294	416
New cases filed during year ended August 31, 1993	627	1,653	2,280	77	80	157	147	119	266	185	196	381
Rehearings granted Cases reinstated Cases remanded from higher courts	14 5 1	3 5 7	17 10 8	0 1 1	2 0 5	2 1 6	4 5 1	2 25 7	6 30 8	7 0 0	2 3 4	9 3 4
Cases transferred in	0 53	1 <u>-148</u>	1 <u>-201</u>	19 0	33 0	52 0	25 0	75 0	100 0	19 1	31 1	50 2
TOTAL CASES ON DOCKET	986	3,609	4,595	170	279	449	280	381	661	332	529	861
Cases affirmed Cases modified and/or reformed and affirmed Cases affirmed in part and in part reversed	194 8	770 26	964 34	40 2	160 5	200 7	71 2	158 0	229	60 3	173 12	233 15
and remanded	15	0	15	4	4	8	8	0	8	6	0	6
and rendered	1 58 12 190 157 0	0 32 5 118 128 0	1 90 17 308 285 0	0 18 7 8 41 <u>0</u>	0 4 2 1 19 0	0 22 9 9 60 0	2 31 6 36 36 0	0 15 6 18 26 0	2 46 12 54 62 0	5 28 8 35 58 0	0 28 12 7 42 <u>0</u>	5 56 20 42 100 0
TOTAL CASES DISPOSED	635	1,079	1,714	120	195	315	192	223	415	203	274	477
Cases pending August 31, 1993: Pending up to 6 months Pending from 6 to 12 months Pending from 12 to 24 months Pending over 24 months	_	686 1,195	734 806 1,250 <u>91</u>	44 3 3 0	68 7 9 0	112 10 12 0	77 7 4 <u>0</u>	122 24 10 2	199 31 14 <u>2</u>	84 38 7 0	119 65 69 2	203 103 76 2
TOTAL CASES PENDING AUGUST 31, 1993	351 2	2,530	2,881	50	84	134	88	158	246	129	255	384
Avg. time between filing & disposition (months)	7.3	11.8	10.1	6.0	9.5	8.1	8.3	8.6	8.5	8.7	11.1	10.1
Avg. time between submission & disposition (months)	1.5	0.7	1.0	1.3	0.9	1.0	2.1	0.6	1.3	2.1	1.5	1.7

ACTIVITY FOR THE YEAR ENDED AUGUST 31,1993

		umon Justic			aco-10 Justic			land-1 Justice		_	er-121 lustice	
	<u>Civil</u>	<u>Crim</u>	<u>Total</u>	<u>Civil</u>	<u>Crim</u>	<u>Total</u>	<u>Civil</u>	<u>Crim</u>	<u>Total</u>	<u>Civil</u>	<u>Crim</u>	<u>Total</u>
Cases pending September 1, 1992	95	125	220	77	151	228	79	117	196	143	170	313
New cases filed during year ended August 31, 1993	184	167	351	59	110	169	74	106	180	176	145	321
Rehearings granted	0 2 0	0 5 10	0 7 10	2 8 0	0 5 0	2 13 0	2 11 0	0 19 7	2 30 7	5 0 2	4 0 4	9 0 6
Cases transferred in	0 0	0 0	0 0	15 0	36 0	51 0	28 1	74 0	102 1	1 1	0 <u>-2</u>	1 <u>-3</u>
TOTAL CASES ON DOCKET	281	307	588	161	302	463	193	323	516	326	321	647
Cases affirmed Cases modified and/or reformed and affirmed Cases affirmed in part and in part reversed	41	107	148 6	52 5	146 1	198 6	54 5	114	168 7	71 0	91	162 0
and remanded Cases affirmed in part and in part reversed and rendered Cases reversed and remanded Cases reversed and rendered Cases otherwise disposed Cases dismissed Case consolidations or voids	1 24 1 43 56 0	1 15 0 5 33 0	5 2 39 1 48 89 0	5 0 21 5 7 15 0	0 20 0 0 15 0	11 0 41 5 7 30 0	3 9 6 14 38 0	0 8 0 24 20 0	3 17 6 38 58 0	0 29 6 40 63 3	0 20 0 9 17 8	4 0 49 6 49 80
TOTAL CASES DISPOSED	174	164	338	110	188	298	132	168	300	216	145	361
Cases pending August 31, 1993: Pending up to 6 months Pending from 6 to 12 months Pending from 12 to 24 months Pending over 24 months	64 38 5 0	78 44 21 0	142 82 26 0	40 6 5 0	86 23 5 0	126 29 10 0	50 7 4 0	116 24 14 1	166 31 18 1	52 30 17 	62 59 27 28	114 89 44 39
TOTAL CASES PENDING AUGUST 31, 1993	107	143	250	51	114	165	61	155	216	110	176	286
Avg. time between filing & disposition (months)	6.7	9.7	8.2	7.6	9.2	8.6	7.0	8.9	8.1	12.5	21.3	16.11
Avg. time between submission & disposition (months)	1.7	1.7	1.7	2.2	1.5	1.8	2.3	1.2	1.7	1.4	3.0	2.0

ACTIVITY FOR THE YEAR ENDED AUGUST 31, 1993

	Corpus	s Chri	isti-13th	Ног	ıston-	14th				
	-	Justic			Justic			Gr	and To	tals
	Civil	Crim	<u>Total</u>	<u>Civil</u>	Crim	Total	•	Civil	Crim	Total
Cases pending September 1, 1992	238	323	561	434	628	1,062		3,047	5,868	8,915
New cases filed during year ended August 31, 1993	354	278	632	552	643	1,195		4,056	5,364	9,420
Rehearings granted Cases reinstated Cases remanded from higher courts	2	2 1 2	6 3 2	11 1 0	11 1 1	22 2 1		86 59 12	35 83 60	121 142 72
Cases transferred in Cases transferred out		16 -3	27 3	1 37	0 -63	1 -100		119 <u>-119</u>	268 <u>-268</u>	387 <u>-387</u>
TOTAL CASES ON DOCKET	609	619	1,228	962	1,221	2,183		7,260	11,410	18,670
Cases affirmed Cases modified and/or reformed and affirmed Cases affirmed in part and in part reversed	66 13	207 12	273 25	165 7	461 7	626 14		1,373 88	3,552 80	4,925 168
and remanded Cases affirmed in part and in part reversed and rendered Cases reversed and remanded Cases reversed and rendered Cases otherwise disposed Cases dismissed Case consolidations or voids	19 84 80	1 0 36 0 1 79 0	11 6 75 19 85 159 0	9 3 52 12 152 234 0	5 0 34 1 4 74 3	14 3 86 13 156 308 3		52 494 143 978 1,345	5 397 26 238 726 12	138 57 891 169 1,216 2,071
TOTAL CASES DISPOSED	317	336	653	634	589	1,223		4,597	5,057	9,654
Cases pending August 31, 1993: Pending up to 6 months Pending from 6 to 12 months Pending from 12 to 24 months Pending over 24 months	88	100 48	273 188 112 2	150 134 39 <u>5</u>	243 227 156 6	393 361 195 <u>11</u>		1,413 791 362 <u>97</u>	2,463 1,864 1,856 	3,876 2,655 2,218 <u>267</u>
TOTAL CASES PENDING AUGUST 31, 1993	292	283	575	328	632	960		2,663	6,353	9,016
Avg. time between filing & disposition (months)	9.	7 11.2	2 10.5	7.6	3 13.2	2 10.3		8.:	3 11.	5 10.0
Avg. time between submission & disposition (months)	6.	6 3.5	5 4.8	1.0) 1.8	3 1.4		2.	6 1.	8 2.1

ACTIVITY FOR THE YEAR ENDED AUGUST 31, 1993

		(PINIONS OF THE	Writtei Courts (
COURT AND JUSTICES	Original Opinions On Merits	Concurring Opinions	Dissenting Opinions	Opinions Refusing Rehearing	*Opinions Granting Rehearing	Opinions Dismissing <u>Appeal</u>	Other Opinions	Per Curiam Opinions	TOTAL PER JUSTICE	TOTAL PER COURT
FIRST, HOUSTON Alice Oliver-Parrott Lee Duggan, Jr. Murry B. Cohen D. Camille Dunn Margaret Garner Mirabal Michol O'Connor Davie L. Wilson 'Adele Hedges 'Eric Andell 3Sam Bass 'Gaynelle Griffin Jones **Assigned Justices	665 74 78 83 84 72 59 51 0 73 17	1 1 4 3 4 3 2 0 0 0 1 1 0	2 3 5 3 5 13 10 1 0 0	0 0 2 0 1 1 1 0 0 0 2	1 1 0 2 0 0 0 0 0 0	1 2 1 3 1 3 0 1 0 1 0 2 1	0 0 0 0 0 0 0 0 0	52 55 55 60 59 55 56 39 1 50 14	122 136 145 154 154 157 128 92 1 128 32 40	1,279
SECOND, FORT WORTH 5 John G. Hill David Farris Hal M. Lattimore Sam Day 6 H. Tod Weaver 7 Maryellen W. Hicks 8 Sidney C. Farrar, Jr. 9 Lawrence E. Meyers **Assigned Justices	86 142 61 1111 61 44 29 28 30	1 0 2 0 0 0 0 0 48 3	15 4 1 1 0 0 0 0	2 0 0 0 0 0 0 0	0 0 0 0 0 0 0	19 19 20 19 21 9 10 9	3 1 0 1 0 0 0 0 0	13 23 22 23 27 5 2 4	139 189 106 155 109 58 41 89 40	926
THIRD, AUSTIN Jimmy Carroll John Powers Marilyn Aboussie Woodie Jones Mack Kidd Bea Ann Smith **Assigned Justices	32 35 39 37 41 43 51	0 0 0 1 0 0	0 3 1 1 0 0	0 0 0 0 0	0 0 0 0 0	0 1 1 1 1 2 0	2 0 0 0 0 1	80 79 79 79 79 79 0	114 118 120 119 121 125 51	768
FOURTH, SAN ANTONIO 1º Alfonso Chapa Shirley M. Butts David Peeples Fred Biery Orlando L. Garcia 1¹ Tom Rickhoff 1²Ron Carr ¹³ Blair Reeves **Assigned Justices	72 64 73 78 81 26 16 43 44	8 3 7 6 2 2 0 1	0 3 6 0 0 0 0	0 0 0 0 0 0	0 0 0 0 0 0 0	5 1 1 1 0 0 1 2	12 2 5 10 7 3 0 4	23 29 33 36 31 16 6 21	120 102 125 131 121 47 23 72 46	787
FIFTH, DALLAS 14 Charles W. McGarry James A. Baker Sue Lagarde Linda Thomas Ed Kinkeade John Ovard Joe Burnett Frances Maloney Barbara Rosenberg 15 Ron Chapman 16 Mark Whittington 17 William A. Barber 18 Joseph B. Morris 19 Craig T. Enoch 20 Jeff Kaplan 21 Annette Stewart 22 Kevin Wiggins **Assigned Justices	8 1411 63 59 46 81 82 57 48 33 36 47 9 18 19 13 25	0 0 1 0 0 0 0 0 0 0 0 0 0 0 0 0 0 0 0 0	2 1 0 0 5 0 0 1 1 1 2 0 0 1 0 0 2 0 0 0 0 0 0 0 0	0 0 1 0 4 0 1 0 0 0 0 0 0 0 0	0 0 0 0 0 0 0 0 0 0 0 0 0 0	0 3 0 0 1 1 0 0 0 0 0 0 0 0 0	1 1 0 0 0 0 0 0 0 0 0 0 0 0 0 0 0 0 0 0	2 26 30 24 44 30 31 5 32 30 20 27 31 8 0 5 7	13 172 95 77 113 76 114 89 90 80 53 65 79 22 21 24 20 28	1,231
SIXTH, TEXARKANA William J. Cornelius Charles Bleil Ben Z. Grant **Assigned Justices	78 85 86 3	4 6 1 0	0 4 1 0	2 1 6 1	0 0 2 0	22 19 17 0	2 3 4 2	6 9 9	114 127 126 6	373
SEVENTH, AMARILLO Charles L. Reynolds Carlton B. Dodson John T. Boyd H. Bryan Poff, Jr.	77 69 69 82	4 1 3 1	1 1 0 0	2 2 3 10	1 0 0 0	14 15 13 15	0 5 9 3	9 12 5 1	108 105 102 112	427

ACTIVITY FOR THE YEAR ENDED AUGUST 31, 1993

			OPINIONS	WRITTE	N BY J US	TICES				
			OF THE	Courts	оғ Арре	ALS				
COURT AND JUSTICES	Original Opinions On Merits	Concurring Opinions	Dissenting Opinions	Opinions Refusing Rehearing	*Opinions Granting Rehearing	Opinions Dismissing <u>Appeal</u>	Other Opinions	Per Curiam Opinions	TOTAL PER JUSTICE	TOTAL PER COURT
EIGHTH, EL PASO Max N. Osborn Ward L. Koehler Richard Barajas Susan J. Larsen **Assigned Justices	67 90 86 70 1	6 1 6 4 0	0 2 0 1 2	0 0 0 0	0 0 0 0	0 1 1 2 0	7 0 0 1	15 13 16 10	95 107 109 88 4	403
NINTH, BEAUMONT Ronald L. Walker Jack Brookshire Don Burgess **Assigned Justices	68 63 52 3	3 9 10 0	1 6 17 1	0 0 0 0	0 0 0	1 1 0 1	0 0 0	36 34 43 0	109 113 122 5	349
TENTH, WACO Bob L. Thomas Bob Cummings Bill Vance **Assigned Justices	59 66 63 50	2 0 3 0	2 0 5 0	4 3 3 1	0 0 1 0	0 0 0	0 0 0	10 20 26 0	77 89 101 51	318
ELEVENTH, EASTLAND Austin McCloud Bob Dickenson William G. (Bud) Arnot, III	38 48 40	0 1 0	0 0 1	0 4 2	0 0 0	1 0 1	1 0 0	56 45 49	96 98 93	287
TWELFTH, TYLER Tom B. Ramey, Jr. Bill Bass ²³ Charles R. Holcomb ²⁴ Paul S. Colley **Assigned Justices	32 83 49 20 19	1 1 0 0	0 1 0 0	5 0 3 0	0 0 0 0 3	1 2 1 0	0 3 0 0	43 44 27 12 0	82 134 80 32 23	351
THIRTEENTH, CORPUS CHR ²⁵ Robert R. Seerden Noah Kennedy J. Bonner Dorsey Gilberto Hinojosa Federico G. Hinojosa, Jr. ²⁶ Linda Reyna Yanez ²⁷ Paul W. Nye **Assigned Justices	83 64 68 82 66 0 53 7	0 0 2 0 1 0	1 0 0 2 1 0	2 2 1 1 2 0 4	0 0 0 1 1 0 0	1 1 0 0 1 0	0 0 0 0 1 0 0	27 32 30 26 27 1 19 0	114 99 101 112 100 1 79	615
FOURTEENTH, HOUSTON J. Curtiss Brown Paul C. Murphy Sam Robertson Ross A. Sears Bill Cannon Joe L. Draughn George T. Ellis 28Gary Bowers 29Norman Lee 30Villiam E. Junell 31 Paul Pressler **Assigned Justices	83 70 81 73 83 73 178 28 45 24 4	2 0 3 0 1 1 0 0 1 0 0 0	1 1 6 8 0 3 1 1 11 0 0	0 0 0 0 0 0 0	0 0 0 0 0 0 0	3 0 4 1 2 5 1 2 1 0	0 0 0 2 0 0 0 0	46 48 48 49 52 50 39 34 10 3	135 119 142 136 134 131 234 80 81 35 7	1.265
TOTALS	5,699	185	179	84	13	328	105	2,786	9,379	9,379

Activity for the Year Ended August 31, 1993

				IICH CASES WERE APPEA ALS DURING FISCAL YEAR	_		
COUNTY	CIVIL	CRIMINAL	TOTAL	COUNTY	CIVIL	CRIMINAL	TOTAL
Dallas	619	1,677	2,297	Randall	8	8	16
Harris	497	663	1,160	Rusk	12	4	16
Tarrant	191	399	590	Cherokee	6	9	15
Bexar	310	269	579	Palo Pinto	5	10	15
Travis	245	132	377	Atascosa	4	10	14
El Paso	92	108	200	Caldwell	1	12	13
Nueces	88	91	179	Erath	5	8	13
Denton	45	102	147	Hale	1	12	13
Jefferson	63	80	143	Aransas	6	5	11
Collin	46	94	140	Coryell	4	7	11
Smith	56	78	134	De Witt	3	8	11
Cameron	75	42	117	Navarro	6	5	11
Hidalgo	82	31	113	Polk	6	5	11
Taylor	27	45	72	Eastland	1	9	10
Lubbock	32	36	68	Harrison	9	1	10
Ector	21	43	64	Hockley	5	5	10
Bell	19	44	63	Panola	6	4	10
Anderson	35	24	59	Titus	2	8	10
Brazoria	35	18	53	Val Verde	3	7	10
Potter	19	34	53	Willacy	5	5	10
Montgomery	24	27	51	Bastrop	4	5	9
Brazos	11	39	50	Frio	1	8	9
Galveston	30	19	49	Jasper	6	3	9
San Patricio	5	40	45	Brown	8	0	8
Victoria	18	26	44	Cooke	3	5	8
Midland	21	21	42	Fannin	4	4	8
Williamson	24	17	41	Jim Wells	5	3	8
McLennan	11 7	29	40	Maverick	6	2 4	8
Hays Webb	30	32 9	39 39	Scurry	4	2	8
Bowie	30 14	20	39 34	Shelby Starr	6 6	2	8 8
Gregg	24	10	34	Ward	5	3	8
Greyson	17	16	33	Wilson	3	5	8
Wichita	9	23	32	Fayette	2	5	7
Liberty	8	23	31	Goliad	3	4	7
Fort Bend	17	12	29	Jackson	3	4	7
Comal	18	10	28	Kendall	4	3	7
Kerr	8	20	28	Kleburg	6	1	7
Guadalupe	10	17	27	Lavaca	7	0	7
Orange	13	13	26	Lee	7	0	7
Johnson	11	14	25	Pecos	2	5	7
Lamar	6	19	25	Robertson	5	2	7
Tom Green	14	10	24	Van Zandt	7	0	7
Walker	19	5	24	Waller	2	5	7
Milam	12	11	23	Wood	2	5	7
Ellis	6	16	22	Andrews	5	1	6
Angelina	9	11	20	Bosque	2	4	6
Hunt	5	15	20	Burnet	5	1	6
Nacogdoches	9	11	20	Calhoun	5	1	6
Rockwall	6	14	20	Camp	0	6	6
Hood	10	9	19	Gaines	3	3	6
Houston	16	3	19	Henderson	5	1	6
Bee	8	10	18	Howard	4	2	6
Wharton	16	2	18	Leon	2	4	6
Chambers	7	9	16	Live Oak	2	4	6
Matagorda	15	1	16	San Saba	3	3	6
Parker	5	11	16	Stephens	4	2	6

Activity for the Year Ended August 31, 1993

				(CONT.)			
	Countil			WEREAPPEALED TO A	Court)F	
		APPE	ALS DURING.	FISCAL YEAR 1993			
COUNTY	CIVIL	CRIMINAL	TOTAL	COUNTY	CIVIL	CRIMINAL	TOTAL
Young	0	6	6	Crane	0	2	2
Baylor	0	5	5	Dawson	0	2	2
Burleson	2	3	5	Falls	0	2	2
Deaf Smith	3	2	5	Karnes	1	1	2
Duval	4	1	5	Knox	0	2	2
Gonzales	4 2	1 3	5 5	Llano	2	0	2
Gray Grimes	0	5 5	5 5	Mason	1	1	2
Hartley	4	1	5	Menard	2	0	2
Hopkins	1	4	5	Mills	2	0	2
Jones	3	2	5	Morris Nolan	0 2	2 0	2 2
Kaufman	4	1	5	Parmer	1	1	2
Kimble	2	3	5	Rains	2	0	
Mitchell	2	3	5	San Augustine	2	0	2 2
Sabine	5	0	5	San Augustine Swisher	1	0 1	2
San Jacinto	2	3	5	Archer	1	0	1
Uvalde	4	1	5	Blanco	0	1	1
Wheeler	3	2	5	Callahan	1	0	1
Wilbarger	2	3	5	Clay	0	1	1
Wise	4	1	5	Colorado	0	1	1
Austin	2	2	4	Concho	1	0	1
Bailey	4	0	4	Culberson	1	0	1
Brooks	3	1	4	Delta	0	1	1
Childress	3	1	4	Dimmitt	1	0	1
Comanche	1	3	4	Foard	1	0	1
Dallam	3	1	4	Glasscock	0	1	1
Floyd	1	3	4	Hall	0	1	1
Freestone	0	4	4	Hardeman	1	0	1
Gillespie	0	4	4	Hill	0	1	1
Haskell	2	2	4	Hutchinson	0	1	1
Marion	2	2	4	Jack	1	0	1
Montague	2	2	4	Jeff Davis	1	0	1
Ochiltree	4	0	4	Kenedy	1	0	1
Red River	4	0	4	Kent	1	0	1
Refugio	0	4	4	Kinney	0	1	1
Runnels	3	1	4	Lamb	1	0	1
Sherman	4	0	4	Lynn	1	0	1
Upshur	3	1	4	Motley	1	0	1
Washington	2	2	4	Reeves	1	0	1
Winkler	2	2	4	Schleicher	0	1	1
Zavala	4	0	4	Stonewall	Ö	1	1
Coleman	0	3	3	Terrell	1	0	1
Franklin	0	3	3	Tyler	1	0	1
Hardin	3	0	3	Upton	1	0	1
Lampasas	0	3	3		-	-	•
Limestone	0	3	3				
Lipscomb	3	0	3				
Madison	1	2	3				
Medina	0	3	3				
Shackelford	2	1	3				
Terry	2	1	3				
Yoakum	2	1	3				
Zapata	2	1	3				
Brewster	2	0	2				
Briscoe	2	0	2				
Carson	0	2	2				
Cass	0	2	2				