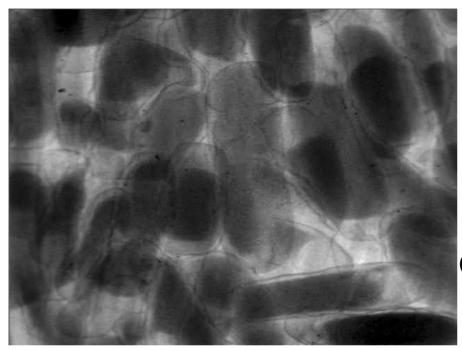

The Shewanella Federation





(http://www.shewanella.org/home.sjsp)

.....the Federation consists of teams of scientists from academia, national laboratories, and private industry working in a collaborative mode to achieve a comprehensive understanding of the components and functions of the prokaryotic cell that give it life.....

Core Projects

Argonne NL (Giometti et al.)

Proteomics: 2-D PAGE + MS id

BIATECH (Kolker et al.)

- Sequence and data analysis
- Statistical models
- Quality assessments for HT analyses

Michigan State University (Tiedje et al.)

- "Informatics", Federation web site
- LIMS
- N transformations, denitrification

Oak Ridge NL (Zhou et al.)

- Genome microarrays
- Mutant construction, phage display

Pacific Northwest NL (Fredrickson et al.)

- Proteomics (AMTs)
- Chemostat cultivation/physiology
- Imaging/protein interactions

University of Southern California (Nealson et al.)

- Physiology, biochemistry, metal reduction
- Chemostat cultivation
- Imaging

Woods Hole (Riley et al.)

- Functional annotation (superfamilies)
- Metabolic pathways

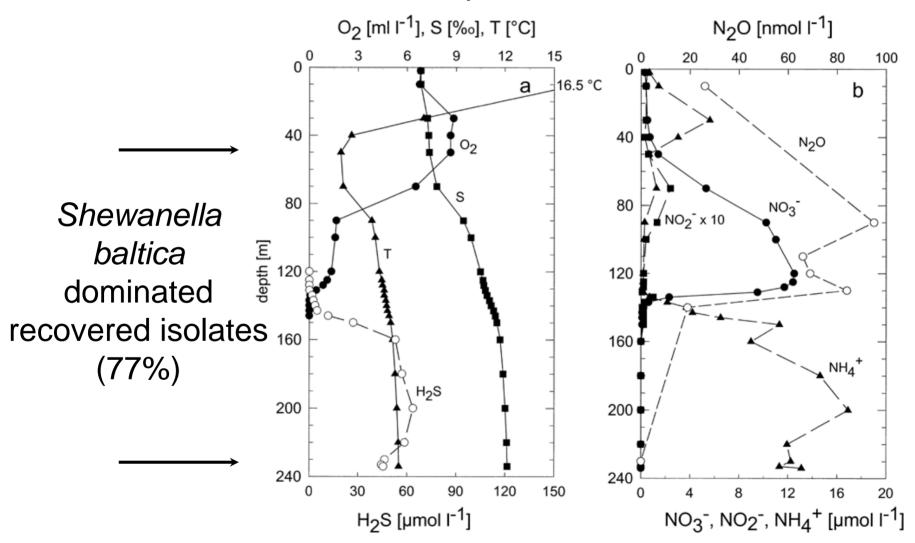
Why Shewanella?

- Facultatively aerobic Gram-negative, γ-Proteobacteria
- S. oneidensis MR-1 genome has been sequenced, ~5.0 MB
- Genetic systems developed
- Respiratory versatile organism
 - 8 decaheme *c*-type cytochromes, 3 are OM lipoproteins
- Effectively reduces metals & radionuclides
- Widely distributed in the environment
 - •Soil, sediment, water column, clinical
- A "gradient" organism, adaptive to changing environment
 - •88 predicted two-component regulatory proteins



Shewanella is a Gradient Organism

Gotland Deep, Central Baltic Sea



(From Brettar, Moore, Höefle, 2001 Microbial Ecology)

Science Focus

- Energy metabolism, growth, nutrient limitations
 - •Electron transport, metal reduction, denitrification
- Response to environmental signals
 - •Redox, chemotaxis, signaling molecules

Approach

- Alter/perturb system
 - Controlled cultivation (continuous, controlled batch)
 - Mutagenesis (targeted, genome-wide)
- "Global", high-throughput analyses
 - Transcriptional (microarrays)
 - Proteome (2-D gel, AMTs)
 - Reporter gene fusions (targeted)
- Physiology & metabolism
- Data analysis/integration/modeling/prediction
 - MAGPIE (Automated Genomics Project Investigation Environment)

Technology/Capability Development

- Photon Arrival time Interval Distribution (Weiss UCLA)
- Combined AFM + 2-photon confocal (Lu PNNL)
- Proteomics FTICRMS & Hi-res LC (Smith PNNL)
- Phage display (Palzkill Baylor)
- Metabolites!!