



Office of Passenger and Freight Programs (RDV-10)

Preapplication Raw Data Statistics

July 20, 2009





Preapplication Raw Data


| Region | State | Preliminary Submission Amounts (\$ Millions) | Region | State | Preliminary Submission Amounts (\$ Millions) |
|-------------------|----------------------|---|-----------|------------------|---|
| West | California** | \$21,699 | Southeast | North Carolina** | \$5,140 |
| | Nevada* | \$12,564 | | Texas** | \$3,159 |
| | Oregon | \$2,130 | | Florida | \$3,002 |
| | Washington | \$1,817 | | Virginia | \$2,484 |
| | Arizona | \$237 | | Oklahoma | \$1,992 |
| | New Mexico** | \$21 | | Alabama | \$787 |
| | Idaho | \$5 | | Georgia | \$296 |
| | Colorado | \$1 | | Louisiana** | \$202 |
| | Montana | TBD | | South Carolina | \$115 |
| | Alaska | 5 | | Arkansas | \$1 |
| | Hawaii | - | | West Virginia | \$0.4 |
| | Utah | | | Kentucky | |
| | Wyoming | | | Mississippi | |
| | TOTAL West | \$38,474 | | Tennessee | |
| | Maryland** | \$11,205 | | TOTAL Southeast | \$17,178 |
| Northeast | New York* | \$9,697 | Midwest | Ohio** | \$5,845 |
| | Pennsylvania | \$6,820 | | Illinois** | \$3,562 |
| | Connecticut** | \$3,185 | | Wisconsin** | \$1,842 |
| | Massachusetts | \$2,072 | | Minnesota** | \$933 |
| | New Jersey | \$852 | | Michigan | \$563 |
| | Delaware | \$258 | | lowa | \$228 |
| | New Hampshire | \$258 | | Indiana** | \$166 |
| | Vermont | \$121 | | Missouri | \$139 |
| | Maine | \$106 | | Kansas | \$17.2 |
| | District of Columbia | \$26 | | Nebraska | Ş11.2 |
| | Rhode Island | TBD | | North Dakota | |
| | TOTAL Northeast | \$34,598 | | | |
| s: | | | | South Dakota | ¢12.204 |
| es: TOTAL Midwest | | | | \$13,294 | |

TBD indicates that the state submitted a preapplication, but did not specify the amount requested

TOTAL number of locations 40 \$103,545

* Includes funds submitted by non Public Entities ** indicates that the state submitted on behalf of other states

IMPORTANT NOTE: The information above should be considered draft preliminary – for discussion purposes only. It is simply a summary of raw pre-application information, and does not reflect screening for eligibility and readiness or verification from pre-applicants. Preapplicants had little time to prepare materials; FRA's intent was simply to gauge overall program interest and to initiate a consultative process with potential applicants in advance of formal applications.



Raw Data by State

| State | Preliminary Submission | | |
|-------------------------|------------------------|--|--|
| State | Amounts (\$ Millions) | | |
| 1. Alabama | \$787 | | |
| 2. Alaska | | | |
| 3. Arizona | \$237 | | |
| 4. Arkansas | \$1 | | |
| 5. California** | \$21,699 | | |
| 6. Colorado | \$1 | | |
| 7. Connecticut** | \$3,185 | | |
| 8. Delaware | \$258 | | |
| 9. District of Columbia | \$26 | | |
| 10. Florida | \$3,002 | | |
| 11. Georgia | \$296 | | |
| 12. Hawaii | | | |
| 13. Idaho | \$5 | | |
| 14. Illinois** | \$3,562 | | |
| 15. Indiana** | \$166 | | |
| 16. Iowa | \$228 | | |
| 17. Kansas | \$17.2 | | |
| 18. Kentucky | | | |
| 19. Louisiana** | \$202 | | |
| 20. Maine | \$106 | | |
| 21. Maryland** | \$11,205 | | |
| 22. Massachusetts | \$2,072 | | |
| 23. Michigan | \$563 | | |
| 24. Minnesota** | \$933 | | |
| 25. Mississippi | | | |
| 26. Missouri | \$139 | | |
| 27. Montana | TBD | | |

| State | Preliminary Submission Amounts (\$ Millions) | | |
|----------------------|---|--|--|
| 28. Nebraska | 2 | | |
| 29. Nevada* | \$12,564 | | |
| 30. New Hampshire | \$258 | | |
| 31. New Jersey | \$852 | | |
| 32. New Mexico** | \$21 | | |
| 33. New York* | \$9,697 | | |
| 34. North Carolina** | \$5,140 | | |
| 35. North Dakota | | | |
| 36. Ohio** | \$5,845 | | |
| 37. Oklahoma | \$1,992 | | |
| 38. Oregon | \$2,130 | | |
| 39. Pennsylvania | \$6,820 | | |
| 40. Rhode Island | TBD | | |
| 41. South Carolina | \$115 | | |
| 42. South Dakota | | | |
| 43. Tennessee | 5 | | |
| 44. Texas** | \$3,159 | | |
| 45. Utah | | | |
| 46. Vermont | \$121 | | |
| 47. Virginia | \$2,484 | | |
| 48. Washington | \$1,817 | | |
| 49. West Virginia | \$0.8 | | |
| 50. Wisconsin** | \$1,842 | | |
| 51. Wyoming | | | |
| GRAND TOTAL | \$103,545 | | |
| TOTAL States | 40 | | |

Notes:

TBD indicates that the state submitted a preapplication, but did not specify the amount requested * Includes funds submitted by non Public Entities

** indicates that the state submitted on behalf of other states

IMPORTANT NOTE: The information above should be considered draft preliminary – for discussion purposes only. It is simply a summary of raw pre-application information, and does not reflect screening for eligibility and readiness or verification from pre-applicants. Preapplicants had little time to prepare materials; FRA's intent was simply to gauge overall program interest and to initiate a consultative process with potential applicants in advance of formal applications.