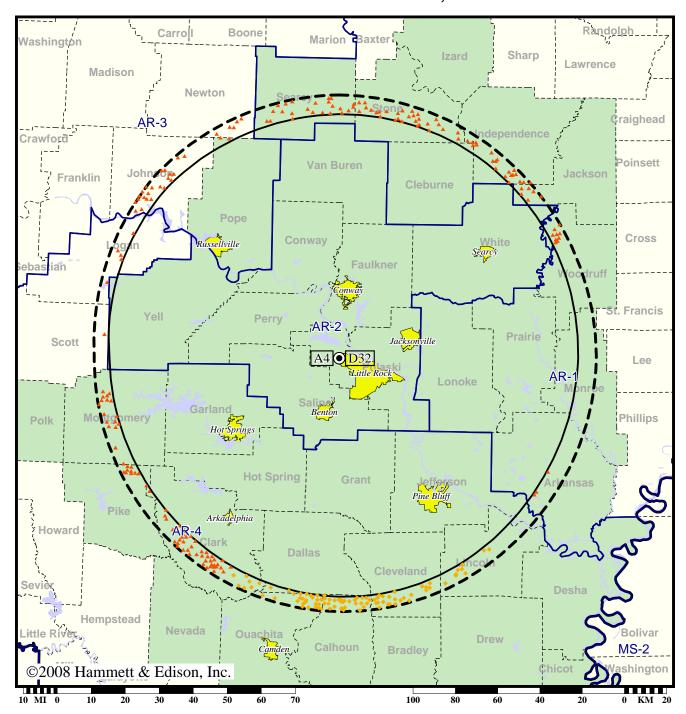
Station KARK-TV • Analog Channel 4, DTV Channel 32 • Little Rock, AR

Expected Change In Coverage: Post-Transition Appendix B Facility

Appendix B (solid): 989 kW ERP at 474 m HAAT, Network: NBC vs. Analog (dashed): 100 kW ERP at 503 m HAAT, Network: NBC

Market: Little Rock-Pine Bluff, AR



(no symbol) No change in coverage

Coverage lost but still served by same network

KARK-TV

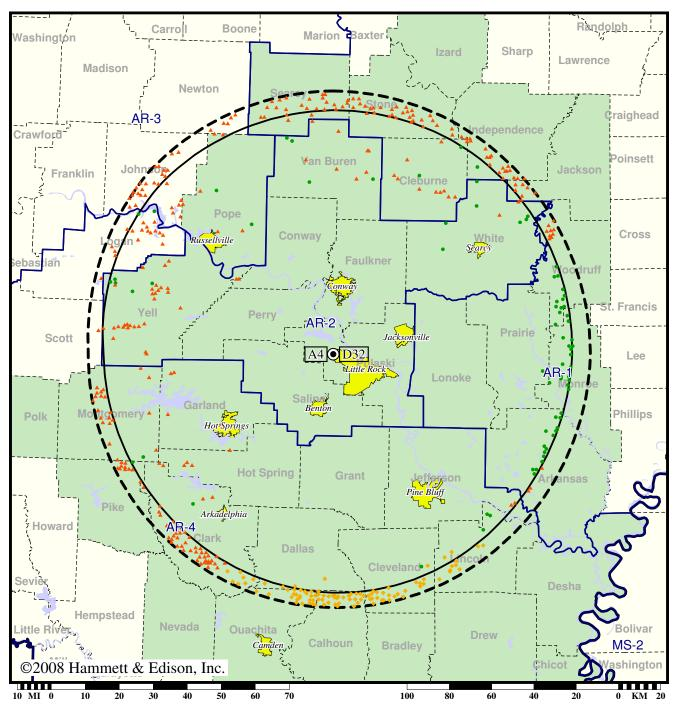
| Population Receiving Analog Service | 1,089,851 |
|--|-----------------|
| Population Receiving Digital Service | 1,071,363 |
| The following statistics pertain only to the analog service contour: | ne area outside |
| Analog Population Losing Service | 15,889 |
| Population Gaining Digital Service | 0 |
| Not Coin | 15 000 |

Station KARK-TV • Analog Channel 4, DTV Channel 32 • Little Rock, AR

Expected Change In Coverage: Post-Transition Appendix B Facility

Appendix B (solid): 989 kW ERP at 474 m HAAT, Network: NBC vs. Analog (dashed): 100 kW ERP at 503 m HAAT, Network: NBC

Market: Little Rock-Pine Bluff, AR



Coverage gained after DTV transition

(no symbol) No change in coverage

• Coverage lost but still served by same network

KARK-TV

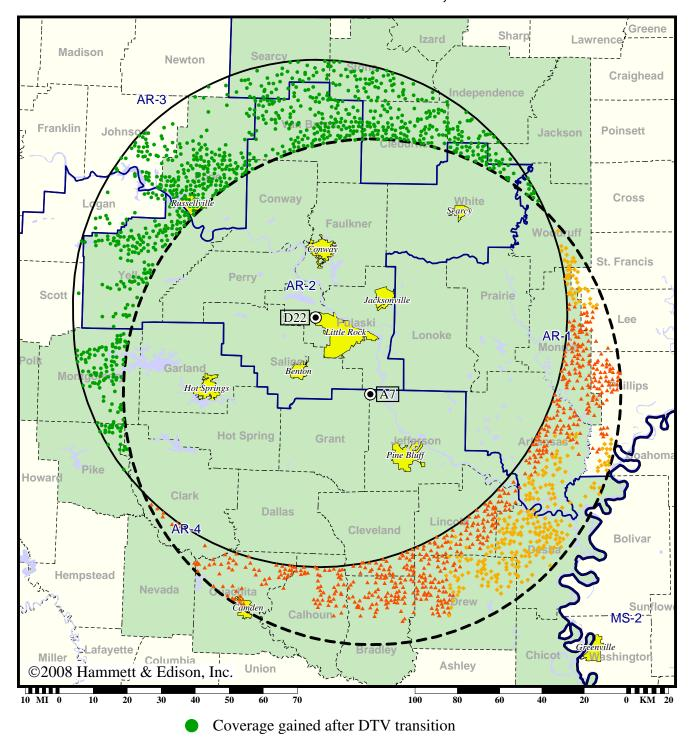
| Population Receiving Analog Service | 1,089,851 |
|--------------------------------------|-----------|
| Population Receiving Digital Service | 1,071,363 |
| Analog Population Losing Service | 25,203 |
| Population Gaining Digital Service | 6,715 |
| Net Gain | 18.488 |

TV Station KATV • Analog Channel 7, DTV Channel 22 • Little Rock, AR

Expected Change In Coverage: Granted Construction Permit

CP (solid): 1000 kW ERP at 515 m HAAT, Network: ABC vs. Analog (dashed): 316 kW ERP at 591 m HAAT, Network: ABC

Market: Little Rock-Pine Bluff, AR



(no symbol) No change in coverage

Coverage lost but still served by same network

KATV

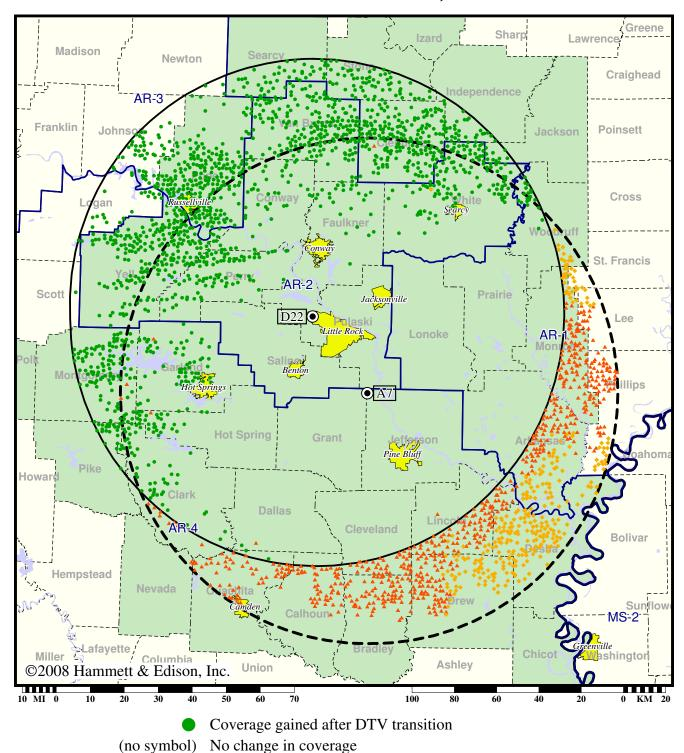
| Population Receiving Analog Service | 1,010,373 |
|--|----------------|
| Population Receiving Digital Service | 1,108,566 |
| The following statistics pertain only to the analog service contour: | e area outside |
| Analog Population Losing Service | 53,678 |
| Population Gaining Digital Service | 89,775 |
| Net Gain | 36 097 |

TV Station KATV • Analog Channel 7, DTV Channel 22 • Little Rock, AR

Expected Change In Coverage: Granted Construction Permit

CP (solid): 1000 kW ERP at 515 m HAAT, Network: ABC vs. Analog (dashed): 316 kW ERP at 591 m HAAT, Network: ABC

Market: Little Rock-Pine Bluff, AR



Coverage lost but still served by same network

KATV CP

KATV

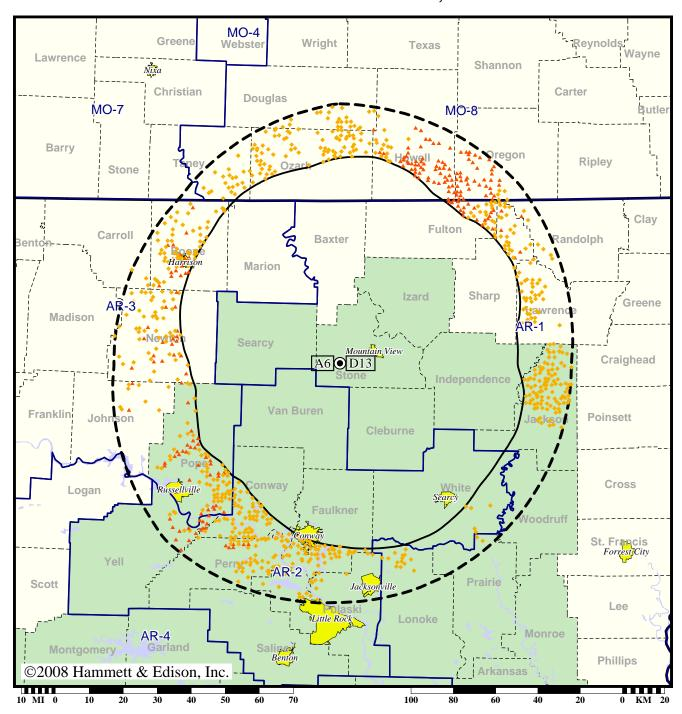
| Population Receiving Analog Service | 1,010,373 |
|--------------------------------------|-----------|
| Population Receiving Digital Service | 1,108,566 |
| Analog Population Losing Service | 54,077 |
| Population Gaining Digital Service | 152,270 |
| Net Gain | 98.193 |

TV Station KEMV • Analog Channel 6, DTV Channel 13 • Mountain View, AR

Expected Change In Coverage: Licensed Operation

Licensed (solid): 4.05 kW ERP at 407 m HAAT, Network: PBS vs. Analog (dashed): 100 kW ERP at 424 m HAAT, Network: PBS

Market: Little Rock-Pine Bluff, AR



(no symbol) No change in coverage

Coverage lost but still served by same network

KEMV

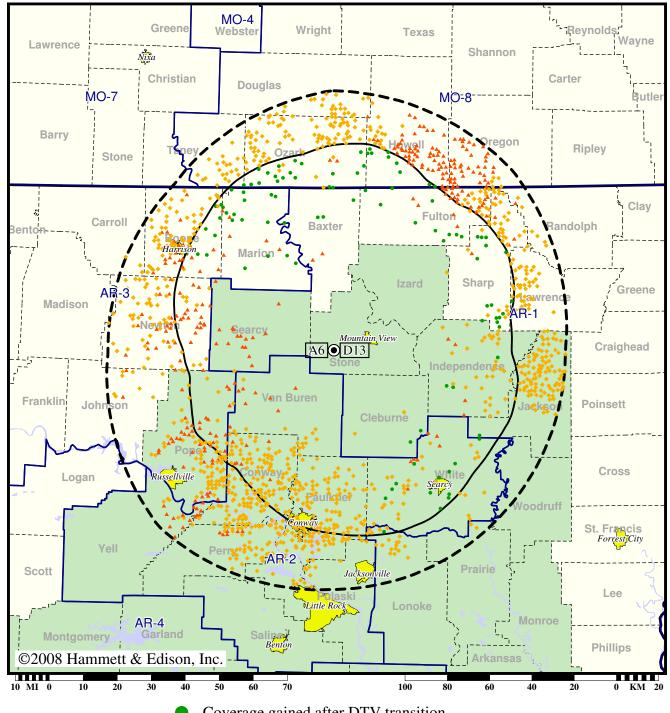
| Population Receiving Analog Service | 357,774 |
|--|----------------|
| Population Receiving Digital Service | 229,756 |
| The following statistics pertain only to the analog service contour: | e area outside |
| Analog Population Losing Service | 89,629 |
| Population Gaining Digital Service | 0 |
| Net Gain | -89 629 |

TV Station KEMV • Analog Channel 6, DTV Channel 13 • Mountain View, AR

Expected Change In Coverage: Licensed Operation

Licensed (solid): 4.05 kW ERP at 407 m HAAT, Network: PBS vs. Analog (dashed): 100 kW ERP at 424 m HAAT, Network: PBS

Market: Little Rock-Pine Bluff, AR



Coverage gained after DTV transition

(no symbol) No change in coverage

• Coverage lost but still served by same network

KEMV

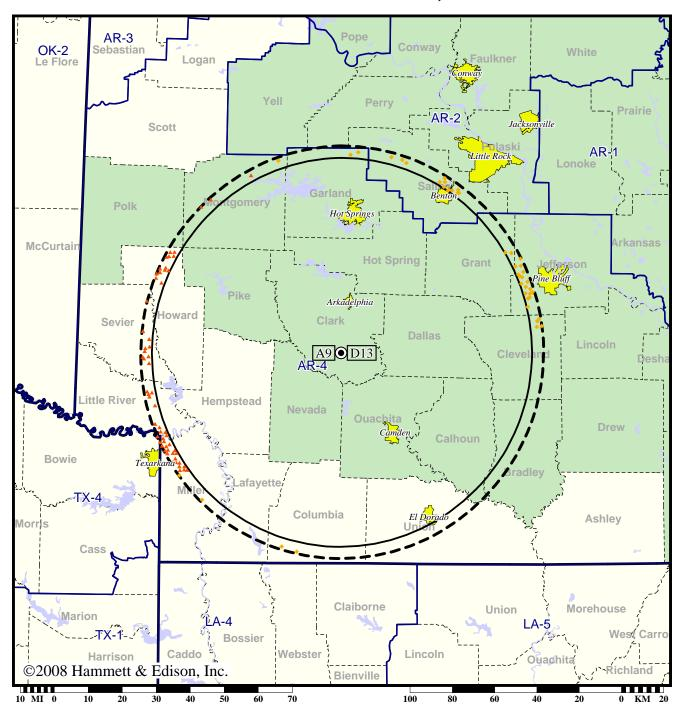
| Population Receiving Analog Service | 357,774 |
|--------------------------------------|---------|
| Population Receiving Digital Service | 229,756 |
| Analog Population Losing Service | 133,935 |
| Population Gaining Digital Service | 5,917 |
| Net Gain | 128,018 |

TV Station KETG • Analog Channel 9, DTV Channel 13 • Arkadelphia, AR

Expected Change In Coverage: Licensed Operation

Licensed (solid): 7.30 kW ERP at 320 m HAAT, Network: PBS vs. Analog (dashed): 316 kW ERP at 320 m HAAT, Network: PBS

Market: Little Rock-Pine Bluff, AR



(no symbol) No change in coverage

Coverage lost but still served by same network

KETG

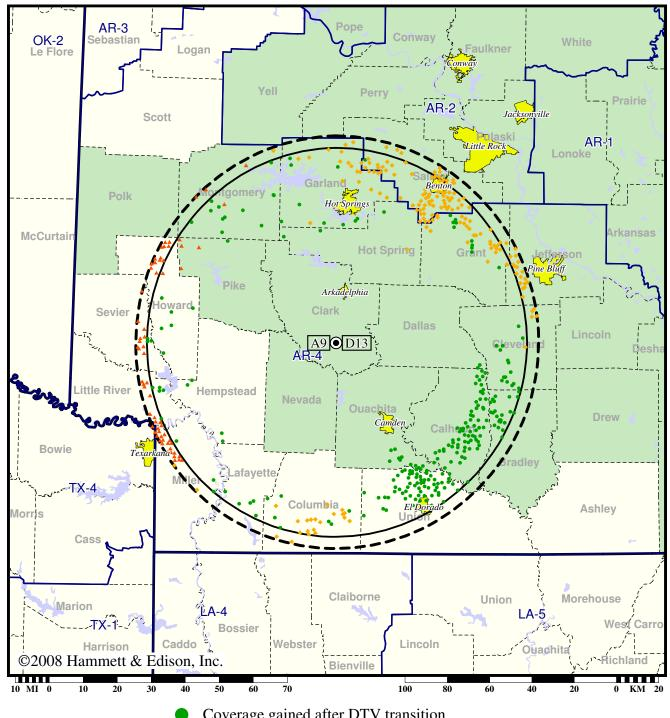
| Population Receiving Analog Service | 308,021 |
|--|----------------|
| Population Receiving Digital Service | 281,426 |
| The following statistics pertain only to the analog service contour: | e area outside |
| Analog Population Losing Service | 13,062 |
| Population Gaining Digital Service | 0 |
| Net Gain | -13 062 |

TV Station KETG • Analog Channel 9, DTV Channel 13 • Arkadelphia, AR

Expected Change In Coverage: Licensed Operation

Licensed (solid): 7.30 kW ERP at 320 m HAAT, Network: PBS vs. Analog (dashed): 316 kW ERP at 320 m HAAT, Network: PBS

Market: Little Rock-Pine Bluff, AR



Coverage gained after DTV transition

(no symbol) No change in coverage

Coverage lost but still served by same network

KETG

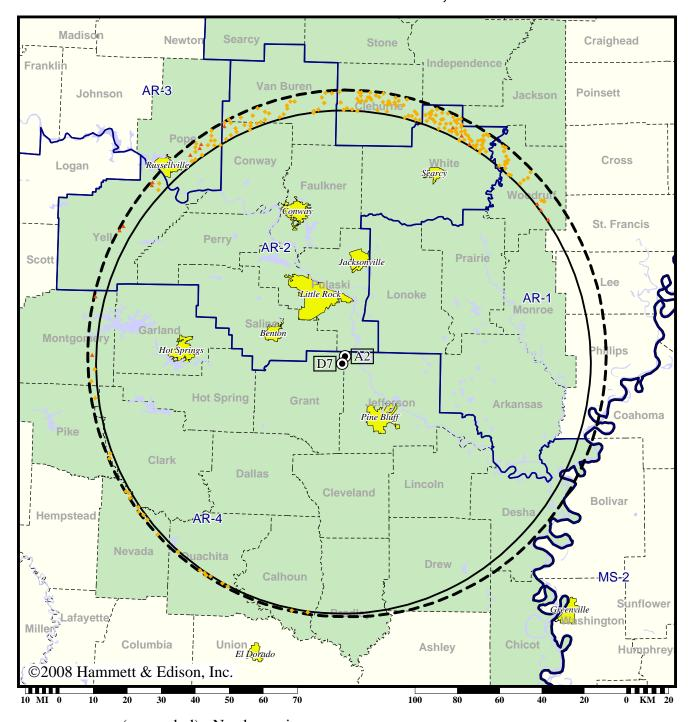
| Population Receiving Analog Service | 308,021 |
|--------------------------------------|---------|
| Population Receiving Digital Service | 281,426 |
| Analog Population Losing Service | 44,730 |
| Population Gaining Digital Service | 18,135 |
| Net Gain | 26.595 |

TV Station KETS • Analog Channel 2, DTV Channel 7 • Little Rock, AR

Expected Change In Coverage: Granted Construction Permit

CP (solid): 26.7 kW ERP at 547 m HAAT, Network: PBS vs. Analog (dashed): 100 kW ERP at 543 m HAAT, Network: PBS

Market: Little Rock-Pine Bluff, AR



(no symbol) No change in coverage

Coverage lost but still served by same network

KETS

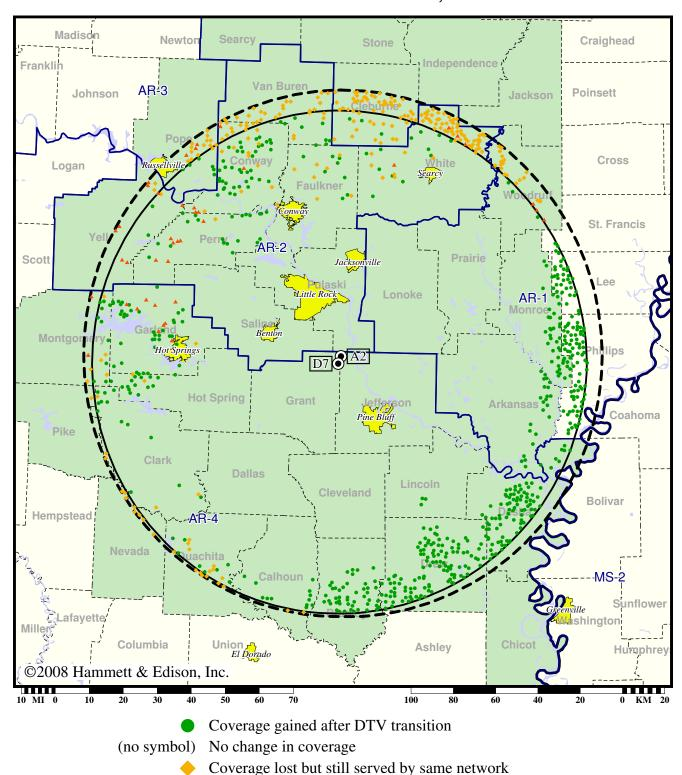
| Population Receiving Analog Service | 1,050,625 |
|--|-----------------|
| Population Receiving Digital Service | 1,057,778 |
| The following statistics pertain only to the analog service contour: | he area outside |
| Analog Population Losing Service | 13,318 |
| Population Gaining Digital Service | 0 |
| Net Gain | -13 318 |

TV Station KETS • Analog Channel 2, DTV Channel 7 • Little Rock, AR

Expected Change In Coverage: Granted Construction Permit

CP (solid): 26.7 kW ERP at 547 m HAAT, Network: PBS vs. Analog (dashed): 100 kW ERP at 543 m HAAT, Network: PBS

Market: Little Rock-Pine Bluff, AR



KETS

| Population Receiving Analog Service | 1,050,625 |
|--------------------------------------|-----------|
| Population Receiving Digital Service | 1,057,778 |
| Analog Population Losing Service | 24,823 |
| Population Gaining Digital Service | 31,976 |
| Net Gain | 7,153 |