Challenges for Long-Term Energy Models: Modeling Energy Use and Energy Efficiency

James Sweeney Stanford University Director, Precourt Institute for Energy Efficiency Professor, Management Science and Engineering

> Presentation to EIA 2008 Energy Conference 34 ! Years of Energy Information and Analysis

- Original Federal Energy Administration Demand Models in PIES and IEES (1974)
  - Residential, Industrial, Commercial Sectors
    - Econometric models
    - Dynamic specification
    - Allowed matrix of own-elasticities and crosselasticities of demand for PIES and IEES

       Electricity, Natural Gas, Oil, Coal
  - Designed to examine implications of changes in energy prices, taxes, price regulation
  - For analysis of "energy conservation" options, estimate of direct impacts used as reduction of demand function



- Original Federal Energy Administration Demand Models in PIES and IEES (1974)
  - Transportation Sector: Cars and Trucks
    - Vintage Capital Structural Model
      - -Vehicle Miles Travelled, MPG of new vehicles, MPG of fleet
      - Econometrically estimated
  - Designed to examine implications of changes in energy prices, taxes, price regulation
  - For analysis of CAFE standards, new car MPG regulations used as inputs, model could directly estimate impacts



- Models continued to evolve
  - Intermediate Future Forecasting System (IFFS)
- Current EIA Demand Models in NEMS
  - NEMS architecture proposed through National Academies Study (1992)
  - Modular Structure allowed demand models to be integrated into modeling system
  - Models become more structural
    - More need for detailed structural data
    - More ability to directly analyze demand-side policies



- Newest Generation of Long-Term Models (Dominantly outside of EIA)
  - Very long term analysis
  - Demand Models almost completely structural
    - Need for very detailed data
    - Little or no econometric estimation
    - Models depend on exogenous time trend in reduced energy use per dollar of real GDP
    - Some detailed energy end use representation
  - Designed to examine implications of greenhouse gas mitigation, transitions to new technologies
    - Most detail on the supply side of models



## Modeling Considerations

- What questions will be asked?
  - Energy Efficiency policies
    - Appliance efficiency standards
    - Building standards
    - CAFE standards
  - Impacts of high energy prices
    - High oil prices
    - Carbon prices
  - Impacts of technological changes
    - Endogenous technologies
  - Impacts of changing social norms, possibly motivated by climate change concerns

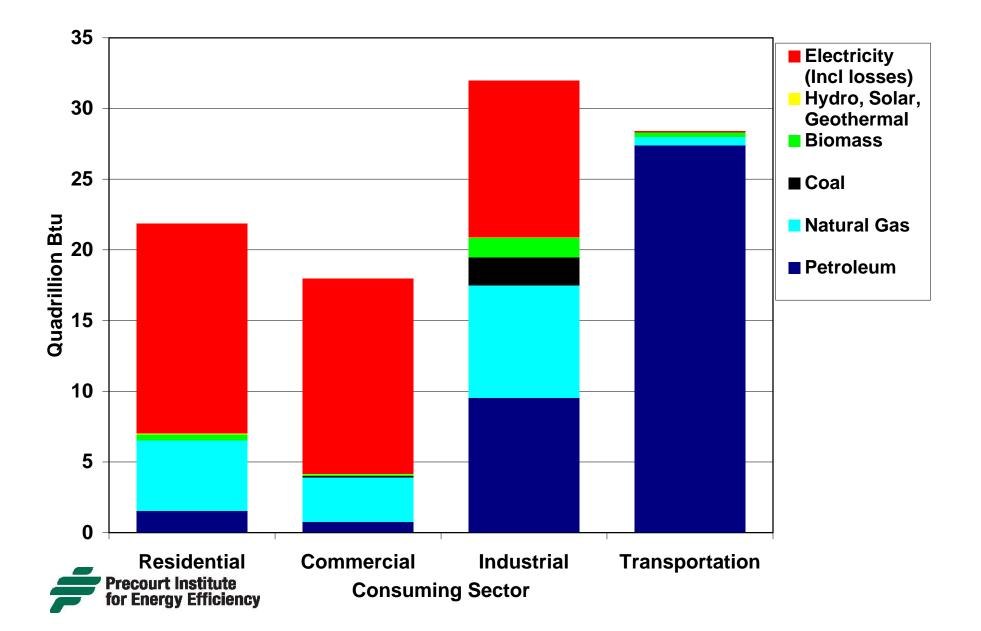


#### Modeling Considerations: Trends/Questions

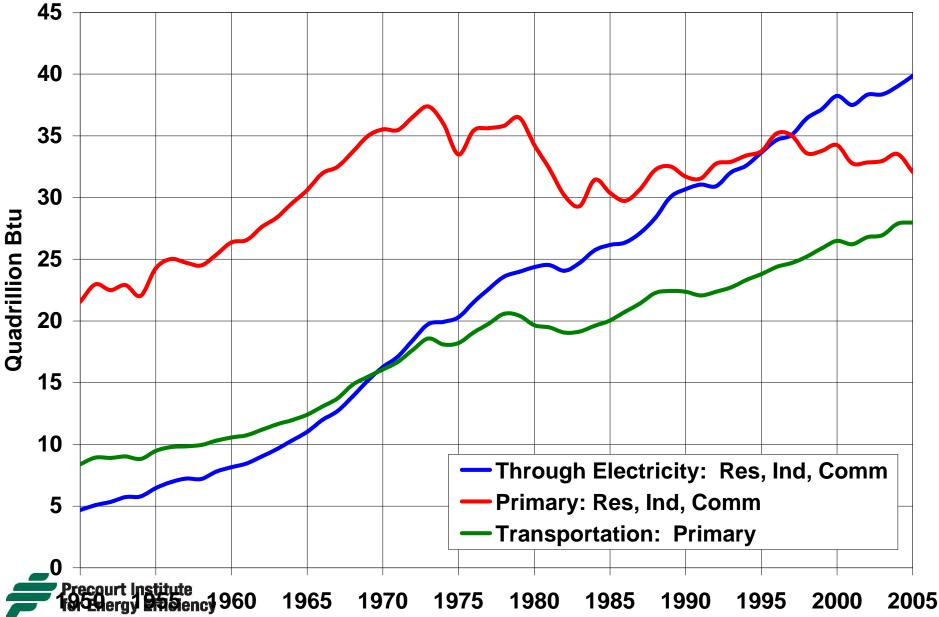
- Transportation
  - Liquids
  - Shifts to Electricity ?
  - Will hydrogen become viable ?
- Residential and Commercial
  - Growing fraction of energy as electricity
  - Multiples of appliances (refrigerators, printers)
- Industrial
  - Continuing diversity of uses
  - Need understanding/representation of industrial uses



#### U.S. Sectoral Energy Use: 2005



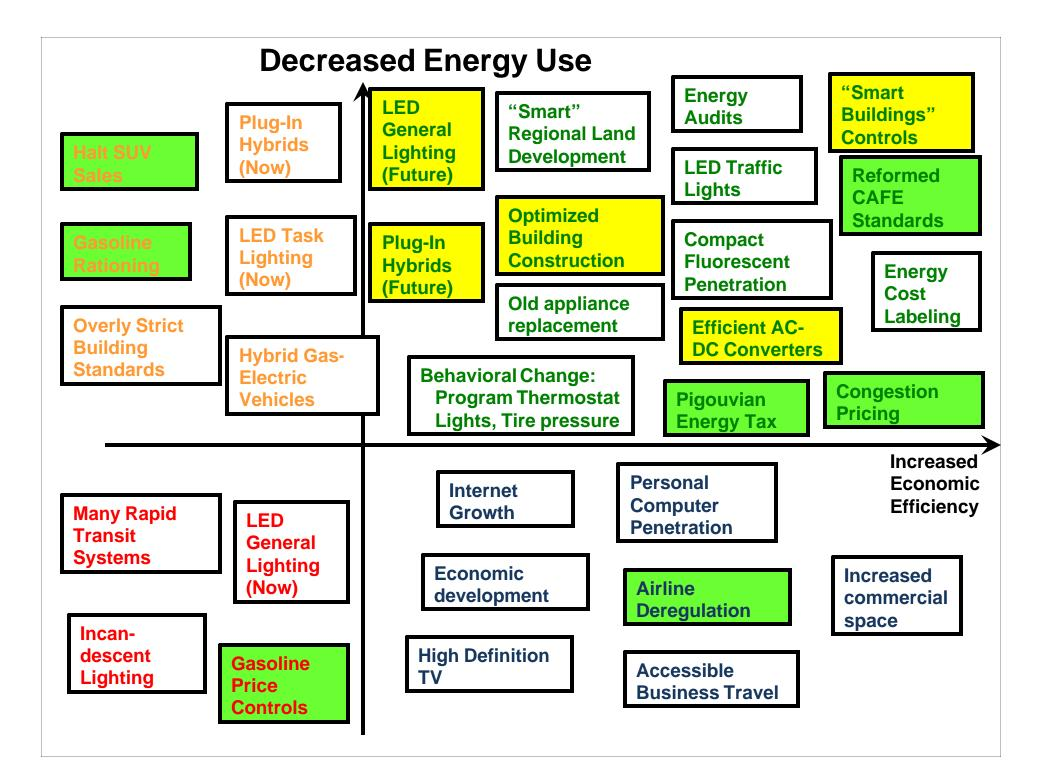
# US Primary Energy and Electricity Use by Sectors



#### Technologies

- Existing energy-using technologies
  - Evolution of technologies
  - Intensity of use
- New technologies
  - Invented, but not yet widely adopted
  - Not yet invented





## Uncertainties: Technology

- Vehicles
  - Will hydrogen vehicles become economical?
    - Fuel Cell, On-board storage
  - Will plug-in hybrids or electric vehicles become economical soon?
    - Battery technology
- Buildings
  - Lighting
    - LED
    - New Lighting Uses
  - Integrated Solar
  - Adoption of "smart" building energy controls
- General
  - Learning by doing: magnitudes, generality ?

## Example: Lighting Technology



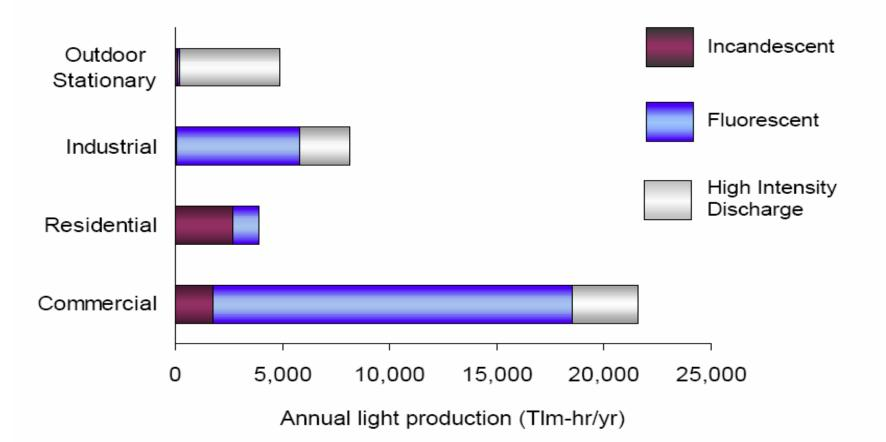


Figure 8-4. Source Light Production by Sector & Source

From "U.S. Lighting Market Characterization", prepared for DOE EERE by Navigant Consulting, 2002

Precourt Institute for Energy Efficiency

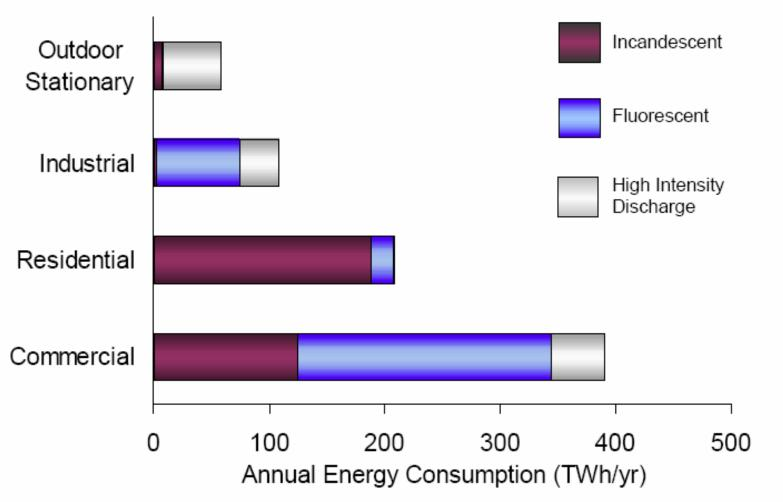
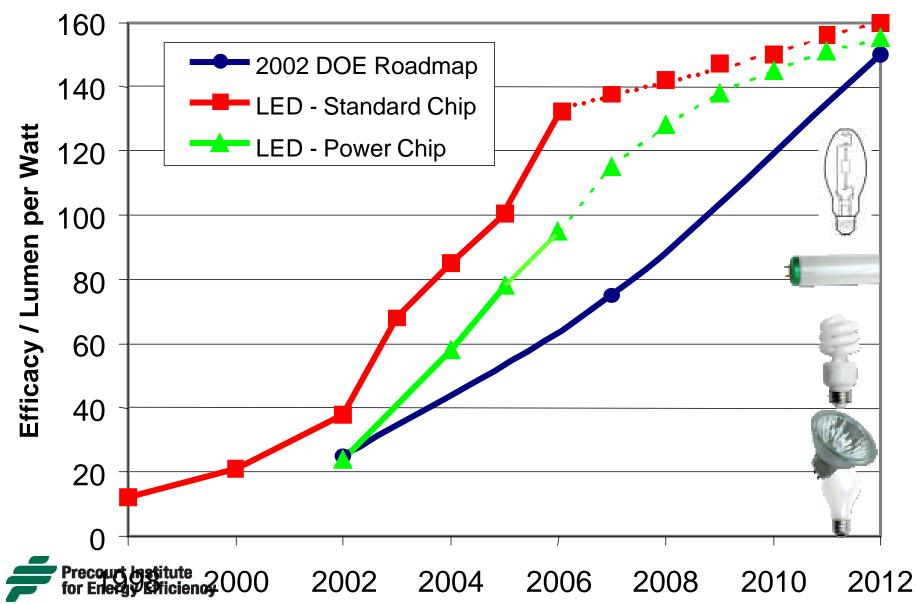


Figure ES-1 Shares of Sectoral Energy Use by Lighting Technology

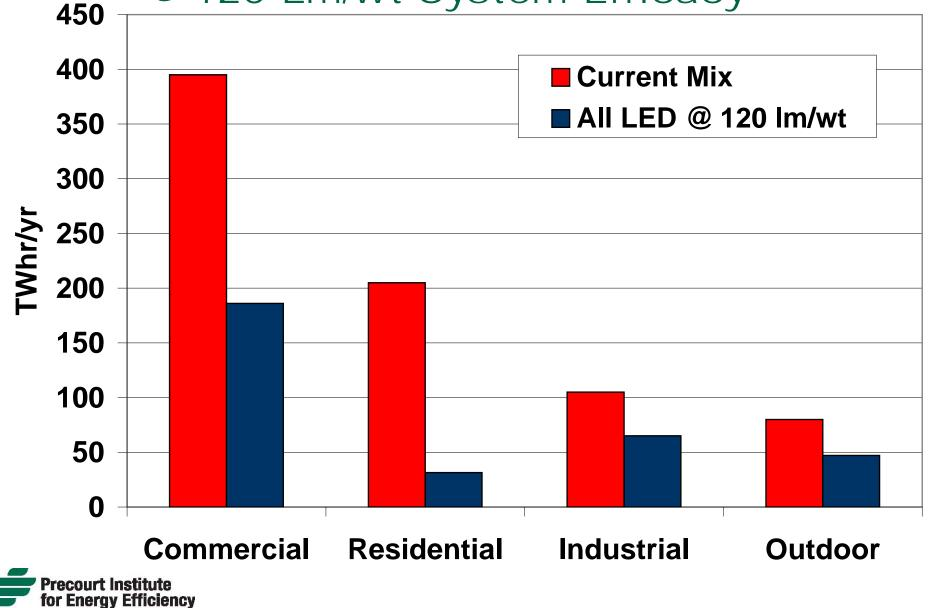
From "U.S. Lighting Market Characterization", prepared for DOE EERE by Navigant Consulting, 2002



#### LEDs Efficacy Increases by 30% Per Year



#### Energy Implications of 100% LEDs @ 120 Lm/wt System Efficacy



#### Uncertainties: Behavioral

- Life style changes ? Norms ? Values ?
- Buildings
  - High Energy Use Variability
    - Flat financial optimum
    - LEEDs influence
    - Will norms change to energy efficiency?
    - Incentive and information structure changes
  - Multiple appliances: refrigerators
  - Multiple offices: at work and at home
- Transportation
  - Growth of telecommuting ?
  - Growth of video conferencing ?
  - "Smart Growth" regional growth patterns
- Vehicles
  - Will CAFE standards be the binding constraint?

## Modeling Needs: Structure

- More detailed structural models
  - Represent energy services
  - Substitution of capital, energy, energy types to provide energy services
  - Include appliances, buildings, vehicles
    - Need to represent impacts of standards
    - Need to represent changing behavior
  - Need ability to represent intensity of use of energy-using equipment
  - Ability to include behavioral shifts
- Better data to support structural models
   BECS (more frequent). Other sectors
  - RECS (more frequent), Other sectors

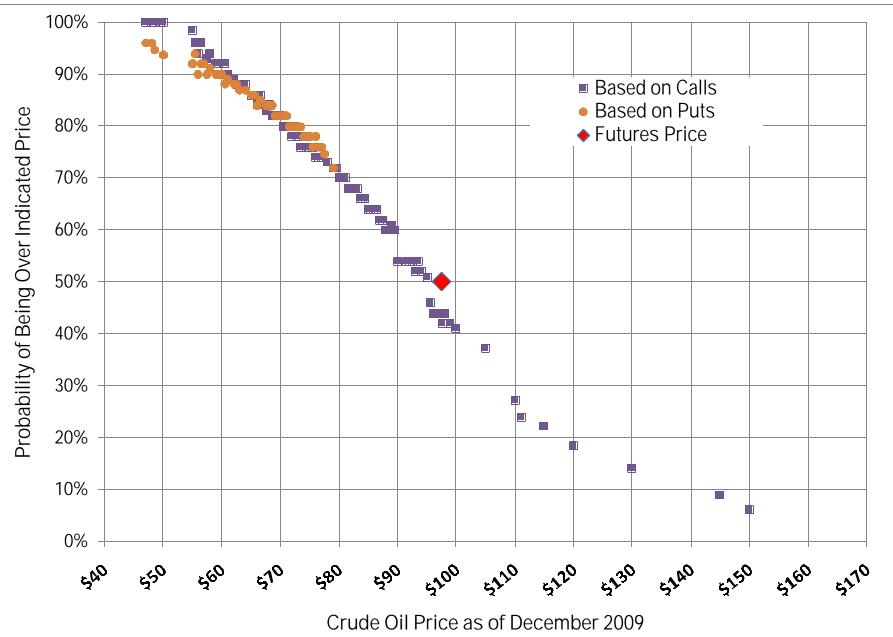


## Modeling Needs: Uncertainty

- Better representation of uncertainty
  - Probabilistic representation of individual issues
    - Subjective probabilities
    - Communication of these probabilities
  - System-wide probabilistic outcomes
    - Monte-Carlo simulation ?
    - Communication of probability distributions
- Policy Analysis in stochastic models
  - Robust policies
  - Shifts in probability distributions of outcomes
  - Analysis of individual possible outcomes



#### Oil Price Uncertainty December 2009 Delivery (data February 29, 2008)



#### Modeling Needs: Welfare Measures

- Better Welfare Measures Valuable for Policy Analysis
  - Which outcome is better?
  - Quantities and prices are not sufficient
  - Economic efficiency measures: economic benefits/costs
  - Distributional impacts?
  - Impacts on societal/economic risk
- Efficiency measures will be less controversial than distributional measures (but will still be controversial)



#### Trade-offs

- More structural models
  - Might exclude adjustments to changing prices and other conditions
  - May be more complex
  - May be more difficult to interpret
  - May take more time to run
- Stochastic models
  - Will be more difficult to interpret and communicate
  - Will take more time to run
  - More opportunities for alarmism by unsophisticated – or very sophisticated -- users

