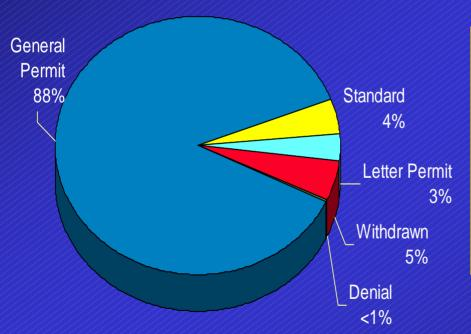


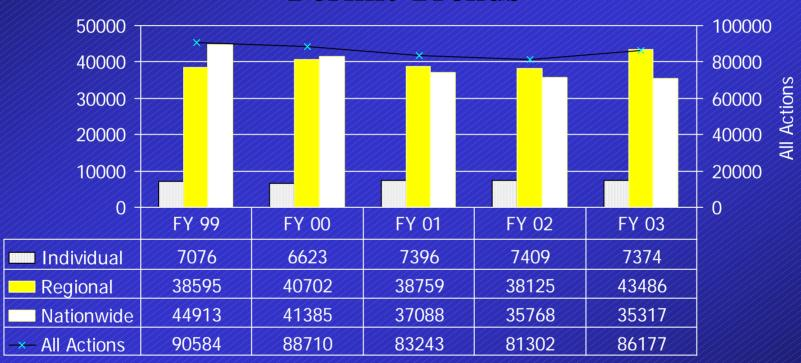
ALL PERMIT DECISIONS FY 2003



TOTAL NUMBER EVALUATED		
	FY02	FY03
Standard Permits	4,023	4,035
Nationwide	35,768	35,317
Regional	38,125	43,486
Letters of Permission	3,258	3,040
Denials	128	299
(Withdrawn	4,143	4,494)
TOTAL	81,302	86,177



Permit Trends





FY 2003 Average Evaluation Days



Total number actions: Standard Permit (SP) 4,035 Letter Permit (LP) 3,040, General Permit (GP) 78,803, Denials 299, All Actions 86,177



Permit Trends - FY 1998-FY 2003 Standard Permits Issued





Permit Trends - FY 1998-FY 2003 All Actions





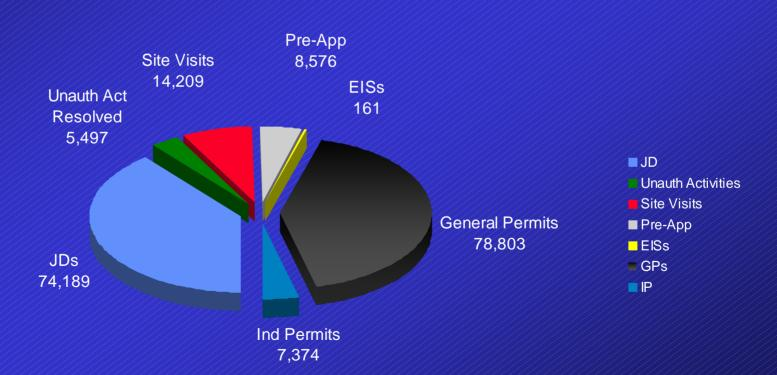
Wetland Acreage Impacts Includes Verified General Permits



■ Requested ■ Permitted ■ Mitigated



Additional Workload Items FY 2003





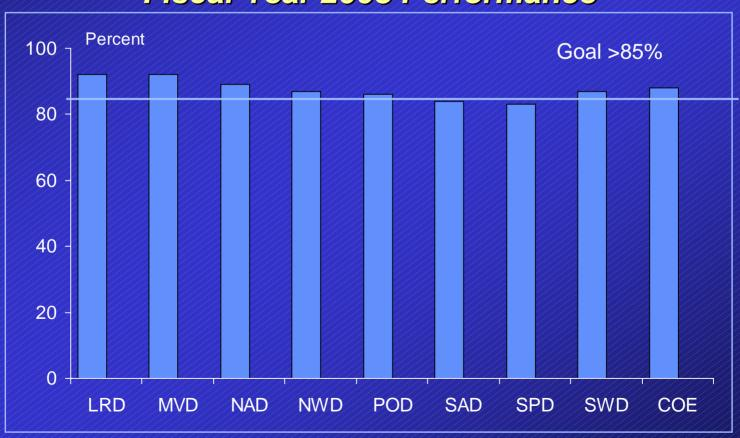
Pending Workload





U.S. Army Corps of Engineers Regulatory Program Permit Completion Time

Percent of All Actions Completed < 60 Days Fiscal Year 2003 Performance





Percent of Standard Actions
Completed < 120 Days
Fiscal Year 2003 Performance

