Emergency Evacuation Procedures

Kerr Hall

Severe Weather

In the event of severe weather, all building occupants should immediately seek shelter in the designated shelter-in-place area in the building. If unable to safely move to the designated shelter-in-place area, seek shelter in a windowless interior room or hallway on the lowest floor of the building.

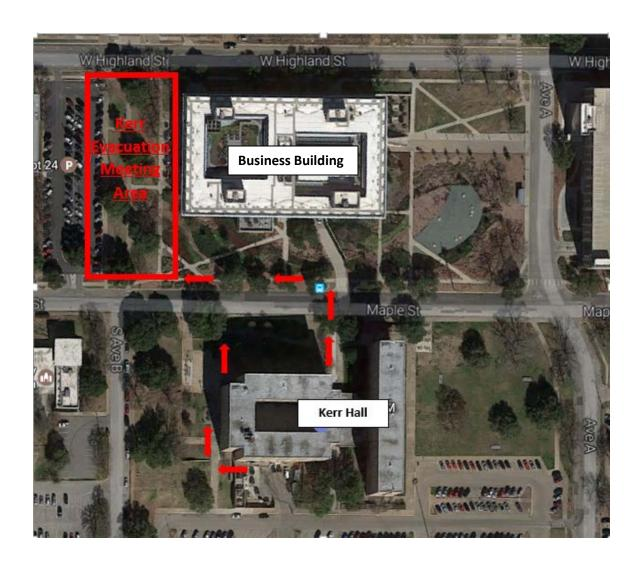
Residents should take shelter in the hallways and bathrooms of floors 1-3 in their respective tower, A or B

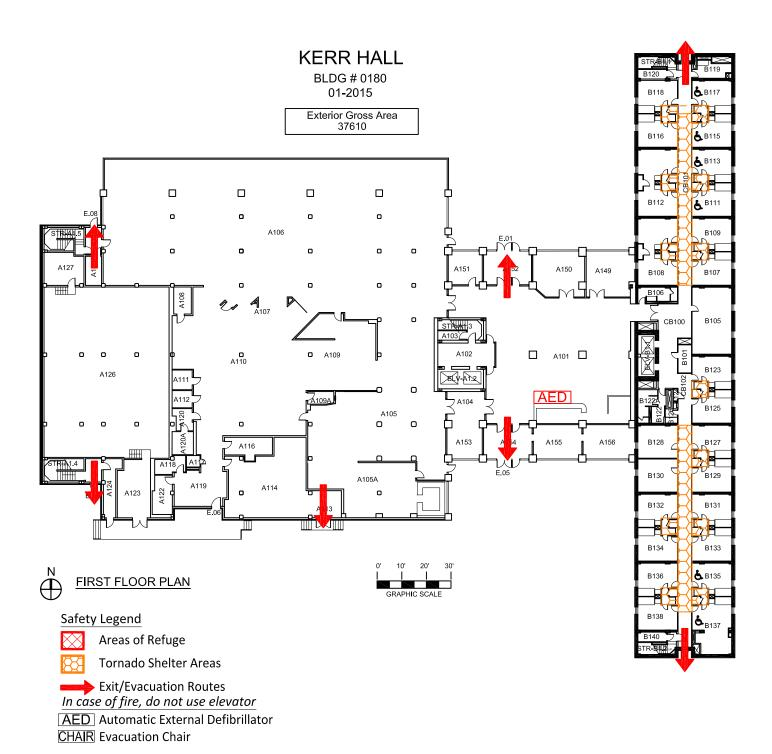
Bomb Threat/Fire

In the event of a bomb threat or fire in the building, all building occupants should immediately evacuate the building using the nearest exit. Once outside, proceed to the designated assembly area. If unable to safely move to the designated assembly area, contact on or more members of your department or unit to let them know you are safe and inform them of your whereabouts.

All building occupants should immediately evacuate the building and proceed to the grassy area on the West side of the Business Leadership Building. (See following map for location)

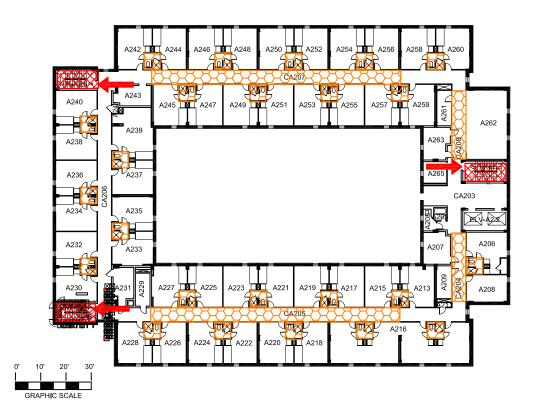
Kerr Hall Emergency Evacuation Meeting Location





BLDG # 0180 07-2015

Exterior Gross Area 27122





SECOND FLOOR PLAN

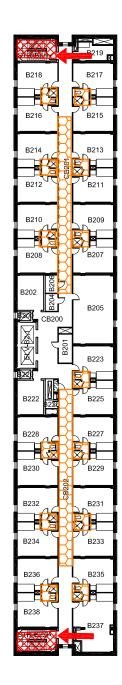
Safety Legend

Areas of Refuge

Tornado Shelter Areas

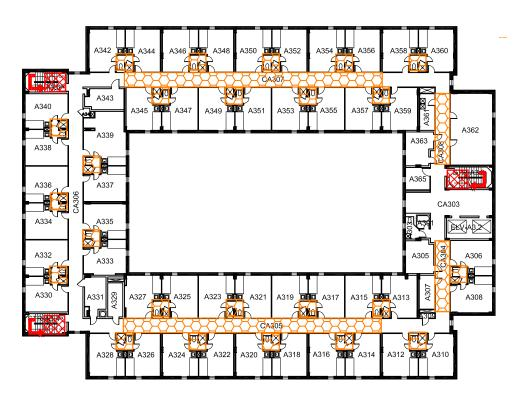
Exit/Evacuation Routes In case of fire, do not use elevator

AED Automatic External Defibrillator



BLDG # 0180 01-2015

Exterior Gross Area 27122







Safety Legend

Ar

Areas of Refuge

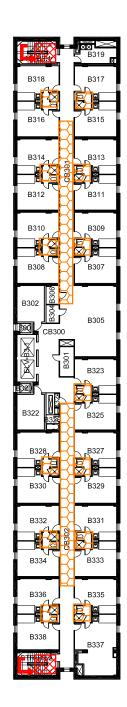
8

Tornado Shelter Areas

-

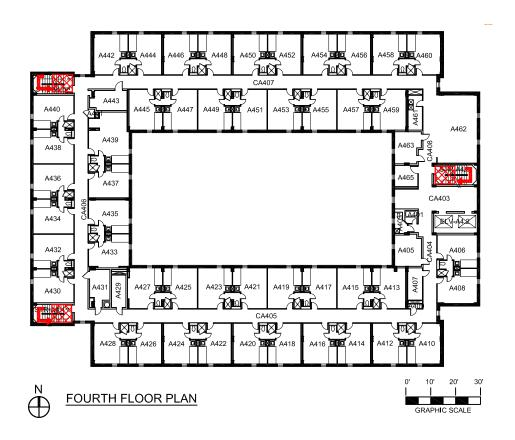
> Exit/Evacuation Routes

In case of fire, do not use elevator
AED Automatic External Defibrillator



BLDG # 0180 01-2015

Exterior Gross Area 27122



Safety Legend

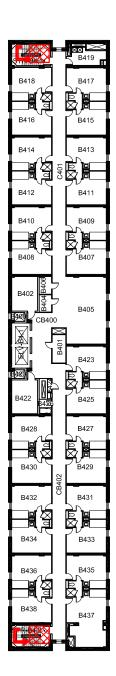
 \boxtimes

Areas of Refuge

Tornado Shelter Areas

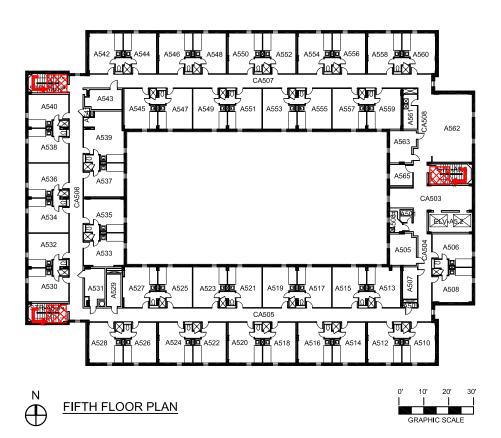
Exit/Evacuation Routes
In case of fire, do not use elevator

AED Automatic External Defibrillator



BLDG # 0180 01-2015

Exterior Gross Area 27122





⊘ Ar

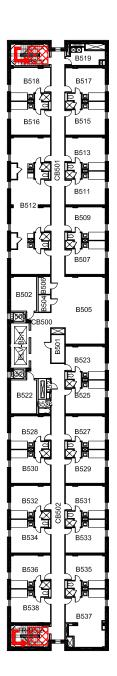
Areas of Refuge

Tornado Shelter Areas

Exit/Evacuation Routes

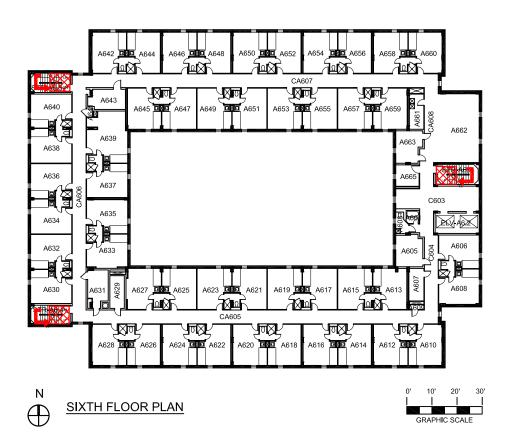
In case of fire, do not use elevator

AED Automatic External Defibrillator



BLDG # 0180 01-2015

Exterior Gross Area 27122



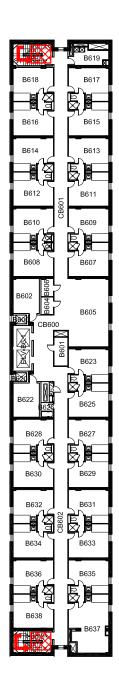


Areas of Refuge

Tornado Shelter Areas

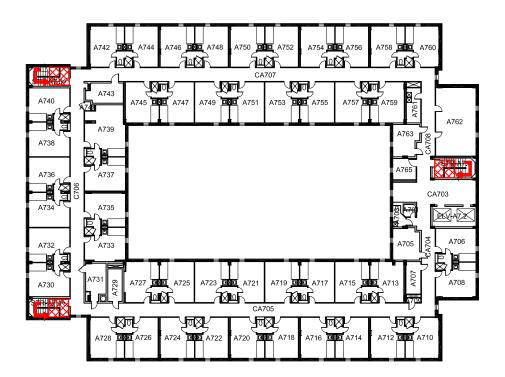
Exit/Evacuation Routes

In case of fire, do not use elevator AED Automatic External Defibrillator



BLDG # 0180 01-2015

Exterior Gross Area 27122







Safety Legend

Ar

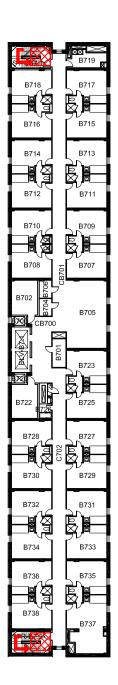
Areas of Refuge

Tornado Shelter Areas

Exit/Evacuation Routes


In case of fire, do not use elevator

AED Automatic External Defibrillator



BLDG # 0180 01-2015

Exterior Gross Area 9937





EIGHTH FLOOR PLAN



Safety Legend



Areas of Refuge



Tornado Shelter Areas



Exit/Evacuation Routes

In case of fire, do not use elevator

AED Automatic External Defibrillator

