Emergency Evacuation Procedures

Terrill Hall

Page Navigation

- Severe Weather
- Bomb Threat/Fire
- Building Evacuation Maps

Severe Weather

In the event of severe weather, all building occupants should immediately seek shelter in the designated shelter-in-place area in the building. If unable to safely move to the designated shelter-in-place area, seek shelter in a windowless interior room or hallway on the lowest floor of the building.

1st floor: Building occupants in the Clinic should proceed to the main hallway. All others should proceed to the Men's and Women's restrooms.

2nd floor: All occupants should proceed to the main hallway.

3rd floor: All occupants should proceed to the main hallway on the 2nd floor.

Bomb Threat/Fire

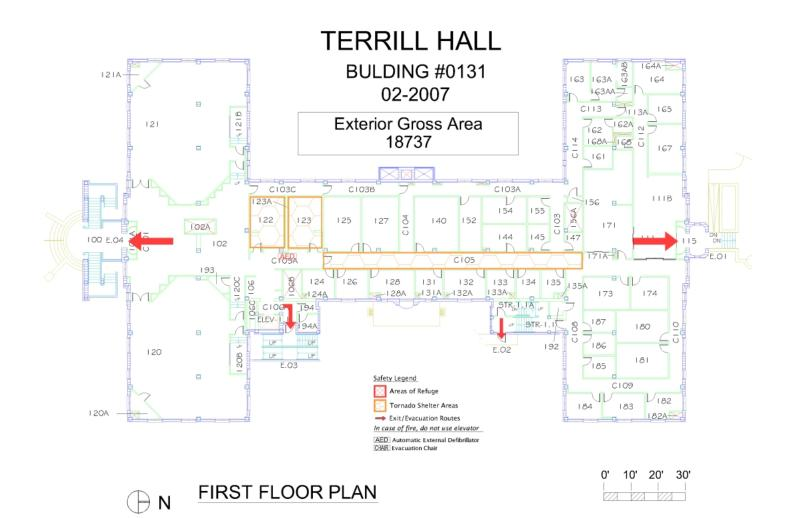
In the event of a bomb threat or fire in the building, all building occupants should immediately evacuate the building using the nearest exit. Once outside, proceed to the designated assembly area. If unable to safely move to the designated assembly area, contact one or more members of your department or unit to let them know you are safe and inform them of your whereabouts.

Persons with mobility impairments who are unable to safely exit the building should move to a designated area of refuge and await assistance from emergency responders.

All building occupants will proceed to parking lot 9 west of Terrill Hall.

Building Evacuation Maps

Print Full Size Map

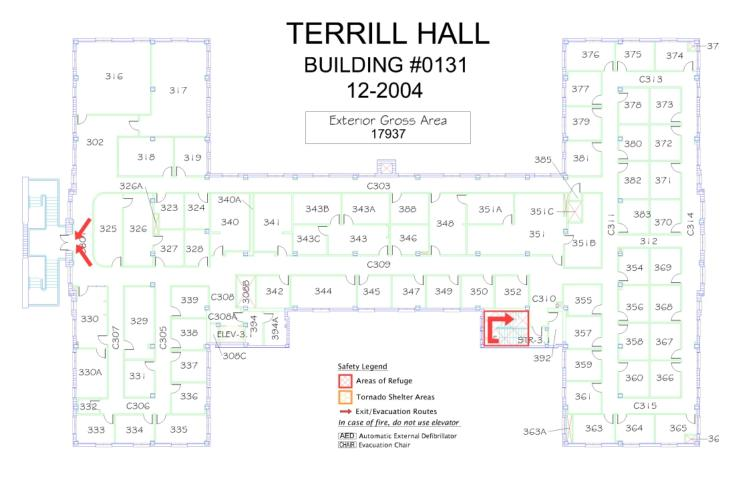



Print Full Size Map



GRAPHIC SCALE

Print Full Size Map





() N

THIRD FLOOR PLAN