Emergency Evacuation Procedures

Physical Education Building (PEB)

Severe Weather

In the event of severe weather, all building occupants should immediately seek shelter in the designated shelter-in-place area in the building. If unable to safely move to the designated shelter-in-place area, seek shelter in a windowless interior room or hallway on the lowest floor of the building.

All building occupants should take shelter in the restroom / locker rooms on the first floor. Rooms 106 and 102

Bomb Threat/Fire

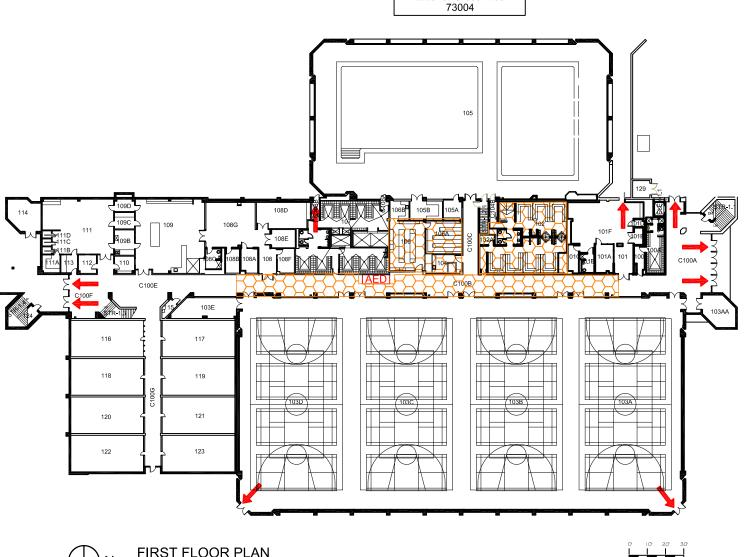
In the event of a bomb threat or fire in the building, all building occupants should immediately evacuate the building using the nearest exit. Once outside, proceed to the designated assembly area. If unable to safely move to the designated assembly area, contact on or more members of your department or unit to let them know you are safe and inform them of your whereabouts.

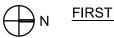
All building occupants should immediately evacuate the building and proceed to parking lot 4, east of the PEB.

PHYSICAL EDUCATION BUILDING

BUILDING #0117 06-2016

Exterior Gross Area





FIRST FLOOR PLAN



Safety Legend



Areas of Refuge



Tornado Shelter Areas



Exit/Evacuation Routes

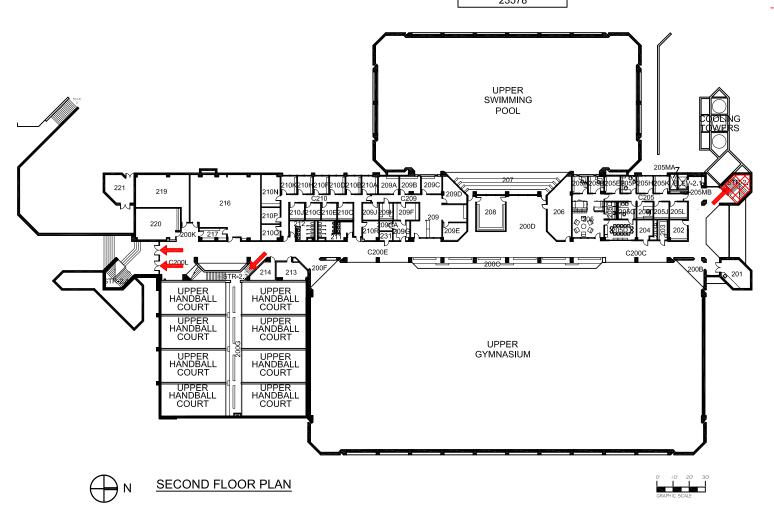
In case of fire, do not use elevator AED Automatic External Defibrillator

CHAIR Evacuation Chair

PHYSICAL EDUCATION BUILDING

BUILDING #0117 09-2013

Exterior Gross Area 23578



Safety Legend



Areas of Refuge



Tornado Shelter Areas



Exit/Evacuation Routes In case of fire, do not use elevator

AED Automatic External Defibrillator

CHAIR Evacuation Chair