### **Emergency Evacuation Procedures**

### **Facilities Complex**

#### **Page Navigation**

- <u>Severe Weather</u>
- Bomb Threat/Fire
- Building Evacuation Maps

#### Severe Weather

In the event of severe weather, all building occupants should immediately seek shelter in the designated shelter-in-place area in the building. If unable to safely move to the designated shelter-in-place area, seek shelter in a windowless interior room or hallway on the lowest floor of the building.

#### Occupants of all buildings should seek shelter in either

- Facilities Office Building in the hallway between rooms 150 and 158
- Facilities Service Building in the hallway between room 150 and 160 or in the hallway between rooms 128 and 131

### **Bomb Threat/Fire**

In the event of a bomb threat or fire in the building, all building occupants should immediately evacuate the building using the nearest exit. Once outside, proceed to the designated assembly area. If unable to safely move to the designated assembly area, contact one or more members of your department or unit to let them know you are safe and inform them of your whereabouts.

Persons with mobility impairments who are unable to safely exit the building should move to a designated area of refuge and await assistance from emergency responders.

#### All exits are clearly marked and all building occupants should immediately evacuate the building and proceed to parking lot 17 north of West Hall.

#### **Building Evacuation Maps**

193

C190

190

Ν

194

192

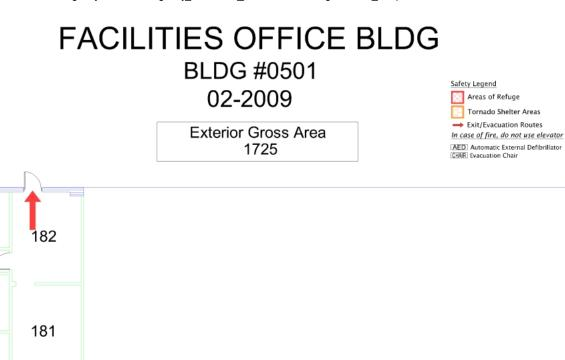
191

180B


180A

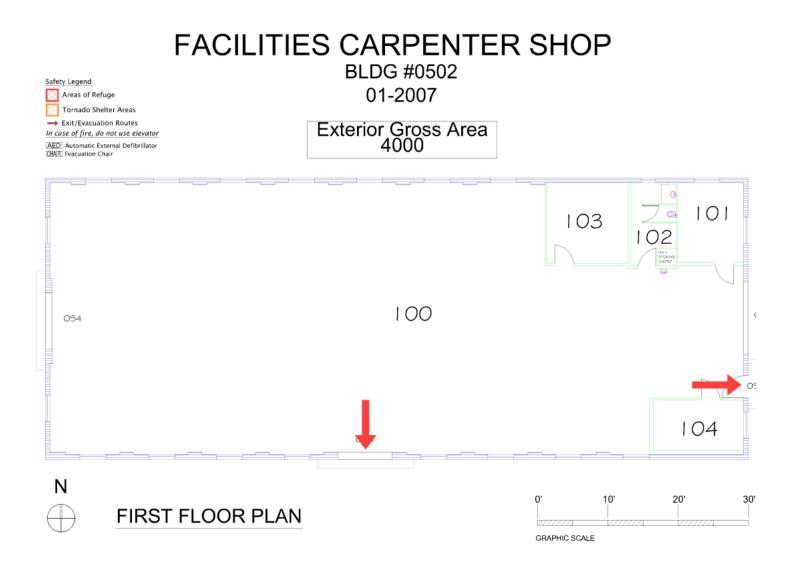
Ø

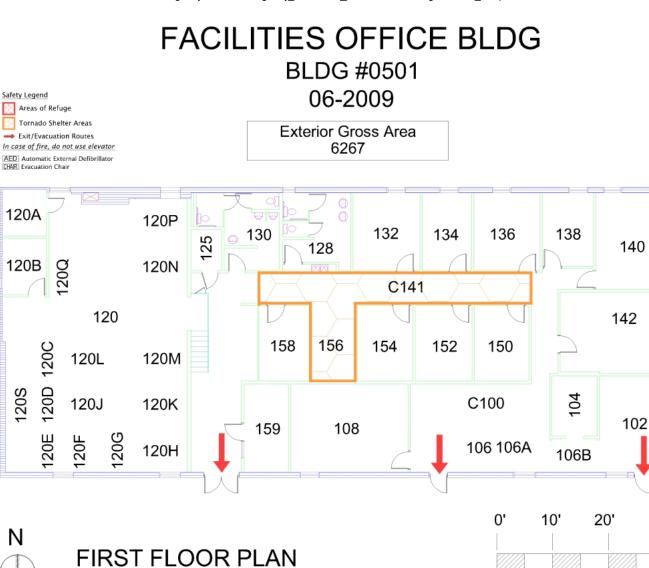
180













Print Full Size Map

http://emergency.unt.edu/emergency\_evacuation\_procedures/building/facilities\_complex

30'

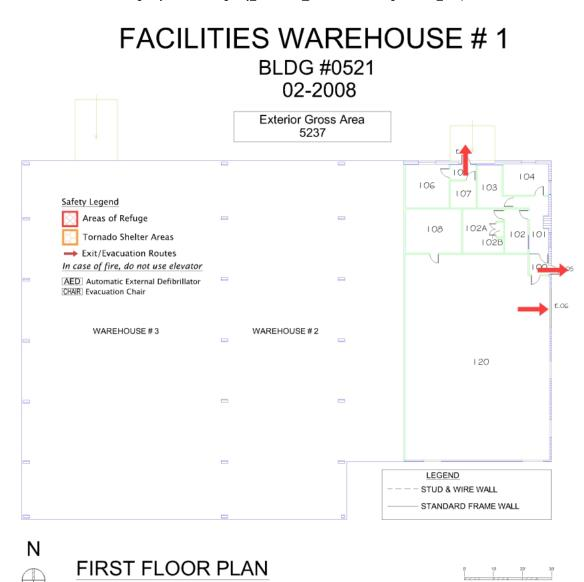
**GRAPHIC SCALE** 



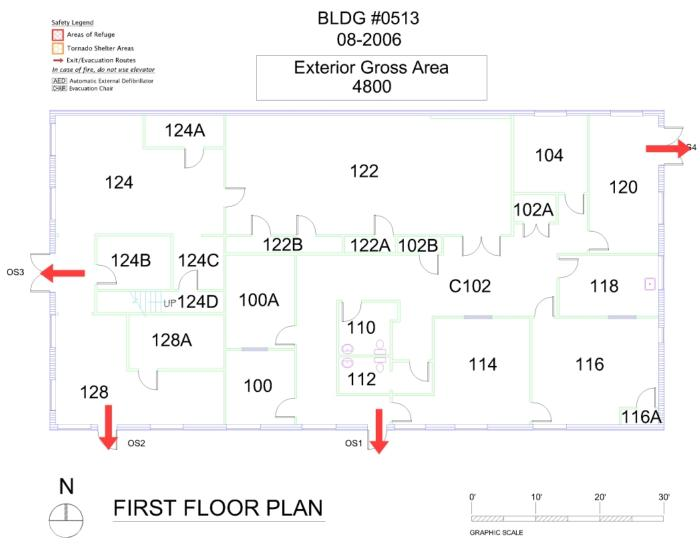


0'	10'	20'
C7777A		
GRAPHIC SC	ALE	

30

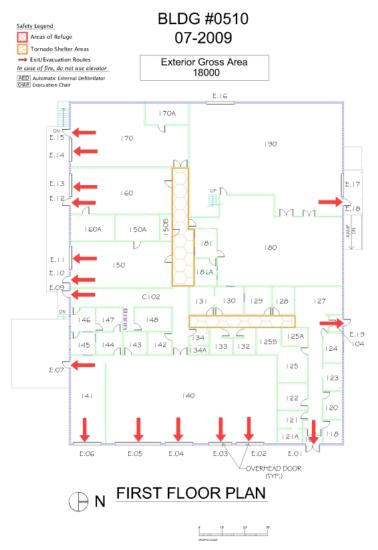


# FACILITIES CUSTODIAL SERVICES





# FACILITIES SERVICE BLDG



# FACILITIES PAINT SHOP

