Emergency Evacuation Procedures

Business Leadership Building

Severe Weather

In the event of severe weather, all building occupants should immediately seek shelter in the designated shelter-in-place area in the building. If unable to safely move to the designated shelter-in-place area, seek shelter in a windowless interior room or hallway on the lowest floor of the building.

All building occupants should take shelter in rooms 055, 077, 090, and the restrooms on the basement level. In rooms 170, 155, and the restrooms on the first floor.

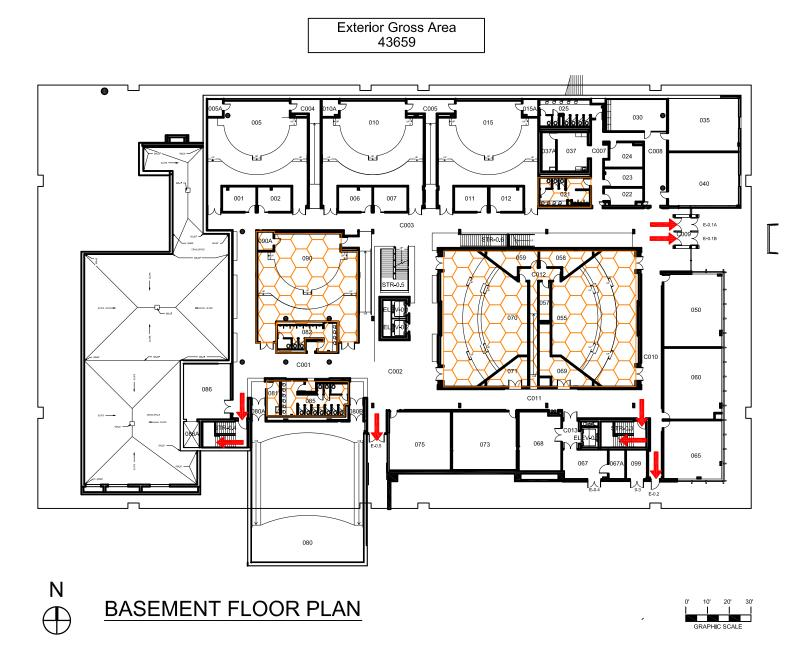
Bomb Threat/Fire

In the event of a bomb threat or fire in the building, all building occupants should immediately evacuate the building using the nearest exit. Once outside, proceed to the designated assembly area. If unable to safely move to the designated assembly area, contact on or more members of your department or unit to let them know you are safe and inform them of your whereabouts.

Persons with mobility impairments who are unable to safely exit the building should move to a designated area of refuge and await assistance from emergency responders.

All building occupants should immediately evacuate the building and proceed to the south side of Crumley Hall in the grassy area, wests of parking lot 24.

BUILDING #0156 05-2011



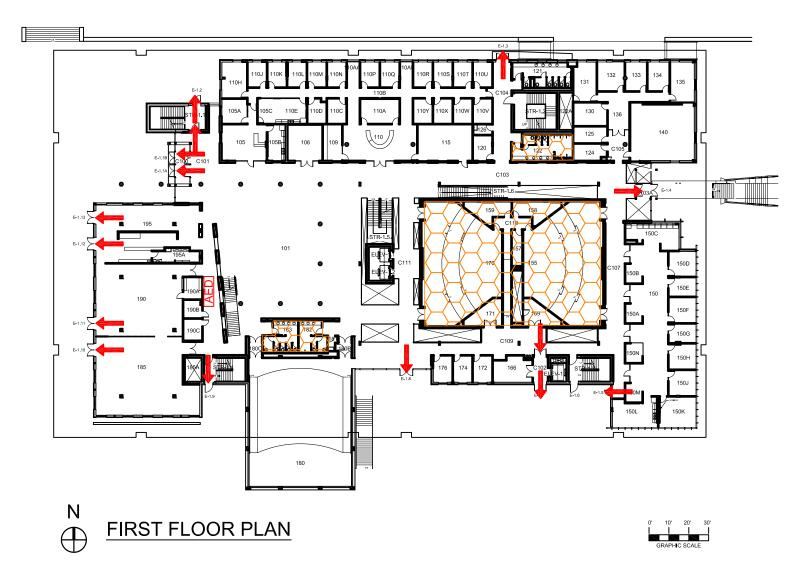
Safety Legend



Tornado Shelter Areas

BUILDING #0156 05-2011

Exterior Gross Area 48058



Safety Legend

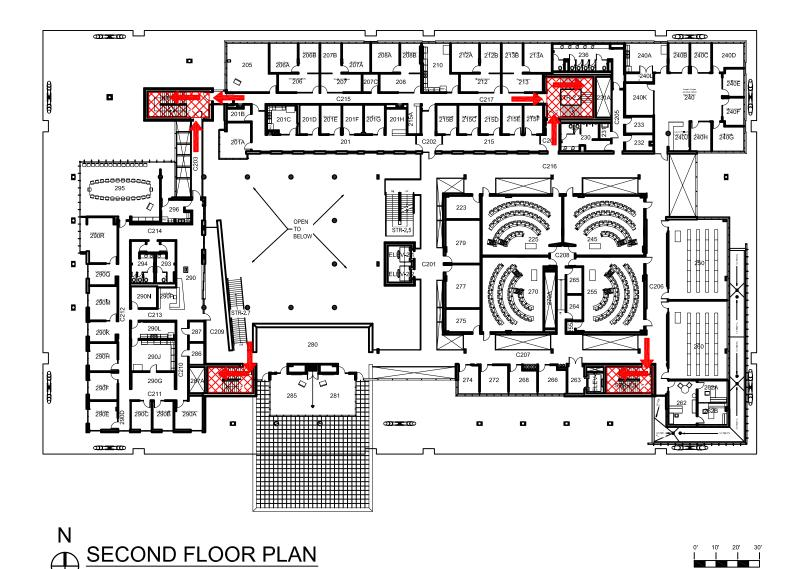
Areas of Refuge

Tornado Shelter Areas

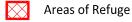
BUILDING #0156

02-2014

Exterior Gross Area 37818



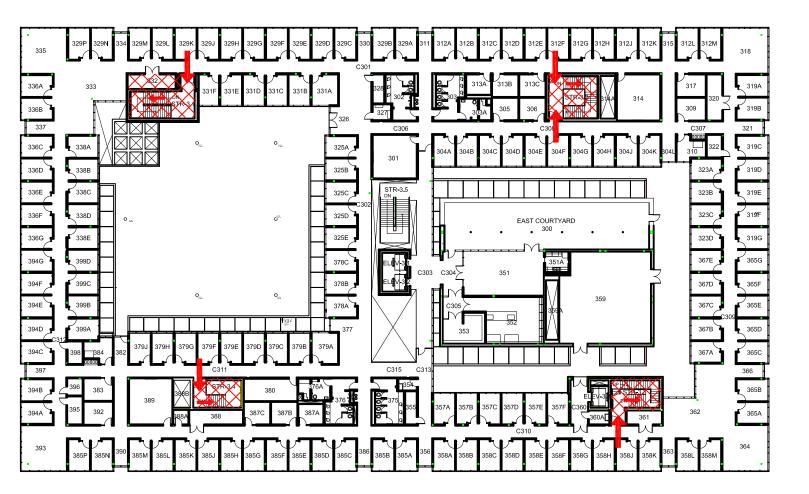
Safety Legend



Tornado Shelter Areas

BUILDING #0156 05-2011

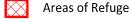
Exterior Gross Area 43723







Safety Legend



RX

Tornado Shelter Areas