Emergency Evacuation Procedures

Auditorium - English Building

Severe Weather

In the event of severe weather, all building occupants should immediately seek shelter in the designated shelter-in-place area in the building. If unable to safely move to the designated shelter-in-place area, seek shelter in a windowless interior room or hallway on the lowest floor of the building.

All building occupants should take shelter in room 100.

Bomb Threat/Fire

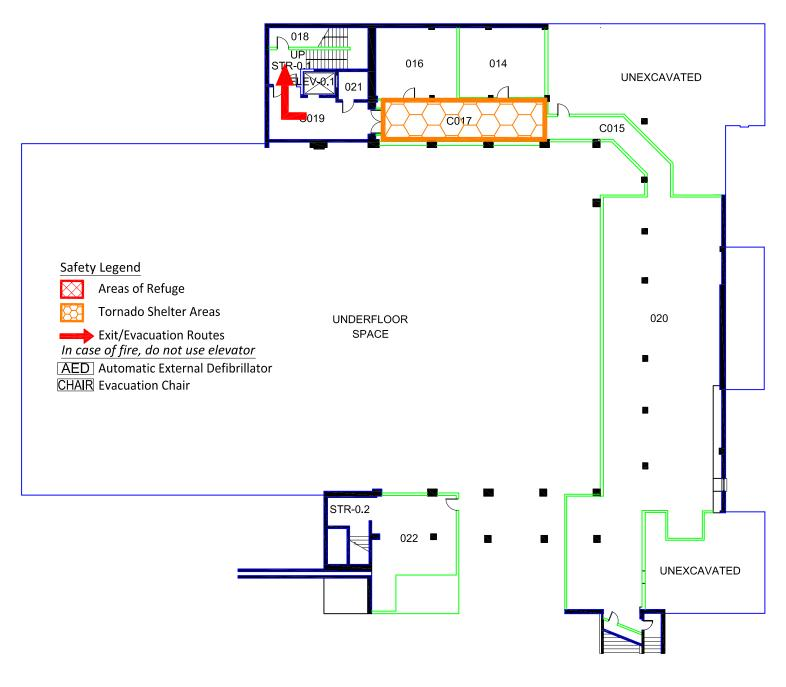
In the event of a bomb threat or fire in the building, all building occupants should immediately evacuate the building using the nearest exit. Once outside, proceed to the designated assembly area. If unable to safely move to the designated assembly area, contact on or more members of your department or unit to let them know you are safe and inform them of your whereabouts.

Persons with mobility impairments who are unable to safely exit the building should move to a designated area of refuge and await assistance from emergency responders.

All building occupants should immediately evacuate the building and proceed to parking lot 9 south of the building.


BLDG #0102 10-2011

Exterior Gross Area 6812



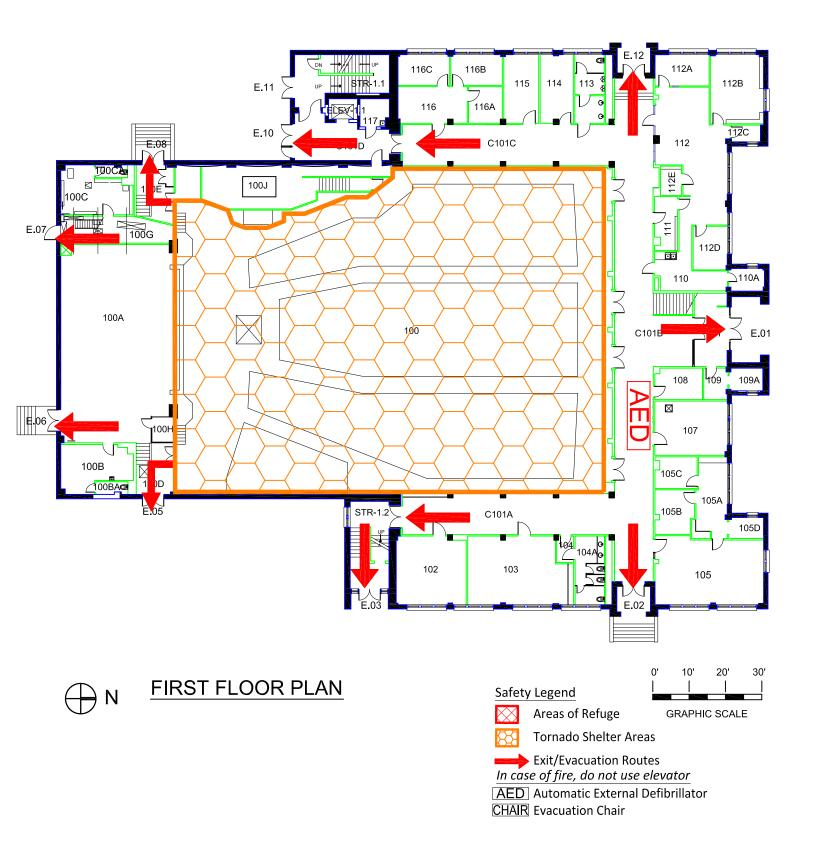


BASEMENT FLOOR PLAN



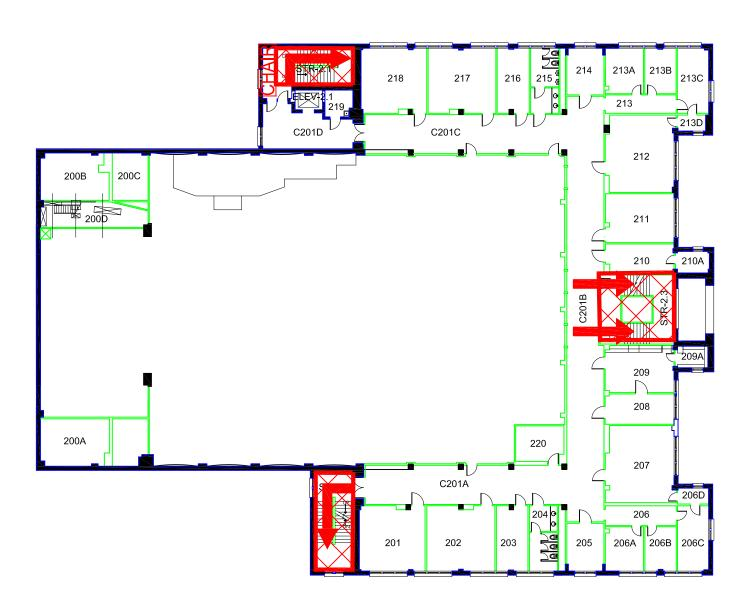
BLDG #0102 10-2012

Exterior Gross Area 24733



BLDG #0102 09-2012

Exterior Gross Area 12471





SECOND FLOOR PLAN

Safety Legend

Areas of Refuge


 \boxtimes

Tornado Shelter Areas

Exit/Evacuation Routes
In case of fire, do not use elevator

AED Automatic External Defibrillator

CHAIR Evacuation Chair



BLDG #0102 10-2011

Exterior Gross Area

