## **Emergency Evacuation Procedures**

#### Chilton Hall

410 S. Avenue C. Denton, TX 76201

#### Severe Weather

In the event of severe weather, all building occupants should immediately seek shelter in the designated shelter-in-place area in the building. If unable to safely move to the designated shelter-in-place area, seek shelter in a windowless interior room or hallway on the lowest floor of the building.

All building occupants should take shelter in the media room on the first floor, the interior restrooms and rooms 270, 274 and 242 on the second floor.

Avoid standing near windows, walls and doors made of glass.

#### Bomb Threat/Fire

In the event of a bomb threat or fire in the building, all building occupants should immediately evacuate the building using the nearest exit. Once outside, proceed to the designated assembly area. If unable to safely move to the designated assembly area, contact one or more members of your department or unit to let them know you are safe and inform them of your whereabouts.

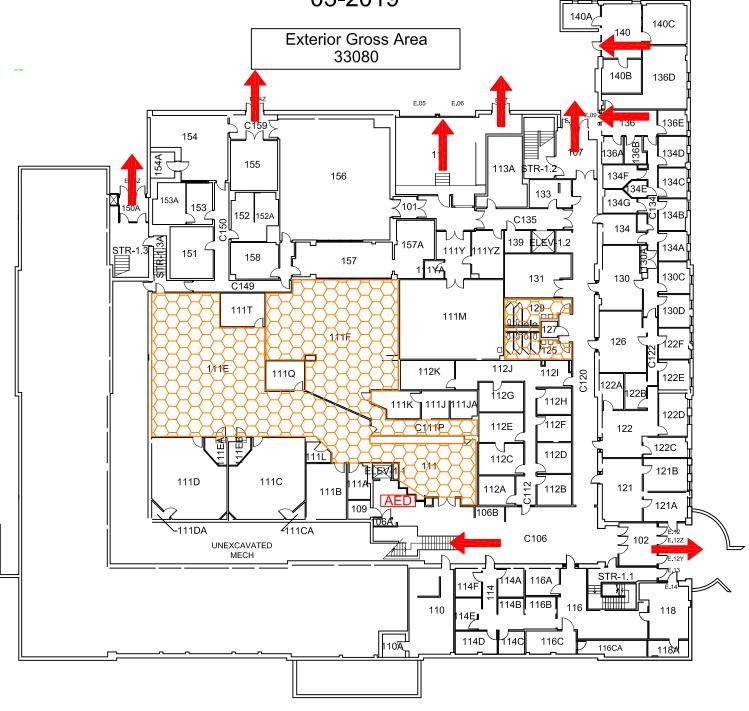
Persons with mobility impairments who are unable to safely exit the building should move to a designated area of refuge and await assistance from emergency responders.

All building occupants should immediately evacuate the building and proceed to parking lot 4 west of Chilton Hall.



### **CHILTON HALL**

BLDG #0126 03-2019





### FIRST FLOOR PLAN





Areas of Refuge




**Tornado Shelter Areas** 

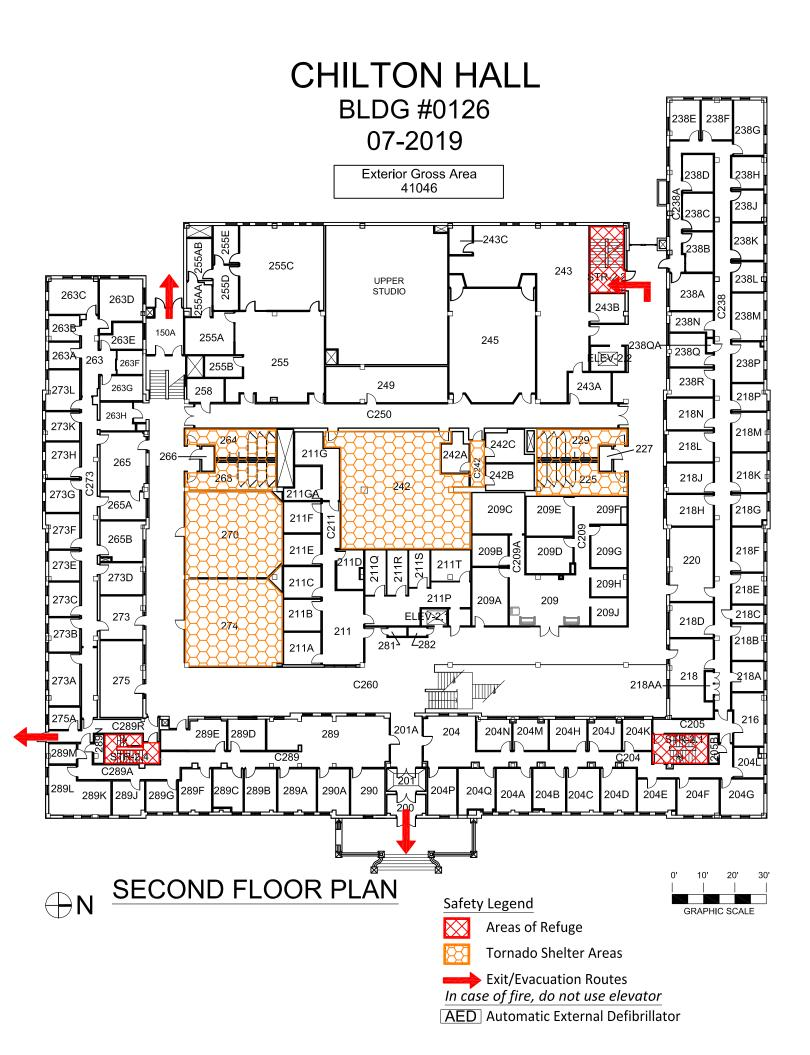


Exit/Evacuation Routes

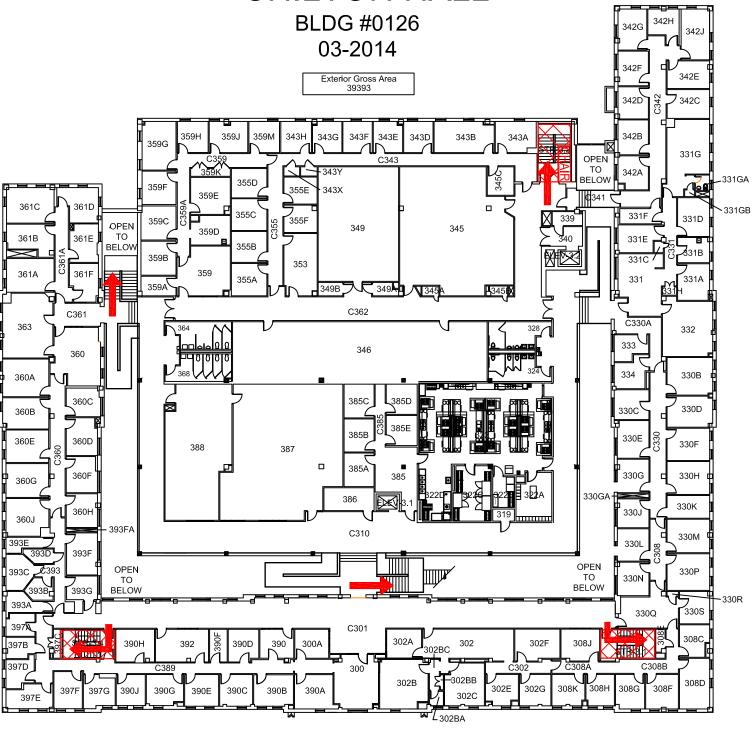
In case of fire, do not use elevator
AED Automatic External Defibrillator

**CHAIR** Evacuation Chair





# **CHILTON HALL**





### THIRD FLOOR PLAN

Safety Legend

Areas of Refuge

**Tornado Shelter Areas** 

Exit/Evacuation Routes In case of fire, do not use elevator

**AED** Automatic External Defibrillator

**CHAIR** Evacuation Chair

