

2007-2011 Plan of Work Summary

Bart Hewitt, Accountability and Reporting Leader Office of Planning and Accountability Cooperative State Research Education and Extension Service United States Department of Agriculture

Revised September 2007

This updated publication revises FTE data because of corrections made by States to their FTE data, and also revises Merit Review data inconsistencies. Other data updates are negligible, but more accurate.

Table of Contents

Overview and Background Information 2
Quick Statistics on State Submissions
Definitions
Planned Programs
FTEs
Expected Activities and Output11
State Defined Output and Outcome Measures11
External Factors which Affect Outcomes 11
Evaluation Studies 12
Stakeholder Input 13
Program and Merit Review Process14
Summary
Appendix A – Stakeholder Input Data from the 2007-2011 Plan of Work 15
Appendix B – Merit and Peer Review Data from the 2007-2011 Plan of Work 21
Appendix C – Planned Programs by State: Data from the 2007-2011 Plan of Work 22
Appendix D – FTE Data from the 2007-2011 Plan of Work
Appendix E – Extension Direct and Indirect Contact Methods from the 2007-2011 Plan ofWork90
Appendix F – Evaluation Studies and Data Collection Methodologies

2007-2011 Plan of Work Summary Document

Overview and Background Information

The Cooperative State Research, Education and Extension Service (CSREES) requires a plan of work and annual report on the four major research and extension formula funds; Hatch, Evans-Allen, Smith-Lever 3b&c, and 1890 Extension Programs. Recently, CSREES substantially revised the format and means of submission of these reports, restructuring them using an outcome-based, logic model design and collecting them electronically via the internet using a database system. The purpose of this revision was not only to reduce the burden imposed on collecting the Plan of Work (POW) and Annual Report of Accomplishments (AR), but to make the information collected usable for CSREES program leadership and portfolio evaluation. An additional benefit of the revision is that the information collected can be easily analyzed and assembled into a national report on the POW and AR for these formula funded programs.

This summary report is the first such national report based upon the first POW submitted using the new format. We believe this report not only opens a window onto the important issues the States plan to address over the next five years, but starts to give the CSREES – Land-Grant partnership information to examine the questions of balance and direction as a unified system. This report, based only on the 2007-2011 POW, starts to open the window and documents the projected allocation effort among planned programs, general topic areas classified by Knowledge Areas (KAs), and agency portfolios of programs as reported through projected effort. Next year, with the receipt of the first AR under in the new format documenting the outputs and outcomes of the research and extension funded programs, the window should be flung wide open revealing not only the future allocation of efforts, but meaningful results from previous efforts system-wide.

The Agricultural Research, Extension, and Education Reform Act of 1998 (AREERA) set forth the requirements for the POW that began with the Fiscal Year 2000. A renewed federal planning and accountability emphasis provided the environment for upgrades and improvement to that initial 2000 - 2006 POW cycle, which was submitted as an unstructured text-based system.

Other benefits of the new POW system includes giving States the ability to scan the system to learn what other states are doing to address similar issues, how other States are evaluating their efforts, and what performance indicators are being used, etc. Also, this new system will increase our ability to respond to external reporting requirements on outcomes and proper use of funds and provide agency managers with program results feedback.

We have received the first 5-Year Plan of Work under this new format and have completed the review and present a summary of the data in this document.

A completed and approved Plan of Work triggers the release of funds to institutions for the Fiscal Year beginning October 1 each year. A complete Plan of Work includes an Executive Summary, Stakeholder Input documentation, a description of the Merit and Peer Review Processes, Planned Programs, and Multi-state and Integrated Research and Extension financial data to satisfy sections 105 and 204 of AREERA.

Quick Statistics on State Submissions

Eighty-five (85) POWs were received from the 150 Land-Grant Institutions which receive Federal formula funds subject to a Plan of Work. This shows more consolidation of plans over the previous POW cycle where 93 POWs were initially submitted. Fifty (50) POWs were combined submissions (one or more institutional entities with a State combining into one submission). Of those 50 POWs, 48 were combined research and extension plans, one was a combined 1862/1890 institutions extension plan, and the other a combined 1862/1890 institutions research plan. The other thirty-five (35) POWs were single institutional entity submissions.

During the review process, only six POWs were returned to the submitting State for editing and resubmission.

All 85 Plans of Work have been subsequently approved by CSREES. One Hundred percent of Plans of Work were returned approved to the State institutions on time (within 90 days of due date or when received). The average number of days for CSREES approval was 70 days compared with 79 days under the previous POW system.

Definitions

State Planning Unit – One or more institutional entities that make up a single State Plan of Work. This could be any combination of 1862 and 1890 State Land Grant University Research and/or Extension entity in a single State.

Portfolio –A portfolio is a set of continuing, CSREES-funded activities broadly focused on a current and/or emerging issue of societal importance and serves as the foundation for agency planning and evaluation.

Knowledge Areas (KAs) – A subject content classification scheme for use in characterizing federally-funded, CSREES-administered research, education, and extension activities for the purpose of enabling budget and accountability reporting and integration.

Planned Programs

The Planned Programs tell the story of where each State plans to put their resources over the period of the 5-Year Plan of Work. This leads us to a national aggregation of data where possible.

There were a total of 1018 State-defined Planned Programs included in the 85 Plan of Work submission received. The range was between 1 to 76 Planned Programs submitted for each Plan of Work. The median was 9 Planned Programs. See *Appendix C* for a complete list of Planned Programs by State plan.

Full-Time Equivalents (FTEs (inputs))

FTEs are the basis for determining level of future effort in the POW. One FTE is equivalent to approximately 2000 hours of effort (the approximate number of hours a full-time employee works in a year). The table below shows the number of FTEs planned to be allocated to Planned Programs in FY 2007 amongst the four formula funding lines (rounded to the nearest whole number).

Funding Line	Number of FTEs	Percentage of FTEs
Hatch – 1862 Research	6,496	38.4%
Smith-Lever – 1862 Extension	9,397	55.5%
Evans-Allen – 1890 Research	434	2.6%
1890 Extension	593	3.5%
Total FTEs	16,921	100.0%

The table below shows the percentage of FTEs which are planned to be expended on each of the designated CSREES Portfolios for Research and Extension.

Percentage of FTEs by CSREES Portfolio

	1862	1862	1890	1890	
Portfolio	Research	Extension	Research	Extension	Totals
International Economic Development	0.4%	0.2%	0.2%	0.0%	0.3%
Agricultural Structures and Farm Management	3.2%	3.3%	3.7%	4.5%	3.3%
Agricultural Markets & Trade	2.4%	2.7%	3.7%	3.1%	2.6%
Food Processing and Bio-based Products	6.1%	3.8%	5.3%	2.9%	4.7%
Plant Production	19.6%	9.5%	14.1%	7.2%	13.4%
Animal Production	12.9%	6.6%	17.9%	6.5%	9.3%
Economic and Business Decision-Making	2.5%	5.9%	3.2%	9.5%	4.7%
Quality of Life in Rural Areas	5.1%	34.5%	9.1%	42.1%	22.8%
Food Safety	2.8%	2.4%	4.4%	1.6%	2.6%
Plant Protection	16.3%	7.6%	10.2%	4.9%	10.9%
Animal Protection	5.4%	2.5%	3.3%	1.9%	3.6%
Nutrition and Healthier Food Choices	3.6%	6.9%	7.3%	7.1%	5.7%
Forests and Rangelands	5.7%	3.4%	3.3%	2.2%	4.2%
Soil, Air, and Water	14.0%	10.7%	14.1%	6.5%	11.9%
Totals	100.0%	100.0%	100.0%	100.0%	100.0%

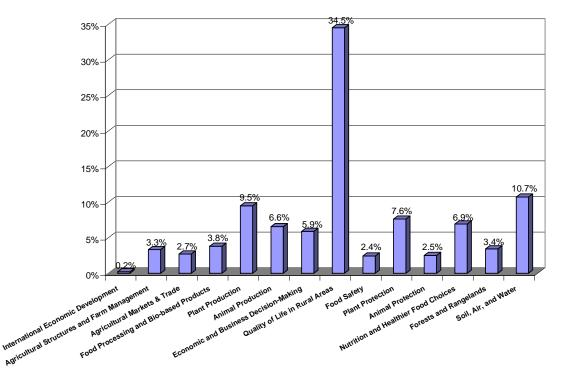
Some patterns can be found in the table above. Extension plans to allocate a very high percentage of its FTE resources on the portfolio "Quality of Life in Rural Areas" (34% for 1862 Extension and 42% for 1890 Extension). This portfolio deals with improving the quality of life and well-being of rural American people in the areas of health, safety, biosecurity, resource management, technology and sociology, human development and family well-being, families and youth at risk, 4-H youth development, housing and indoor environments, and community planning and development. And within this portfolio, the greatest effort is being directed toward Youth Development. Although this portfolio contains eight KAs, the Youth Development KA is responsible for approximately half the FTEs for Extension within the portfolio. Also notable for

Extension is that the "Soil, Air, and Water" portfolio is second in terms of allocation of FTE resources for 1862 institutions, whereas for 1890 institutions the second most is planned to be allocated toward the "Economic and Business Decision-Making" portfolio.

On the other hand, Research plans to use a higher percentage of its FTE resources spread out amongst the "Plant production", "Animal production", "Plant protection", and "Soil, air, and water" portfolios.

The bar graphs below help to illustrate these and other points.

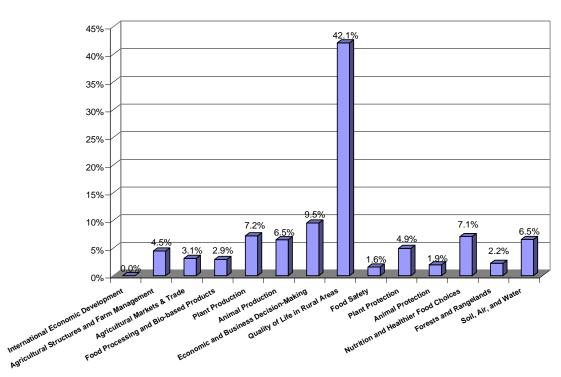
Extension FTEs



Percentage of FTEs in 1862 Extension Portfolio From 2007 Plan of Work Data

The chart above illustrates the substantial percentage of FTEs that are planned to be allocated to the "Quality of Life in Rural Areas" portfolio of programs. If we were to disassociate the KA 806 – Youth Development from that portfolio, the portfolio would be at 18 percent and since the Youth Development KA makes up 16 percent of the total 1862 Extension portfolio (see page 69 in Appendix D for this bar chart). Other than Youth Development, the KAs that make up this portfolio include, Human Development and Well-being, Individual and Family Resource Management, Healthy Lifestyle, Sociological and Technological Change Affecting Individuals, Families, and Communities, Community Institutions, Health, and Social Services, Consumer Economics, and Human Environmental Issues Concerning Apparel, Textiles, and Residential and Commercial Structures Note that "Soil, Air, and Water" is second and "Plant Production" and "Plan Protection" are a close third and fourth, followed closely by "Nutrition and Healthier Food Choices" and "Animal Production."

The planned allocated FTEs for "Quality of Life in Rural Areas" and KA 806 – Youth Development is even more dramatic for the 1890 Extension portfolio as seen in the chart below.



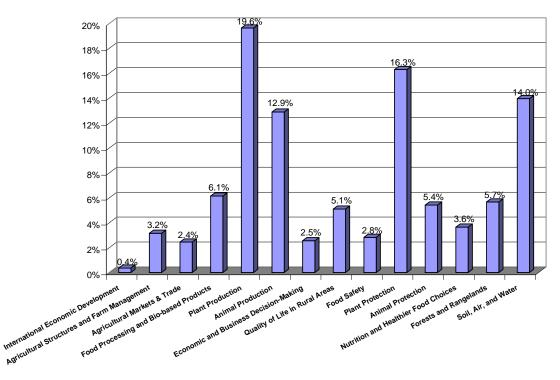
Percentage of FTEs in 1890 Extension Portfolio From 2007 Plan of Work

The percentage of FTEs being planned to be allocated to the Quality of Life in Rural Areas within the 1890 Extension portfolio is over 42 percent. Again, if we were to disassociate the KA 806 – Youth Development from that portfolio, the portfolio would be at 25 percent and since the Youth Development KA makes up 17 percent of the total 1890 Extension portfolio, it would stand out significantly on its own (see page 75 in Appendix D for this bar chart).

Also, note that in contrast to the 1862 Extension portfolio, the 1890 Extension plans to allocate a greater percentage of its FTEs to the "Economics and Business Decision-Making" portfolio as its next highest percentage.

Research FTEs

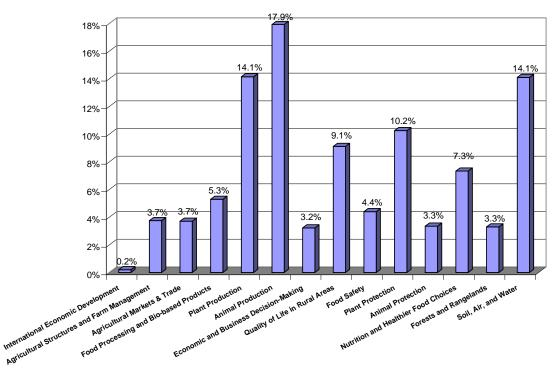
The next two charts show how FTEs are being planned to be allocated for the 1862 research portfolio and 1890 research portfolio. Although there are differences, they both will allocate most of their FTEs to the same four portfolios (although in different order); "Plant Production", "Plant Protection", "Soil, Air and Water", and "Animal Production."



Percentage of FTEs in 1862 Research Portfolio From 2007 Plan of Work Data

The 1862 Research Portfolio chart above shows that they will allocate the most FTEs to the "Plant Production" and "Plant Protection" portfolios, followed closely by the "Soil, Air, and Water" and "Animal Production" portfolios. And the rest of the portfolios are fairly balanced except for the "International Economics Development" portfolio.

However, note that on the 1890 Research Portfolio chart below that FTEs are being allocated more to the "Animal Production" portfolio than any other portfolio. This is followed closely by the "Plant Production" and "Soil, Air, and Water" portfolios, then the "Plan Protection" portfolio. Also note there is a significant percentage of effort given in the 1890 Research Portfolio to the "Quality of Life in Rural Areas" portfolio. And the rest of the portfolios are again fairly balanced except for the "International Economics Development" portfolio.



Percentage of FTEs in 1890 Research Portfolio From 2007 Plan of Work Data

Number and Percentage of FTEs by Knowledge Area

As seen in the table below, the highest percentage of effort in the State Plans of Work is directed toward youth development. The top fifteen Knowledge Areas by level of planned effort is seen in the table below.

Top Fifteen Knowledge Areas by Level of Planned Effort

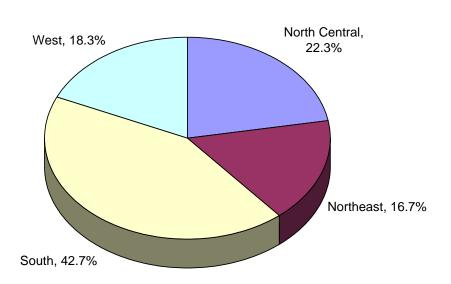
KA Code	KA Text	Totals	Doroontogoo
			Percentages
806	Youth Development	1669.5	9.87%
205	Plant Management Systems	981.4	5.80%
802	Human Development and Family Well-Being	685.0	4.05%
703	Nutrition Education and Behavior	594.9	3.52%
307	Animal Management Systems	541.4	3.20%
216	Integrated Pest Management Systems	528.3	3.12%
212	Pathogens and Nematodes Affecting Plants	527.8	3.12%
102	Soil, Plant, Water, Nutrient Relationships	511.7	3.02%
801	Individual and Family Resource Management	460.6	2.72%
601	Economics of Agricultural Production and Farm Management	419.6	2.48%
201	Plant Genome, Genetics, and Genetic Mechanisms	395.4	2.34%
211	Insects, Mites, and Other Arthropods Affecting Plants	377.1	2.23%
608	Community Resource Planning and Development Protect Food from Contamination by Pathogenic Microorganisms,	358.6	2.12%
712	Parasites, and Naturally Occurring Toxins	346.9	2.05%
112	Watershed Protection and Management	337.8	2.00%

Of the 84 KAs which can be used for classification of planned programs, over 50 percent of the FTEs are allocated to these top fifteen KAs. Also, all other KAs have less than 2 percent level of effort to the planned programs.

A full breakdown of FTEs by Knowledge Areas and CSREES Portfolios with tables and charts are included in *Appendix D*.

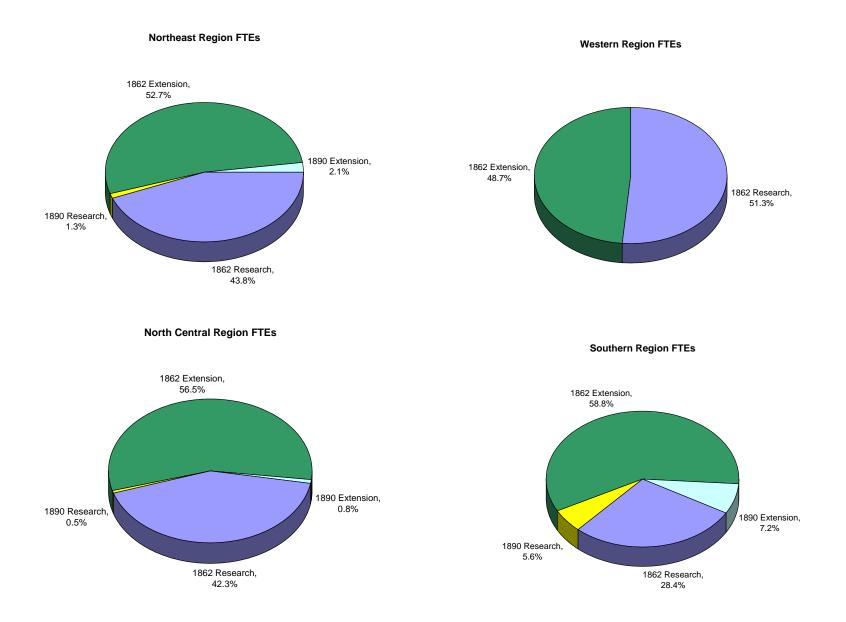
FTEs by Region and Function for Planned Programs

The pie charts below show how FTEs are planned to be distributed amongst the four regions and research and extension. The first one shows that the Southern Region accounts for approximately 42 percent of the nation's effort to formula funded programs. Furthermore, 28 percent FTEs are in Southern Region Extension planned programs (see page 80 in Appendix D for further breakdown of this pie chart).



Percentage of FTEs by Region

The four pie charts below break down within each region by research and extension funded lines. Note that within the regions, the Western Region is the only one where research FTEs outnumber the extension FTEs.



Expected Activities and Output

Extension Direct and Indirect Methods

Of the 1018 State-defined Planned Programs, over 70 percent of them will deliver Extension programs via education classes and workshops, and over 60 percent plan to use one on one intervention.

Over 70 percent of the State-defined Planned Programs indirectly deliver Extension information and education via newsletters and web sites.

A full breakdown of Extension Direct and Indirect Methods with tables and charts are included in *Appendix E*.

Research Expected Patents Data

The number of expected patents tends to increase slightly each year over the period of the fiveyear Plan of Work. However, this data will be more meaningful in the Annual Report of Accomplishments.

State Defined Output and Outcome Measures

There are numerous and diverse State-defined output and outcome measures. These need to be analyzed in more detail. The objective of future analysis will be to see which outputs and outcomes can be standardized for future Plans of Work and Annual Reports to allow for aggregation of data on a national level or regional level.

External Factors which affect Outcomes

The environment in which the program exists includes a variety of external factors that interact with and influence the program action. These external factors may have a major influence on the achievement of outcomes. They may affect a variety of things including program implementation, participants and recipients, and the speed and degree to which change affects staffing patterns and resources available. A program is affected by and affects these external factors. In the 2007-2011 Plan of Work the economy was the number one factor chosen in the State-defined Planned Programs. The external factors selected by States in rank order were:

- 1. Economy
- 2. Appropriation Changes
- 3. Natural Disasters
- 4. Government Regulations
- 5. Public Policy Changes
- 6. Competing Public Policy Priorities
- 7. Competing Programmatic Challenges
- 8. Population Changes

State Evaluation Studies

Although it was not required, we encouraged and continue to encourage all states to have evaluation planned for their programs at some key times in the life of their planned program. States all want to know if their programs are successful. And so does CSREES. Evaluation undergirds the entire program logic model and should be an integral part of their program plan.

Types of Evaluation Studies to be conducted

Many evaluation studies are planned for the 1018 State-defined Planned Programs in the Plan of Work. During and Before-After evaluations were the most prevalent as over 60 percent of the Planned Programs plan to use those two types. The next two common types of evaluations planned for the State-defined Planned Programs are Retrospective and After-Only evaluations (about 40 percent each).

Data Collection Methodologies to be used

A variety of data collection methodologies are planned to be used in conducting evaluation studies within the State-defined Planned Programs. The most prevalent are the on-site survey (61%), sampling (59%), observation (57%), and the mail survey (47%). The other data collection methods in conducting evaluations were indicated in about 35 percent or less of the Planned Programs.

A full breakdown of types of evaluation studies to be conducted and data collection methodologies to be used with tables and charts are included in *Appendix F*.

Descriptive Data on Compliance Issues

The following are data from the AREERA compliance issues related to Stakeholder Input and the Program and Merit Review processes.

Stakeholder Input

Actions taken to seek stakeholder input that encourage their participation

At least 88 percent of State Planning Units plan to use targeted invitations to various stakeholder groups and individuals, 75 percent plan to use media to announce public meetings and listening sessions, and at least 67 percent plan to survey traditional stakeholder groups and individuals to encourage participation in the stakeholder input process. 44 percent or less use surveys of the general public, or non-traditional groups and individuals.

The process that was used to identify individuals and groups who are stakeholders and collect input from them

Two questions were asked for this item in the Plan of Work

1. Methods Used to Identify Individuals and Groups who are Stakeholders

State planning units most often plan to use advisory committees (95%) to identify individual and groups to give stakeholder input into their programs. Most also plan to use internal and external focus groups (64% each), open listening sessions (69%), needs assessments (64%), and surveys (65%) to identify individuals and groups to give stakeholder input into their programs.

2. Methods Used to Collect Stakeholder Input

The vast majority of State planning units plan to hold meetings of traditional stakeholder groups (95%), and meetings with traditional stakeholder individuals (87%) as a means to collect stakeholder input. In addition, most State planning units plan to survey traditional stakeholder groups (69%), survey traditional stakeholder individuals (64%), open meetings with the general public (64%), meetings with selected individuals from the general public (59%), and meeting specifically with non-traditional groups (56%). Less than 50% of the State planning units plan to collect stakeholder input by doing surveys of the general public, non-traditional individuals, selected individuals from the general public, and non traditional groups; and by conducting meetings with non-traditional individuals.

How the Input will be Considered

The vast majority of State planning units plan to use their gathered stakeholder input to identify emerging issues (95%), and to set priorities (92%). Most will use the stakeholder input to redirect research programs (78%), redirect extension programs (72%), in forming actions plans (73%), in the budget process (67%), and in the staff hiring process (67%).

See Appendix A for full descriptive tables and charts for the Stakeholder Input Section.

Program and Merit Review Process

In response to Program and Merit Review processes, 71 percent of State planning units plan to use an Internal University Panel to review program merit, and 65 percent plan to use an Expert Peer Review process. It is important to note that all State Plans with a research component use an Expert Peer Review process as required. Less than 50 percent of State Plans use the following processes:

External University Panels – 38% External Non-University Panels – 39% Combined Internal and External University Panels – 33% Combined Internal and External University and External Non-University Panels – 39%

See Appendix B for full descriptive tables and charts for the Program and Merit Review Process.

Summary

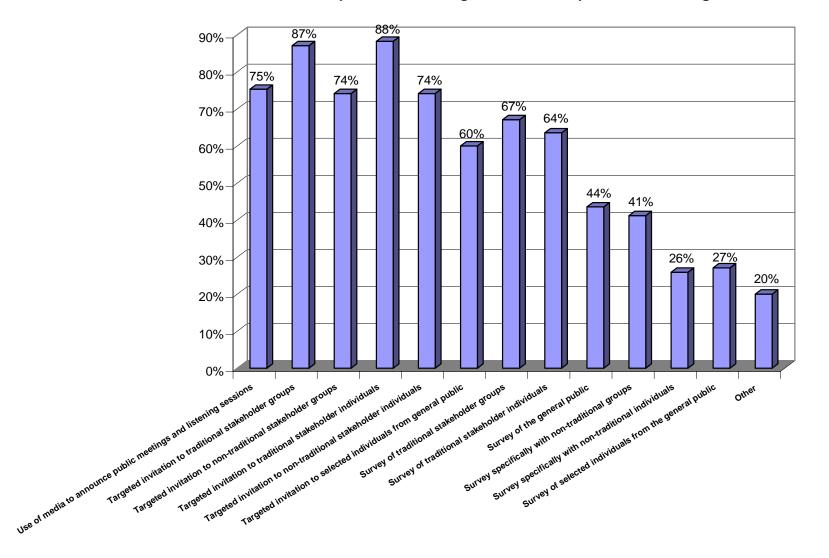
CSREES anticipates that this new Plan of Work will reduce burden on the States. We now have the initial 5-Year Plan of Work from all States. Since this is now a rolling 5-year Plan of Work, States will only be tweaking their plans each year to include the new 5th year of the plan. Thus, next year they will add 2012 to their plans and change only what they need to change in their current plan.

Also, the Annual Report of Accomplishments and Results will be pre-populated with what States included in their Plan of Work. And the Annual Report will contain useful information on outcomes as they relate to Knowledge Areas, funding and FTEs which CSREES has not been able to capture in the previous iterations of the Plan of Work and Annual Report. Thus, once CSREES receives annual reports from the States based on this new Plan of Work, it will provide much needed supporting documentation for Portfolio review, the PART process for OMB, the budget submission, and other external requirements. As part of this documentation, we be able to more efficiently and accurately link the Knowledge Areas to the CSREES and USDA strategic plans, and thus, to our goals and objectives, and to our portfolios.

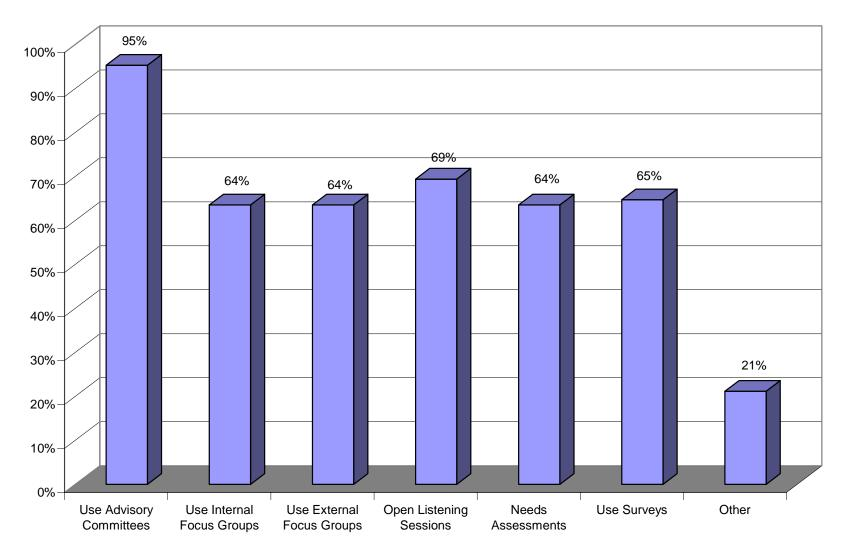
Appendix A – Stakeholder Input Data from the 2007-2011 Plan of Work

Stakeholder Input Question N=85	Response	Yes	% Yes
Actions taken to seek stakeholder input that encourages			
their participation	Use of media to announce public meetings and listening sessions	64	75%
	Targeted invitation to traditional stakeholder groups	74	87%
	Targeted invitation to non-traditional stakeholder groups	63	74%
	Targeted invitation to traditional stakeholder individuals	75	88%
	Targeted invitation to non-traditional stakeholder individuals	63	74%
	Targeted invitation to selected individuals from general public	51	60%
	Survey of traditional stakeholder groups	57	67%
	Survey of traditional stakeholder individuals	54	64%
	Survey of the general public	37	44%
	Survey specifically with non-traditional groups	35	41%
	Survey specifically with non-traditional individuals	22	26%
	Survey of selected individuals from the general public	23	27%
	Other	17	20%
Nethod to identify individuals and groups	Use Advisory Committees	81	95%
	Use Internal Focus Groups	54	64%
	Use External Focus Groups	54	64%
	Open Listening Sessions	59	69%
	Needs Assessments	54	64%
	Use Surveys	55	65%
	Other	18	21%
Methods for collecting Stakeholder Input	Meeting with traditional Stakeholder groups	81	95%
	Survey of traditional Stakeholder groups	59	69%
	Meeting with traditional Stakeholder individuals	74	87%
	Survey of traditional Stakeholder individuals	54	64%
	Meeting with the general public (open meeting advertised to all)	52	61%
	Survey of the general public	30	35%
	Meeting specifically with non-traditional groups	48	56%
	Survey specifically with non-traditional groups	36	42%
	Meeting specifically with non-traditional individuals	40	47%
	Survey specifically with non-traditional individuals	29	34%
	Meeting with invited selected individuals from the general public	50	59%
	Survey of selected individuals from the general public	28	33%
	Other	13	15%

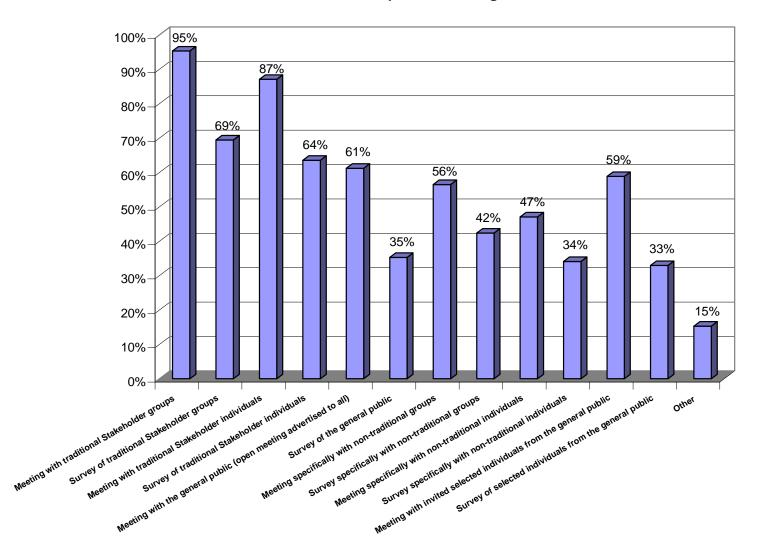
A statement of how the input will be considered	In the Budget Process	57	67%
	To Identify Emerging Issues	81	95%
	Redirect Extension Programs	61	72%
	Redirect Research Programs	66	78%
	In the Staff Hiring Process	57	67%
	In the Action Plans	62	73%
	To Set Priorities	78	92%
	Other	10	12%



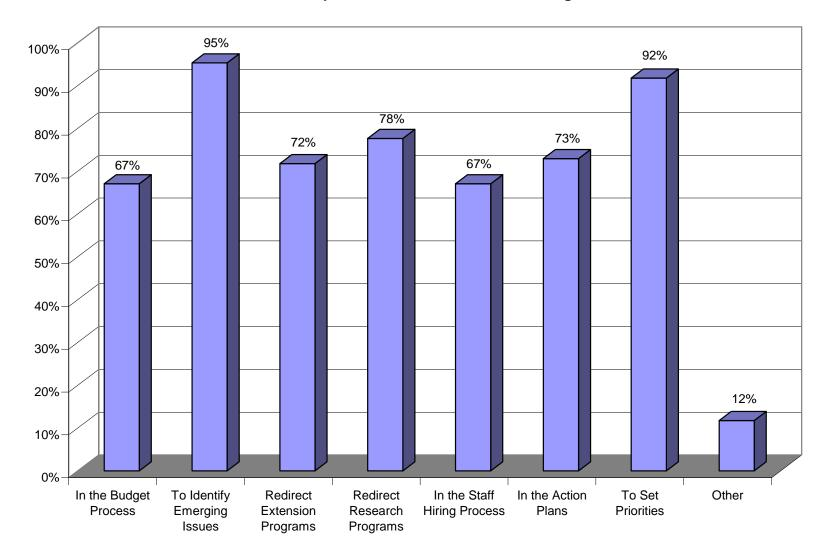
Actions Taken to Seek Stakeholder Input that Encourages Their Participation - Percentage



Methods Used to Identify Individuals and Groups - Percentage



Methods to Collect Stakeholder Input - Percentage

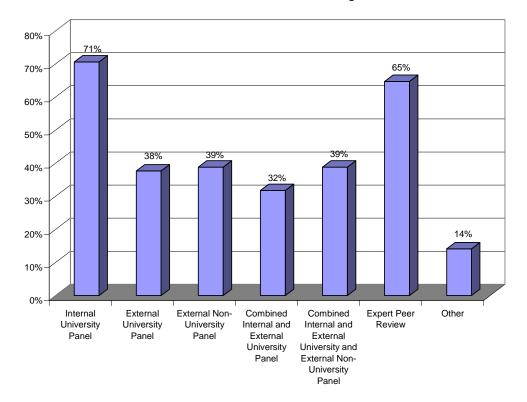


How the Input will be Considered - Percentage

Appendix B – Merit and Peer Review Data from the 2007-2011 Plan of Work

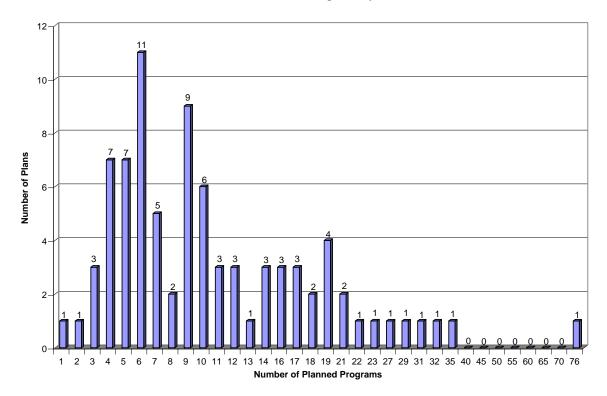
Merit Review Response – N=85	Number	Percentage
Internal University Panel	60	71%
External University Panel	32	38%
External Non-University Panel	33	39%
Combined Internal and External University Panel Combined Internal and External University and External Non-University	27	32%
Panel	33	39%
Expert Peer Review	55	65%
Other	12	14%

Merit Review Processes - Percentage



Appendix C – Planned Programs by State: Data from the 2007-2011 Plan of Work

Number of Planned Programs by Plan



List of Planned Programs by State Plan

Alabama A&M University and Tuskegee University and Auburn University Combined Research
Maintaining agricultural production systems that are highly competitive in the global economy
Assuring the safety, security and abundance of our food supply
Promoting a healthy, well-nourished population
Sustaining greater harmony between agriculture and the environment
Supporting and enhancing economic opportunities and self-empowerment for families and communities
Alabama A&M University and Auburn University Combined Extension
4-H and Youth Development
Human Nutrition, Diet, and Health
Home Grounds, Gardening, and Home Pests
Forestry, Wildlife, and Natural Resources
Food Safety, Preparation, and Preservation
Family and Child Development
Economic and Community Development
Consumer Science and Personal Financial Management
Commercial Horticulture
Animal Sciences and Forages
Agronomic Crops
Tuskegee University Extension
Alabama Entrepreneurial Initiative (AEI): A Strategy for Workforce Development
Assisting Small-Scale Farmers and Landowners to Manage Change in Agriculture
Enhancing Citizens Capacity to Transform Communities

Integrated Natural Resources and Environmental Education	
Promoting Healthy Behavior	
Promoting Healthy Living Environments for Underserved and Hard to Reach Audiences - TU/FF NEWS-Fami	
University of Alaska Combined Research and Extension	
Agriculture and Horticulture	
Invasive Weeds, Noxious Plants and Pest Management	
Geographic Information - AFES	
Youth Development	
Sustainable Individuals, Families, and Communities	
High Latitude Agriculture- AFES	
Natural Resource Stewardship	
Management of Ecosystems- AFES	
High Latitude Soils- AFES	
Natural Resource Use and Allocation- AFES	
American Samoa Community College Combined Research and Extension	
Small Farms	
Ecosystem	
Human Health and Well-being	
Families, Youth and Communities	
University of Arizona Combined Research and Extension	
Environment, Water, Land and Natural Resources	
Plant Sciences	
Animal Sciences	
Marketing Trade and Economics	
Family, Youth, and Community	
Human, Nutrition, Health and Food Safety	
University of Arkansas Combined Research and Extension	
Families, Youth, & Communities	
Agricultural & Food Biosecurity	
Agricultural Systems	
Animals & Animal Products	
Economics & Commerce	
Food, Nutrition & Health	
Natural Resources & Environment	
Pest Management	
Plants & Plant Products	
Technology & Engineering	
University of Arkansas at Pine Bluff Combined Research and Extension	
Horticulture Production	
Human nutrition	
Food Animal Production and Management	
Families, Youth, and Communities	
Improved Management Options to Improve Catfish Production Efficiencies and Lower Costs	
Alternative Crop Production	
Herbs, Spices, and Medicinal Crops	
Small Farm Program	
Extension Livestock Management Program	
Value Added Products	

educe Losses Due to Catfish Diseases
gricultural Policy
reeding and Biotechnology
quaculture Equipment and Information Development Program
nproving Hatchery Production Efficiency
nproving Disease Status for Baitfish Production and Marketing
ontrolling Predators of Larval Fish
nproving Management Techniques for Baitfish
esearch Verification
guaculture Alternatives in Arkansas
890 Family Resource Management
arm Pond and Community Fishing Pond Management
quatic Plant Management in Arkansas Ponds
nproving Largemouth Bass Fishing in the Arkansas River
/ater and Environmental Quality
outh Fishing and Aquaculture Education
ropping Systems
890 Family and Child Development Program
rkansas Ag Adventures - Agricultural Awareness
niversity of California Combined Research and Extension
ustainability and Viability of California Agriculture
alifornia Families, Youth and Community Development
alifornia Pest Management
ustaining California's Natural Resources
olorado State University Combined Research and Extension
-H Youth Development
trong Families, Healthy Homes
utrition and Food Safety
nimal Production Systems
lant Production Systems
atural Resources and Environment
ommunity Resource Development
niversity of Connecticut - Storrs Combined Research and Extension
uman Nutrition and Health
conomics Marketing and Policy
amily Youth and Communities
orestry and Wildlife
and Use
lant Production
lant Protection
/ater and Weather
nimal Production
nimal Protection
onnecticut Agricultural Experiment Station - Research
lant and Integrated Pest Management Systems
ood Safety and Biosecurity
uman and Animal Health

elaware State University and University of Delaware Combined Research and Extension	
NIMAL BIOLOGY, HEALTH, AND PRODUCTION SYSTEMS IOTECHNOLOGY AND BIOTECHNOLOGY-BASED AGRIBUSINESS	
COSYSTEMS AND BIODIVERSITY	
AMILY AND YOUTH DEVELOPMENT	
OOD SCIENCE, TECHNOLOGY, SAFETY, AND NUTRITION	
LANT BIOLOGY AND CROP PRODUCTION SYSTEMS	
URAL DEVELOPMENT AND LAND USE CHANGE OILS AND ENVIRONMENTAL QUALITY	
QUACULTURE	
niversity of the District of Columbia Combined Research and Extension	
nproving Plant Food (Fruit, Vegetable and Whole Grain) Availability and Intake in Older Adults	
inding Diabetes Associated Genes with Fuzzy-Inferenced Decisionmaking	
/ater Environment Studies in Schools Teacher Training Program	
ancer Prevention and Control Strategies for a Healthier DC Community	
uvenile Violent Crime Patterns	
Model of Macrophage Particulate Matter Air Pollution Interactions	
Integrated Pest Management in Urban Gardens	
ustainable Agricultural Techniques for Growing Vegetables	
ffect of Pelletized Maure on Vegetable Production and Vadose	
outh Environmental Life Sciences	
-H and Youth Development	
.C. Reads	
/ater Quality Monitoring and Education	
griculture in the Classroom	
enewable Resources Extention Act (RREA)	
ome Lawn and Gardening	
/ashington Metropolitan Area Transit Authority Advanced Landscape Program	
laster Gardener/Junior Master Gardener	
tegrated Pest Mgmt for the Sustained Reduction of Pest Population in Low Income Urban Households	
esticide Certification and Training	
lutrition on Demand	
arenting	
eachers Understanding Nutrition and Agriculture (TUNA)	
ood Stamp Education Nutrition Program	
besity Research Projects	
ome Maintenance and Repair	
sthma Project	
enter for Cooperatives & C.H. Kirkman, Jr. Resource Library for Cooperatives	
romoting Businesses	
inancial Literacy	
C Food Handler Certification Program Model Project	
C Drinking Water Blind Taste Testing	
niversity of Florida Research and Extension and Florida A&M University Extension Combined	
nhance and Maintain Agricultural and Food Systems	
laintain and Enhance Florida's Environment	
eveloping Responsible and Productive Youth Through 4-H and Other Youth Programs	
reate and Maintain Florida Friendly Landscapes: The Smart Way to Grow	

Assist Individuals and Families to Achieve Economic Well-being and Life Quality
Healthy Communities
Promoting professional development activities designed to enhance organizational efficiency and effe
Natural Resources and Environmentresearch
Plants and Their Systems-research
Animals and their Systems-research
·
Food and Non-Food Products: Development, Processing, Quality, and Deliveryresearch Economics, Markets and Policyresearch
Human Nutrition, Food Safety, and Human Healthresearch
Families, Youth. and Communitiesresearch
Florida A&M University Research
Viticulture and Small Fruit Research
Water Quality Research
Biological Control of Insect Pests
Statewide Goat Research Program
Small Farm, Value-Added Enterprises and Rural Families
Fort Valley State University and University of Georgia Combined Research and Extension
Food Processing, Protection & Safety
Technology Education for Seniors
Biorefinery and Carbon Cycling Program
Chronic Disease Prevention / Healthy Lifestyles
Animal Production and Protection
Consumer Economics and Financial Literacy
Poultry Production and Protection
Aquaculture
Quality Caregiving for Children and Youth
Plant Production and Protection
Youth Life Skill Development
Housing and the Near Environment
Sustainability and Profitability of Agriculture
Agriculture and Food Defence Program / Agrosecurity
Managing Water, Energy, Waste and Air Quality in Agriculture
New Product Development / Genomics and Cultivar Development
Urban Agriculture
Speciality Plants Technology
Meat and Dairy Goat Production and Processing
University of Guam Extension
Community Capacity Building
Tropical Food Processing and Safety
Guam Families, 4-H Youth Development and Communities
Nutrition Education for Guam
Animal Systems - Aquaculture Development
The New Farmer: Agriculture for the Next Generation
Plant Health and Pest Management
Sustainability of Small Scale Swine and Poultry Farms on Guam
Our Environment and Home & Urban Landscapes
University of Guam Research
Sustain, Protect, and Manage Guam's Natural Environment and Resources.

Development and Protection of Guam's Diversified Tranical Plant Systems, and Aguaculture
Development and Protection of Guam's Diversified Tropical Plant Systems, and Aquaculture. University of Hawaii Combined Research and Extension
3. Hawai'i's Livestock and Aquaculture Systems For Sustainability and Competitiveness
1. Sustain, Protect, and Manage Hawai'i's Natural Resources and Environment
2. Hawai'i's Diversified Tropical Crop Systems for Sustainability and Competitiveness
4. Invasive Species Education and Management
5. Youth, Family and Community Development
6. Health and Wellness of Hawai'i's Families and Communities
7. Generate and Improve Hawai'i's Products, Processes and Market
University of Idaho Combined Research and Extension
Beef
Water and Environmental Quality
Small Acreages and Emerging Specialty Crops
Forest Management
Forages
Civil Society
Family Life Education
Sugarbeets
4-H Youth Development
Range Management
Family Economics
Health and Human Nutrition
Community Development
Nutrient and Waste Management
Farm and Ranch Management
Dairy
Food Safety
Cereals
Commercial and Consumer Horticulture
Other Idaho Commercial Crops
Potatoes
University of Illinois Combined Research and Extension
Plant Heath, Systems and Production
Community Resource Planning and Development
Animal Health and Production
Natural Resources and the Environment
Human Nutrition, Diet Adequacy, Health and Wellbeing
Food Product Development, Processing and Safety
Agricultural and Consumer Economics
Animal Genomics
Biofuels
Human Development and Family Wellbeing
4-H Youth Development
Agricultural and Biological Engineering
Purdue University Combined Research and Extension
Youth Development
Economics, Markets, and Policy
Agricultural, Natural Resources, and Biological Engineering

Appendix C – Planned Programs by State: Data from the 2007-2011 Plan of Work

Food and Non-Food Products: Development, Processing, Quality, and Delivery
Family Well-Being
Human Nutrition, Food Safety and Human Health and Well-Being
Natural Resources and Environment
Plants and Their Systems
Animals and Their Systems
Economic and Community Development
Iowa State University Combined Research and Extension
lowa Beef Center
Dairy Team
Iowa Pork Industry Center
Farm and Business Management
Community Resource Planning and Development
Economics, Markets, and Policy
Economic and Social Welfare
Community Services and Institutions
4-H Youth Development
Families, Communities and Civic Engagement
Money for Life
Strengthening Families
Food and Non-Food Products
Food and Nutrition: Choices for Health
Human Nutrition, Food Safety, and Human Health and Well-being
Natural Resources and the Environment and Agricultural and Biosystems Engineering
Commercial and Consumer Horticulture
Corn and Soybean Production and Protection
Plants and their Systems
·
Kansas State University Combined Research and Extension
Healthy Communities: Youth, Adults and Families Safe Food and Human Nutrition
Economic Development through Value-Added Products
Natural Resources and Environmental Management
Competitive Agricultural Systems
Kentucky State University and University of Kentucky Combined Research and Extension
Life Skill Development
Leadership and Volunteerism
Diet, Nutrition and Healthy Lifestyles
Social and Economic Opportunity
Competitive Agriculture
Agricultural and Environmental Quality
Louisiana State University Combined Research and Extension
Animals and Animal Production Systems
Environment and Natural Resources
Forestry and Forest Products
Horticulture
Nutrition and Food
Family Development Youth Development

Crops and Crop Production Systems
Community Development
Southern University and A&M College Combined Research and Extension
I. SUSTAINABLE AGRICULTURAL SYSTEMS
II. URBAN FORESTRY AND NATURAL RESOURCE MANAGEMENT
III. NUTRITION AND HEALTH
IV. FAMILY AND HUMAN DEVELOPMENT
V. YOUTH DEVELOPMENT
VI. ECONOMIC AND COMMUNITY DEVELOPMENT
University of Maine Research
Animal Production and Protection
Plant Production
Plant Protection
Natural Resources
Economics, Marketing, Policy and Community Development
Foods and Nutrition
University of Maine Extension
Aging Lifestyles
Agriculture - Crop Production
Coastal and Marine
Entrepreneurship - Small and Home Based Business
Agriculture - Sustainable Business Management
Community Development: Capacity-building Skills
Environmental Education - Sustainable Living
Family Relations and Transitions
Food Safety
Forestry and Wildlife
Health Literacy, Disease, and Our Health Care System
Healthy Lifestyles
Administrative ; Planning and Supervision
Home Horticulture
Maine Livestock Industry
Pest Management
Sustainable Communities
Youth Development
Watershed Management
University of Maryland and University of Maryland - Eastern Shore Combined Research and Extension
Economic Prosperity of Productive and Sustainable Food and Fiber Systems
Enhancing Environmental Stewardship and Maintaining a Balance Between Agriculture & the Environment
Quality of Life
University of Massachusetts Research
Enhancing the Use of Natural Resources and Restoring Ecosystem Integrity
Management Practices for Sustaining Agriculture in the Northeast
Improving Animal Reproduction and Health
Improving Human Health and Wellbeing through Food Function and Food Safety
Developing Tools for Decision-Making
Center for Agriculture
University of Massachusetts Extension

Appendix C – Planned Programs by State: Data from the 2007-2011 Plan of Work

Ecosystem Management, Protection And Restoration	
Food Production	
Food Safety	
Health Promotion and Disease Prevention	
Land Use Management	
Natural Resource-Based Economic Development	
Water Resource Protection	
Youth Development and Engagement	
Organizational Development (Administrative Plan)	
General Operations and Administration (Administrative Plan)	
Michigan State University Combined Research and Extension	
Human Health, Environment, Family, Youth, Society and Community	
Soil, Water and Natural Resources	
Plant Sciences	
Food Quality, Nutrition, Engineering and Processing	
Economics, Marketing and Policy	
Animal Production and Protection	
College of Micronesia Combined Research and Extension	
Aquaculture	
Small Island Agricultural Systems	
Families, Youths & Communities	
Food, Nutrition & Health	
University of Minnesota Combined Research and Extension	
4-H Programs in Minnesota	
Agricultural Business Management	
Leadership and Civic Engagement	
Community Youth Development	
Family Relations	
Family Resource Management	
Environmental Science Education	
Water Resource Management and Policy	
Natural Resources Management and Utilization	
Housing Technology	
Food Safety Education	
Commodity Crop Production	
Community Economics	
Nutrition Education Program	
Consumer Horticulture	
Commercial Horticulture	
Livestock	
Mississippi State University Combined Research and Extension	
Children, Youth, and Families at Risk	
4-H Community Club Development	
4-H Military Program	
Volunteerism and Community Service for Youth	
Agronomic Crops	
Animal Production	
Animal Protection	

Aquaculture Production
Aquaculture Health
Forestry
Horticulture
Nutrient Management/Water Quality
Poultry
Wildlife and Fisheries
Early Care and Education
Family Resource Management
Human Health
Human Nutrition/Food Safety
Family Leadership Development
Family Life
Integrated Pest Management
Community and Business Analysis
Community Health
Community Leadership Development
Community Tourism Development
Agribusiness/Risk Farm Management
Local Government Education and Training
Alcorn State University Combined Research and Extension
Human Development and Family Well-Being
Youth - At - Risk
Sustainable Animal Production Systems
Sustainable Horticulture Production Systems
Community Resource Planning & Economic Development
Small Family Farm Enterprise Financial Analysis, Management, and Marketing
Forestry Natural Resources and Preservation
Human Nutrition, Health, Wellness and Obesity
Agronomy Production Systems
University of Missouri Research
Plant Biology and Biochemistry
Animal Biology and Production
Natural Resources
Food Systems and Biological Engineering
Agricultural Policy and Rural Development
University of Missouri Extension
Watershed Management and Planning
Forage Production and Management
Home Horticulture and Environment
Individual Wastewater Systems-Implications for a New Rural Generation
Missouri Crop Management Systems
Missouri Master Wildlifer
Missouri Woodland Steward
Pasture Based Dairy Systems
MO-PORK: Increasing Pork Production in Missouri
Plant Protection for the 21st Century
Profit Focused Agriculture

Show-Me-Select Replacement Heifer Program	
Applying Science and Technology	
Building Character	
Choosing Healthy Lifestyles	
Creating Economic Preparedness	
Enhancing Community Viability Through Youth Leadership	
Volunteer Development	
Improving Communications	
Building Environments	
Parenting	
Strengthening Families	
Building Better Childcare for Missouri	
Food Safety	
Personal Financial Management	
Nutrition, Health and Physical Activity	
Facilitating Community Decision Making for Youth and Adults	
Ensuring Safe Communities	
Community Leadership Development for Youth and Adults	
Building Inclusive Communities	
Creating Community Economic Viability	
Aging	
Business Development	
Lincoln University of Missouri Combined Research and Extension	
Animal Science	
Family and Youth Development	
Community and Leadership Development	
Environmental Science	
Human Nutrition	
Plant Science	
Montana State University Research	
Water Quality and Use	
Integrated Pest Management	
Sustainable Agriculture	
Biobased Products and Processing	
Plant Breeding, Genetics and Genomics	
Animal Health	
Agronomic and Forage Crops	
Montana State University Extension	
Nutrition, Food Safety and Healthy Lifestyles	
Youth Development	
Ag Sustainability and Profitability	
Family Issues, Resources and Environments	
Community and Economic Development	
Natural Resources and Environment	
University of Nebraska Combined Research and Extension	
Sustainable and Economically Viable Food and Biomass Systems	
A quality Environment and Effective Natural Resource Management	
Viable Communities and Appropriate Quality of Life for Individuals and Families	

University of Nevada Extension	
Community Development	
Health & Nutrition (Healthy Lifestyle & Food Choices)	
Agriculture & Natural Resources	
Human & Family Development	
University of Nevada Research	
Agricultural Production in a Semi-Arid Environment	
Natural Resource Management and Environmental Sciences in the Great Basin and Sierran Ecosystems	
Economic Development with Emphasis in Rural Areas	
Nutrition and Health	
University of New Hampshire Research	
Agricultural & Food Biosecurity	
Agricultural Systems	
Animals & Animal Products	
Biotechnology & Genomics	
Economics & Commerce	
Food, Nutrition & Health	
Natural Resources & Environment	
Pest Management	
Plants & Plant Products	
University of New Hampshire Extension	
Forestry and Wildlife	
Agricultural Resources	
4-H Youth Development	
Civic Participation and Leadership	
Strengthening New Hampshire Communities	
Excellence in Extension Teaching	
Family and Consumer Resources	
Land and Water Conservation	
Extension Disaster Education Network	
Program Development and Evaluation	
Natural Resource Business Institute	
Sea Grant and Water Resources	
Rutgers Combined Research and Extension	
Water Quality & Quantity	
Youth/Adult Obesity	
Indoor Air Quality	
4-H Youth Development	
Agricultural Viability	
Sustainability of NJ Equine Industry and Its Impact on Agriculture and Open Space	
Home, Garden and Environment	
Integrated Pest Management	
Aquaculture	
New Mexico State University Combined Research and Extension	
Animal Production	
Food Safety and Technology	
Plant and Animal Protection	
Plant Production	

4-H and Youth Development
Agricultural Markets, Trade, and Economic/Business Development
Health and Wellbeing
Sustainable Management of Natural Resources
NY State Agricultural Experiment Station Research and Cornell University Research and Extension Combined
1.1 Agricultural and Horticultural Business Vitality
1.3 Viable and Sustainable Production Practices Plant
1.4 Renewable/Alternative Energy and Conservation
1.5 The Agriculture/Community Interface
2.1 Connecting People to the Land and Their Environment
2.2 Strengthening Community Economic Development
3.1 Nutrition, Food Safety and Health
3.2 Parenting and Dependent Care
3.3 Family Financial Security and Management of Housing Resources
4.1 Natural Resource Management
5.1 Youth in Action
5.2 Positive Youth Development/Life Skill Development
5.3 Science and Technology Literacy
4.2 Water Resources Management
4.3 Waste Management and Prevention
1.2 Viable and Sustainable Production Processes Animal
North Carolina A&T State University Extension and North Carolina State University Research and Extension Combined
Plant Production Systems and Health
Economic Systems
Natural Resources and Environment
Animals and Their Systems, Production and Health
Agricultural, Natural Resource, and Biological Engineering
Food Production Systems: Development, Processing, Quality, and Safety
Human Nutrition and Health
Famlies and Communities
Youth Development
North Carolina A&T State University Research
Human and Community Development
Biotechnology and Biodiversity
Soil and Water Quality
Agromedicine, Nutrition and Food Safety
Small Scale Agriculture
International Trade and Development
North Dakota State University Combined Research and Extension
Economics of Crop Production
Energy in Crop Agriculture
Plant Breeding
Weed Science
Soil Science
Biofuels
Insect Management
Center for Nutrition and Pregnancy
Nutrition of Grazing Livestock

Food Safety
Healthy Patterns of Eating & Physical Activity
Livestock Waste Management
Citizenship and Leadership Development
Developing Leadership Systems
Financial Security for All
Noxious and Invasive Weed Management
Fusarium head blight of wheat
Family Meals
Northern Marianas College Combined Research and Extension
Livestock Improvement Program
Plant Protection Program (Invasive Species)
Crop Improvement Program
Soil and Water Quality Program
Expanded Food and Nutrition Education Program (EFNEP)
CNMI Families, Youth and Communities Enrichment Program
Diet, Physical Activity, and Health
Ohio State University Combined Research and Extension
Soil, Water and Air Systems-OARDC Led
Natural Resources and Environmental Systems-OARDC Led
Plant Systems-OARDC Led
Animal Systems-OARDC Led
Food, Agricultural, and Biological Engineering Systems-OARDC Led
Food Systems-OARDC Led
Bio-based Non-Food Value Chains-OARDC Led
Human Health and Safety-OARDC Led
Agricultural, Environmental, and Development Economics-OARDC Led
Human and Community Resource Development-OARDC Led
Building Human Capital (Extension)
Nutrition Education and Behavior (Extension)
Financial Security (Extension)
Financial Stability (Extension)
Volunteer Education & Training (Extension)
Ohio 4-H Teen Leadership (Extension)
Community Development Leadership Development (Extension)
Downtown Revitalization (Extension)
Business & Economic Development (Extension)
Building Sustainable Communities (Extension)
Advancing Community Tourism (Extension)
Direct Marketing Program (Extension)
Land Use (Extension)
Preparing Communities for the Knowledge Economy (Extension)
Community Based Watershed Program (Extension)
Youth Food Producing Animal Quality Assurance (Extension)
Pesticide Education Program (Extension)
Greenhouse and Floriculture Systems and Marketing (Extension)
Agronomic Crop Management and Certified Crop Advisor (Extension)
Managed Forage and Grazing (Extension)

Conservation Tillage (Extension)	
Sustainable Agriculture (Extension)	
Ohio Dairy Health Management Certificate Program (Extension)	
Livestock Environmental Assurance and Mortality Management (Extension)	
Management & Sustainability of Forest Resources (Extension)	
Oklahoma State University Combined Research and Extension	
Animal Enterprises	
Crop Enterprises	
Plant Biological Technologies	
Commercial and Consumer Horticulture	
Ecosystem and Environmental Quality and Management	
Food Processing, Product Storage, and Food and Product Safety	
Family Resiliency and Economic Well-Being and Human Nutrition and Health	
4-H Youth Development	
Turfgrass Development and Management	
Community Resource and Economic Development	
Integrated Pest Management	
Agricultural Biosecurity	
Structure and Function of Macromolecules	
Farm and Agribusiness Management	
Sensor-Based Technologies for Agricultural and Biological Systems	
Bio-Based Products Development	
Langston University Combined Research and Extension	
Enhanced Goat Production in the South-Central United States	
Community Resource Development	
School Enrichment	
Teen Pregnancy Prevention	
Drug and Alcohol Prevention	
4-H Clubs	
Extended Education	
Family and Consumer Sciences	
Food and Nutrition	
Biotechnology	
Water Gardens (Aquaculture)	
Alternative Species (Aquaculture)	
Feeder Design (Aquaculture)	
Phytoplankton (Aquaculture)	
Fishery Management (Aquaculture)	
Sustainable Internal Parasite Control for Small Ruminants	
Goat Internet Website	
Development of New Dairy Goat Products	
Demonstration Clinic: Artificial Insemination for Goats	
Fish Marketing (Aquaculture)	
Meat Buck Performance Test	
Goat Dairy Herd Improvement (DHI) Laboratory	
Small Farms Systems	
Oregon State University Research	
Economics of Land and Water Use on Private and Public Lands	
בטרוטוווטא טו במווע מווע זיימובו טאב טו ד וזימוב מווע רעטווע במוועא	

Integrated Production Systems
Integrated Production Systems Horticultural Management Systems
Basic Plant Biology & Related Topics for Horticulture
Animal Health and Disease
Improving Agribusiness & Food Marketing Decisions in the Pacific NorthWest
Comparative Advantage of U.S. and Oregon Agricultural and Food Industries
Microbiology and a Healthy World
Consumers, Food Marketing, and Business Strategies
Animal and Human Health and Well Being through Nutrition
Reproductive Performance of Animals
Sustainable Animal Production Systems
Alternative Energy Systems and Bioproducts
Managing Marine Resources for Sustainable Systems
Conservation and Restoration of Aquatic, Marine and Terrestrial Ecosystems
Plant and Soil Management in Agricultural Systems
Field Crop Pest Management and Biology
Plant Breeding, Genetics, Biotechnology and Crop Quality
Soil, Water, and Environmental Systems
Dryland Cropping Systems
Soil and Water Resource Conservation, Management and Engineering
Biological Control of Pests Affecting Plants
Plant Genome, Genetics, and Genetic Mechanisms
Pathogens and Nematodes Affecting Plants (Molecular and Field Programs)
Agricultural and Emerging Chemicals: Fate, Effect & Exposure
Environmental Chemicals as Transcriptional Modulators: Understanding Health Effects as a Function of
Rangeland Ecology and Management
Social Change in the Marketplace: Producers, Retailers and Consumers
Families, Youth, and Communities
Human Nutrition, Food Safety, and Human Health and Well Being
New and Improved Food Processing Systems to Ensure a Safe, Wholesome and High-Value Food Supply
Oregon State University Extension
Forestry: Enhancing the Competitiveness of Oregon's Forest Enterprises
Forestry: Public Engagement for Planning Oregon's Future
Forestry: Sustaining Natural Resources
4-H Adult and Youth Leadership Development
4-H Environmental Stewardship
4-H Nutrition and Health
4-H Science, Technology, and Engineering
Ag: Small Farms and "Natural" and Organic Production Systems
4-H Workforce Preparation
4-H Outreach to New and Underserved Audiences
4-H Afterschool
Ag: Dryland Cropping Systems
Ag: Livestock Based Production Systems
Ag: High Rainfall and Irrigated Cropping Systems
Healthy People, Healthy Communities
Healthy Aging
Financial Literacy

Sea Grant: Water Protection and Management	
Pennsylvania State University Combined Research and Extension	
Agricultural and Food Biosecurity	
Agricultural Systems	
Families, Youth, and Communities	
Natural Resources and Environment	
Pest Management	
University of Puerto Rico Research	
Milk and Meat Production Systems Resources	
Integrated Management of New and Emerging Pests	
Plant genetic resources, breeding and production systems	
Natural Resources and Environment	
Agricultural Economics, Marketing, Value Added and Community Development	
University of Puerto Rico Extension	
Human Health and Well-Being	
Consumer Education and Individual and Family Resources Management	
Food Safety Program	
Strengthening Youth Life Skills, Leadership and Their Community	
Crop Production	
Engineering and Biosystems	
Families and Children	
Empowering and Self-management Communities	
Plant Protection	
Soil, Water, and Air	
Healthy: No matter what my size or income	
Management of Rangeland and Forestry Resources	
Animal Protection	
Community Resources Development	
Economics, Marketing and Policy	
Animal Production	
University of Rhode Island Combined Research and Extension	
Improving the Quality of Life for Rural Rhode Islanders	
Food Safety	
Nutrition, Health and Obesity Prevention	
Food Insecurity and Nutrition in Vulnerable Populations	
Children, 4-H and Families	
Sustainable Communities	
Vector Borne Diseases and Human Health	
Aquaculture Biotechnology	
Water Quality	
Forestry and Wildlife	
Community Gardening and Outreach	
Health and Well-being of Livestock	
Horticulture and the Reduction of Pests and Disease Outbreaks in Plants	
Natural and Environmental Resource Economics, Markets and Policy	
Clemson University and South Carolina State University Combined Research and Extension	
Sustainable Animal Production Systems	
Sustainable Agriculture Production for Horticultural Crops	

Sustainable Agronomic Crop Systems
Water Quality and Water Quantity
Biotechnology
Food Safety and Nutrition
Community, Leadership, and Economic Development
Integrated Pest Management
4-H Youth Development and Families
Environmental Conservation for Wildlife
Sustainable Forest Management
South Dakota State University Combined Research and Extension
Natural Resources and Environment
Plants and Their Systems
Animals and Their Systems
Agricultural, Natural Resource and Biological Engineering
Food and Non-food Products, Development, Processing, Quality and Delivery
Economics and Market Policy
Human Nutrition, Food Safety, and Human Health and Well-Being
Families, Youth and Communities
University of Tennessee Research and Extension and Tennessee State University Extension Combined
Agronomic Crop Systems
Biomass Utilization
4-H Positive Youth Development
Human Development
Animal Systems
Food Safety, Quality, and Nutrition
Family Economics
Forestry, Wildlife, and Fishery Systems
Economic Infrastructure and Commerce
Health and Safety
Horticultural Systems
Environmental and Water Quality Impacts
Tennessee State University Research
Development of treatments to manage quarantine insects in field nursery production
Developing a recombinant antibody-based biosensor for rapid detection of salmonella in foods
Controlling imported fire ants in the nursery industry using behavior modifying chemicals
Management strategies to improve meat goat and guinea fowl production
Evaluation of pathogen infectivity in stressed plants.
Evaluation of poinsettias and seasonal alternative crops for production in Tennessee
Assessment of nutrients in the Collins River basin
Molecular approaches for the study of leaf surface microorganisms in ornamental crops
Analyzing the green industry and related sub-sectors in Tennessee: challenges and prospects
Reducing the costs of food borne illnesses to small producers, selected food handlers and consumers
Biopesticides to control diseases and insects and improve water quality from container nursery stock
Evaluation of agricultural production on water resources and determination of mitigation strategies
Reducing risk of food borne illness by characterizing food pathogens and risky consumer practices
Pathology research to benefit the Tennessee nursery industry
Evaluating strategies to promote the goat meat industry in Tennessee
Nutritional and management strategies to improve growth and production performance of guinea fowl

Appendix C – Planned Programs by State: Data from the 2007-2011 Plan of Work

Natural Resource Systems and the Environment
Production, Marketing, Trade, and International Economics
Individuals, Families, and Communities
University of Vermont Combined Research and Extension
Personal and intellectual development of youth
Community Development
Agriculture and Environmental Sustainability
Virginia Polytechnic Inst. & State University and Virginia State University Combined Research and Extension
Agricultural and Food Biosecurity
Agricultural Systems
Food, Nutrition, and Health
Animals and Animal Products
Biotechnology and Genomics
Natural Resources and Environment
Economics and Commerce
Families, Youth, and Communities
Plants and Plant Products
Pest Management
University of the Virgin Islands Research
Animal Science - Small Ruminants
Animal Science - Dairy Cattle
Animal Science - Beef Cattle
Plant Biotechnology
Plant Germplasm Conservation and Enhancement
Agronomy - Tropical hay production
Horticulture
Irrigation
Aquaculture - Biofloc systems
Aquaculture – Aquaponic Systems
Whole Farm Systems Research
University of the Virgin Islands Extension
Beef, Dairy and Small Livestock
Sustainable Agriculture
Natural Resources and Environmental Management
Urban Forestry
Urban Gardening
Water Quality
Computer Training and Technology Program
4-H Volunteer Development and Management Program
A Healthy, Well-Nourished Population
Basic Food Safety Education – EFNEP and EFNEP Youth
Marketable Skills for Limited Resource Families, Youth and Communities
4-H Summer Program
4-H/Youth Development
Eastern Caribbean Extension Outreach and Interchange
Washington State University Research
Program in Food Science and Human Nutrition

Program in Animal Science The IMPACT Center Vestern Regional Plant Introduction Station (W-006) Program in Plant Pathology Program in Sciences Program in Statistics Program in Community and Rural Sociology Program in Agricultural Animal Health Program in Fruit and Vegetable Development, Production and Management Program in Environmental Horticulture Program in Natural Resource Sciences Vood Materials Engineering Laboratory Program in Biological Systems Engineering nstitute of Biological Chemistry Program in Crop Genetics and Breeding Program in Sustainable Crop and Soil Management
Vestern Regional Plant Introduction Station (W-006) Program in Plant Pathology Program in Economic Sciences Program in Statistics Program in Community and Rural Sociology Program in Community and Rural Sociology Program in Agricultural Animal Health Program in Fruit and Vegetable Development, Production and Management Program in the Post Harvest Quality of Fruits and Vegetables Program in Environmental Horticulture Program in Entomology Program in Natural Resource Sciences Vood Materials Engineering Laboratory Program in Biological Systems Engineering Institute of Biological Chemistry Program in Crop Genetics and Breeding
Program in Plant Pathology Program in Economic Sciences Program in Statistics Program in Community and Rural Sociology Program in Community and Rural Sociology Program in Agricultural Animal Health Program in Fruit and Vegetable Development, Production and Management Program in the Post Harvest Quality of Fruits and Vegetables Program in Environmental Horticulture Program in Entomology Program in Natural Resource Sciences Vood Materials Engineering Laboratory Program in Biological Systems Engineering nstitute of Biological Chemistry Program in Crop Genetics and Breeding
Program in Economic Sciences Program in Statistics Program in Community and Rural Sociology Program in Community and Rural Sociology Program in Agricultural Animal Health Program in Fruit and Vegetable Development, Production and Management Program in the Post Harvest Quality of Fruits and Vegetables Program in Environmental Horticulture Program in Entomology Program in Natural Resource Sciences Vood Materials Engineering Laboratory Program in Biological Systems Engineering Institute of Biological Chemistry Program in Crop Genetics and Breeding
Program in Statistics Program in Community and Rural Sociology Program in Agricultural Animal Health Program in Fruit and Vegetable Development, Production and Management Program in the Post Harvest Quality of Fruits and Vegetables Program in Environmental Horticulture Program in Entomology Program in Natural Resource Sciences Vood Materials Engineering Laboratory Program in Biological Systems Engineering Institute of Biological Chemistry Program in Crop Genetics and Breeding
Program in Community and Rural Sociology Program in Agricultural Animal Health Program in Fruit and Vegetable Development, Production and Management Program in the Post Harvest Quality of Fruits and Vegetables Program in Environmental Horticulture Program in Entomology Program in Natural Resource Sciences Vood Materials Engineering Laboratory Program in Biological Systems Engineering Institute of Biological Chemistry Program in Crop Genetics and Breeding
Program in Agricultural Animal Health Program in Fruit and Vegetable Development, Production and Management Program in the Post Harvest Quality of Fruits and Vegetables Program in Environmental Horticulture Program in Entomology Program in Natural Resource Sciences Vood Materials Engineering Laboratory Program in Biological Systems Engineering Institute of Biological Chemistry Program in Crop Genetics and Breeding
Program in Fruit and Vegetable Development, Production and Management Program in the Post Harvest Quality of Fruits and Vegetables Program in Environmental Horticulture Program in Entomology Program in Natural Resource Sciences Vood Materials Engineering Laboratory Program in Biological Systems Engineering Institute of Biological Chemistry Program in Crop Genetics and Breeding
Program in the Post Harvest Quality of Fruits and Vegetables Program in Environmental Horticulture Program in Entomology Program in Natural Resource Sciences Vood Materials Engineering Laboratory Program in Biological Systems Engineering Institute of Biological Chemistry Program in Crop Genetics and Breeding
Program in Environmental Horticulture Program in Entomology Program in Natural Resource Sciences Vood Materials Engineering Laboratory Program in Biological Systems Engineering Institute of Biological Chemistry Program in Crop Genetics and Breeding
Program in Entomology Program in Natural Resource Sciences Vood Materials Engineering Laboratory Program in Biological Systems Engineering Institute of Biological Chemistry Program in Crop Genetics and Breeding
Program in Natural Resource Sciences Vood Materials Engineering Laboratory Program in Biological Systems Engineering Institute of Biological Chemistry Program in Crop Genetics and Breeding
Vood Materials Engineering Laboratory Program in Biological Systems Engineering Institute of Biological Chemistry Program in Crop Genetics and Breeding
Program in Biological Systems Engineering Institute of Biological Chemistry Program in Crop Genetics and Breeding
nstitute of Biological Chemistry Program in Crop Genetics and Breeding
Program in Crop Genetics and Breeding
Program in Sustainable Crop and Soil Managment
Vashington State University Extension
Inhancing Economic Opportunities for Agricultural Producers while Protecting Washington's Resources
Building the Capacity of Washington Communities to Create a Desired Future
mproving the Health and Wellness Status of Washington Residents
Iiminating Barriers to Social, Economic and Educational Success Among Youth and Families
Inhancing Stewardship of Natural Resources and the Environment
Vest Virginia University Extension
Pesticide Safety Education
Adult Volunteer Leadership Development
Iid-Atlantic Information Network for Pesticides
Forest Stewardship
Aaster Naturalist
Dining with Diabetes
Bridging the Gap with Education: Diabetes Symposium
Food Safety
Iorticulture Marketing
Commercial Horticulture Production
Germ City: Clean Hands Healthy People
Government, Planning, and Public Policy
Grassland Management
Community Leadership Development
Ditizenship
-H Community Clubs
-H School-based Clubs
-H Charting Program
łomeowner Horticulture
Aaster Gardener
-H Special Interest Groups
I-H Healthy Lifestyles Program
Experiential Education

WV State Annual Fire School	I
Aircraft Crash Rescue Firefighting Program	
Forestry Logging and Milling	
Global Education Task Force/Team	
Advanced Fire Officer Training	
Independent Retail Assessment (IRAP)	
First Impressions	
4-H Youth Leadership	
Fairs & Festivals Program	
A New You: Health for Every Body	
Downtown Revitalization	
Business Retention and Expansion	
Active for Life	
Youth Agriculture	
Nutrient Management	
Community Development Institute East	
Integrated Pest Management	
Animals and Handwashing	
Feeder Cattle Marketing	
Beef Quality Assurance	
Aquaculture	
Energy Express	
Career Preparation	
Post Secondary Opportunity	
Earned Income Tax Credit (EITC) Project	
Family Nutrition Program	
WVUES AmeriCorps*VISTA (A*V) Project	
4-H Afterschool Program	
4-H Cloverbud Program	
4-H Community ATV Program	
4-H Science, Technology and Engineering Programs	
Value-Added Marketing	
Heritage, Culture and Tourism	
Biosecurity	
Sustainable Agriculture	
Reaching the Underserved	
Small Ruminants	
Plant Diagnostics	
Farm Management	
Family Times Newsletter	
Community Educational Outreach Service	
Family Storyteller	
Childcare Education	
Senior Moments	
Relatives as Parents	
Reading Partners	
Safety and Health Extension	
Fairs and Festivals at Jackson's Mill	

Appendix C – Planned Programs by State: Data from the 2007-2011 Plan of Work

Institute for Labor Studies and Research Programs
Family Finance
Healthy Families Healthy Children
4-H Camping Program
Livestock Improvement
West Virginia State University Research
Natural Resource Management
Aquaculture
Environmental Microbiology
Plant Genomics
Agricultural Biotechnology
Alternative Agriculture
West Virginia State University Extension
Expansion of Residential Horticulture Activities in West Virginia
Youth Agriculture
Alternative Agriculture
The Hip-Hop Boot Camp
Health Sciences and Technology Academy Forensics Summer Institute (HSTA)
Summer Extension and Research Apprenticeship Program (SERAP)
Production Agriculture
Business Retention and Expansion
Bee a Reader, Bee a Leader After School Literacy Program
Beats, Rhymes, and Life
Community Revitalization
Bake ~n~ Shake Summer Camp
Expanded Food and Nutrition Education Program (EFNEP)
Can You Repeat That, Please?
Technology and Literacy
Workforce Education and Individual Resource Development
Successful Futures for Adults, Families, and Youth
Parenting Development
Positive Behaviors For Teens
Violence Prevention and Intervention
Dining With Diabetes
Summer Food Service Program
West Virginia University Research
Fundamental Plant and Animal Systems
Production Agriculture
Production Forestry - Timber Management and Wood Utilization
Environmental Quality and Stewardship
Economic Development and Quality of Life in Rural Communities
Human Nutrition and Health with an Adequate, Safe, and High Quality Food Supply
Wildlife Management
University of Wisconsin Research
Overall Program
University of Wisconsin Extension
Dairy
Nutrient Management

Community and Economic Development Preparedness
Downtown Vitality and Placemaking
Organizational Development
Youth Voices in Community Action and Governance
Building 4-H After School Programs
Family Caregiving
Family Financial Education
University of Wyoming Combined Research and Extension
(PSAS)-Crop Systems - Profitable and Sustainable Agriculture Systems
(PSAS) Forage Based Livestock Systems - Profitable and Sustainable Agriculture
(CDE) Family Resource Management
(NFS) Cent\$ible Nutrition Program (EFNEP)
(CDE) Leadership Development
(NFS) Food Safety
(CDE) Entrepreneurship
(PSAS) Urban Horticulture and Master Gardeners
(4-H) Volunteer Management
(4-H) Traditional 4-H
(4-H) Non-Traditional 4-H
(SMRR) Natural Resource Conservation and Management
(NFS) Type 2 Diabetes - Healthy Choices & Lifestyle Promotion
(SMRR) 4-H/Youth Natural Resource Education
(NFS) Primary Prevention: Promote Healthier Food Choices and Lifestyles
(PSAS and SMRR) Wyoming Small Acreages
(SMRR) Natural Resource Education for Agricultural Producer and Agency Personnel

Level of FTE by Knowledge Area Code

Lode KA Text Kes. Ext. Totals Percendages 101 Appraisal of Soil Resources 60.79 37.72 0.84 0.27 99.6 0.59% 102 Soil, Plant, Water, Nutrient Relationships 241.53 241.53 12.51 16.11 511.7 3.02% 103 Management of Saline and Sodic Soils and Salinity 4.32 6.46 1.56 0.10 12.4 0.07% 104 Protect Soil from Harmful Effects of Natural Elements 10.77 2.495 1.73 0.66 38.1 0.23% 112 Watershed Protection and Management 132.82 189.51 13.51 1.98 337.8 2.00% 12 Management and Sustainability of Forest and Range Fires 8.91 7.29 0.00 0.00 16.2 0.10% 12 Management and Sustainability of Forest Resources 131.06 10.895 4.68 6.64 251.3 1.49% 12 Urban Agreent and Sustainability of Forest Resources 131.06 10.895 4.68 6.64 251.3	KA		1862	1862	1890	1890	T - (-) -	D
102 Soir, Plant, Water, Nutrient Relationships 241.53 241.58 12.51 16.11 511.77 3.02% 103 Management of Saline and Solis and Salinity 4.32 6.46 1.56 0.10 12.4 0.07% 104 Protect Soil from Harmful Effects of Natural Elements 10.77 24.95 1.73 0.66 3.81 0.23% 111 Conservation and Efficient Use of Water 75.60 111.03 6.16 4.45 197.2 1.17% 112 Watershed Protection and Management 132.82 189.51 1.51 198.06 16.00 0.60 16.2 0.07% 123 Management and Cuntrol of Forest and Range Fires 8.91 7.29 0.00 0.00 16.2 0.10% 124 Urban Forestry 25.20 22.13 2.09 2.03 51.5 0.30% 123 Management and Climate 25.16 2.77.3 2.06 0.88 55.8 0.33% 133 Pollution Prevention and Mitigation 19.14 107.81 11.30 2.18 24.04 1.42% 135 Aquatic and Terrest	Code	KA Text	Res.	Ext.	Res.	Ext.	Totals	Percentages
103 Management of Saline and Sodic Soils and Salinity 4.32 6.46 1.56 0.10 12.4 0.07% 104 Protect Soil from Harmful Effects of Natural Elements 10.77 24.95 1.73 0.66 38.1 0.23% 111 Conservation and Efficient Use of Water 75.60 111.03 6.16 4.45 197.2 1.17% 112 Watershed Protection and Management 132.82 189.51 1.51 1.98 337.8 2.00% 122 Management and Control of Forest and Range Fires 8.91 7.29 0.00 0.00 16.2 0.10% 123 Management and Control of Forest Resources 131.06 108.95 4.68 6.64 251.3 1.49% 124 Urban Forestry 23.33 11.65 1.61 1.41 38.0 0.22% 131 Alternative Uses of Land 45.79 66.31 2.85 3.31 118.3 0.70% 132 Weather and Climate 25.16 27.73 2.06 0.88 55.8 0.33% 133 Pollution Prevention and Mitigation 119.14 10		••						
104 Protect Soil from Harmful Effects of Natural Elements 10.77 24.95 1.73 0.66 38.1 0.23% 111 Conservation and Efficient Use of Water 75.60 111.03 6.16 4.45 197.2 1.17% 112 Watershed Protection and Management 132.82 189.51 13.51 1.98 337.8 2.00% 121 Management of Range Resources 63.68 60.66 1.80 0.80 126.9 0.75% 122 Management and Control of Forest and Range Fires 8.91 7.29 0.00 0.00 16.2 0.10% 124 Urban Forestry 25.02 22.13 2.09 2.03 51.5 0.30% 125 Agroforestry 23.33 11.65 1.61 1.41 38.0 0.22% 131 Alternative Uses of Land 45.79 66.31 2.85 3.31 118.3 0.70% 132 Weather and Climate 25.16 2.7.73 2.06 0.88 55.8 0.33% 133 Pollution Prevention and Mitigation 119.14 107.81 11.30 2.18 <td></td> <td></td> <td></td> <td></td> <td></td> <td></td> <td></td> <td></td>								
111 Conservation and Efficient Use of Water 75.60 111.03 6.16 4.45 197.2 1.17% 112 Watershed Protection and Management 132.82 189.51 13.51 1.98 337.8 2.00% 121 Management of Range Resources 63.68 60.60 1.80 0.80 16.2 0.10% 122 Management and Sustainability of Forest Resources 131.06 108.95 4.68 6.64 251.3 1.49% 124 Urban Forestry 23.33 11.65 1.61 1.41 38.0 0.22% 133 Alternative Uses of Land 45.79 66.31 2.85 3.31 118.3 0.70% 133 Veather and Climate 25.16 2.77.3 2.06 0.88 55.8 0.33% 133 Pollution Prevention and Mitigation 119.14 107.81 11.30 2.18 240.4 1.42% 144 Outdoor Recreation 9.87 15.55 1.86 1.58 28.9 0.17% 134 Guptaor Prevention and Management 11.09 2.44.0 0.78 0.90		· · · · ·						
112 Watershed Protection and Management 132.82 189.51 13.51 1.98 337.8 2.00% 121 Management of Range Resources 63.68 60.66 1.80 0.80 126.9 0.75% 122 Management and Control of Forest and Range Fires 8.91 7.29 0.00 0.00 162.2 0.10% 123 Management and Sustainability of Forest Resources 131.06 108.95 4.68 6.64 251.3 1.49% 124 Urban Forestry 25.20 22.13 2.09 2.03 51.5 0.30% 125 Agroforestry 23.33 11.65 1.61 1.41 38.0 0.22% 131 Alternative Uses of Land 45.79 66.31 2.85 3.31 118.3 0.70% 132 Weather and Climate 25.16 27.73 2.06 0.88 55.8 0.33% 133 Pollution Prevention and Mitigation 119.14 107.81 11.30 2.18 240.4 1.42% 134 Outdoor Recreatina 101.09 80.39 2.79 1.41 185.7 <td></td> <td></td> <td></td> <td></td> <td></td> <td></td> <td></td> <td></td>								
121Management of Range Resources63.6860.661.800.80126.90.75%122Management and Control of Forest and Range Fires8.917.290.000.0016.20.10%123Management and Sustainability of Forest Resources131.06108.954.686.64251.31.49%124Urban Forestry23.3311.651.611.4138.00.22%125Agroforestry23.3311.651.611.4138.00.22%131Alternative Uses of Land45.7966.312.853.31118.30.70%132Weather and Climate25.1627.732.060.8855.80.33%133Pollution Prevention and Mitigation119.14107.8111.302.18240.41.42%134Outdoor Recreation9.8715.551.861.5828.90.17%135Aquatic and Terrestrial Wildlife101.0980.392.791.41185.71.10%136Conservation of Biological Diversity14.6430.611.330.9847.60.28%141Air Resource Protection and Management11.0924.400.780.9037.20.22%127Plant Genetic Resources147.2362.9714.821.3720.42.34%208Plant Genetic Resources147.2362.9714.821.3720.42.34%209Plant Genetic Resources147.2362.97								
122 Management and Control of Forest and Range Fires 8.91 7.29 0.00 0.00 16.2 0.10% 123 Management and Sustainability of Forest Resources 131.06 108.85 4.68 6.64 251.3 1.49% 124 Uthan Forestry 23.33 11.65 1.61 1.41 38.0 0.22% 131 Alternative Uses of Land 45.79 66.31 2.85 3.31 118.3 0.70% 132 Weather and Climate 25.16 27.73 2.06 0.88 55.8 0.33% 133 Pollution Prevention and Mitigation 119.14 107.81 11.30 2.18 240.4 1.42% 134 Outdoor Recreation 9.87 15.55 1.86 1.58 28.9 0.17% 135 Aquatic and Terrestrial Wildlife 101.09 80.39 2.79 1.41 185.7 1.10% 141 Air Resource Protection and Management 11.09 24.40 0.78 0.90 37.2 0.22% 141 Air Resources 245.92 131.78 12.21 5.47 355.4		-						
123Management and Sustainability of Forest Resources131.06108.954.686.64251.31.49%124Urban Forestry25.2022.132.092.0351.50.30%125Agroforestry23.3311.651.611.41138.00.22%131Alternative Uses of Land45.7966.312.853.31118.30.70%132Weather and Climate25.1627.732.060.8855.80.33%133Pollution Prevention and Mitigation119.14107.8111.302.18240.41.42%134Outdoor Recreation9.8715.551.861.5828.90.17%135Aquatic and Terrestrial Wildlife101.0980.392.791.41185.71.10%136Conservation of Biological Diversity14.6430.611.330.9847.60.28%141Air Resource Protection and Management11.0924.400.780.9037.20.22%201Plant Genetic Resources147.2362.9714.821.37226.41.34%203Plant Biological Efficiency and Abiotic Stresses Affecting Plants109.9349.314.894.66168.81.00%204Plant Biological Efficiency and Abiotic Stresses Affecting Plants100.792.402.63273.91.62%204Plant Biology142.6672.084.363.70222.81.32%205Plant Management								
124Urban Forestry25.2022.132.092.0351.50.30%125Agroforestry23.3311.651.611.4138.00.22%131Alternative Uses of Land45.7966.312.853.31118.30.70%132Weather and Climate25.1627.732.060.8855.80.33%133Pollution Prevention and Mitigation119.14107.8111.302.18240.41.42%134Outdoor Recreation9.8715.551.861.5828.90.17%135Aquatic and Terrestrial Wildlife101.0980.392.791.41185.71.10%136Conservation of Biological Diversity14.6430.611.330.9847.60.28%141Air Resource Protection and Management11.0924.400.780.9037.20.22%201Plant Genetic Resources147.2362.9714.821.37226.41.34%202Plant Biological Efficiency and Abiotic Stresses Affecting Plants109.9349.314.894.66168.81.00%203Plant Biological Efficiency and Abiotic Stresses Affecting Plants109.93472.8722.7324.83981.45.80%204Plant Product Quality and Utility (Preharvest)168.13100.792.402.63277.91.62%205Plant Management Systems460.93472.8722.7324.83981.45.80%2	122	•						
125Agroforestry23.3311.651.611.4138.00.22%131Alternative Uses of Land45.7966.312.853.31118.30.70%132Weather and Climate25.1627.732.060.8855.80.33%133Pollution Prevention and Mitigation119.14107.8111.302.18240.41.42%134Outdoor Recreation9.8715.551.861.5828.90.17%135Aquatic and Terrestrial Wildlife101.0980.392.791.41185.71.10%136Conservation of Biological Diversity14.6430.611.330.9847.60.28%141Air Resource Protection and Management11.0924.400.780.9037.20.22%201Plant Genetic Resources147.2362.9714.821.37226.41.34%202Plant Biological Efficiency and Abiotic Stresses Affecting Plants109.9349.314.894.66168.81.00%203Plant Product Quality and Utility (Preharvest)168.13100.7922.7324.83981.45.80%204Plant Product Quality and Utility (Preharvest)142.6672.084.363.70222.81.32%211Insects, Mites, and Other Arthropods Affecting Plants339.88171.659.306.93527.83.12%212Pathogens and Nematodes Affecting Plants339.88171.659.306.9352								
131Alternative Uses of Land45.7966.312.853.31118.30.70%132Weather and Climate25.1627.732.060.8855.80.33%133Pollution Prevention and Mitigation119.14107.8111.302.18240.41.42%134Outdoor Recreation9.8715.551.861.5828.90.17%135Aquatic and Terrestrial Wildlife101.0980.392.791.41185.71.10%136Conservation of Biological Diversity14.6430.611.330.9847.60.28%141Air Resource Protection and Management11.0924.400.780.9037.20.22%201Plant Genetics, and Genetic Mechanisms245.92131.7812.215.47395.42.34%203Plant Biological Efficiency and Abiotic Stresses Affecting Plants109.9349.314.894.66168.81.00%204Plant Biological Efficiency and Abiotic Stresses Affecting Plants109.93472.8722.7324.83981.45.80%205Plant Management Systems460.93472.8722.7324.83981.45.80%205Plant Biology142.6672.084.363.70222.81.32%211Insects, Mites, and Other Arthropods Affecting Plants313.4697.413.836.55241.21.43%213Weeds Affecting Plants339.88171.659.306.9352	124	•		22.13	2.09	2.03		
132Weather and Climate25.1627.732.060.8855.80.33%133Pollution Prevention and Mitigation119.14107.8111.302.18240.41.42%134Outdoor Recreation9.8715.551.861.5828.90.17%135Aquatic and Terrestrial Wildlife101.0980.392.791.41185.71.10%136Conservation of Biological Diversity14.6430.611.330.9847.60.28%141Air Resource Protection and Management11.0924.400.780.9037.20.22%201Plant Genome, Genetics, and Genetic Mechanisms245.92131.7812.215.47395.42.34%202Plant Genetic Resources147.2362.9714.821.37226.41.34%203Plant Biological Efficiency and Abiotic Stresses Affecting Plants109.9349.314.894.66168.81.00%204Plant Product Quality and Utility (Preharvest)168.13100.792.402.63273.91.62%205Plant Management Systems460.93472.8722.7324.83981.45.80%205Basic Plant Biology142.6672.084.363.7022.21.32%211Insects, Mites, and Other Arthropods Affecting Plants339.88171.659.306.93527.83.12%213Weeds Affecting Plants133.4697.413.836.55241.2 <td>125</td> <td>Agroforestry</td> <td>23.33</td> <td>11.65</td> <td>1.61</td> <td>1.41</td> <td>38.0</td> <td>0.22%</td>	125	Agroforestry	23.33	11.65	1.61	1.41	38.0	0.22%
133Pollution Prevention and Mitigation119.14107.8111.302.18240.41.42%134Outdoor Recreation9.8715.551.861.5828.90.17%135Aquatic and Terrestrial Wildlife101.0980.392.791.41185.71.10%136Conservation of Biological Diversity14.6430.611.330.9847.60.28%141Air Resource Protection and Management11.0924.400.780.9037.20.22%201Plant Genome, Genetics, and Genetic Mechanisms245.92131.7812.215.47395.42.34%202Plant Genetic Resources147.2362.9714.821.37226.41.34%203Plant Biological Efficiency and Abiotic Stresses Affecting Plants109.9349.314.894.66168.81.00%204Plant Biological Efficiency and Abiotic Stresses Affecting Plants199.9349.314.894.66168.81.00%205Plant Management Systems460.93472.8722.7324.83981.45.80%206Basic Plant Biology142.6672.084.363.7022.81.32%211Insects, Mites, and Other Arthropods Affecting Plants217.43137.5113.368.81377.12.23%212Pathogens and Nematodes Affecting Plants39.88171.659.306.93527.83.12%213Weeds Affecting Plants96.39.44	131	Alternative Uses of Land	45.79	66.31	2.85	3.31	118.3	0.70%
134Outdoor Recreation9.8715.551.861.5828.90.17%135Aquatic and Terrestrial Wildlife101.0980.392.791.41185.71.10%136Conservation of Biological Diversity14.6430.611.330.9847.60.28%141Air Resource Protection and Management11.0924.400.780.9037.20.22%201Plant Genome, Genetics, and Genetic Mechanisms245.92131.7812.215.47395.42.34%202Plant Genetic Resources147.2362.9714.821.37226.41.34%203Plant Biological Efficiency and Abiotic Stresses Affecting Plants109.9349.314.894.66168.81.00%204Plant Product Quality and Utility (Preharvest)166.13100.792.402.63273.91.62%205Plant Management Systems460.93472.8722.7324.83981.45.80%206Basic Plant Biology142.6672.084.363.70222.81.32%211Insects, Mites, and Other Arthropods Affecting Plants217.43137.5113.368.81377.12.23%213Weeds Affecting Plants339.88171.659.306.93527.83.12%214Vertebrates, Mollusks, and Other Pests Affecting Plants9.639.440.000.4319.50.12%213Weeds Affecting Plants9.639.440.000.4	132	Weather and Climate	25.16	27.73	2.06	0.88	55.8	0.33%
135Aquatic and Terrestrial Wildlife101.0980.392.791.41185.71.10%136Conservation of Biological Diversity14.6430.611.330.9847.60.28%141Air Resource Protection and Management11.0924.400.780.9037.20.22%201Plant Genome, Genetics, and Genetic Mechanisms245.92131.7812.215.47395.42.34%202Plant Genetic Resources147.2362.9714.821.37226.41.34%203Plant Biological Efficiency and Abiotic Stresses Affecting Plants109.9349.314.894.66168.81.00%204Plant Product Quality and Utility (Preharvest)168.13100.792.402.63273.91.62%205Plant Management Systems460.93472.8722.7324.83981.45.80%206Basic Plant Biology142.6672.084.363.70222.81.32%211Insects, Mites, and Other Arthropods Affecting Plants217.43137.5113.368.81377.12.23%213Weeds Affecting Plants213.4697.413.836.55241.21.43%214Vertebrates, Mollusks, and Other Pests Affecting Plants90.1653.317.702.01153.20.91%215Biological Control of Pests Affecting Plants90.1653.317.702.01153.20.91%215Biological Control of Pests Affecting Plant	133	Pollution Prevention and Mitigation	119.14	107.81	11.30	2.18	240.4	1.42%
136Conservation of Biological Diversity14.6430.611.330.9847.60.28%141Air Resource Protection and Management11.0924.400.780.9037.20.22%201Plant Genome, Genetics, and Genetic Mechanisms245.92131.7812.215.47395.42.34%202Plant Genetic Resources147.2362.9714.821.37226.41.34%203Plant Biological Efficiency and Abiotic Stresses Affecting Plants109.9349.314.894.66168.81.00%204Plant Product Quality and Utility (Preharvest)168.13100.792.402.63273.91.62%205Plant Management Systems460.93472.8722.7324.83981.45.80%206Basic Plant Biology142.6672.084.363.70222.81.32%211Insects, Mites, and Other Arthropods Affecting Plants217.43137.5113.368.81377.12.23%212Pathogens and Nematodes Affecting Plants133.4697.413.836.55241.21.43%213Weeds Affecting Plants96.39.440.000.4319.50.12%213Weeds Affecting Plants96.39.440.000.4319.50.12%214Pathogens and Nematodes Affecting Plants96.39.440.000.4319.50.12%215Biological Control of Pests Affecting Plants96.39.440.0	134	Outdoor Recreation	9.87	15.55	1.86	1.58	28.9	0.17%
141Air Resource Protection and Management11.0924.400.780.9037.20.22%201Plant Genome, Genetics, and Genetic Mechanisms245.92131.7812.215.47395.42.34%202Plant Genetic Resources147.2362.9714.821.37226.41.34%203Plant Biological Efficiency and Abiotic Stresses Affecting Plants109.9349.314.894.66168.81.00%204Plant Product Quality and Utility (Preharvest)168.13100.792.402.63273.91.62%205Plant Management Systems460.93472.8722.7324.83981.45.80%206Basic Plant Biology142.6672.084.363.70222.81.32%211Insects, Mites, and Other Arthropods Affecting Plants217.43137.5113.368.81377.12.23%212Pathogens and Nematodes Affecting Plants319.88171.659.306.93527.83.12%213Weeds Affecting Plants133.4697.413.836.55241.21.43%214Vertebrates, Mollusks, and Other Pests Affecting Plants9.639.440.000.4319.50.12%215Biological Control of Pests Affecting Plants90.1653.317.702.01153.20.91%215Biological Control of Pests Affecting Plants90.1653.317.702.01153.20.91%216Integrated Pest Management S	135	Aquatic and Terrestrial Wildlife	101.09	80.39	2.79	1.41	185.7	1.10%
201Plant Genome, Genetics, and Genetic Mechanisms245.92131.7812.215.47395.42.34%202Plant Genetic Resources147.2362.9714.821.37226.41.34%203Plant Biological Efficiency and Abiotic Stresses Affecting Plants109.9349.314.894.66168.81.00%204Plant Product Quality and Utility (Preharvest)168.13100.792.402.63273.91.62%205Plant Management Systems460.93472.8722.7324.83981.45.80%206Basic Plant Biology142.6672.084.363.70222.81.32%211Insects, Mites, and Other Arthropods Affecting Plants217.43137.5113.368.81377.12.23%212Pathogens and Nematodes Affecting Plants339.88171.659.306.93527.83.12%213Weeds Affecting Plants133.4697.413.836.55241.21.43%214Vertebrates, Mollusks, and Other Pests Affecting Plants9.639.440.000.4319.50.12%215Biological Control of Pests Affecting Plants90.1653.317.702.01153.20.91%216Integrated Pest Management Systems267.59245.9910.314.41528.33.12%301Reproductive Performance of Animals137.67101.5010.618.68258.51.53%	136	Conservation of Biological Diversity	14.64	30.61	1.33	0.98	47.6	0.28%
202Plant Genetic Resources147.2362.9714.821.37226.41.34%203Plant Biological Efficiency and Abiotic Stresses Affecting Plants109.9349.314.894.66168.81.00%204Plant Product Quality and Utility (Preharvest)168.13100.792.402.63273.91.62%205Plant Management Systems460.93472.8722.7324.83981.45.80%206Basic Plant Biology142.6672.084.363.70222.81.32%211Insects, Mites, and Other Arthropods Affecting Plants217.43137.5113.368.81377.12.23%212Pathogens and Nematodes Affecting Plants339.88171.659.306.93527.83.12%213Weeds Affecting Plants133.4697.413.836.55241.21.43%214Vertebrates, Mollusks, and Other Pests Affecting Plants9.639.440.000.4319.50.12%215Biological Control of Pests Affecting Plants90.1653.317.702.01153.20.91%216Integrated Pest Management Systems267.59245.9910.314.41528.33.12%301Reproductive Performance of Animals137.67101.5010.618.68258.51.53%	141	Air Resource Protection and Management	11.09	24.40	0.78	0.90	37.2	0.22%
203Plant Biological Efficiency and Abiotic Stresses Affecting Plants109.9349.314.894.66168.81.00%204Plant Product Quality and Utility (Preharvest)168.13100.792.402.63273.91.62%205Plant Management Systems460.93472.8722.7324.83981.45.80%206Basic Plant Biology142.6672.084.363.70222.81.32%211Insects, Mites, and Other Arthropods Affecting Plants217.43137.5113.368.81377.12.23%212Pathogens and Nematodes Affecting Plants339.88171.659.306.93527.83.12%213Weeds Affecting Plants133.4697.413.836.55241.21.43%214Vertebrates, Mollusks, and Other Pests Affecting Plants9.639.440.000.4319.50.12%215Biological Control of Pests Affecting Plants90.1653.317.702.01153.20.91%216Integrated Pest Management Systems267.59245.9910.314.41528.33.12%301Reproductive Performance of Animals137.67101.5010.618.68258.51.53%	201	Plant Genome, Genetics, and Genetic Mechanisms	245.92	131.78	12.21	5.47	395.4	2.34%
204Plant Product Quality and Utility (Preharvest)168.13100.792.402.63273.91.62%205Plant Management Systems460.93472.8722.7324.83981.45.80%206Basic Plant Biology142.6672.084.363.70222.81.32%211Insects, Mites, and Other Arthropods Affecting Plants217.43137.5113.368.81377.12.23%212Pathogens and Nematodes Affecting Plants339.88171.659.306.93527.83.12%213Weeds Affecting Plants133.4697.413.836.55241.21.43%214Vertebrates, Mollusks, and Other Pests Affecting Plants9.639.440.000.4319.50.12%215Biological Control of Pests Affecting Plants90.1653.317.702.01153.20.91%216Integrated Pest Management Systems267.59245.9910.314.41528.33.12%301Reproductive Performance of Animals137.67101.5010.618.68258.51.53%	202	Plant Genetic Resources	147.23	62.97	14.82	1.37	226.4	1.34%
205Plant Management Systems460.93472.8722.7324.83981.45.80%206Basic Plant Biology142.6672.084.363.70222.81.32%211Insects, Mites, and Other Arthropods Affecting Plants217.43137.5113.368.81377.12.23%212Pathogens and Nematodes Affecting Plants339.88171.659.306.93527.83.12%213Weeds Affecting Plants133.4697.413.836.55241.21.43%214Vertebrates, Mollusks, and Other Pests Affecting Plants9.639.440.000.4319.50.12%215Biological Control of Pests Affecting Plants90.1653.317.702.01153.20.91%216Integrated Pest Management Systems267.59245.9910.314.41528.33.12%301Reproductive Performance of Animals137.67101.5010.618.68258.51.53%	203	Plant Biological Efficiency and Abiotic Stresses Affecting Plants	109.93	49.31	4.89	4.66	168.8	1.00%
206Basic Plant Biology142.6672.084.363.70222.81.32%211Insects, Mites, and Other Arthropods Affecting Plants217.43137.5113.368.81377.12.23%212Pathogens and Nematodes Affecting Plants339.88171.659.306.93527.83.12%213Weeds Affecting Plants133.4697.413.836.55241.21.43%214Vertebrates, Mollusks, and Other Pests Affecting Plants9.639.440.000.4319.50.12%215Biological Control of Pests Affecting Plants90.1653.317.702.01153.20.91%216Integrated Pest Management Systems267.59245.9910.314.41528.33.12%301Reproductive Performance of Animals137.67101.5010.618.68258.51.53%	204	Plant Product Quality and Utility (Preharvest)	168.13	100.79	2.40	2.63	273.9	1.62%
211Insects, Mites, and Other Arthropods Affecting Plants217.43137.5113.368.81377.12.23%212Pathogens and Nematodes Affecting Plants339.88171.659.306.93527.83.12%213Weeds Affecting Plants133.4697.413.836.55241.21.43%214Vertebrates, Mollusks, and Other Pests Affecting Plants9.639.440.000.4319.50.12%215Biological Control of Pests Affecting Plants90.1653.317.702.01153.20.91%216Integrated Pest Management Systems267.59245.9910.314.41528.33.12%301Reproductive Performance of Animals137.67101.5010.618.68258.51.53%	205	Plant Management Systems	460.93	472.87	22.73	24.83	981.4	5.80%
212Pathogens and Nematodes Affecting Plants339.88171.659.306.93527.83.12%213Weeds Affecting Plants133.4697.413.836.55241.21.43%214Vertebrates, Mollusks, and Other Pests Affecting Plants9.639.440.000.4319.50.12%215Biological Control of Pests Affecting Plants90.1653.317.702.01153.20.91%216Integrated Pest Management Systems267.59245.9910.314.41528.33.12%301Reproductive Performance of Animals137.67101.5010.618.68258.51.53%	206	Basic Plant Biology	142.66	72.08	4.36	3.70	222.8	1.32%
213Weeds Affecting Plants133.4697.413.836.55241.21.43%214Vertebrates, Mollusks, and Other Pests Affecting Plants9.639.440.000.4319.50.12%215Biological Control of Pests Affecting Plants90.1653.317.702.01153.20.91%216Integrated Pest Management Systems267.59245.9910.314.41528.33.12%301Reproductive Performance of Animals137.67101.5010.618.68258.51.53%	211	Insects, Mites, and Other Arthropods Affecting Plants	217.43	137.51	13.36	8.81	377.1	2.23%
213Weeds Affecting Plants133.4697.413.836.55241.21.43%214Vertebrates, Mollusks, and Other Pests Affecting Plants9.639.440.000.4319.50.12%215Biological Control of Pests Affecting Plants90.1653.317.702.01153.20.91%216Integrated Pest Management Systems267.59245.9910.314.41528.33.12%301Reproductive Performance of Animals137.67101.5010.618.68258.51.53%	212	Pathogens and Nematodes Affecting Plants	339.88	171.65	9.30	6.93	527.8	3.12%
215Biological Control of Pests Affecting Plants90.1653.317.702.01153.20.91%216Integrated Pest Management Systems267.59245.9910.314.41528.33.12%301Reproductive Performance of Animals137.67101.5010.618.68258.51.53%	213		133.46	97.41	3.83	6.55	241.2	1.43%
215Biological Control of Pests Affecting Plants90.1653.317.702.01153.20.91%216Integrated Pest Management Systems267.59245.9910.314.41528.33.12%301Reproductive Performance of Animals137.67101.5010.618.68258.51.53%	214	Vertebrates, Mollusks, and Other Pests Affecting Plants	9.63	9.44	0.00	0.43	19.5	0.12%
216 Integrated Pest Management Systems 267.59 245.99 10.31 4.41 528.3 3.12% 301 Reproductive Performance of Animals 137.67 101.50 10.61 8.68 258.5 1.53%	215	-	90.16					
301 Reproductive Performance of Animals 137.67 101.50 10.61 8.68 258.5 1.53%		.						
		•						

303	Genetic Improvement of Animals	70.60	49.75	6.34	4.64	131.3	0.78%
304	Animal Genome	57.29	10.86	6.50	0.00	74.6	0.44%
305	Animal Physiological Processes	55.70	23.40	4.37	0.87	84.3	0.50%
306	Environmental Stress in Animals	40.13	27.72	0.22	0.37	68.4	0.40%
307	Animal Management Systems	259.25	248.59	20.78	12.75	541.4	3.20%
308	Improved Animal Products (Before Harvest)	35.28	39.02	6.30	3.73	84.3	0.50%
311	Animal Diseases	203.10	98.70	6.87	6.28	315.0	1.86%
312	External Parasites and Pests of Animals	18.53	16.48	0.35	1.01	36.4	0.22%
313	Internal Parasites in Animals	12.40	11.71	4.36	1.66	30.1	0.18%
	Toxic Chemicals, Poisonous Plants, Naturally Occurring Toxins, and						
314	Other Hazards Affecting Animals	23.76	7.27	0.70	0.05	31.8	0.19%
315	Animal Welfare/Well-Being and Protection	41.26	59.28	0.12	1.52	102.2	0.60%
401	Structures, Facilities, and General Purpose Farm Supplies	13.80	26.32	2.12	1.99	44.2	0.26%
402	Engineering Systems and Equipment	34.03	40.14	1.17	2.39	77.7	0.46%
403	Waste Disposal, Recycling, and Reuse	79.98	69.78	6.48	2.45	158.7	0.94%
404	Instrumentation and Control Systems	10.00	9.76	0.15	1.11	21.0	0.12%
405	Drainage and Irrigation Systems and Facilities	15.19	17.41	0.30	0.79	33.7	0.20%
501	New and Improved Food Processing Technologies	116.95	101.18	5.30	5.92	229.3	1.36%
502	New and Improved Food Products	107.00	72.64	7.94	1.81	189.4	1.12%
503	Quality Maintenance in Storing and Marketing Food Products	33.01	44.11	4.41	1.03	82.5	0.49%
504	Home and Commercial Food Service	9.13	29.89	1.46	2.55	43.0	0.25%
511	New and Improved Non-Food Products and Processes	69.49	30.19	0.42	0.47	100.6	0.59%
512	Quality Maintenance in Storing and Marketing Non-Food Products	5.06	2.10	0.00	0.05	7.2	0.04%
601	Economics of Agricultural Production and Farm Management	155.81	229.97	13.70	20.17	419.6	2.48%
602	Business Management, Finance, and Taxation	66.78	108.58	4.42	20.04	199.8	1.18%
603	Market Economics	40.68	39.85	2.31	1.67	84.5	0.50%
604	Marketing and Distribution Practices	80.92	144.26	8.96	13.90	248.0	1.47%
605	Natural Resource and Environmental Economics	84.13	80.98	1.10	4.67	170.9	1.01%
606	International Trade and Development	18.76	15.00	0.00	0.00	33.8	0.20%
607	Consumer Economics	19.68	48.41	0.91	5.31	74.3	0.44%
608	Community Resource Planning and Development	45.46	280.77	4.84	27.55	358.6	2.12%
609	Economic Theory and Methods	11.59	18.57	2.65	2.85	35.7	0.21%
610	Domestic Policy Analysis	37.35	69.61	4.80	2.90	114.7	0.68%
611	Foreign Policy and Programs	4.04	4.27	0.86	0.03	9.2	0.05%
701	Nutrient Composition of Food	24.62	53.81	5.92	4.04	88.4	0.52%
702	Requirements and Function of Nutrients and Other Food Components	92.64	100.44	7.64	7.10	207.8	1.23%
	· · ·						

703	Nutrition Education and Behavior	111.43	438.28	17.94	27.26	594.9	3.52%
704	Nutrition and Hunger in the Population	7.50	57.79	0.30	3.45	69.0	0.41%
711	Ensure Food Products Free of Harmful Chemicals, Including Residues from Agricultural and Other Sources	41.33	45.27	4.35	1.46	92.4	0.55%
	Protect Food from Contamination by Pathogenic Microorganisms,						
712	Parasites, and Naturally Occurring Toxins	141.69	182.73	14.72	7.78	346.9	2.05%
721	Insects and Other Pests Affecting Humans	16.13	24.92	2.11	0.80	43.9	0.26%
722	Zoonotic Diseases and Parasites Affecting Humans	36.74	16.76	0.02	0.20	53.7	0.32%
723	Hazards to Human Health and Safety	48.82	81.42	2.56	6.25	139.1	0.82%
724	Healthy Lifestyle	37.24	251.49	7.40	28.61	324.7	1.92%
801	Individual and Family Resource Management	38.13	394.90	2.37	25.23	460.6	2.72%
802	Human Development and Family Well-Being	69.66	557.85	6.80	50.68	685.0	4.05%
803	Sociological and Technological Change Affecting Individuals, Families, and Communities	29.59	225.27	4.62	14.25	273.7	1.62%
	Human Environmental Issues Concerning Apparel, Textiles, and						
804	Residential and Commercial Structures	8.20	50.62	3.05	7.78	69.7	0.41%
805	Community Institutions, Health, and Social Services	49.85	234.70	4.20	15.68	304.4	1.80%
806	Youth Development	78.41	1479.00	10.20	101.84	1669.5	9.87%
901	Program and Project Design, and Statistics	7.81	27.33	0.00	1.94	37.1	0.22%
902	Administration of Projects and Programs	1.87	29.71	0.00	0.10	31.7	0.19%
903	Communication, Education, and Information Delivery	22.09	72.29	0.20	2.38	97.0	0.57%
Totals		6496.1	9397.5	434.2	592.8	16920.6	100.00%

Number and Percent of FTEs by Knowledge Areas Sorted from High to Low

KA		1862	1862	1890	1890		_
Code	KA Text	Res.	Ext.	Res.	Ext.	Totals	Percentages
806	Youth Development	78.41	1479.00	10.20	101.84	1669.5	9.87%
205	Plant Management Systems	460.93	472.87	22.73	24.83	981.4	5.80%
802	Human Development and Family Well-Being	69.66	557.85	6.80	50.68	685.0	4.05%
703	Nutrition Education and Behavior	111.43	438.28	17.94	27.26	594.9	3.52%
307	Animal Management Systems	259.25	248.59	20.78	12.75	541.4	3.20%
216	Integrated Pest Management Systems	267.59	245.99	10.31	4.41	528.3	3.12%
212	Pathogens and Nematodes Affecting Plants	339.88	171.65	9.30	6.93	527.8	3.12%
102	Soil, Plant, Water, Nutrient Relationships	241.53	241.58	12.51	16.11	511.7	3.02%
801	Individual and Family Resource Management	38.13	394.90	2.37	25.23	460.6	2.72%
601	Economics of Agricultural Production and Farm Management	155.81	229.97	13.70	20.17	419.6	2.48%
201	Plant Genome, Genetics, and Genetic Mechanisms	245.92	131.78	12.21	5.47	395.4	2.34%
211	Insects, Mites, and Other Arthropods Affecting Plants	217.43	137.51	13.36	8.81	377.1	2.23%
608	Community Resource Planning and Development	45.46	280.77	4.84	27.55	358.6	2.12%
	Protect Food from Contamination by Pathogenic Microorganisms,						
712	Parasites, and Naturally Occurring Toxins	141.69	182.73	14.72	7.78	346.9	2.05%
112	Watershed Protection and Management	132.82	189.51	13.51	1.98	337.8	2.00%
302	Nutrient Utilization in Animals	180.85	115.10	22.66	7.34	325.9	1.93%
724	Healthy Lifestyle	37.24	251.49	7.40	28.61	324.7	1.92%
311	Animal Diseases	203.10	98.70	6.87	6.28	315.0	1.86%
805	Community Institutions, Health, and Social Services	49.85	234.70	4.20	15.68	304.4	1.80%
204	Plant Product Quality and Utility (Preharvest)	168.13	100.79	2.40	2.63	273.9	1.62%
	Sociological and Technological Change Affecting Individuals, Families,						
803	and Communities	29.59	225.27	4.62	14.25	273.7	1.62%
301	Reproductive Performance of Animals	137.67	101.50	10.61	8.68	258.5	1.53%
123	Management and Sustainability of Forest Resources	131.06	108.95	4.68	6.64	251.3	1.49%
604	Marketing and Distribution Practices	80.92	144.26	8.96	13.90	248.0	1.47%
213	Weeds Affecting Plants	133.46	97.41	3.83	6.55	241.2	1.43%
133	Pollution Prevention and Mitigation	119.14	107.81	11.30	2.18	240.4	1.42%
501	New and Improved Food Processing Technologies	116.95	101.18	5.30	5.92	229.3	1.36%
202	Plant Genetic Resources	147.23	62.97	14.82	1.37	226.4	1.34%
206	Basic Plant Biology	142.66	72.08	4.36	3.70	222.8	1.32%
702	Requirements and Function of Nutrients and Other Food Components	92.64	100.44	7.64	7.10	207.8	1.23%

602	Business Management, Finance, and Taxation	66.78	108.58	4.42	20.04	199.8	1.18%
111	Conservation and Efficient Use of Water	75.60	111.03	6.16	4.45	197.2	1.17%
502	New and Improved Food Products	107.00	72.64	7.94	1.81	189.4	1.12%
135	Aquatic and Terrestrial Wildlife	101.09	80.39	2.79	1.41	185.7	1.10%
605	Natural Resource and Environmental Economics	84.13	80.98	1.10	4.67	170.9	1.01%
203	Plant Biological Efficiency and Abiotic Stresses Affecting Plants	109.93	49.31	4.89	4.66	168.8	1.00%
403	Waste Disposal, Recycling, and Reuse	79.98	69.78	6.48	2.45	158.7	0.94%
215	Biological Control of Pests Affecting Plants	90.16	53.31	7.70	2.01	153.2	0.91%
723	Hazards to Human Health and Safety	48.82	81.42	2.56	6.25	139.1	0.82%
303	Genetic Improvement of Animals	70.60	49.75	6.34	4.64	131.3	0.78%
121	Management of Range Resources	63.68	60.66	1.80	0.80	126.9	0.75%
131	Alternative Uses of Land	45.79	66.31	2.85	3.31	118.3	0.70%
610	Domestic Policy Analysis	37.35	69.61	4.80	2.90	114.7	0.68%
315	Animal Welfare/Well-Being and Protection	41.26	59.28	0.12	1.52	102.2	0.60%
511	New and Improved Non-Food Products and Processes	69.49	30.19	0.42	0.47	100.6	0.59%
101	Appraisal of Soil Resources	60.79	37.72	0.84	0.27	99.6	0.59%
903	Communication, Education, and Information Delivery	22.09	72.29	0.20	2.38	97.0	0.57%
	Ensure Food Products Free of Harmful Chemicals, Including Residues						
711	from Agricultural and Other Sources	41.33	45.27	4.35	1.46	92.4	0.55%
701	Nutrient Composition of Food	24.62	53.81	5.92	4.04	88.4	0.52%
603	Market Economics	40.68	39.85	2.31	1.67	84.5	0.50%
305	Animal Physiological Processes	55.70	23.40	4.37	0.87	84.3	0.50%
308	Improved Animal Products (Before Harvest)	35.28	39.02	6.30	3.73	84.3	0.50%
503	Quality Maintenance in Storing and Marketing Food Products	33.01	44.11	4.41	1.03	82.5	0.49%
402	Engineering Systems and Equipment	34.03	40.14	1.17	2.39	77.7	0.46%
304	Animal Genome	57.29	10.86	6.50	0.00	74.6	0.44%
607	Consumer Economics	19.68	48.41	0.91	5.31	74.3	0.44%
	Human Environmental Issues Concerning Apparel, Textiles, and						
804	Residential and Commercial Structures	8.20	50.62	3.05	7.78	69.7	0.41%
704	Nutrition and Hunger in the Population	7.50	57.79	0.30	3.45	69.0	0.41%
306	Environmental Stress in Animals	40.13	27.72	0.22	0.37	68.4	0.40%
132	Weather and Climate	25.16	27.73	2.06	0.88	55.8	0.33%
722	Zoonotic Diseases and Parasites Affecting Humans	36.74	16.76	0.02	0.20	53.7	0.32%
124	Urban Forestry	25.20	22.13	2.09	2.03	51.5	0.30%
136	Conservation of Biological Diversity	14.64	30.61	1.33	0.98	47.6	0.28%
401	Structures, Facilities, and General Purpose Farm Supplies	13.80	26.32	2.12	1.99	44.2	0.26%
-			-				

721	Insects and Other Pests Affecting Humans	16.13	24.92	2.11	0.80	43.9	0.26%
504	Home and Commercial Food Service	9.13	29.89	1.46	2.55	43.0	0.25%
104	Protect Soil from Harmful Effects of Natural Elements	10.77	24.95	1.73	0.66	38.1	0.23%
125	Agroforestry	23.33	11.65	1.61	1.41	38.0	0.22%
141	Air Resource Protection and Management	11.09	24.40	0.78	0.90	37.2	0.22%
901	Program and Project Design, and Statistics	7.81	27.33	0.00	1.94	37.1	0.22%
312	External Parasites and Pests of Animals	18.53	16.48	0.35	1.01	36.4	0.22%
609	Economic Theory and Methods	11.59	18.57	2.65	2.85	35.7	0.21%
606	International Trade and Development	18.76	15.00	0.00	0.00	33.8	0.20%
405	Drainage and Irrigation Systems and Facilities	15.19	17.41	0.30	0.79	33.7	0.20%
	Toxic Chemicals, Poisonous Plants, Naturally Occurring Toxins, and						
314	Other Hazards Affecting Animals	23.76	7.27	0.70	0.05	31.8	0.19%
902	Administration of Projects and Programs	1.87	29.71	0.00	0.10	31.7	0.19%
313	Internal Parasites in Animals	12.40	11.71	4.36	1.66	30.1	0.18%
134	Outdoor Recreation	9.87	15.55	1.86	1.58	28.9	0.17%
404	Instrumentation and Control Systems	10.00	9.76	0.15	1.11	21.0	0.12%
214	Vertebrates, Mollusks, and Other Pests Affecting Plants	9.63	9.44	0.00	0.43	19.5	0.12%
122	Management and Control of Forest and Range Fires	8.91	7.29	0.00	0.00	16.2	0.10%
103	Management of Saline and Sodic Soils and Salinity	4.32	6.46	1.56	0.10	12.4	0.07%
611	Foreign Policy and Programs	4.04	4.27	0.86	0.03	9.2	0.05%
512	Quality Maintenance in Storing and Marketing Non-Food Products	5.06	2.10	0.00	0.05	7.2	0.04%
Totals		6496.1	9397.5	434.2	592.8	16920.6	100.00%

FTEs by Knowledge Areas for 1862 Research

KA Code	KA Text	1862 Res.	Percentages
205	Plant Management Systems	460.93	7.10%
212	Pathogens and Nematodes Affecting Plants	339.88	5.23%
216	Integrated Pest Management Systems	267.59	4.12%
307	Animal Management Systems	259.25	3.99%
201	Plant Genome, Genetics, and Genetic Mechanisms	245.92	3.79%
102	Soil, Plant, Water, Nutrient Relationships	241.53	3.72%
211	Insects, Mites, and Other Arthropods Affecting Plants	217.43	3.35%
311	Animal Diseases	203.10	3.13%
302	Nutrient Utilization in Animals	180.85	2.78%
204	Plant Product Quality and Utility (Preharvest)	168.13	2.59%
601	Economics of Agricultural Production and Farm Management	155.81	2.40%
202	Plant Genetic Resources	147.23	2.27%
206	Basic Plant Biology	142.66	2.20%
	Protect Food from Contamination by Pathogenic Microorganisms,		
712	Parasites, and Naturally Occurring Toxins	141.69	2.18%
301	Reproductive Performance of Animals	137.67	2.12%
213	Weeds Affecting Plants	133.46	2.05%
112	Watershed Protection and Management	132.82	2.04%
123	Management and Sustainability of Forest Resources	131.06	2.02%
133	Pollution Prevention and Mitigation	119.14	1.83%
501	New and Improved Food Processing Technologies	116.95	1.80%
703	Nutrition Education and Behavior	111.43	1.72%
203	Plant Biological Efficiency and Abiotic Stresses Affecting Plants	109.93	1.69%
502	New and Improved Food Products	107.00	1.65%
135	Aquatic and Terrestrial Wildlife	101.09	1.56%
702	Requirements and Function of Nutrients and Other Food Components	92.64	1.43%
215	Biological Control of Pests Affecting Plants	90.16	1.39%
605	Natural Resource and Environmental Economics	84.13	1.30%
604	Marketing and Distribution Practices	80.92	1.25%
403	Waste Disposal, Recycling, and Reuse	79.98	1.23%
806	Youth Development	78.41	1.21%
111	Conservation and Efficient Use of Water	75.60	1.16%

303	Genetic Improvement of Animals	70.60	1.09%
802	Human Development and Family Well-Being	69.66	1.07%
511	New and Improved Non-Food Products and Processes	69.49	1.07%
602	Business Management, Finance, and Taxation	66.78	1.03%
121	Management of Range Resources	63.68	0.98%
101	Appraisal of Soil Resources	60.79	0.94%
304	Animal Genome	57.29	0.88%
305	Animal Physiological Processes	55.70	0.86%
805	Community Institutions, Health, and Social Services	49.85	0.77%
723	Hazards to Human Health and Safety	48.82	0.75%
131	Alternative Uses of Land	45.79	0.70%
608	Community Resource Planning and Development	45.46	0.70%
	Ensure Food Products Free of Harmful Chemicals, Including Residues		
711	from Agricultural and Other Sources	41.33	0.64%
315	Animal Welfare/Well-Being and Protection	41.26	0.64%
603	Market Economics	40.68	0.63%
306	Environmental Stress in Animals	40.13	0.62%
801	Individual and Family Resource Management	38.13	0.59%
610	Domestic Policy Analysis	37.35	0.57%
724	Healthy Lifestyle	37.24	0.57%
722	Zoonotic Diseases and Parasites Affecting Humans	36.74	0.57%
308	Improved Animal Products (Before Harvest)	35.28	0.54%
402	Engineering Systems and Equipment	34.03	0.52%
503	Quality Maintenance in Storing and Marketing Food Products	33.01	0.51%
	Sociological and Technological Change Affecting Individuals, Families,		
803	and Communities	29.59	0.46%
124	Urban Forestry	25.20	0.39%
132	Weather and Climate	25.16	0.39%
701	Nutrient Composition of Food	24.62	0.38%
	Toxic Chemicals, Poisonous Plants, Naturally Occurring Toxins, and		
314	Other Hazards Affecting Animals	23.76	0.37%
125	Agroforestry	23.33	0.36%
903	Communication, Education, and Information Delivery	22.09	0.34%
607	Consumer Economics	19.68	0.30%
606	International Trade and Development	18.76	0.29%
312	External Parasites and Pests of Animals	18.53	0.29%

721	Insects and Other Pests Affecting Humans	16.13	0.25%
405	Drainage and Irrigation Systems and Facilities	15.19	0.23%
136	Conservation of Biological Diversity	14.64	0.23%
401	Structures, Facilities, and General Purpose Farm Supplies	13.80	0.21%
313	Internal Parasites in Animals	12.40	0.19%
609	Economic Theory and Methods	11.59	0.18%
141	Air Resource Protection and Management	11.09	0.17%
104	Protect Soil from Harmful Effects of Natural Elements	10.77	0.17%
404	Instrumentation and Control Systems	10.00	0.15%
134	Outdoor Recreation	9.87	0.15%
214	Vertebrates, Mollusks, and Other Pests Affecting Plants	9.63	0.15%
504	Home and Commercial Food Service	9.13	0.14%
122	Management and Control of Forest and Range Fires	8.91	0.14%
	Human Environmental Issues Concerning Apparel, Textiles, and		
804	Residential and Commercial Structures	8.20	0.13%
901	Program and Project Design, and Statistics	7.81	0.12%
704	Nutrition and Hunger in the Population	7.50	0.12%
512	Quality Maintenance in Storing and Marketing Non-Food Products	5.06	0.08%
103	Management of Saline and Sodic Soils and Salinity	4.32	0.07%
611	Foreign Policy and Programs	4.04	0.06%
902	Administration of Projects and Programs	1.87	0.03%

Totals

6496.1 100.00%

FTEs by Knowledge Areas for 1862 Extension

806 Youth Development 1479.00 15.74% 802 Human Development and Family Well-Being 557.85 5.94% 205 Plant Management Systems 472.87 5.03% 703 Nutrition Education and Behavior 438.28 4.66% 801 Individual and Family Resource Management 394.90 4.20% 608 Community Resource Planning and Development 280.77 2.99% 724 Healthy Lifestyle 251.49 2.68% 307 Animal Management Systems 248.59 2.65% 216 Integrated Pest Management Systems 243.59 2.62% 302 Soli, Plant, Water, Nutrient Relationships 241.58 2.57% 805 Community Institutions, Health, and Social Services 234.70 2.60% 803 and Communities 225.27 2.40% 804 Protect Food from Contamination by Pathogenic Microorganisms, 711.65 1.83% 712 Pathogens and Nematodes Affecting Plants 171.65 1.83% 804 Marketing and Distribution Practices	KA Code	KA Text	1862 Ext.	Percentages
802Human Development and Family Well-Being557.855.94%205Plant Management Systems472.875.03%703Nutrition Education and Behavior438.284.66%801Individual and Family Resource Management394.904.20%608Community Resource Planning and Development280.772.99%724Healthy Lifestyle251.492.68%307Animal Management Systems248.592.65%216Integrated Pest Management Systems241.582.57%805Community Institutions, Health, and Social Services234.702.50%601Economics of Agricultural Production and Farm Management229.972.45%303and Communities225.272.40%112Watershed Protection and Management189.512.02%712Parasites, and Naturally Occurring Toxins182.731.94%712Paratogens and Nematodes Affecting Plants171.651.83%604Marketing and Distribution Practices144.261.54%211Insects, Mites, and Genetic Mechanisms131.781.40%302Nutrient Utilization in Animals115.101.22%303Business Management, Finance, and Genetic Mechanisms131.781.6%304Maragement and Sustainability of Forest Resources108.951.16%305Nutrient Utilization in Animals101.501.08%304Management and Sustainability of Forest Resources108.581.16%305				
205Plant Management Systems472.875.03%703Nutrition Education and Behavior438.284.66%801Individual and Family Resource Management394.904.20%608Community Resource Planning and Development280.772.99%724Healthy Lifestyle251.492.68%307Animal Management Systems248.592.65%216Integrated Pest Management Systems245.992.62%500Soil, Plant, Water, Nutrient Relationships241.582.57%805Community Institutions, Health, and Social Services234.702.50%601Economics of Agricultural Production and Farm Management Sociological and Technological Change Affecting Individuals, Families, and Communities225.272.40%803and Communities225.272.40%912Watershed Protection and Management Protect Food from Contamination by Pathogenic Microorganisms, Protect Food from Contamination by Pathogenic Microorganisms,182.731.94%211Insects, Mites, and Other Arthropods Affecting Plants137.511.46%201Plant Genome, Genetics, and Genetic Mechanisms131.781.40%302Nutrient Utilization in Animals115.101.22%303Management, Finance, and Taxation108.581.16%304Reproductive Performance of Animals101.501.08%305New and Improved Food Processing Technologies101.181.08%304New and Improved Food Processing Technologies101.181.		•		
703Nutrition Education and Behavior438.284.66%801Individual and Family Resource Management394.904.20%608Community Resource Planning and Development280.772.99%724Healthy Lifestyle251.492.68%307Animal Management Systems248.592.65%216Integrated Pest Management Systems245.992.62%102Soil, Plant, Water, Nutrient Relationships241.582.57%805Community Institutions, Health, and Social Services234.702.50%601Economics of Agricultural Production and Farm Management229.972.45%803and Communities225.272.40%112Watershed Protection and Management229.972.45%803and Communities225.272.40%112Watershed Protection and Management189.512.02%Protect Food from Contamination by Pathogenic Microorganisms,182.731.94%212Pathogens and Nematodes Affecting Plants171.651.83%604Marketing and Distribution Practices144.261.54%211Insects, Mites, and Genetic Mechanisms131.781.40%202Nutrient Utilization in Animals115.101.22%111Conservation and Efficient Use of Water111.031.18%123Management, Finance, and Taxation108.581.16%134Ollution Prevention and Mitigation107.811.15%135Pollution Prevention and Mitigation <td></td> <td></td> <td></td> <td></td>				
801Individual and Family Resource Management394.904.20%608Community Resource Planning and Development280.772.99%724Healthy Lifestyle251.492.68%307Animal Management Systems248.592.65%216Integrated Pest Management Systems245.992.62%102Soil, Plant, Water, Nutrient Relationships241.582.57%805Community Institutions, Health, and Social Services234.702.50%601Economics of Agricultural Production and Farm Management229.972.45%Sociological and Technological Change Affecting Individuals, Families, and Communities189.512.02%Protect Food from Contamination by Pathogenic Microorganisms, Protect Food from Contamination by Pathogenic Microorganisms,182.731.94%212Pathogens and Nematodes Affecting Plants171.651.83%1.84.26604Marketing and Distribution Practices144.261.54%211Insects, Mites, and Other Arthropods Affecting Plants137.511.46%201Plant Genome, Genetics, and Genetic Mechanisms131.781.40%302Nutrient Utilization in Animals115.101.22%311Conservation and Efficient Use of Water111.031.18%323Management, Finance, and Taxation108.551.16%304Reproductive Performance of Animals101.501.08%305New and Improved Food Processing Technologies101.181.08%306New and Improved Food				
608Community Resource Planning and Development280.772.99%724Healthy Lifestyle251.492.68%307Animal Management Systems248.592.65%216Integrated Pest Management Systems245.992.62%102Soil, Plant, Water, Nutrient Relationships241.582.57%805Community Institutions, Health, and Social Services234.702.50%601Economics of Agricultural Production and Farm Management229.972.45%803and Communities225.272.40%803and Communities225.272.40%9712Watershed Protection and Management189.512.02%9712Parasites, and Naturally Occurring Toxins182.731.94%712Parasites, and Naturally Occurring Toxins182.731.94%713Pathogens and Nematodes Affecting Plants171.651.83%604Marketing and Distribution Practices144.261.54%711Insects, Mites, and Other Arthropods Affecting Plants137.511.46%712Plant Genome, Genetics, and Genetic Mechanisms131.781.40%713Nutrient Utilization in Animals115.101.22%714Conservation and Efficient Use of Water111.031.18%715Business Management, Finance, and Taxation108.581.16%716Reproductive Performance of Animals101.501.08%711Reproductive Performance of Animals101.501.08%712Plant				
724Healthy Lifestyle251.492.68%307Animal Management Systems248.592.65%216Integrated Pest Management Systems245.992.62%102Soil, Plant, Water, Nutrient Relationships241.582.57%805Community Institutions, Health, and Social Services234.702.50%601Economics of Agricultural Production and Farm Management Sociological and Technological Change Affecting Individuals, Families, and Communities225.272.40%803and Communities225.272.40%9Protect Food from Contamination by Pathogenic Microorganisms, Protect Food from Contamination by Pathogenic Microorganisms,182.731.94%212Pathogens and Nematodes Affecting Plants171.651.83%604Marketing and Distribution Practices144.261.54%211Insects, Mites, and Other Arthropods Affecting Plants137.511.46%201Plant Genome, Genetics, and Genetic Mechanisms131.781.40%302Nutrient Utilization in Animals115.101.22%311Conservation and Efficient Use of Water111.031.18%333Pollution Prevention and Mitigation107.811.15%334Reproductive Performance of Animals101.501.08%334Plant Product Quality and Utility (Preharvest)100.791.07%334Plant Product Quality and Utility (Preharvest)100.791.07%334Plant Product Quality and Utility (Preharvest)100.791.05%				
307Animal Management Systems248.592.65%216Integrated Pest Management Systems245.992.62%102Soil, Plant, Water, Nutrient Relationships241.582.57%805Community Institutions, Health, and Social Services234.702.50%601Economics of Agricultural Production and Farm Management Sociological and Technological Change Affecting Individuals, Families, and Communities225.272.40%803and Communities225.272.40%112Watershed Protection and Management Protect Food from Contamination by Pathogenic Microorganisms,182.731.94%712Parasites, and Naturally Occurring Toxins182.731.94%211Insects, Mites, and Other Arthropods Affecting Plants171.651.83%604Marketing and Distribution Practices144.261.54%211Insects, Mites, and Other Arthropods Affecting Plants137.511.46%202Nutrient Utilization in Animals115.101.22%111Conservation and Efficient Use of Water111.031.18%123Management and Sustainability of Forest Resources108.581.16%602Business Management, Finance, and Taxation108.581.16%603Reproductive Performance of Animals101.501.08%604New and Improved Food Processing Technologies101.181.08%604New and Improved Food Processing Technologies101.181.08%605Plant Product Quality and Utility (Preharvest)100.79 <t< td=""><td></td><td></td><td></td><td></td></t<>				
216Integrated Pest Management Systems245.992.62%102Soil, Plant, Water, Nutrient Relationships241.582.57%805Community Institutions, Health, and Social Services234.702.50%601Economics of Agricultural Production and Farm Management229.972.45%803and Communities225.272.40%112Watershed Protection and Management189.512.02%Protect Food from Contamination by Pathogenic Microorganisms,182.731.94%212Pathogens and Nematodes Affecting Plants171.651.83%604Marketing and Distribution Practices144.261.54%211Insects, Mites, and Other Arthropods Affecting Plants131.781.40%202Nutrient Utilization in Animals115.101.22%111Conservation and Efficient Use of Water111.031.18%123Management and Sustainability of Forest Resources108.581.16%602Business Management, Finance, and Taxation108.581.16%603Pollution Prevention and Mitigation107.811.15%604New and Improved Food Processing Technologies101.181.08%605New and Improved Food Processing Technologies101.781.07%702Requirements and Function of Nutrients and Other Food Components100.791.07%714Animal Diseases98.701.05%				
102Soil, Plant, Water, Nutrient Relationships241.582.57%805Community Institutions, Health, and Social Services234.702.50%601Economics of Agricultural Production and Farm Management Sociological and Technological Change Affecting Individuals, Families, and Communities225.272.40%803and Communities225.272.40%112Watershed Protection and Management Protect Food from Contamination by Pathogenic Microorganisms, Protect Food from Contamination by Pathogenic Microorganisms,182.731.94%212Pathogens and Neturally Occurring Toxins182.731.94%212Pathogens and Nematodes Affecting Plants171.651.83%604Marketing and Distribution Practices144.261.54%211Insects, Mites, and Other Arthropods Affecting Plants137.511.46%201Plant Genome, Genetics, and Genetic Mechanisms131.781.40%302Nutrient Utilization in Animals115.101.22%111Conservation and Efficient Use of Water111.031.18%123Management and Sustainability of Forest Resources108.951.16%303Pollution Prevention and Mitigation107.811.15%304Reproductive Performance of Animals101.501.08%305New and Improved Food Processing Technologies101.181.08%304Plant Product Quality and Utility (Preharvest)100.791.07%305New and Improved Food Processing Technologies301.181.08%30		o ,		
805Community Institutions, Health, and Social Services234.702.50%601Economics of Agricultural Production and Farm Management229.972.45%803and Communities225.272.40%112Watershed Protection and Management189.512.02%Protect Food from Contamination by Pathogenic Microorganisms,712Parasites, and Naturally Occurring Toxins182.731.94%212Pathogens and Nematodes Affecting Plants171.651.83%184.261.54%211Insects, Mites, and Other Arthropods Affecting Plants137.511.46%201Plant Genome, Genetics, and Genetic Mechanisms131.781.40%302Nutrient Utilization in Animals115.101.22%111Conservation and Efficient Use of Water111.031.18%303Pollution Prevention and Mitigation107.811.15%304Reproductive Performance of Animals101.501.08%305New and Improved Food Processing Technologies101.181.08%304Plant Product Quality and Utility (Preharvest)100.791.07%303Requirements and Function of Nutrients and Other Food Components100.441.07%311Animal Diseases98.701.05%		• • •		
601Economics of Agricultural Production and Farm Management Sociological and Technological Change Affecting Individuals, Families, and Communities229.972.45%803and Communities225.272.40%112Watershed Protection and Management Protect Food from Contamination by Pathogenic Microorganisms,189.512.02%712Parasites, and Naturally Occurring Toxins182.731.94%212Pathogens and Nematodes Affecting Plants171.651.83%604Marketing and Distribution Practices144.261.54%211Insects, Mites, and Other Arthropods Affecting Plants137.511.46%201Plant Genome, Genetics, and Genetic Mechanisms131.781.40%302Nutrient Utilization in Animals115.101.22%111Conservation and Efficient Use of Water111.031.18%123Management and Sustainability of Forest Resources108.951.16%304Reproductive Performance of Animals101.501.08%305New and Improved Food Processing Technologies101.181.08%204Plant Product Quality and Utility (Preharvest)100.791.07%303Requirements and Function of Nutrients and Other Food Components100.441.07%311Animal Diseases98.701.05%				
Sociological and Technological Change Affecting Individuals, Families, and Communities225.272.40%112Watershed Protection and Management Protect Food from Contamination by Pathogenic Microorganisms,189.512.02%712Parasites, and Naturally Occurring Toxins182.731.94%212Pathogens and Nematodes Affecting Plants171.651.83%604Marketing and Distribution Practices144.261.54%211Insects, Mites, and Other Arthropods Affecting Plants137.511.46%201Plant Genome, Genetics, and Genetic Mechanisms131.781.40%302Nutrient Utilization in Animals115.101.22%111Conservation and Efficient Use of Water111.031.18%123Management and Sustainability of Forest Resources108.951.16%602Business Management, Finance, and Taxation108.581.16%301Reproductive Performance of Animals101.501.08%501New and Improved Food Processing Technologies101.181.08%204Plant Product Quality and Utility (Preharvest)100.791.07%702Requirements and Function of Nutrients and Other Food Components100.441.07%311Animal Diseases98.701.05%		•		
803and Communities225.272.40%112Watershed Protection and Management Protect Food from Contamination by Pathogenic Microorganisms,189.512.02%712Parasites, and Naturally Occurring Toxins182.731.94%212Pathogens and Nematodes Affecting Plants171.651.83%604Marketing and Distribution Practices144.261.54%211Insects, Mites, and Other Arthropods Affecting Plants137.511.46%201Plant Genome, Genetics, and Genetic Mechanisms131.781.40%302Nutrient Utilization in Animals115.101.22%111Conservation and Efficient Use of Water111.031.18%123Management and Sustainability of Forest Resources108.581.16%602Business Management, Finance, and Taxation108.581.16%133Pollution Prevention and Mitigation107.811.15%301Reproductive Performance of Animals101.501.08%501New and Improved Food Processing Technologies101.181.08%204Plant Product Quality and Utility (Preharvest)100.791.07%702Requirements and Function of Nutrients and Other Food Components100.441.07%311Animal Diseases98.701.05%	001		220.01	2.4070
Protect Food from Contamination by Pathogenic Microorganisms,712Parasites, and Naturally Occurring Toxins182.731.94%212Pathogens and Nematodes Affecting Plants171.651.83%604Marketing and Distribution Practices144.261.54%211Insects, Mites, and Other Arthropods Affecting Plants137.511.46%201Plant Genome, Genetics, and Genetic Mechanisms131.781.40%302Nutrient Utilization in Animals115.101.22%111Conservation and Efficient Use of Water111.031.18%123Management and Sustainability of Forest Resources108.951.16%602Business Management, Finance, and Taxation108.581.16%301Reproductive Performance of Animals101.501.08%501New and Improved Food Processing Technologies101.181.08%204Plant Product Quality and Utility (Preharvest)100.791.07%702Requirements and Function of Nutrients and Other Food Components100.441.07%311Animal Diseases98.701.05%	803		225.27	2.40%
Protect Food from Contamination by Pathogenic Microorganisms,712Parasites, and Naturally Occurring Toxins182.731.94%212Pathogens and Nematodes Affecting Plants171.651.83%604Marketing and Distribution Practices144.261.54%211Insects, Mites, and Other Arthropods Affecting Plants137.511.46%201Plant Genome, Genetics, and Genetic Mechanisms131.781.40%302Nutrient Utilization in Animals115.101.22%111Conservation and Efficient Use of Water111.031.18%123Management and Sustainability of Forest Resources108.951.16%602Business Management, Finance, and Taxation108.581.16%301Reproductive Performance of Animals101.501.08%501New and Improved Food Processing Technologies101.181.08%204Plant Product Quality and Utility (Preharvest)100.791.07%702Requirements and Function of Nutrients and Other Food Components100.441.07%311Animal Diseases98.701.05%	112	Watershed Protection and Management	189.51	2.02%
712Parasites, and Naturally Occurring Toxins182.731.94%212Pathogens and Nematodes Affecting Plants171.651.83%604Marketing and Distribution Practices144.261.54%211Insects, Mites, and Other Arthropods Affecting Plants137.511.46%201Plant Genome, Genetics, and Genetic Mechanisms131.781.40%302Nutrient Utilization in Animals115.101.22%111Conservation and Efficient Use of Water111.031.18%123Management and Sustainability of Forest Resources108.951.16%602Business Management, Finance, and Taxation108.581.16%133Pollution Prevention and Mitigation107.811.15%301Reproductive Performance of Animals101.501.08%501New and Improved Food Processing Technologies101.181.08%204Plant Product Quality and Utility (Preharvest)100.791.07%702Requirements and Function of Nutrients and Other Food Components100.441.07%311Animal Diseases98.701.05%		-		
212Pathogens and Nematodes Affecting Plants171.651.83%604Marketing and Distribution Practices144.261.54%211Insects, Mites, and Other Arthropods Affecting Plants137.511.46%201Plant Genome, Genetics, and Genetic Mechanisms131.781.40%302Nutrient Utilization in Animals115.101.22%111Conservation and Efficient Use of Water111.031.18%123Management and Sustainability of Forest Resources108.951.16%602Business Management, Finance, and Taxation108.581.16%133Pollution Prevention and Mitigation107.811.15%301Reproductive Performance of Animals101.501.08%501New and Improved Food Processing Technologies101.181.08%204Plant Product Quality and Utility (Preharvest)100.791.07%702Requirements and Function of Nutrients and Other Food Components100.441.07%311Animal Diseases98.701.05%	712		182.73	1.94%
604Marketing and Distribution Practices144.261.54%211Insects, Mites, and Other Arthropods Affecting Plants137.511.46%201Plant Genome, Genetics, and Genetic Mechanisms131.781.40%302Nutrient Utilization in Animals115.101.22%111Conservation and Efficient Use of Water111.031.18%123Management and Sustainability of Forest Resources108.951.16%602Business Management, Finance, and Taxation108.581.16%133Pollution Prevention and Mitigation107.811.15%301Reproductive Performance of Animals101.501.08%501New and Improved Food Processing Technologies101.181.08%204Plant Product Quality and Utility (Preharvest)100.791.07%702Requirements and Function of Nutrients and Other Food Components100.441.07%311Animal Diseases98.701.05%	212		171.65	1.83%
201Plant Genome, Genetics, and Genetic Mechanisms131.781.40%302Nutrient Utilization in Animals115.101.22%111Conservation and Efficient Use of Water111.031.18%123Management and Sustainability of Forest Resources108.951.16%602Business Management, Finance, and Taxation108.581.16%133Pollution Prevention and Mitigation107.811.15%301Reproductive Performance of Animals101.501.08%501New and Improved Food Processing Technologies101.181.08%204Plant Product Quality and Utility (Preharvest)100.791.07%702Requirements and Function of Nutrients and Other Food Components100.441.07%311Animal Diseases98.701.05%	604	Marketing and Distribution Practices	144.26	1.54%
302Nutrient Utilization in Animals115.101.22%111Conservation and Efficient Use of Water111.031.18%123Management and Sustainability of Forest Resources108.951.16%602Business Management, Finance, and Taxation108.581.16%133Pollution Prevention and Mitigation107.811.15%301Reproductive Performance of Animals101.501.08%501New and Improved Food Processing Technologies101.181.08%204Plant Product Quality and Utility (Preharvest)100.791.07%702Requirements and Function of Nutrients and Other Food Components100.441.07%311Animal Diseases98.701.05%	211	Insects, Mites, and Other Arthropods Affecting Plants	137.51	1.46%
111Conservation and Efficient Use of Water111.031.18%123Management and Sustainability of Forest Resources108.951.16%602Business Management, Finance, and Taxation108.581.16%133Pollution Prevention and Mitigation107.811.15%301Reproductive Performance of Animals101.501.08%501New and Improved Food Processing Technologies101.181.08%204Plant Product Quality and Utility (Preharvest)100.791.07%702Requirements and Function of Nutrients and Other Food Components100.441.07%311Animal Diseases98.701.05%	201	Plant Genome, Genetics, and Genetic Mechanisms	131.78	1.40%
123Management and Sustainability of Forest Resources108.951.16%602Business Management, Finance, and Taxation108.581.16%133Pollution Prevention and Mitigation107.811.15%301Reproductive Performance of Animals101.501.08%501New and Improved Food Processing Technologies101.181.08%204Plant Product Quality and Utility (Preharvest)100.791.07%702Requirements and Function of Nutrients and Other Food Components100.441.07%311Animal Diseases98.701.05%	302	Nutrient Utilization in Animals	115.10	1.22%
602Business Management, Finance, and Taxation108.581.16%133Pollution Prevention and Mitigation107.811.15%301Reproductive Performance of Animals101.501.08%501New and Improved Food Processing Technologies101.181.08%204Plant Product Quality and Utility (Preharvest)100.791.07%702Requirements and Function of Nutrients and Other Food Components100.441.07%311Animal Diseases98.701.05%	111	Conservation and Efficient Use of Water	111.03	1.18%
133Pollution Prevention and Mitigation107.811.15%301Reproductive Performance of Animals101.501.08%501New and Improved Food Processing Technologies101.181.08%204Plant Product Quality and Utility (Preharvest)100.791.07%702Requirements and Function of Nutrients and Other Food Components100.441.07%311Animal Diseases98.701.05%	123	Management and Sustainability of Forest Resources	108.95	1.16%
301Reproductive Performance of Animals101.501.08%501New and Improved Food Processing Technologies101.181.08%204Plant Product Quality and Utility (Preharvest)100.791.07%702Requirements and Function of Nutrients and Other Food Components100.441.07%311Animal Diseases98.701.05%	602	Business Management, Finance, and Taxation	108.58	1.16%
501New and Improved Food Processing Technologies101.181.08%204Plant Product Quality and Utility (Preharvest)100.791.07%702Requirements and Function of Nutrients and Other Food Components100.441.07%311Animal Diseases98.701.05%	133	Pollution Prevention and Mitigation	107.81	1.15%
204Plant Product Quality and Utility (Preharvest)100.791.07%702Requirements and Function of Nutrients and Other Food Components100.441.07%311Animal Diseases98.701.05%	301	Reproductive Performance of Animals	101.50	1.08%
702Requirements and Function of Nutrients and Other Food Components100.441.07%311Animal Diseases98.701.05%	501	New and Improved Food Processing Technologies	101.18	1.08%
311 Animal Diseases 98.70 1.05%	204	Plant Product Quality and Utility (Preharvest)	100.79	1.07%
	702	Requirements and Function of Nutrients and Other Food Components	100.44	1.07%
040 Measte Affactine Diante $0.7.44$ $4.0.404$	311	Animal Diseases	98.70	1.05%
213 vveeas Affecting Plants 97.41 1.04%	213	Weeds Affecting Plants	97.41	1.04%

72	3 Hazards to Human Health and Safety	81.42	0.87%
60	5 Natural Resource and Environmental Economics	80.98	0.86%
13	5 Aquatic and Terrestrial Wildlife	80.39	0.86%
50	2 New and Improved Food Products	72.64	0.77%
90	3 Communication, Education, and Information Delivery	72.29	0.77%
20	6 Basic Plant Biology	72.08	0.77%
40	3 Waste Disposal, Recycling, and Reuse	69.78	0.74%
61	D Domestic Policy Analysis	69.61	0.74%
13	1 Alternative Uses of Land	66.31	0.71%
20	2 Plant Genetic Resources	62.97	0.67%
12	1 Management of Range Resources	60.66	0.65%
31	5 Animal Welfare/Well-Being and Protection	59.28	0.63%
70	4 Nutrition and Hunger in the Population	57.79	0.61%
70	1 Nutrient Composition of Food	53.81	0.57%
21	5 Biological Control of Pests Affecting Plants	53.31	0.57%
	Human Environmental Issues Concerning Apparel, Textiles, and		
80	4 Residential and Commercial Structures	50.62	0.54%
30	3 Genetic Improvement of Animals	49.75	0.53%
20	3 Plant Biological Efficiency and Abiotic Stresses Affecting Plants	49.31	0.52%
60	7 Consumer Economics	48.41	0.52%
	Ensure Food Products Free of Harmful Chemicals, Including Residues		
71	5	45.27	0.48%
50	, , , , , , , , , , , , , , , , , , , ,	44.11	0.47%
40	2 Engineering Systems and Equipment	40.14	0.43%
60	3 Market Economics	39.85	0.42%
30		39.02	0.42%
10		37.72	0.40%
13	6 Conservation of Biological Diversity	30.61	0.33%
51	1 New and Improved Non-Food Products and Processes	30.19	0.32%
50		29.89	0.32%
90	, 0	29.71	0.32%
13		27.73	0.30%
30		27.72	0.30%
90	o i o i	27.33	0.29%
40	, , , , , , , , , , , , , , , , , , , ,	26.32	0.28%
10	4 Protect Soil from Harmful Effects of Natural Elements	24.95	0.27%

721	Insects and Other Pests Affecting Humans	24.92	0.27%
141	Air Resource Protection and Management	24.40	0.26%
305	Animal Physiological Processes	23.40	0.25%
124	Urban Forestry	22.13	0.24%
609	Economic Theory and Methods	18.57	0.20%
405	Drainage and Irrigation Systems and Facilities	17.41	0.19%
722	Zoonotic Diseases and Parasites Affecting Humans	16.76	0.18%
312	External Parasites and Pests of Animals	16.48	0.18%
134	Outdoor Recreation	15.55	0.17%
606	International Trade and Development	15.00	0.16%
313	Internal Parasites in Animals	11.71	0.12%
125	Agroforestry	11.65	0.12%
304	Animal Genome	10.86	0.12%
404	Instrumentation and Control Systems	9.76	0.10%
214	Vertebrates, Mollusks, and Other Pests Affecting Plants	9.44	0.10%
122	Management and Control of Forest and Range Fires	7.29	0.08%
	Toxic Chemicals, Poisonous Plants, Naturally Occurring Toxins, and		
314	Other Hazards Affecting Animals	7.27	0.08%
103	Management of Saline and Sodic Soils and Salinity	6.46	0.07%
611	Foreign Policy and Programs	4.27	0.05%
512	Quality Maintenance in Storing and Marketing Non-Food Products	2.10	0.02%

Totals

9397.5 100.00%

FTEs by Knowledge Area for 1890 Research

KA Code	KA Text	1890 Res.	Percentages
205	Plant Management Systems	22.73	5.24%
302	Nutrient Utilization in Animals	22.66	5.22%
307	Animal Management Systems	20.78	4.79%
703	Nutrition Education and Behavior	17.94	4.13%
202	Plant Genetic Resources	14.82	3.41%
712	Protect Food from Contamination by Pathogenic Microorganisms, Parasites, and Naturally Occurring Toxins	14.72	3.39%
601	Economics of Agricultural Production and Farm Management	13.70	3.16%
112	Watershed Protection and Management	13.51	3.11%
211	Insects, Mites, and Other Arthropods Affecting Plants	13.36	3.08%
102	Soil, Plant, Water, Nutrient Relationships	12.51	2.88%
201	Plant Genome, Genetics, and Genetic Mechanisms	12.21	2.81%
133	Pollution Prevention and Mitigation	11.30	2.60%
301	Reproductive Performance of Animals	10.61	2.44%
216	Integrated Pest Management Systems	10.31	2.37%
806	Youth Development	10.20	2.35%
212	Pathogens and Nematodes Affecting Plants	9.30	2.14%
604	Marketing and Distribution Practices	8.96	2.06%
502	New and Improved Food Products	7.94	1.83%
215	Biological Control of Pests Affecting Plants	7.70	1.77%
702	Requirements and Function of Nutrients and Other Food Components	7.64	1.76%
724	Healthy Lifestyle	7.40	1.70%
311	Animal Diseases	6.87	1.58%
802	Human Development and Family Well-Being	6.80	1.57%
304	Animal Genome	6.50	1.50%
403	Waste Disposal, Recycling, and Reuse	6.48	1.49%
303	Genetic Improvement of Animals	6.34	1.46%
308	Improved Animal Products (Before Harvest)	6.30	1.45%
111	Conservation and Efficient Use of Water	6.16	1.42%
701	Nutrient Composition of Food	5.92	1.36%
501	New and Improved Food Processing Technologies	5.30	1.22%
203	Plant Biological Efficiency and Abiotic Stresses Affecting Plants	4.89	1.13%

608	Community Resource Planning and Development	4.84	1.11%
610	Domestic Policy Analysis	4.80	1.10%
123	Management and Sustainability of Forest Resources	4.68	1.08%
	Sociological and Technological Change Affecting Individuals, Families,		
803	and Communities	4.62	1.06%
602	Business Management, Finance, and Taxation	4.42	1.02%
503	Quality Maintenance in Storing and Marketing Food Products	4.41	1.01%
305	Animal Physiological Processes	4.37	1.01%
313	Internal Parasites in Animals	4.36	1.01%
206	Basic Plant Biology	4.36	1.00%
	Ensure Food Products Free of Harmful Chemicals, Including Residues		
711	from Agricultural and Other Sources	4.35	1.00%
805	Community Institutions, Health, and Social Services	4.20	0.97%
213	Weeds Affecting Plants	3.83	0.88%
	Human Environmental Issues Concerning Apparel, Textiles, and		
804	Residential and Commercial Structures	3.05	0.70%
131	Alternative Uses of Land	2.85	0.66%
135	Aquatic and Terrestrial Wildlife	2.79	0.64%
609	Economic Theory and Methods	2.65	0.61%
723	Hazards to Human Health and Safety	2.56	0.59%
204	Plant Product Quality and Utility (Preharvest)	2.40	0.55%
801	Individual and Family Resource Management	2.37	0.55%
603	Market Economics	2.31	0.53%
401	Structures, Facilities, and General Purpose Farm Supplies	2.12	0.49%
721	Insects and Other Pests Affecting Humans	2.11	0.48%
124	Urban Forestry	2.09	0.48%
132	Weather and Climate	2.06	0.47%
134	Outdoor Recreation	1.86	0.43%
121	Management of Range Resources	1.80	0.41%
104	Protect Soil from Harmful Effects of Natural Elements	1.73	0.40%
125	Agroforestry	1.61	0.37%
103	Management of Saline and Sodic Soils and Salinity	1.56	0.36%
504	Home and Commercial Food Service	1.46	0.34%
136	Conservation of Biological Diversity	1.33	0.31%
402	Engineering Systems and Equipment	1.17	0.27%
605	Natural Resource and Environmental Economics	1.10	0.25%

60	7 Consumer Economics	0.91	0.21%
61	Foreign Policy and Programs	0.86	0.20%
10	Appraisal of Soil Resources	0.84	0.19%
14	Air Resource Protection and Management	0.78	0.18%
	Toxic Chemicals, Poisonous Plants, Naturally Occurring Toxins, and		
31	Other Hazards Affecting Animals	0.70	0.16%
51	New and Improved Non-Food Products and Processes	0.42	0.10%
312	2 External Parasites and Pests of Animals	0.35	0.08%
40	5 Drainage and Irrigation Systems and Facilities	0.30	0.07%
704	Nutrition and Hunger in the Population	0.30	0.07%
30	6 Environmental Stress in Animals	0.22	0.05%
903	3 Communication, Education, and Information Delivery	0.20	0.05%
404	Instrumentation and Control Systems	0.15	0.03%
31	5 Animal Welfare/Well-Being and Protection	0.12	0.03%
72	2 Zoonotic Diseases and Parasites Affecting Humans	0.02	0.00%
12	2 Management and Control of Forest and Range Fires	0.00	0.00%
21	Vertebrates, Mollusks, and Other Pests Affecting Plants	0.00	0.00%
512	2 Quality Maintenance in Storing and Marketing Non-Food Products	0.00	0.00%
60	5 International Trade and Development	0.00	0.00%
90	I Program and Project Design, and Statistics	0.00	0.00%
902	2 Administration of Projects and Programs	0.00	0.00%

Totals

434.2 100.00%

FTEs by Knowledge Areas for 1890 Extension

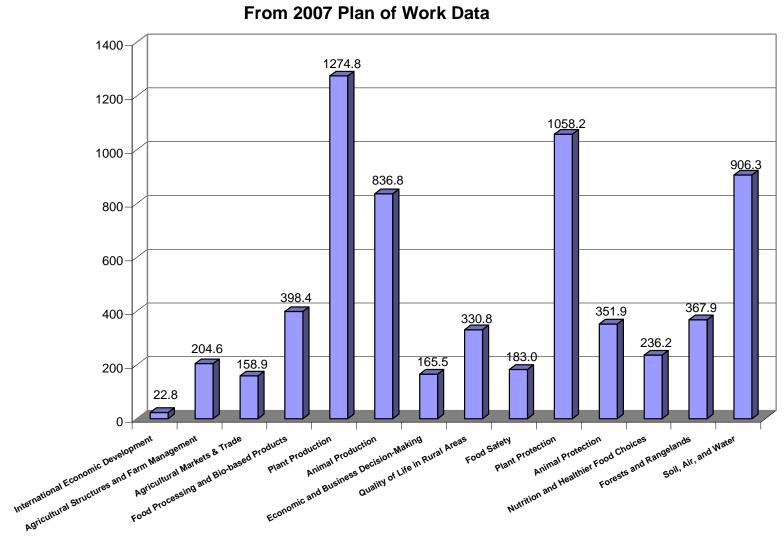
KA Code	KA Text	1890 Ext.	Percentages
806	Youth Development	101.84	17.18%
802	Human Development and Family Well-Being	50.68	8.55%
724	Healthy Lifestyle	28.61	4.83%
608	Community Resource Planning and Development	27.55	4.65%
703	Nutrition Education and Behavior	27.26	4.60%
801	Individual and Family Resource Management	25.23	4.26%
205	Plant Management Systems	24.83	4.19%
601	Economics of Agricultural Production and Farm Management	20.17	3.40%
602	Business Management, Finance, and Taxation	20.04	3.38%
102	Soil, Plant, Water, Nutrient Relationships	16.11	2.72%
805	Community Institutions, Health, and Social Services	15.68	2.65%
	Sociological and Technological Change Affecting Individuals, Families,		
803	and Communities	14.25	2.40%
604	Marketing and Distribution Practices	13.90	2.34%
307	Animal Management Systems	12.75	2.15%
211	Insects, Mites, and Other Arthropods Affecting Plants	8.81	1.49%
301	Reproductive Performance of Animals	8.68	1.46%
004	Human Environmental Issues Concerning Apparel, Textiles, and	7 70	4.040/
804	Residential and Commercial Structures Protect Food from Contamination by Pathogenic Microorganisms,	7.78	1.31%
712	Parasites, and Naturally Occurring Toxins	7.78	1.31%
302	Nutrient Utilization in Animals	7.34	1.24%
702	Requirements and Function of Nutrients and Other Food Components	7.10	1.20%
212	Pathogens and Nematodes Affecting Plants	6.93	1.17%
123	Management and Sustainability of Forest Resources	6.64	1.12%
213	Weeds Affecting Plants	6.55	1.10%
311	Animal Diseases	6.28	1.06%
723	Hazards to Human Health and Safety	6.25	1.05%
501	New and Improved Food Processing Technologies	5.92	1.00%
201	Plant Genome, Genetics, and Genetic Mechanisms	5.47	0.92%
607	Consumer Economics	5.31	0.90%
605	Natural Resource and Environmental Economics	4.67	0.79%
203	Plant Biological Efficiency and Abiotic Stresses Affecting Plants	4.66	0.79%
_,,,			2270

303	Genetic Improvement of Animals	4.64	0.78%
111	Conservation and Efficient Use of Water	4.45	0.75%
216	Integrated Pest Management Systems	4.41	0.74%
701	Nutrient Composition of Food	4.04	0.68%
308	Improved Animal Products (Before Harvest)	3.73	0.63%
206	Basic Plant Biology	3.70	0.62%
704	Nutrition and Hunger in the Population	3.45	0.58%
131	Alternative Uses of Land	3.31	0.56%
610	Domestic Policy Analysis	2.90	0.49%
609	Economic Theory and Methods	2.85	0.48%
204	Plant Product Quality and Utility (Preharvest)	2.63	0.44%
504	Home and Commercial Food Service	2.55	0.43%
403	Waste Disposal, Recycling, and Reuse	2.45	0.41%
402	Engineering Systems and Equipment	2.39	0.40%
903	Communication, Education, and Information Delivery	2.38	0.40%
133	Pollution Prevention and Mitigation	2.18	0.37%
124	Urban Forestry	2.03	0.34%
215	Biological Control of Pests Affecting Plants	2.01	0.34%
401	Structures, Facilities, and General Purpose Farm Supplies	1.99	0.34%
112	Watershed Protection and Management	1.98	0.33%
901	Program and Project Design, and Statistics	1.94	0.33%
502	New and Improved Food Products	1.81	0.31%
603	Market Economics	1.67	0.28%
313	Internal Parasites in Animals	1.66	0.28%
134	Outdoor Recreation	1.58	0.27%
315	Animal Welfare/Well-Being and Protection	1.52	0.26%
	Ensure Food Products Free of Harmful Chemicals, Including Residues		
711	from Agricultural and Other Sources	1.46	0.25%
125	Agroforestry	1.41	0.24%
135	Aquatic and Terrestrial Wildlife	1.41	0.24%
202	Plant Genetic Resources	1.37	0.23%
404	Instrumentation and Control Systems	1.11	0.19%
503	Quality Maintenance in Storing and Marketing Food Products	1.03	0.17%
312	External Parasites and Pests of Animals	1.01	0.17%
136	Conservation of Biological Diversity	0.98	0.17%
141	Air Resource Protection and Management	0.90	0.15%

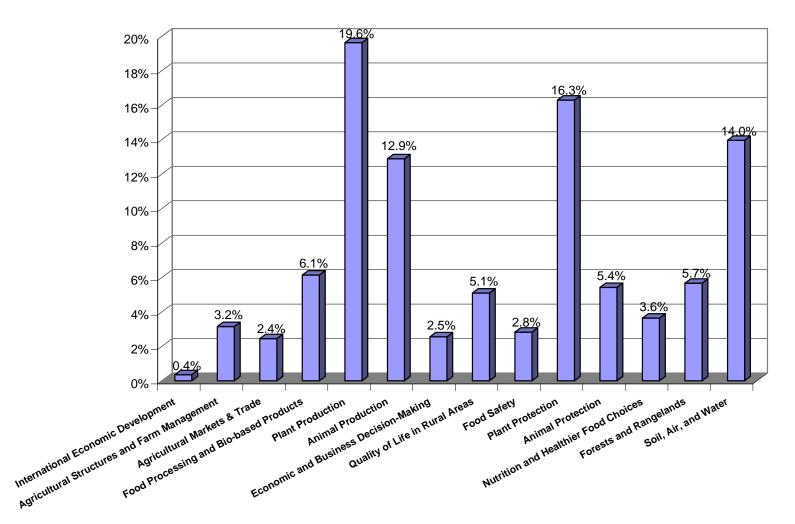
132	Weather and Climate	0.88	0.15%
305	Animal Physiological Processes	0.87	0.15%
121	Management of Range Resources	0.80	0.13%
721	Insects and Other Pests Affecting Humans	0.80	0.13%
405	Drainage and Irrigation Systems and Facilities	0.79	0.13%
104	Protect Soil from Harmful Effects of Natural Elements	0.66	0.11%
511	New and Improved Non-Food Products and Processes	0.47	0.08%
214	Vertebrates, Mollusks, and Other Pests Affecting Plants	0.43	0.07%
306	Environmental Stress in Animals	0.37	0.06%
101	Appraisal of Soil Resources	0.27	0.05%
722	Zoonotic Diseases and Parasites Affecting Humans	0.20	0.03%
103	Management of Saline and Sodic Soils and Salinity	0.10	0.02%
902	Administration of Projects and Programs	0.10	0.02%
	Toxic Chemicals, Poisonous Plants, Naturally Occurring Toxins, and		
314	Other Hazards Affecting Animals	0.05	0.01%
512	Quality Maintenance in Storing and Marketing Non-Food Products	0.05	0.01%
611	Foreign Policy and Programs	0.03	0.00%
122	Management and Control of Forest and Range Fires	0.00	0.00%
304	Animal Genome	0.00	0.00%
606	International Trade and Development	0.00	0.00%

Totals

592.8 100.00%

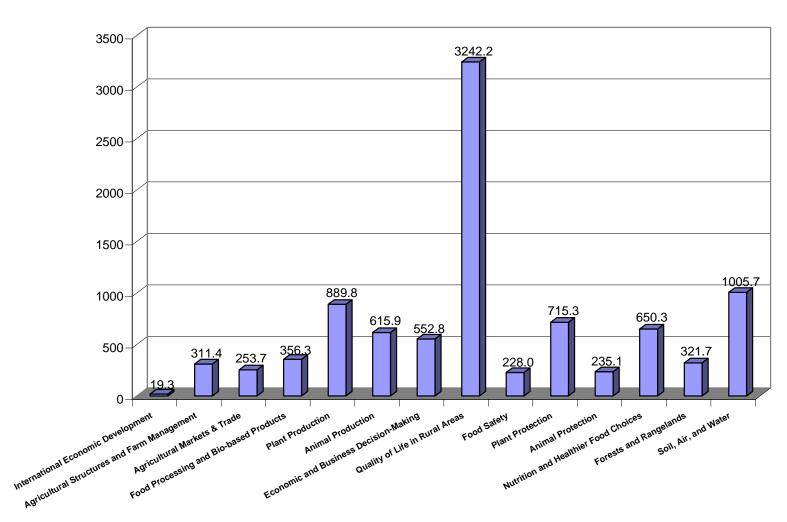


Total FTEs 1862 Research Portfolio From 2007 Plan of Work Data



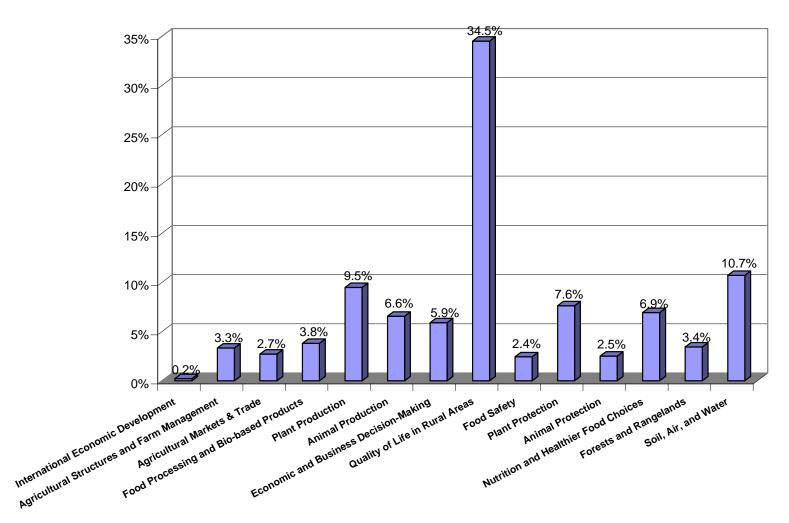
Percentage of FTEs in 1862 Research Portfolio From 2007 Plan of Work Data

65

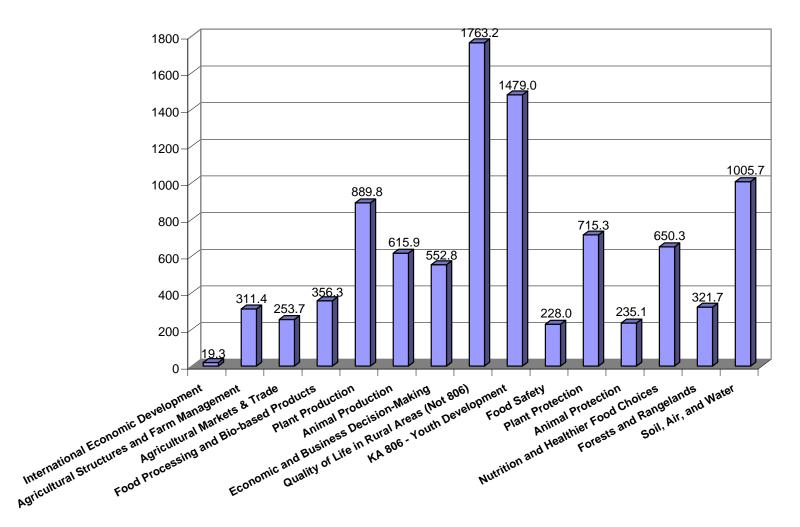


Total FTEs 1862 Extension Portfolio From 2007 Plan of Work Data

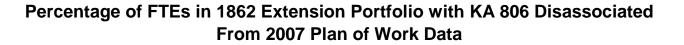
66

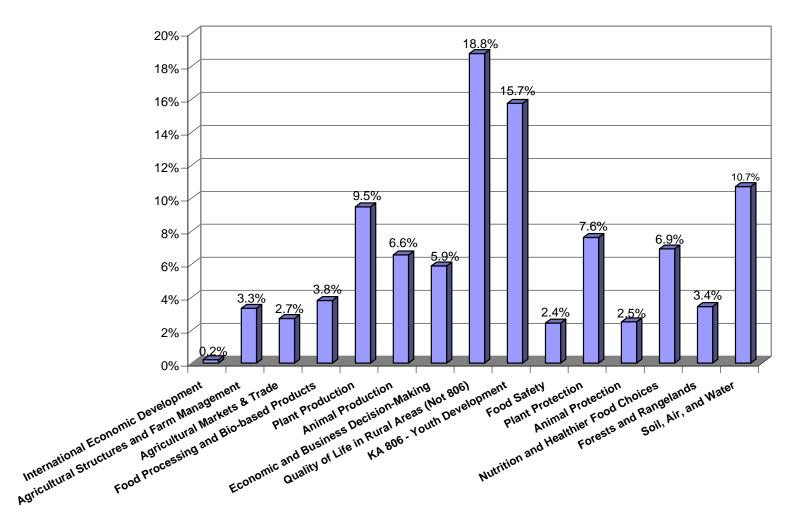


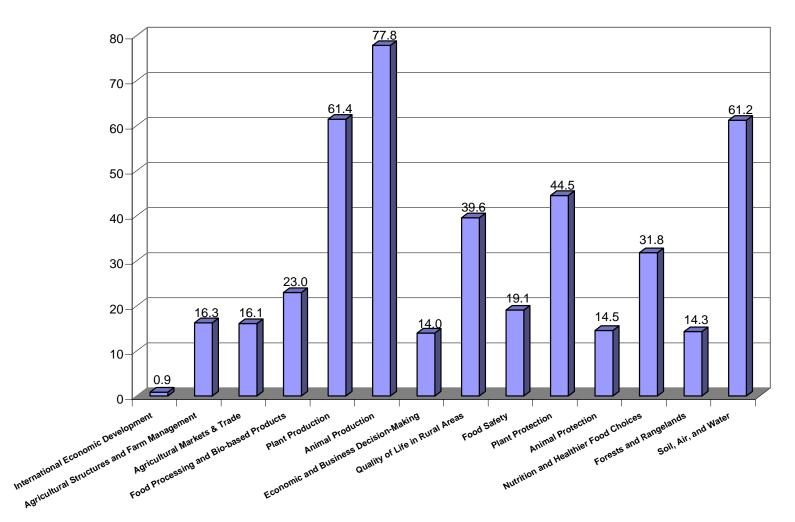
Percentage of FTEs in 1862 Extension Portfolio From 2007 Plan of Work Data



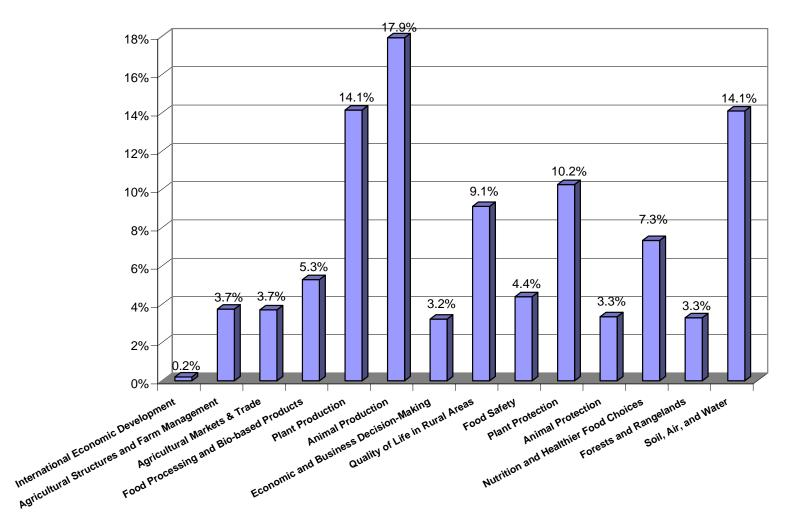
Total FTEs 1862 Extension Portfolio with KA 806 Disassociated From 2007 Plan of Work Data





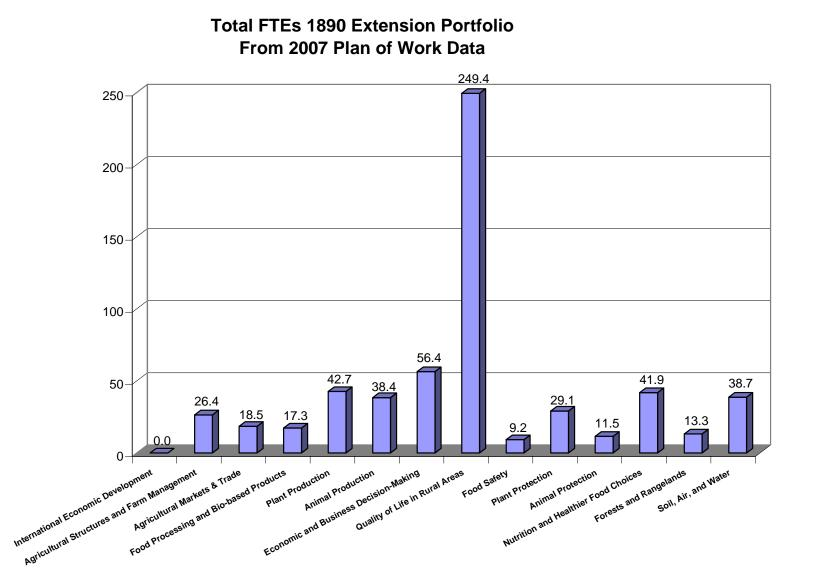


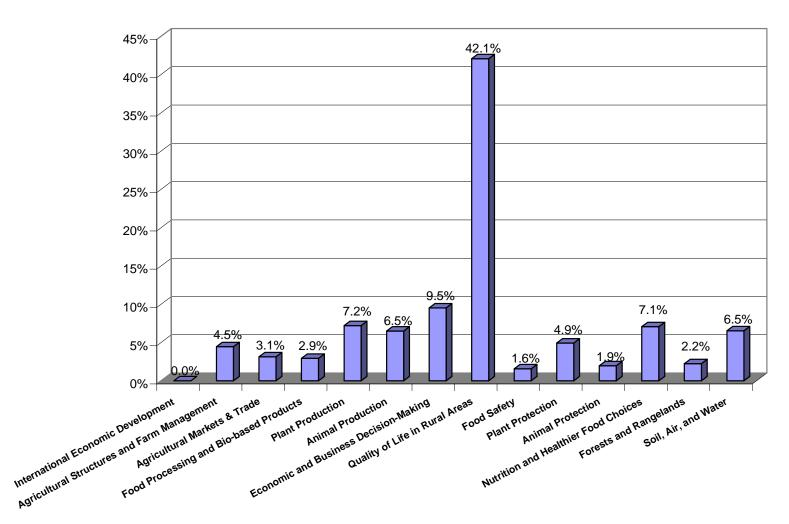
Total FTEs 1890 Research Portfolio From 2007 Plan of Work Data



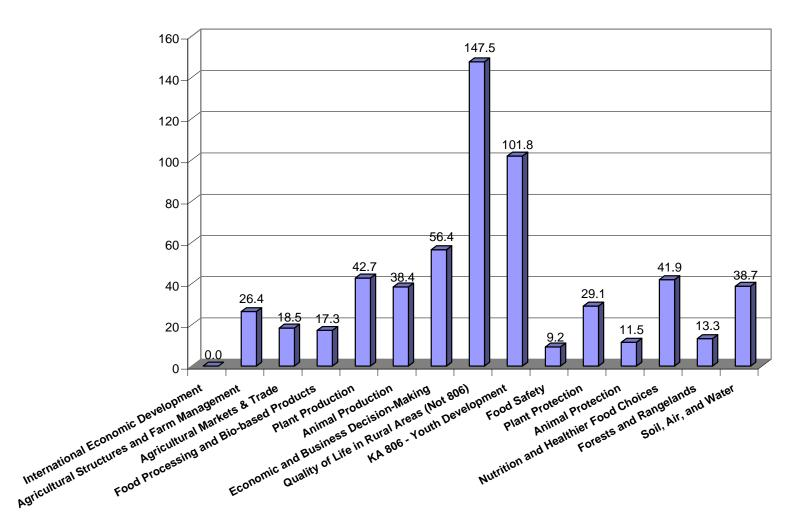
Percentage of FTEs in 1890 Research Portfolio From 2007 Plan of Work Data

71

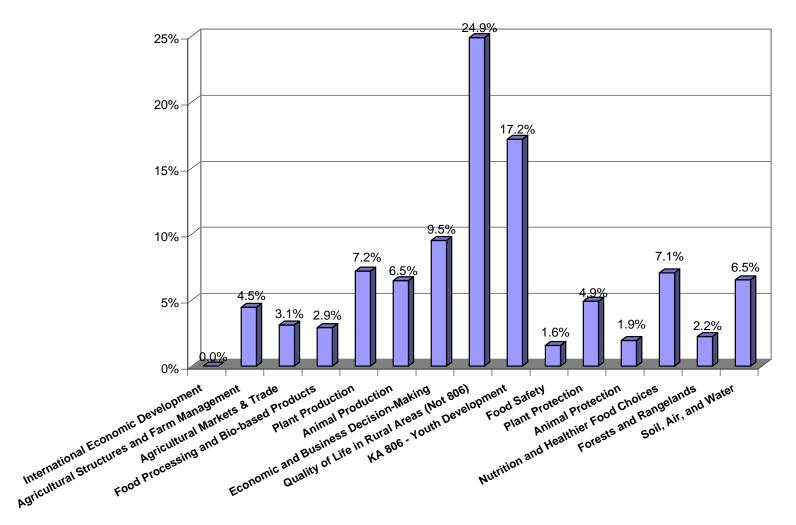




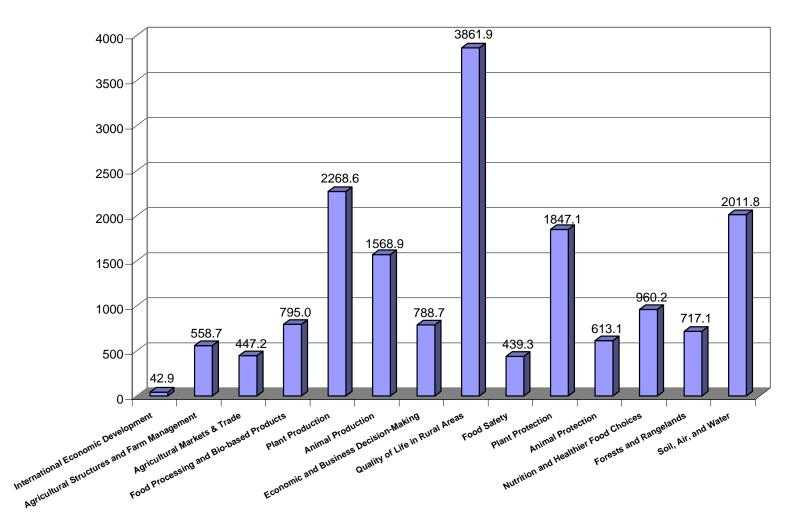
Percentage of FTEs in 1890 Extension Portfolio From 2007 Plan of Work



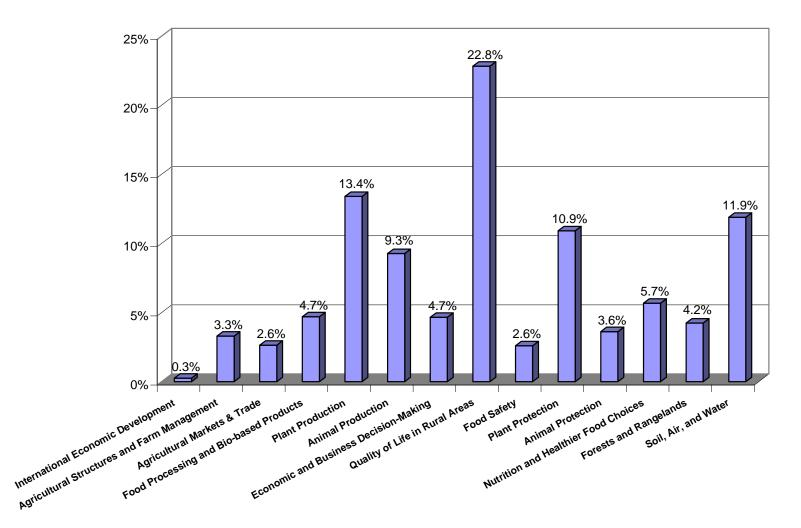
Total FTEs 1890 Extension Portfolio From 2007 Plan of Work Data



Percentage of FTEs in 1890 Extension Portfolio From 2007 Plan of Work



Total FTEs All Formula Funds Portfolio From 2007 Plan of Work Data

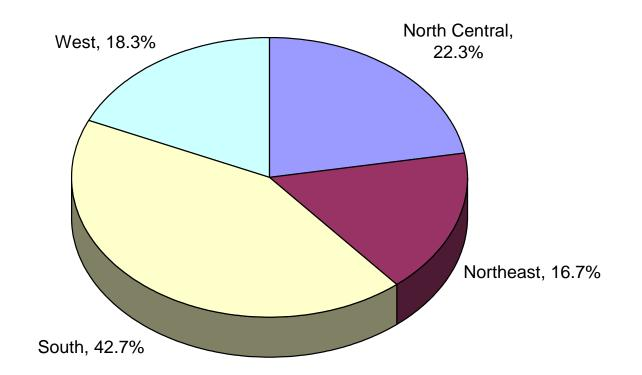


Percentage of FTEs in All Formula Funds Portfolio From 2007 Plan of Work Data

Percentage of FTEs within Regions to CSREES Portfolios

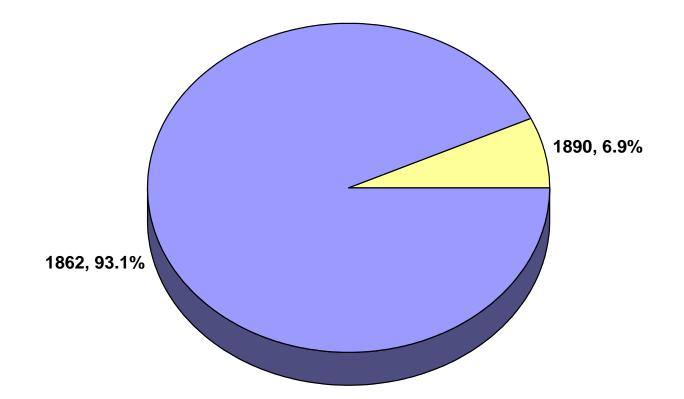
Portfolio	North Central	Northeast	South	West	Overall
International Economic Development	0.41%	0.18%	0.18%	0.31%	0.25%
Agricultural Structures and Farm Management	3.65%	5.50%	2.83%	1.90%	3.29%
Agricultural Markets & Trade	2.38%	4.02%	2.81%	1.29%	2.64%
Food Processing and Bio-based Products	5.30%	5.21%	4.53%	3.99%	4.72%
Plant Production	13.11%	7.20%	12.56%	20.89%	13.31%
Animal Production	11.09%	8.00%	10.06%	6.15%	9.23%
Economic and Business Decision-Making	5.49%	7.54%	4.38%	2.24%	4.77%
Quality of Life in Rural Areas	22.93%	21.26%	26.43%	15.92%	22.86%
Food Safety	1.87%	2.86%	2.94%	2.51%	2.61%
Plant Protection	8.45%	12.31%	9.80%	14.96%	10.86%
Animal Protection	4.21%	4.56%	3.45%	2.34%	3.60%
Nutrition and Healthier Food Choices	5.74%	4.95%	5.52%	6.69%	5.69%
Forests and Rangelands	4.30%	3.78%	3.54%	6.32%	4.26%
Soil, Air, and Water	11.07%	12.63%	10.97%	14.48%	11.91%
Totals	100.00%	100.00%	100.00%	100.00%	100.00%

Numbers in **Bold** are outside the standard deviation

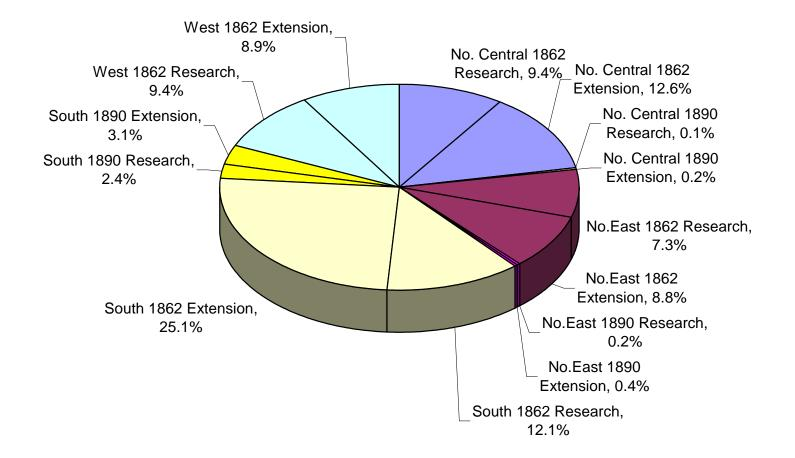


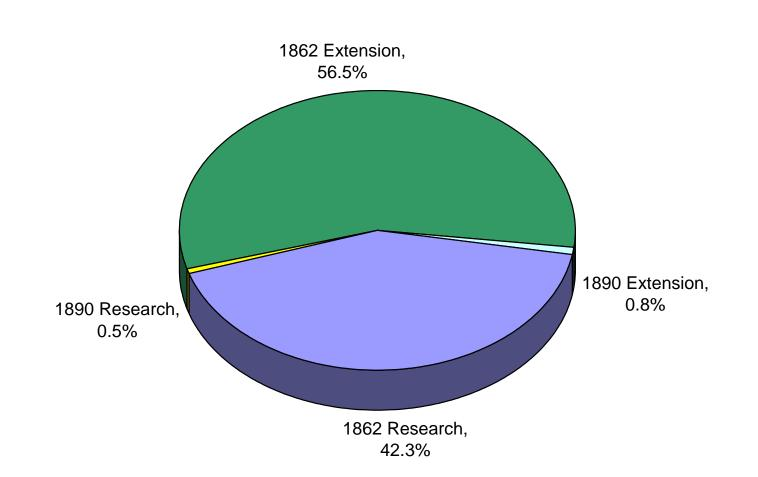
Percentage of FTEs by Region



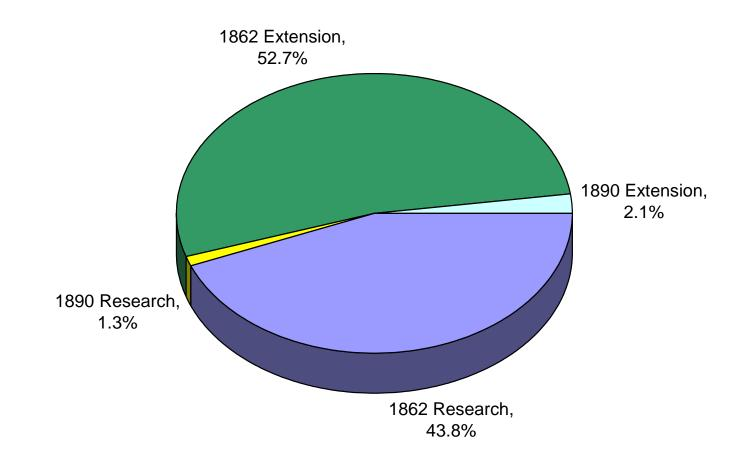


FTEs by Region and Funding Line

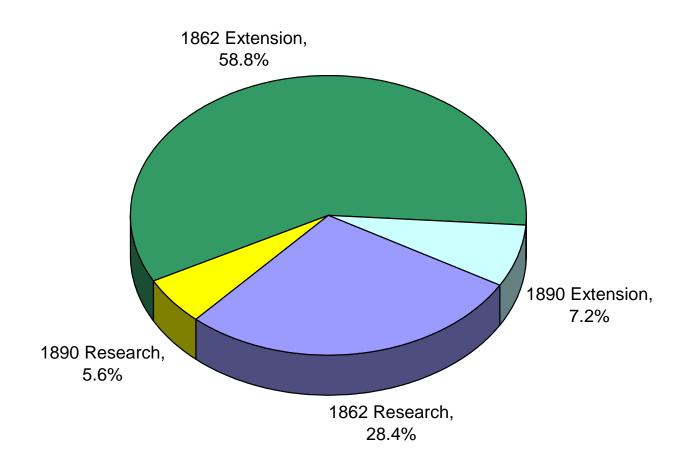




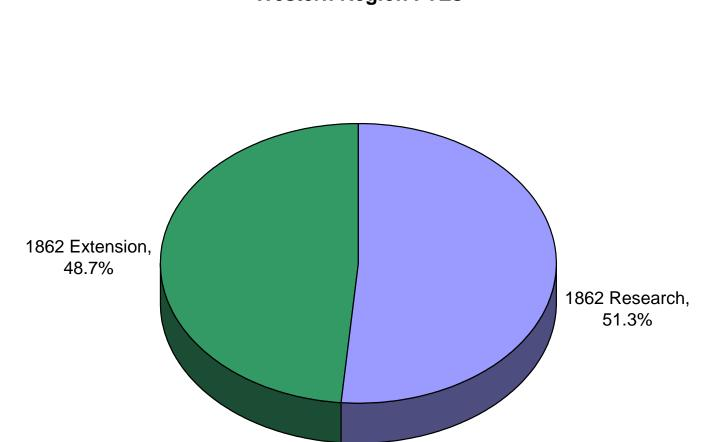
North Central Region FTEs



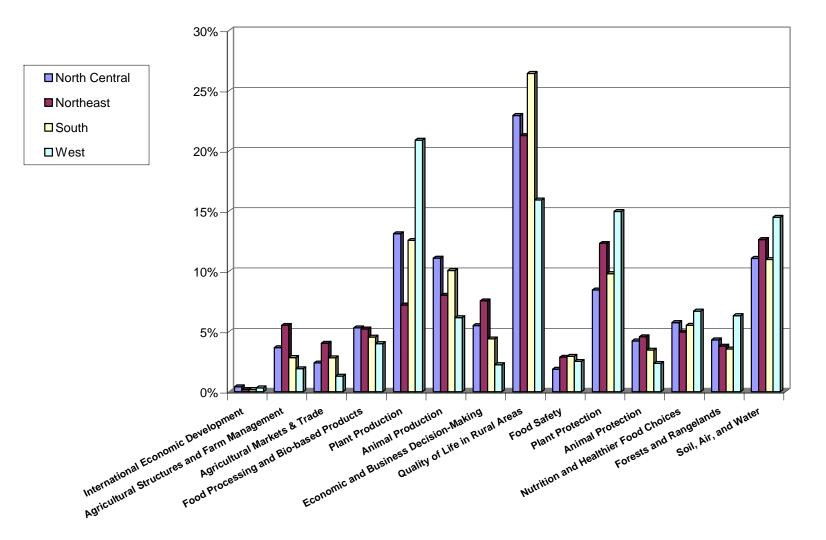
Northeast Region FTEs



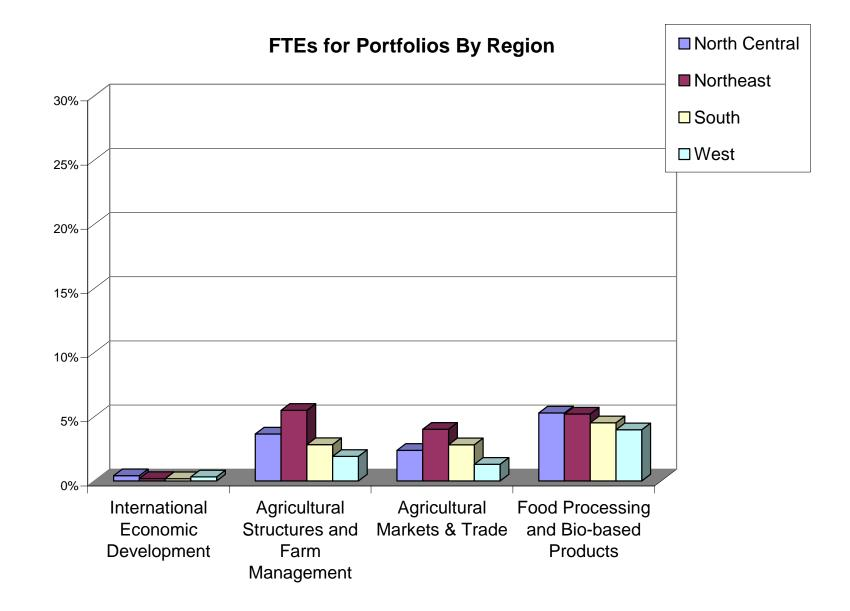
Southern Region FTEs

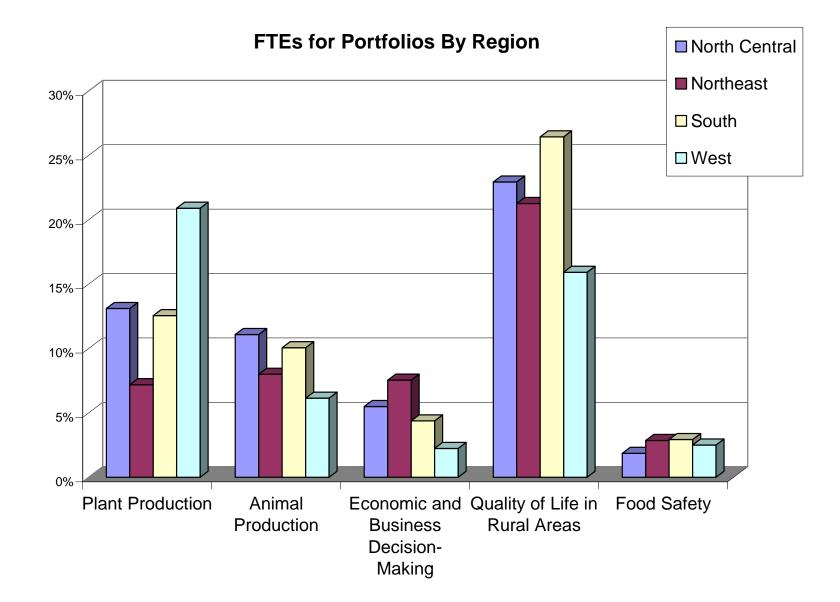


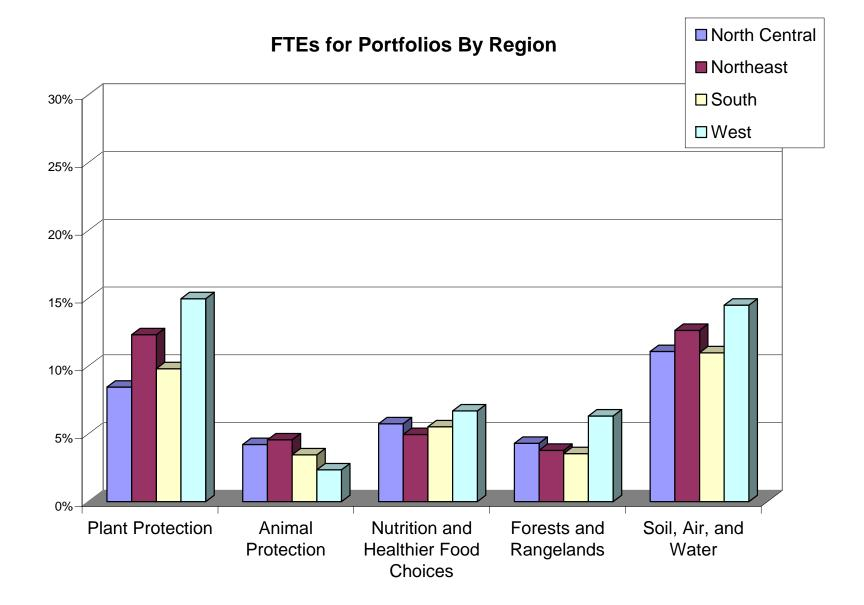
Western Region FTEs



FTEs by Region for CSREES Portfolios







Appendix E – Extension Direct and Indirect Contact Methods from the 2007-2011 Plan of Work

Extension Direct Contact Methods	Number	Percentage
Education Classes	639	63%
Workshops	697	68%
Group Discussion	539	53%
One on One Intervention	554	54%
Demonstrations	514	50%
Other	473	46%

Extension Indirect Contact Methods	Number	Percentage
Public Service Announcements	334	33%
Billboards	31	3%
Newsletters	654	64%
TV Media Programs	297	29%
Web Sites	640	63%
Other	515	51%

Number Of State Defined Programs = 1018

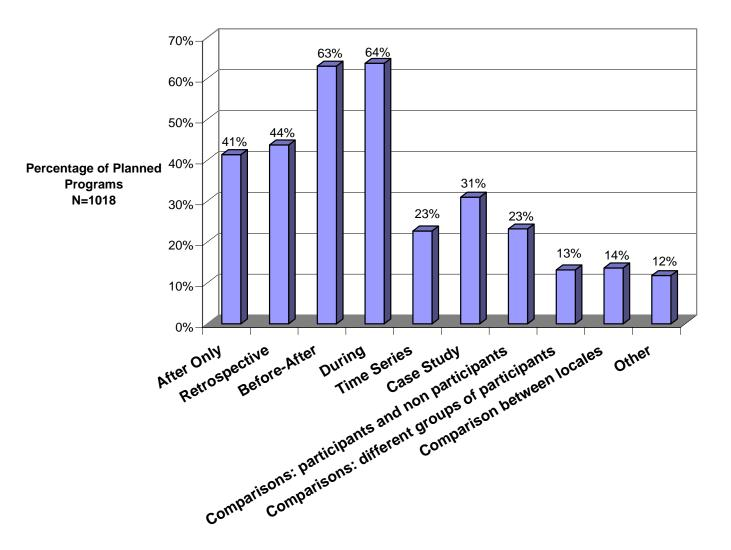
Extension Direct Contacts (nearest thousand)

Year	Adult	Youth	
2007	17,187,000	9,132,000	
2008	17,358,000	9,274,000	
2009	17,594,000	9,449,000	
2010	17,373,000	9,616,000	
2011	17,970,000	9,792,000	

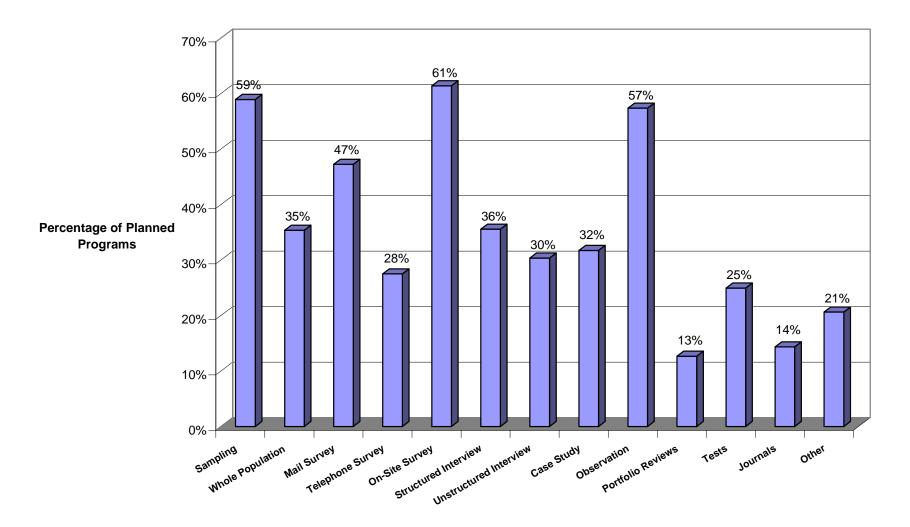
Appendix F – Evaluation Studies and Data Collection Methodologies

Evaluation Studies	Number	Percent
After Only	421	41%
Retrospective	445	44%
Before-After	641	63%
During	648	64%
Time Series	231	23%
Case Study	315	31%
Comparisons between program participants and non participants	236	23%
Comparisons between different groups of participants	134	13%
Comparison between locales	139	14%
Other	120	12%

Data Collection Methods	Number	Percent
Sampling	600	59%
Whole Population	360	35%
Mail Survey	481	47%
Telephone Survey	280	28%
On-Site Survey	625	61%
Structured Interview	362	36%
Unstructured Interview	309	30%
Case Study	323	32%
Observation	584	57%
Portfolio Reviews	129	13%
Tests	254	25%
Journals	146	14%
Other	210	21%



Evaluation Studies Planned



Evaluation Data Collection Methods