Overview of groundfish fisheries management in the Bering Sea



David Ackley NMFS AKR

Main points

- 1. Historical timeline
- 2. Major fisheries and Total Allowable Catch
- 3. Seasons
- 4. Closure areas and prohibited species limits.
- 5. Prohibited species bycatch.
- 6. Annual species catch by area.

NMFS Alaska Region and Alaska Fisheries Science Center online data sources.

- NMFS Alaska Region main page: <u>http://www.fakr.noaa.gov/</u>.
- Groundfish fisheries news, outlook, reports and catch statistics with links to regulations: <u>http://www.fakr.noaa.gov/sustainablefisheries/default.htm</u>.
- Catch statistics, 1991 2005: <u>http://www.fakr.noaa.gov/sustainablefisheries/catchstats.htm</u>. Links in each year include detailed catch statistics, annual harvest specifications, status of fisheries (including closures), and halibut IFQ and CDQ reports.
- Information on specific management programs on the main page include: American Fisheries Act (AFA), Community Development Quota (CDQ), open-access groundfish fisheries, and crab management.
- Fishery regulations are available at the following link: <u>http://www.fakr.noaa.gov/regs/summary.htm</u>.
- In-season management Annual reports, 2002 2004: <u>http://www.fakr.noaa.gov/sustainablefisheries/inseason/2004report.pdf</u>.
- Stock assessment reports: <u>http://www.afsc.noaa.gov/refm/stocks/assessments.htm</u>
- Observer database spatial displays: <u>http://www.afsc.noaa.gov/refm/observers/dataspatial/dataspatial.htm</u>

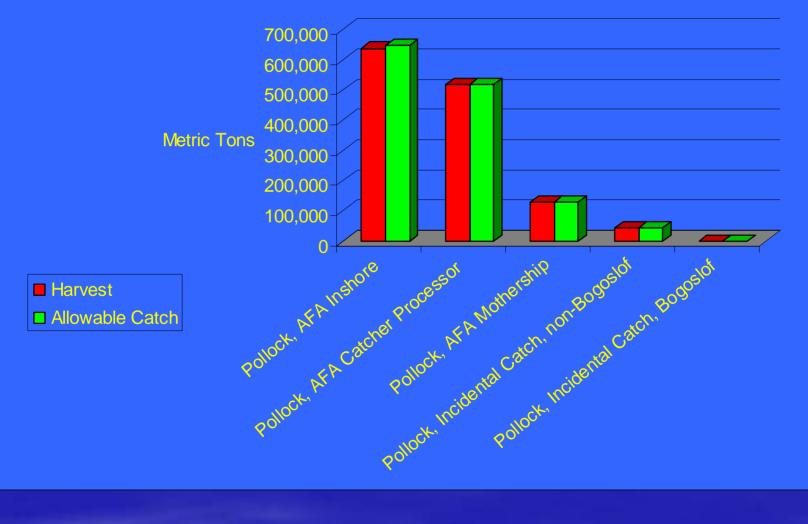
Brief timeline of groundfish management measures in the Bering Sea

- Mid-1950's 1990 Foreign and joint-venture fisheries were dominant.
- 1976 The Magnuson Fishery Conservation Act was enacted and gave management of the EEZ (3 – 200 miles) to the US.
- 1990 Fleet composed entirely of domestic vessels.
- 1991 Herring Savings Areas established.
- 1992 Steller sea lion buffers established, Western Alaska CDQ program (pollock) begun.
- 1993 Sablefish IFQ.
- 1995 Pribilof Islands Habitat Conservation Area, Chum Salmon Savings Area, Chinook Salmon Savings Area.
- 1996 Red King Crab Savings Area.
- 1997 Nearshore Bristol Bay Trawl Closure Area, LLP program.
- 1998 Multi-species CDQ.
- 1999 American Fisheries Act.
- 2003 Steller sea lion protection measures.

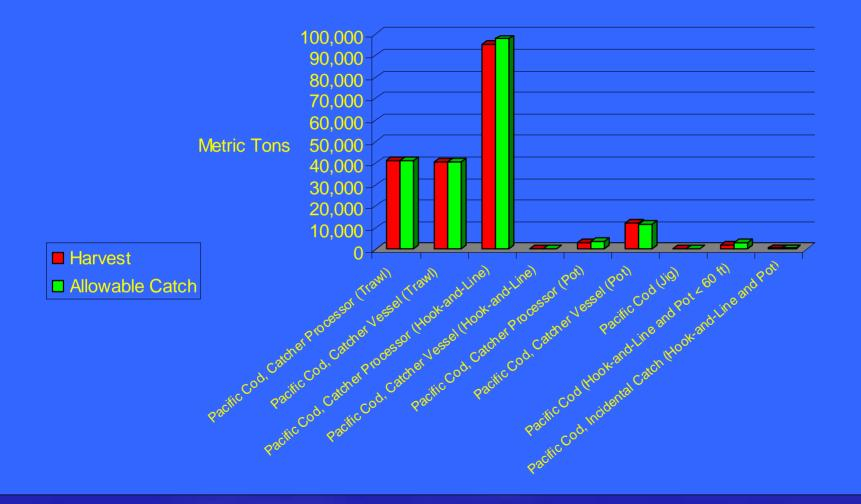
Groundfish fisheries in the Bering Sea

- Pollock directed fishery pelagic trawl only on AFA certified vessels. Includes Catcher/Processor (CP), mothership, and shoreside coop allocations.
- Pacific cod fishery Jig, Hook & Line CP, Hook & Line Catcher Vessel(CV), Pot CP, Pot CV, Fixed gear CV < 60', Trawl CP, Trawl CV.
- Sablefish Hook & Line and Pot; Trawl (as bycatch).
- Non-gear specific (primarily trawl) Greenland turbot, Atka mackerel, Pacific Ocean perch, Alaska plaice, Arrowtooth flounder, Flathead sole, Northern rockfish, Rougheye rockfish, Shortraker Rockfish, Rocksole, Yellowfin sole, Other flatfish, Other rockfish, Squid, Other species.
 CDQ fisheries (10% of total pollock, 7.5% other species).

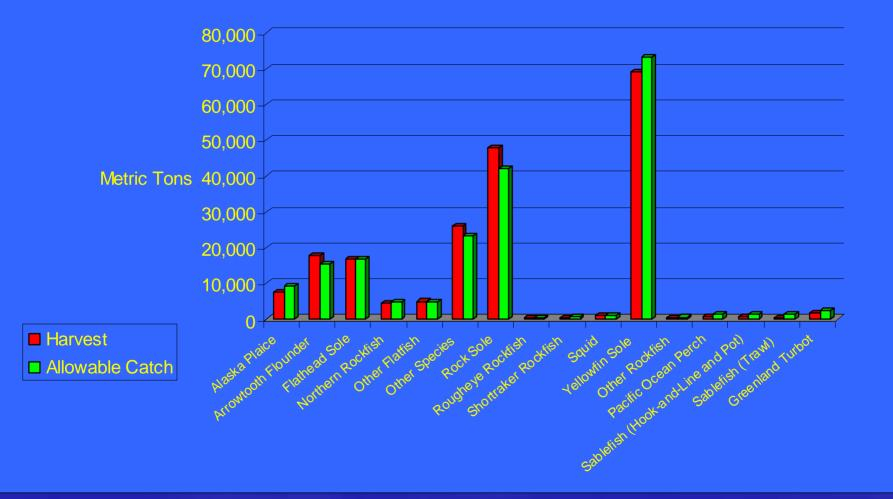
Pollock allowable catch and harvest, 2004



Pacific cod allowable catch and harvest, 2004



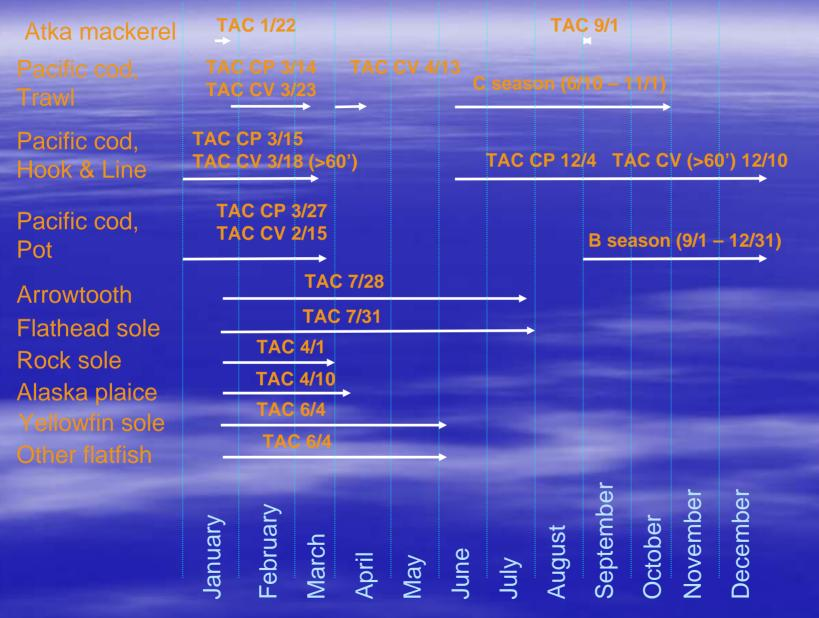
Other groundfish allowable catch and harvest, 2004



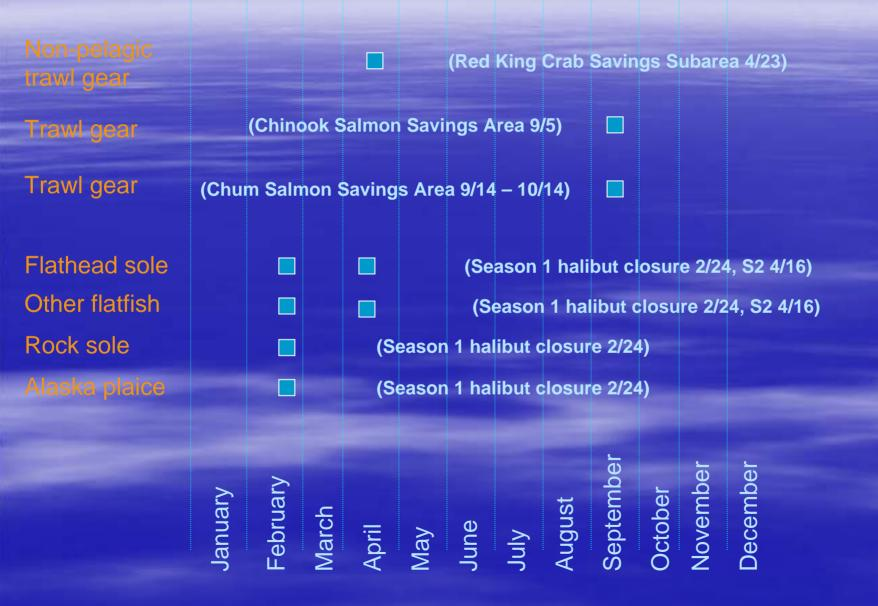
Seasonal fisheries in the Bering Sea (2004 seasons as example).

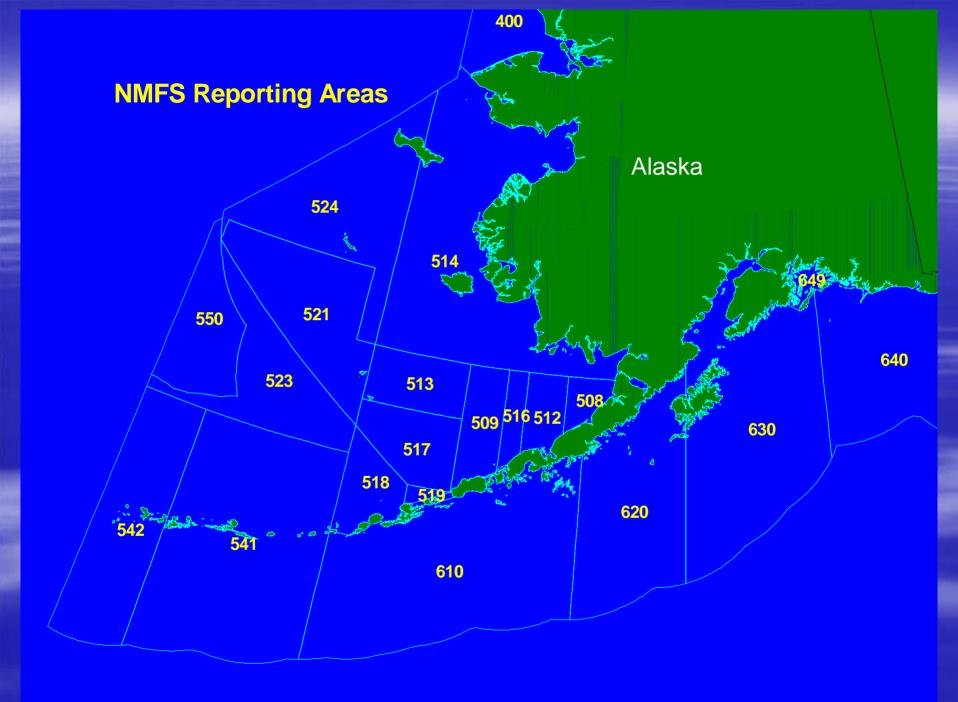
Pollock	A season (1/20 – 6/10) B season (6/10 – 11/1)
Atka mackerel	A season (1/20 – 4/15) B season (9/1 – 11/1)
Pacific cod, Trawl	A season (1/20 – 4/1) B season (4/1 – 6/10) C season (6/10 – 11/1)
Pacific cod, Hook & Line	A season (1/1 – 6/10) B season (6/10 – 12/31)
Pacific cod, Pot	A season (1/1 – 6/10) B season (9/1 – 12/31)
Pacific cod, Jig	A season (1/1 – 4/30) B season (4/30 – 8/31) C season (8/31 – 12/31)
	January February March April May June June June June Dure September Cotober November December

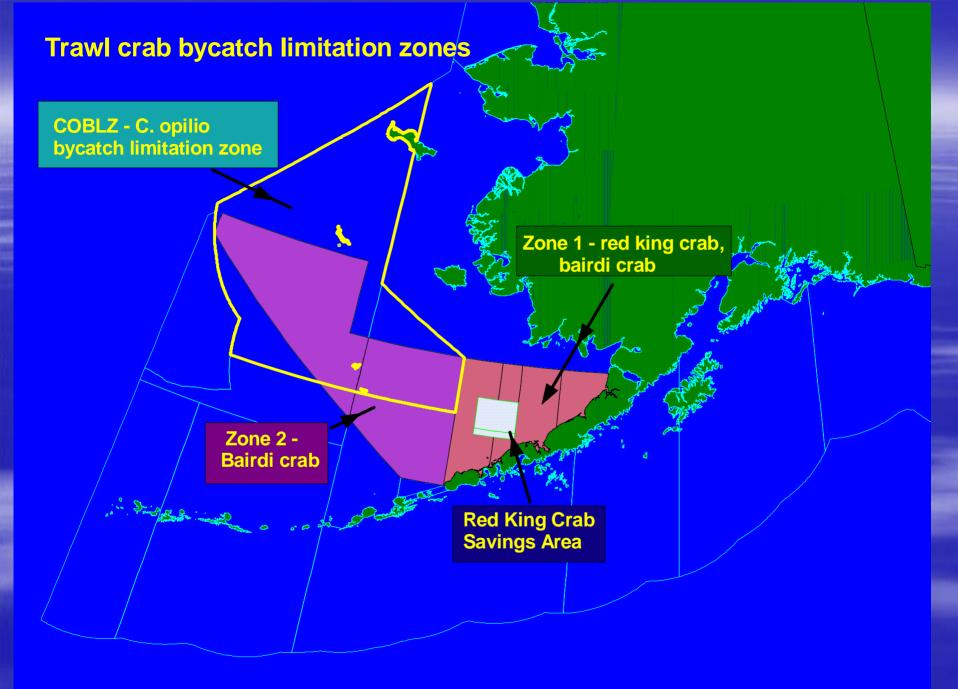
Total Allowable Catch (TAC) fishery closures in the Bering Sea (examples from 2004).



Prohibited species fishery closures in the Bering Sea (examples from 2004).







Crab Prohibited Species Catch (PSC) limits, 2004 (further allocated by target fishery under these limits).

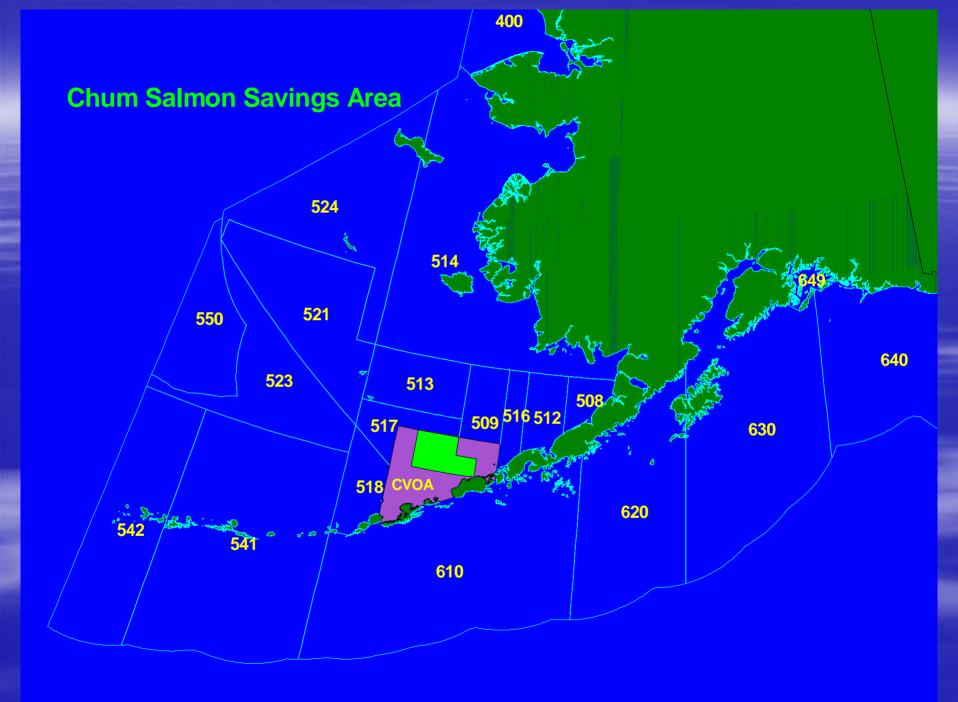
- Zone 1, Red king crab bycatch by trawlers limit = 182,225 crab.
- Zone 1, C. bairdi (Tanner) crab bycatch by trawlers – limit = 906,500 crab.
- Zone 2, C. bairdi (Tanner) crab bycatch by trawlers – limit = 2,747,250 crab.
- COBLZ, C. opilio (Snow) crab bycatch by trawlers
 limit = 4,023,750 crab.



Sand of the internet

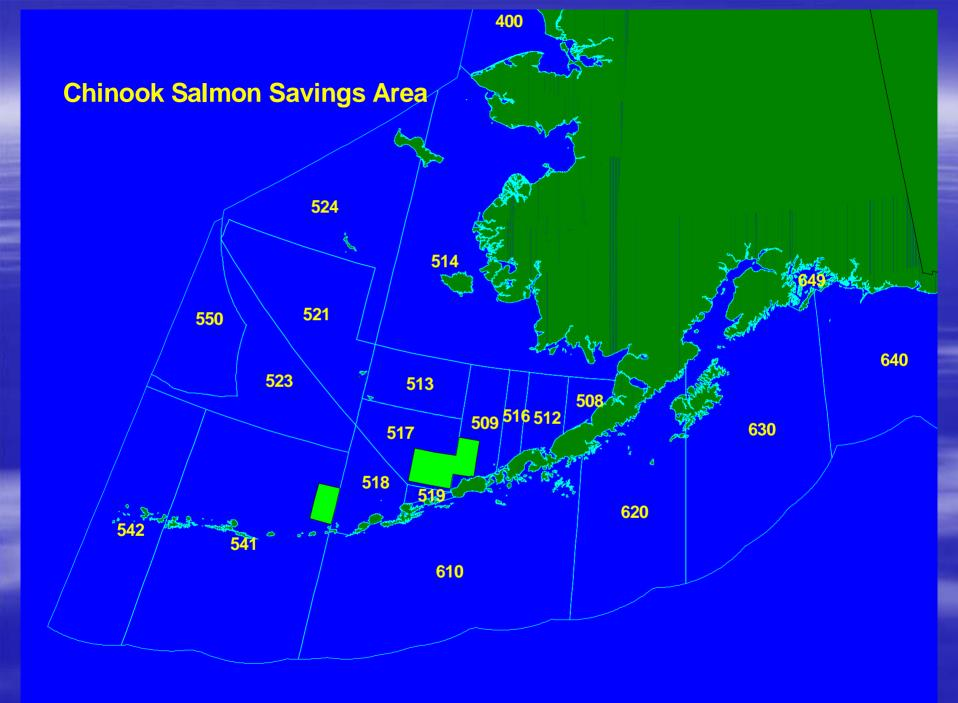
Pribilof Island Area Habitat Conservation Zone Closed to trawling Nearshore Bristol Bay Trawl Closure Area Closed to trawling

Steller lion conservation area (SCA) Trawling harvest limitations



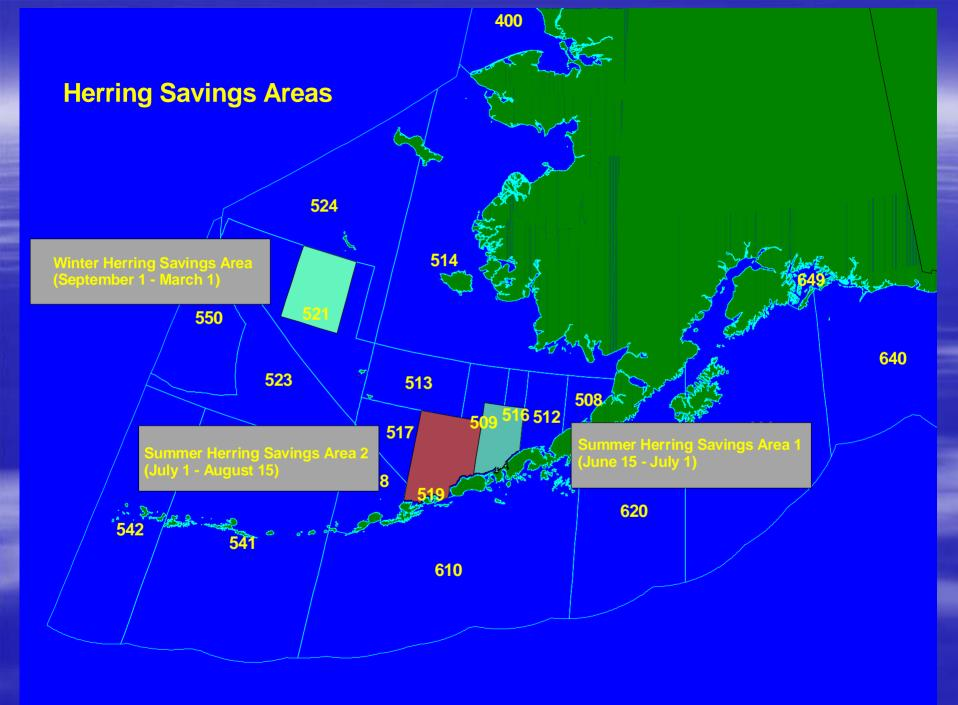
Chum salmon Prohibited Species Catch (PSC) limits established for 2005.

- Chum Salmon Savings Area is closed to trawling August 1 – August 31 annually.
 Other salmon bycaught in the Catcher Vessel Operational Area (CVOA) by trawlers between August 15 and October 14 count toward closure.
- Limit of 42,000 fish will close the Chum Salmon Savings Area.



Chinook salmon Prohibited Species Catch (PSC) limits established for 2005.

- Applies to chinook salmon bycaught by pelagic trawl vessels.
- Limit of 29,000 chinook closes the Chinook Salmon Savings Area, January 1 – April 15 and September 1 – December 31.



Herring Prohibited Species Catch (PSC) limits established for 2005.

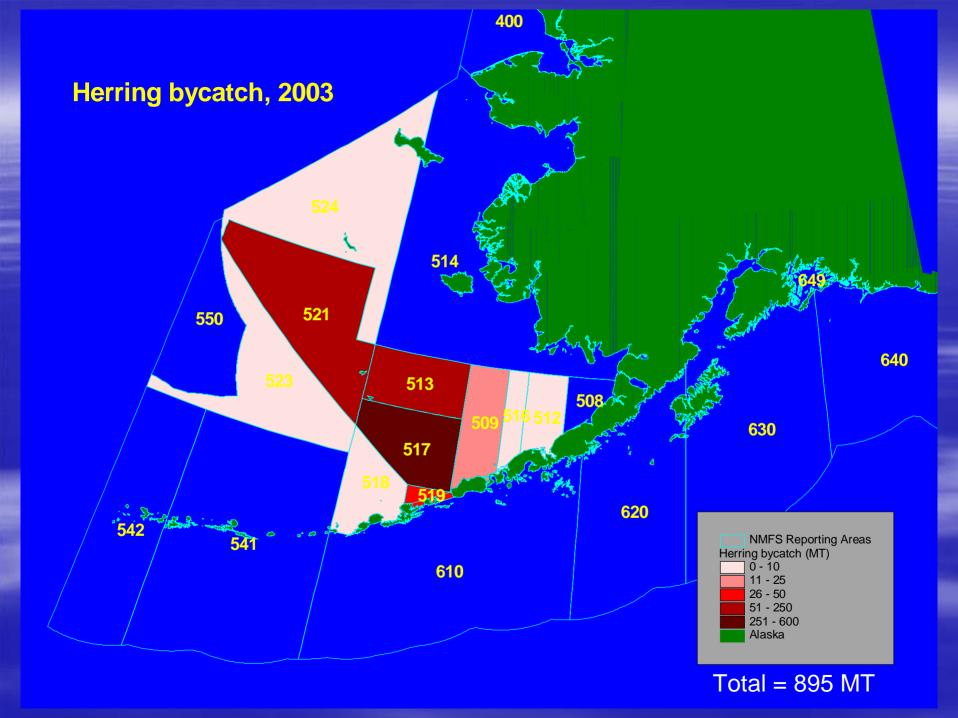
- Applies to trawl vessels and is apportioned by target fishery.
- Bycatch limit is 1,876 MT (based on 1% of EBS biomass).
- Closes the Herring Savings Areas on a seasonal rotating basis.

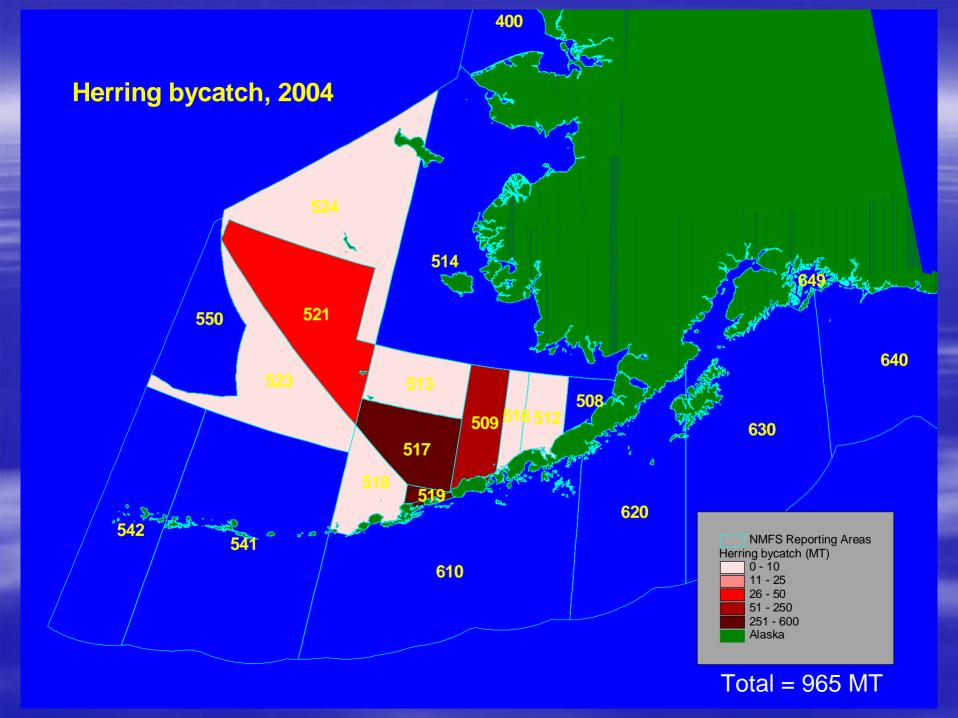
Halibut Prohibited Species Catch (PSC) limits established for 2005.

- Bering Sea-wide closure upon reaching limit.
- Limits are apportioned by fishery/fishery group and season.
- Halibut bycatch by trawlers limit = 3,400 MT. Apportioned by target fishery.
- Halibut bycatch by other gear limit = 833
 MT. Apportioned by target fishery.

Prohibited species bycatch in Bering Sea trawl fisheries, 2003 – 2004.

Herring Chinook salmon Non-chinook (chum) salmon





Salmon bycatch in the Bering Sea, 1990 - 2004

