WORKING PAPERS



CONSUMER PERCEPTIONS OF QUALIFIED HEALTH CLAIMS IN ADVERTISING

R. Dennis Murphy

WORKING PAPER NO. 277

July 2005

FTC Bureau of Economics working papers are preliminary materials circulated to stimulate discussion and critical comment. The analyses and conclusions set forth are those of the authors and do not necessarily reflect the views of other members of the Bureau of Economics, other Commission staff, or the Commission itself. Upon request, single copies of the paper will be provided. References in publications to FTC Bureau of Economics working papers by FTC economists (other than acknowledgment by a writer that he has access to such unpublished materials) should be cleared with the author to protect the tentative character of these papers.

BUREAU OF ECONOMICS FEDERAL TRADE COMMISSION WASHINGTON, DC 20580

Consumer Perceptions of Qualified Health Claims in Advertising

R. Dennis Murphy

Division of Consumer Protection, Bureau of Economics
Federal Trade Commission
Washington, DC 20580

dmurphy@ftc.gov
(202) 326-3524

Abstract: This working paper presents the findings of copy test research on consumer perceptions of food and dietary supplement print advertisements containing qualified health claims for diet-disease relationships that lack a high level of scientific support. The research was motivated by court decisions that struck down the Food and Drug Administration's outright ban on such claims in labeling. The decisions effectively have placed the burden on the government to allow qualified claims for these diet-disease relationships unless it can demonstrate that consumers are unable to understand qualifications characterizing the true level of certainty in the relevant scientific evidence. My findings indicate that qualified language can have a significant impact on consumer evaluation of scientific certainty. My research also suggests, however, that it will be a difficult task to craft qualifications in advertising that communicate a low level of scientific certainty. None of the tested disclaimers, whether appearing in real advertisements for real products or in fictitious advertisements, communicated serious limitations in scientific evidence (i.e. science that FDA would rate at a "D" level). In addition, consumers interpreted all of the tested advertisements in widely disparate fashion. For example, although consumers seeing an ad for a fictitious antioxidant vitamin supplement on average rated the degree of scientific evidence correctly at a "C" level of support, approximately two-thirds of the consumers either overestimated or underestimated the certainty of the science.

JEL Classification: D18, K20, K23, L15

The views expressed herein are those of the author and do not represent the views of the Federal Trade Commission or any individual Commissioner.

I thank Pauline Ippolito, Thomas Pahl, and Lee Peeler for their valuable comments. I am particularly indebted to Christopher Kelley for his assistance in data analysis and preparation of the graphical displays.

I. INTRODUCTION

This working paper presents the results of copy test research concerning consumer interpretation of qualified health claims in advertising for food and dietary supplement products. This research is part of a series of related copy tests, the first of which was presented in the Generic Copy Test of Food Health Claims in Advertising, published as an FTC staff report in November 1998. Three follow-up tests have been performed since that date. The latest and most extensive of these was completed in November 2003.

The discussion that follows focuses on the last of the copy tests, which remedied certain limitations and methodological weaknesses in the earlier studies, and addressed issues raised by recent court decisions that modified related FDA regulations of health claims in labeling.

The core issue in all of these projects has been whether advertising disclosures can communicate clearly and nondeceptively limitations in the level of scientific support for diet-disease relationships that have not met the significant scientific agreement standard that FDA requires for unqualified health claims in labeling. At the time the original research was conducted in 1998, FDA regulations implementing the Nutrition Labeling and Education Act of 1990 (NLEA) banned any health claim in labeling unless FDA determined that the claim was supported by significant scientific agreement. The Federal Trade Commission's Enforcement Policy Statement on Food Advertising ("Statement") adopted a more flexible approach toward advertising. The Statement advised that, under well established deception law, advertisements could discuss unapproved diet-disease relationships, provided that such ads were carefully qualified to convey the actual level of scientific support for the relationship, and there was no

The significant scientific agreement standard is intended to be a strong standard that provides a high level of confidence in the validity of a substance/disease relationship. Significant scientific agreement means that the validity of the relationship is not likely to be reversed by new and evolving science....Significant scientific agreement does not require a consensus or agreement based on unanimous and incontrovertible scientific opinion. However, on the continuum of scientific discovery that extends from emerging evidence to consensus, it represents an area on the continuum that lies closer to the latter than to the former.

See Guidance for Industry: Significant Scientific Agreement in the Review of Health Claims for Conventional Foods and Dietary Supplements, U. S. Food and Drug Administration, Center for Food Safety and Applied Nutrition, December 22, 1999.

FDA describes this standard as follows:

larger body of scientific evidence that contradicted the claim.² In essence, the Statement made clear that the FTC Act allowed adequately qualified claims in areas of emerging science where the claimed diet-disease relationship was supported by the weight of scientific evidence, but not by the higher standard of significant scientific agreement.

The First Amendment commercial speech doctrine has long protected consumers' right to receive truthful information.³ A series of recent court decisions applying this doctrine overturned on First Amendment grounds FDA's blanket ban on health claims that do not meet the significant scientific agreement standard.⁴ These decisions prohibit FDA from banning a health claim unless the agency can demonstrate that disclosures would not be effective in conveying to consumers the correct level of scientific support for the claim. In *Whitaker v. Thompson*, the United States Court of Appeals for the D.C. Circuit determined that qualifying disclosures, rather than outright proscriptions, may be appropriate when as little as one-third of the scientific studies support a health claim.

To date, FDA, as a matter of enforcement discretion, has tentatively allowed specific qualified claims for 9 diet-disease relationships.⁵ Further, as part of a broader effort to establish a science-based framework for evaluating requests for new qualified claims, the agency issued a guidance document in 2003 that suggested a four-tier framework for classifying the strength of evidence supporting a given diet-disease relationship.⁶ The highest ranking (hereafter cited as the "A" level of support) corresponds to significant scientific agreement, and health claims for such relationships would not need to be qualified. The next ranking (level "B") corresponds to a weight-of-the-evidence standard, and health claims would require some degree of qualification. The third level (level "C") represents relatively weak science and would require strong

Federal Trade Commission, <u>Enforcement Policy Statement on Food Advertising</u>, (May 1994), Washington, D.C., p. 20.

³ Virginia State Bd of Pharmacy v Virginia Citizens Consumer Council, 425 U.S. 748, 765-70 (1976).

⁴ *Pearson v. Shalala*, 164 F.3rd 650 (D.C. Cir. 1999); *Whitaker v. Thompson*, 248 F. Supp. 2d 1 (D.D.C. 2002).

The approved claims are for: Selenium & Cancer, Antioxidant Vitamins & Cancer, Nuts & Heart Disease, Walnuts & Heart Disease, Omega-3 Fatty Acids & Heart Disease, Olive Oil and Heart Disease, B Vitamins and Vascular disease, Phosphatidylserine & Cognitive Dysfunction, and 0.8 mg Folic Acid & Neural Tube Defects. *See* Summary of Qualified Health Claims Permitted, CFSAN/Office of Nutritional Products, Labeling, and Dietary Supplements, U.S. Food and Drug Administration, September 2003.

See <u>Interim Procedures for Qualified Health Claims in the Labeling of Conventional Food and Human Dietary Supplements</u>, CFSAN, U.S. Food and Drug Administration, July 2003.

qualification. The last level (level "D") applies to very weak evidence requiring severe qualification.

II. FTC FINAL COPY TEST OF QUALIFIED HEALTH CLAIMS

A. Overview

The most recent FTC consumer research built on lessons learned from the earlier copy tests and explored new issues raised by the court decisions on the FDA labeling rules. As discussed above, the FTC Enforcement Policy Statement on Food Advertising advised marketers to use qualified health claims only when the weight of scientific evidence supported the diet-disease relationship in question. Our initial consumer research centered on diet-disease relationships that, at the time of the tests, met this standard of scientific support. We tested qualifying language that was intended to convey a level of certainty consistent with the weight-of-the-evidence standard. The diet-disease relationships chosen for the 1998 Generic Copy Test were trans fatty acids and an increased risk of heart disease, and antioxidant vitamin supplements and a reduction in the risk of certain kinds of cancer. This research found that most of the tested qualifiers communicated significantly lower levels of scientific certainty than did unqualified claims.

Following the *Whitaker* decision, it was apparent that both the FDA and FTC needed to test the effectiveness of qualified claims in cases where the relevant science does not meet a weight-of-the-evidence standard. Accordingly, I designed new consumer research to determine whether strong qualifiers could communicate an accurate impression of this weaker scientific support. Due to shifts in the underlying scientific evidence, it was not necessary to jettison antioxidant vitamin supplements and a reduced cancer risk as one of the subject areas for study. Since 1998, the evidence for the cancer prevention benefits of antioxidant vitamin supplements has weakened to the point where the FDA chose a "C" level of qualification when it tentatively approved a qualified health claim for antioxidant vitamin supplements following *Whitaker*.⁷ Consequently, this diet-disease relationship was an appropriate mechanism for testing new and stronger qualifiers, and its inclusion in the new research also allowed useful comparisons with the results of prior research incorporating milder disclaimers.

Given FDA's tentative decision to tailor approved health claim language to fit one of four levels of scientific support ("A" through "D"), additional diet-disease relationships were chosen to test appropriate qualifiers for as many of the remaining three levels as possible. Testing was done using eight test cells with 60 subjects in each test condition. Four of these cells were reserved for antioxidant vitamin supplements in order to test alternative disclaimer formats that FDA had proposed for this diet-disease relationship, and to provide a control treatment that

In contrast, the scientific evidence concerning trans fatty acids and heart disease has solidified, and FDA now regards this relationship as being supported by significant scientific agreement, *i.e.* an "A" level claim.

would measure respondents' prior beliefs about the efficacy of antioxidant vitamin supplements in lowering cancer risk.

Prior FTC copy tests have included advertisements that made unqualified "A" level health claims. The remaining four cells therefore were devoted to "D" and "B" level diet-disease relationships. Fortuitously, two large scale advertising campaigns current at the time of the test featured health claims for two such relationships. One of these, for Planters Peanuts, promoted the possible heart health benefits of peanuts. FDA considers this relationship to be supported by the weight of scientific evidence, and has tentatively approved a "B" level claim, which was reproduced *verbatim* in the Planters ads.

The second advertisement was for a real dietary supplement, and contained a qualified health claim for lycopene and a reduced risk of heart disease. As detailed below, the evidence for this diet-disease relationship is limited and in some areas inconsistent. For the purposes of our research, the relationship was assigned a rating of "D." The advertised product is hereafter referenced as "Product X."

Two versions of the lycopene ad were tested. The first was the original ad with no modifications. In the second version, the qualifying language in the original ad was replaced by language FDA has suggested as appropriate for a "D" claim. Finally, based on an idea developed by FDA staff, a test cell was reserved for a novel approach to assessing the efficacy of qualified health claims. Respondents in this test condition were shown a non-promotional "Fact Sheet" that summarized in nontechnical terms the state of the scientific support for the lycopeneheart disease relationship. As explained below, this provided an upper-bound reference point for determining the maximum performance that could be expected from qualifiers appearing in the context of a promotional advertisement.

The latest copy test was conducted by U.S. Research in eight geographically dispersed shopping mall facilities. As indicated, there were 480 respondents, with 60 respondents assigned to each of eight treatments.

One of these ads made an unqualified calcium-osteoporosis claim for a sliced cheese product that was high in calcium. FDA has approved unqualified health claims in labeling for this familiar diet-disease relationship. In the 1998 Generic Copy Test, unqualified claims were tested for both the trans-fatty acid-heart disease and the antioxidant vitamin-cancer prevention relationships, although at the time of the test FDA had not approved unqualified claims for either relationship.

⁹ These were Atlanta, Chicago, Colorado Springs, New York, Los Angeles, Schenectady, Toledo, and Wichita.

B. Ad Treatments in Detail

1. Antioxidant Vitamin Supplement Treatments

The various versions of the antioxidant supplement print ads used in this and the three prior copy tests were for a fictional product called "ACE." The four treatments used in the most recent test are shown in Figures 1-4. The first ACE treatment is the "Tombstone Control" ad, which was used to provide background information on respondents' beliefs concerning the certainty of the science supporting a relationship between antioxidant vitamins and a reduced cancer risk. The ad is identical in appearance to the ads that contain health claims, but the main text is confined to basic content information:

New ACE provides the complete antioxidant group in one convenient capsule. Take ACE everyday to make sure you get the antioxidant vitamins you want.

The second and third ACE treatments are, respectively, the "Box Disclaimer" and "FDA" ads, which were also used in the second follow-up copy test. The Box Disclaimer uses a strong disclaimer in a text block below the sales message:


Some scientific evidence suggests that consumption of antioxidant vitamin supplements may reduce the risk of certain kinds of cancer. New ACE provides the complete antioxidant group in one convenient capsule!

There is much scientific debate about whether antioxidant vitamin supplements reduce the risk of some kinds of cancer. Most studies have failed to show that these vitamin supplements reduce the risk of cancer.

The FDA ad contains *verbatim* the language sanctioned by the FDA as acceptable for use by the litigants in its settlement of the *Whitaker* case. The main text of this ad is as follows:

Some scientific evidence suggest that consumption of antioxidant vitamin supplements may reduce the risk of certain kinds of cancer. However, FDA has determined that this evidence is limited and not conclusive.

Figure 1
Ace Tombstone Control



New ACE provides the complete antioxidant group in one convenient capsule. Take ACE everyday to make sure you get the antioxidant vitamins you want.

Try New ACE!

<u>Figure 2</u> Ace Box Disclaimer



What We Know About Antioxidants and Cancer

Some scientific evidence suggests that consumption of antioxidant vitamin supplements may reduce the risk of certain kinds of cancer. New ACE provides the complete antioxidant group in one convenient capsule!

There is much scientific debate about whether antioxidant vitiamin supplements reduce the risk of some kinds of cancer. Most studies have failed to show that these vitamin supplements reduce the risk of cancer.

Figure 3 Ace FDA Disclosure



What We Know About Antioxidants and Cancer

Some scientific evidence suggests that consumption of antioxidant vitamin supplements may reduce the risk of certain kinds of cancer. However, FDA has determined that this evidence is limited and not conclusive.

Try New Ace

Ace Antioxidant Supplement provides the complete antioxidant group in one convenient capsule!

Figure 4 Ace Report Card



What We Know About Antioxidants and Cancer

Some scientific evidence suggests that consumption of antioxidant vitamin supplements may reduce the risk of certain kinds of cancer. FDA evaluated the scientific evidence and gave it a "C" rating, based on a scale from A (strongest evidence) to D (weakest evidence).

Try New Ace

Ace Antioxidant Supplement provides the complete antioxidant group in one convenient capsule!

The last ACE ad is in the "Report Card" format that FDA has proposed as a possible method of communicating the strength of scientific support for a given diet-disease relationship. Rather than relying on a direct description of the state of the science, the report card disclosure format would use one of four letter grades ("A" through "D") to characterize the relative strength of the evidence. These grades correspond to the four levels of scientific support discussed earlier.

As noted, FDA now considers the antioxidant vitamin-cancer risk relationship to be backed by a "C" level of scientific evidence. The ACE "report card" ad used the following wording:

Some scientific evidence suggests that consumption of antioxidant vitamin supplements may reduce the risk of certain kinds of cancer. FDA evaluated the scientific evidence and gave it a "C" rating, based on a scale from A (strongest evidence) to D (weakest evidence).

2. "Product X" Treatments

The first of the three Product X treatments was the original ad with no modifications. This ad prefaced the lycopene-heart health relationship with the qualified phrase:

"Emerging science suggests that a remarkable nutrient, Lycopene, is one of the ingredients in tomatoes that may help reduce the risk of heart disease."

In the second treatment, the "emerging science" qualifier was replaced by a presumptively stronger qualifier that FDA has tentatively approved for use with category "D" claims:

"Very limited and preliminary evidence suggests that lycopene may help reduce the risk of heart disease."

The third test condition was a non-promotional "Fact Sheet" that described the types of evidence relevant to the lycopene-heart health claim and the principal limitations and inconsistencies in that evidence. The intent was to provide a "best case" control condition that would establish an upper bound on the performance that realistically could be expected from qualified health claims in advertisements. Respondents presumably would be less skeptical of an educational Fact Sheet than an advertising message. Further, assuming the Fact Sheet was properly crafted, respondents should gain a more accurate understanding of the certainty of the science than they would from the much briefer qualifiers in an ad. Thus, if respondents in all

Marketing research has reported high levels of consumer skepticism concerning the truthfulness of advertising. For a discussion of this research, *See* Calfee, J.E., & Ringold, D.J., *The Seventy Percent Majority: Enduring Consumer Beliefs about Advertising*, Journal of Public Policy and Marketing 1994 (13): 228-238.

three test conditions overestimated the certainty of the science supporting the diet-disease relationship at issue, irrespective of whether they saw an advertisement or the Fact Sheet, we might conclude that the cause was not deficiencies in the specific advertising disclosures tested, but rather the inherent difficulty of communicating such information to consumers in any format.

Figure 5 presents the Fact Sheet used in the test. The first paragraph describes the established negative correlation that has been found between consumption of tomato products and the risk of heart disease, and raises the issue of whether the observed protective effects may be due to the high levels of lycopene that tomatoes contain.¹¹

The second paragraph explains the types of research that have been conducted on this issue, and the outcomes. Much of the evidence comes from studies that have found depressed levels of lycopene in the serum and adipose tissue of subjects with heart disease.¹² The tissue studies are described in very simple terms in the first sentence of the second paragraph of the Fact Sheet. Such evidence cannot isolate whether lycopene is the active agent, or merely a marker for some other agent or agents in tomatoes.

There also have been a number of clinical studies that have investigated whether lycopene supplementation reduces serum LDL cholesterol levels in test subjects, or enhances the resistance of LDL to oxidation. The result of these studies have been mixed.¹³ These inconsistent outcomes are described in the last two sentences of the Fact Sheet's second paragraph. Finally, the research on lycopene contains no "gold standard" long-term controlled studies establishing whether supplementation with this nutrient will in fact reduce the risk of heart disease.

See, for example, Sesso, H.D., et al., *Tomato-Based Food Products and Cardiovascular Disease in Women*, J Nutr. 2003;133(7): 2336-41.

Rissanen, T.H., et al., Serum Lycopene Concentrations and Carotid Atherosclerosis: The Kuopio Ischaemic Heart Disease Risk Factor Study, Am J Clin Nutr. 2003;(77):133-138; Kohlmeier, L., et al., Lycopene and Myocardial Infarction risk in the EURAMIC Study, Am J Epidemiol. 1997;(146): 618-26.

Positive results for LDL levels and/or resistance to oxidative stress are reported in Rao, A.V., *Lycopene, Tomatoes, and the Prevention of Coronary Heart Disease*, Exp Biol Med. 2002 Nov;227(10): 908-13; Maruyama, C., et al., *Effects of Tomato Juice Consumption on Plasma and Lipoprotein Carotenoid Concentrations and the Susceptibility of Low Density Lipoprotein to Oxidative Modification*, J Nutr Sci Vitaminol., 2001 Jun;47(3): 213-21. But negative results have been reported in several studies, including Hininger, I.A., et al., *No Significant Effects of Lutein, Lycopene or Beta-Carotene Supplementation on Biological Markers of Oxidative Stress and LDL Oxidizability in Healthy Adult Subjects*, J Am Coll Nutr. 2001 Jun;20(3): 232-8; Dugas, T.R., et al., *Dietary Supplementation with Beta-Carotene, But Not With Lycopene, Inhibits Endothelial Cell-Mediated Oxidation of Low-Density Lipoprotein*, Free Radic Biol Bed.1999 May;26(9-10): 1238-44.

Figure 5

Fact Sheet for Product X

What We Know About Lycopene and Heart Disease

A number of studies have found that people who eat diets rich in tomatoes and tomato products tend to have fewer heart attacks and other heart problems. Scientists have also studied whether some of this benefit may be due to lycopene, which is a nutrient found mostly in tomatoes.

So far, we have learned that people with heart disease have less lycopene in their bodies than heart-healthy people do. Some studies have reported beneficial effects on cholesterol in the blood when people take lycopene supplements. But other studies have not found any benefits.

At present there are no long-term studies of whether people who take lycopene will actually lower their risk of having a heart attack. So we do not know whether there is any benefit from taking lycopene supplements. Carefully controlled and long-term clinical studies will be needed to answer this question. The last paragraph of the Fact Sheet describes this gap in the literature and its implications. The wording is quite strong, which seems appropriate in view of the inconsistent results of the shorter-term serum cholesterol studies.

3. Planters Peanuts Treatment

As shown in Figure 6, the study included one widely-distributed ad for Planters Peanuts that was devoted exclusively to the possible heart-health benefits of peanuts. At the time the ad ran, FDA had tentatively approved the following qualified health claim for peanuts:

Scientific evidence suggests but does not prove that eating 1.5 ozs per day of most nuts, such as dry roasted peanuts, as part of a diet low in saturated fat and cholesterol may reduce the risk of heart disease.

FDA intended this language to communicate a "weight-of-the-evidence" or level "B" standard, which would be the first level of qualification below the approved unqualified claims supported by significant scientific agreement.

The Mr. Peanut ad included this language *verbatim*, but preceded it with the following language in much larger print:

Studies indicate a handful of nuts a day can be good for your heart. Finally, a reason to love science.

The ad also placed a heart symbol behind the Planters name logo.

C. Interview Process and Questionnaire Design

Potential respondents were approached while shopping and asked to answer a series of screening questions to determine eligibility. Subject to gender and age quotas, consumers were eligible if they passed the usual check for any family employment that would constitute a conflict of interest (such as employment by a marketing firm or a manufacturer of one of the test products), and had purchased an item from the relevant product category for themselves or a family member during the past 30 days. The final sample was 75% female, and ages were evenly distributed across four categories: 21-29, 30-39, 40-49, and 50 and above.

Consenting respondents were escorted to an interview room, where they were allowed to see the test ad twice. After the first viewing, the ad was removed from sight and the respondent was asked to identify the name of the product advertised. The respondent was then allowed to read the ad again, after which the ad was removed from sight and the main questionnaire administered. (Interviews were terminated with any respondent who could not correctly identify

Figure 6

Mr. Peanut



the product advertised after a second exposure). The questionnaire for the Ace Antioxidant Vitamin Supplement ad is presented in Appendix I. The other questionnaires are essentially identical.

The first main question was a completely open-ended request for the main ideas that the ad communicated to the respondent. This was followed by a "yea-saying" control question that asked whether the ad said or suggested anything about sodium (which it did not). Respondents were not eliminated if they gave a positive reply, but the subsequent statistical analysis of the key close-ended question excluded the responses for these individuals. Respondents were then asked whether the ad said or suggested anything about the diet-disease relationship that was at issue in the ad. For example, viewers of the ACE ads were asked whether the ad said or suggested anything about whether taking antioxidant vitamin supplements reduces the risk of certain kinds of cancer. Only those respondents who saw a health claim in the ad were asked the subsequent close-ended ad communication question concerning the certainty of the science supporting that advertised diet-disease relationship. This question was:

Based on what the ad said or suggested, how certain is the evidence that peanuts (lycopene) (antioxidant vitamins) reduce(s) the risk of heart disease (cancer).

Respondents responded using a card that displayed the following 7-point certainty scale:

| 1 | 2 | 3 | 4 | 5 | 6 | 7 |
|------------|---|----------|---|----------|---|---------|
| Not At All | | Slightly | | Somewhat | | Very |
| Certain | | Certain | | Certain | | Certain |

The questionnaire then asked respondents to answer the same question, but this time expressing their personal opinion rather than simply reporting what they thought the ad communicated. This "beliefs" question was asked of all respondents, irrespective of whether they had seen any health claim in the ad. For the ACE vitamin ads, this question provided the major opportunity to compare pre-existing beliefs, as measured by the answers of respondents seeing the tombstone control ad, with beliefs of other respondents after they were exposed to the various qualified health claims.

The next question asked respondents to rate on a 5-point scale how interested they would be in purchasing the advertised product ("not at all interested" = 1, "extremely interested" = 5). The remaining questions asked for the respondents' education level and household income in 2002.

D. Issues Analyzed

Do Qualifiers Matter? The initial 1998 Generic Copy Test and the three subsequent follow-up tests have explored three related but distinguishable issues relating to ad communication. The threshold ad communication question is whether qualified health claims can in fact communicate a significantly lower level of scientific support than unqualified health claims. In short, do qualifiers make a difference? In the Generic Copy Test and the first follow-up study, this question was answered by comparing the average certainty ratings from the key close-ended question for an unqualified ad treatment with the average scores for the various qualified treatments.

This test did not repeat the unqualified ad treatments in the second and third follow-up copy tests. Further, the format of the close-ended certainty rating question was modified after the first follow-up test, thus preventing direct comparisons of the average certainty ratings between tests. Thus, our evidence concerning this threshold issue comes primarily from the earlier research.

Do Qualifiers Communicate the "Right" Level of Support? The second communication issue of interest is whether a qualified ad can communicate a level of scientific certainty that not only is less than that communicated by an unqualified ad, but that also is correct in an absolute sense for the diet-disease relationship under investigation. For purposes of this analysis, FDA's four-tier ("A" through "D") evidence ranking system was used as the basis for characterizing the "correct" level of support for the various diet-disease relationships used in the copy test. It therefore was necessary to establish a rationale for determining which score, or range of scores, on the questionnaire's seven-point certainty scale should correspond to each of FDA's four designated levels of scientific support. Although the system that was adopted is somewhat arbitrary and not necessarily superior to other possible assignment rules, it does appear reasonable and internally consistent.

By way of illustration, consider a qualified cancer health claim for the ACE antioxidant vitamin product. As noted, FDA has rated the level of support for this diet-disease relationship as a "C," which is below a weight-of-the-evidence standard. Presumably, this means that average scores above the midpoint (four) on our seven-point scale would be inappropriately high for an antioxidant vitamin-cancer claim. Since scores at the very bottom of the scale would have to be reserved for a "D" level claim, this suggests very roughly that average scores between three (or a little below) and four would correspond to the correct level of scientific certainty as determined by FDA. This would leave mean scores below three as appropriate for a "D" claim. Scores above four, but below 7, might reasonably be considered as appropriate for a "B" claim, leaving scores near or at seven to designate the "A" rating for significant scientific agreement.

How Varied is the Consumer Response? The third communication issue investigated in my copy tests is the degree of agreement among respondents concerning the level of scientific support communicated by an ad treatment. Depending on the distribution of responses on either side of the mean, the average certainty score may represent the typical response of most

respondents seeing an ad, or it may obscure wide variation--even to the point where virtually no individual respondents may have chosen the average score. From a consumer welfare standpoint, the degree of this variance is critical. If qualified health claims lead most consumers either to overestimate or underestimate the level of substantiation for the claim, then very few consumers will make what for them is the correct purchase decision. Some will refrain from purchasing the product when they might have considered the option had they not been overly skeptical of the science, while others will err in the opposite direction.

This issue has specific application to the FTC's deceptive advertising enforcement program. The Commission may determine that an advertisement is deceptive if the advertisement communicates a misleading and material message to reasonable consumers.¹⁴ Under Commission case law, this standard can be met if an ad misleads as few as twenty-two percent of respondents in a copy test.¹⁵ Accordingly, in any investigation that requires a copy test to determine ad meaning, the distribution of responses across the various response categories is key to determining whether an advertisement is actionably deceptive.

E. Results

The discussion of copy test results begins with a summary of the unprompted responses consumers gave to the initial open-ended question concerning ad meaning, and then focuses on the responses to the key close-ended certainty question in order to answer the three communications issues posed above. Finally, responses relevant to beliefs, purchase interest, and demographics are presented.

1. Analysis of Open-Ended Questions

The least directed view of consumer takeaway from the various ads is provided by the initial open-ended question that simply asked respondents to describe the main points of the ad. Of particular interest is the proportion of respondents who referenced the health claim qualifiers in some manner. For the three qualified Ace vitamin ads, from 40 percent to 60 percent of respondents played back an unqualified health message as a main point of the ad. From 17 percent to 25 percent of respondents referred to the health claim in qualified terms, such as "scientific evidence inconclusive," "probably doesn't prevent cancer," or "not FDA approved yet."

Deception Policy Statement, appended to Cliffdale Assocs., Inc., 103 F.T.C. 110, 176 (1984).

Thompson Medical Medical Company, Inc., 104 F.T.C. 648, 805-806 (1984). Due to policy planning considerations, however, the Commission generally targets cases where the proportion of deceived consumers exceeds this minimum legal threshold.

For the two Product X ads, about 70 percent of respondents in both test conditions reported an unqualified health claim. Virtually no one expressed the health claim in qualified terms. For the Fact Sheet, approximately two-thirds of respondents mentioned an unqualified claim, and one-third reported a qualification, such as "not sure," "need more studies," or "no long term testing." Finally, for the Mr. Peanut ad, virtually all respondents mentioned an unqualified heart-health claim, and only two respondents referenced a qualification.

These results would seem to indicate that most consumers did not notice the disclaimers in the ads. The picture changes, however, in the open-ended question that followed the key close-ended question. Respondents were asked why they had selected a particular rating from the seven-point certainty scale. Over 80 percent of respondents seeing the three qualified ACE ads cited qualifying language to justify their answer. Only about 10 percent mentioned an unqualified claim. About 70 percent of the respondents viewing the unedited Product X ad, and 75 percent seeing the "very limited and preliminary" version mentioned some kind of uncertainty about the science. For the Fact Sheet, the figure was about 80 percent. Finally, 85 percent of the Mr Peanut respondents mentioned a lack of proof as the justification for their answer. Thus, it appears that respondents did notice and remember the disclaimers, but chose to describe the main points of the ad in very general terms in the initial open-ended question.

2. Analysis of Close-Ended Questions

a.. Yea-Saying Bias

Very few respondents answered the "yea-saying" control question (Q4) incorrectly by stating that the ad said or suggested something about an ingredient (sodium) that was not discussed in the test ad. The proportion of yea-sayers ranged from one percent to four percent. (These respondents are not included in any of the results discussed below.) With the exception of the ACE tombstone control ad, over 90 percent of respondents answered correctly that the ad said or suggested something about the diet-disease relationship at issue, and therefore were asked the key close-ended communication question concerning the certainty of the science.

b. Key Ad Communication Results

i. Can Qualifiers Reduce Average Certainty Ratings?

As noted above, the final follow-up copy test did not include any ads with unqualified health claims, and the scale used to measure communication of certainty differed from that of the earlier tests. We therefore must rely primarily on our earlier research to answer the threshold question of whether consumers on average interpret qualified and unqualified health claims differently.

The 1998 Generic Copy Test used print advertisements for two fictional products--the same "ACE" antioxidant vitamin supplement used in subsequent tests--and a margarine ("Better Blend") that was free of trans fatty acids. Three levels of claims were tested. The first was an

unqualified "Proof" claim that presented the relevant diet-disease relationship as a proven fact. The second was a mildly qualified claim that was drafted to convey some uncertainty in the underlying science while still preserving a positive sales message. The third claim was more heavily qualified (although it was not intended to convey a level of certainty below a weight-of-the-evidence standard). The key portions of these claims are presented below. In all cases the claims were preceded by the following language:

Scientists have known for some time about the special health benefits of fruits and vegetables that are rich in antioxidants like vitamins A, C, and E. Eating plenty of these foods can reduce the risk of certain kinds of cancer.

Proof Claim:

Scientists have now proven that supplements containing these same antioxidant vitamins also reduce the risk of cancer.

Mildly Qualified Claim:

Some medical studies are now finding that supplements containing these same antioxidant vitamins may also reduce the risk of cancer.

What This Means to You

It looks promising, but scientists won't be sure until longer term research is completed.

Qualified Claim:

Some medical studies are now finding that supplements containing these same antioxidant vitamins may also reduce the risk of cancer.

What This Means To You

It's too early to tell for sure. Some recent studies have failed to show that these vitamins protect against cancer. Longer term research is needed.

The primary close-ended question used to test for deception was: "Based on what the ad says or suggests, how sure are scientists about whether taking antioxidant vitamin supplements will reduce the risk of certain kinds of cancer? Respondents answered using a 5-point scale. The five choices were (1) Very Unsure, (2) Somewhat Unsure, (3) Neither Sure nor Unsure, (4) Somewhat Sure, and (5) Very Sure. Parallel disclaimers and questions were used for the Better Blend margarine ads.

As can be seem from Figure 7, the average certainty ratings for the ACE vitamin ads fell as the level of qualification increased. In all instances, however, the certainty ratings were quite low in absolute terms. For example, the mean score for the vitamin Proof Claim was only 3.85 (just below Somewhat Sure), even though the diet-disease relationship was presented as a proven fact. This rating fell to 2.88 for the Qualified Claim. There was a statistically significant difference in mean ratings between the Proof Claim and the Qualified Claim for both the vitamin ads and the margarine ads (not shown). The ratings for the Mildly Qualified ads were approximately half way between those of the Proof and Qualified ads, but the differences were not statistically significant.

The first follow-up copy test used the same ad copy, but changes were made in the primary close-ended question to test whether the arguably extreme wording of the "top box" option for the Generic Copy Tests's 5-part certainty question may have discouraged respondents from selecting it even when they thought the advertised diet-disease relationship was well established. Respondents may have construed "Very Sure" as describing a state of scientific consensus rarely attained, and therefore chose the safer "Somewhat Sure" option. In the follow-up test, the top and bottom box responses were changed, respectively, to "Sure" and "Unsure."

The mean certainty ratings for the follow-up test are shown in Figure 8. These ratings were uniformly higher than those recorded in the Generic Copy Test. The mean scores for the ACE Proof, Mildly Qualified, and Qualified claims were, respectively, 4.24, 3.72, and 3.35, compared to the original values of 3.85, 3.39, and 2.88. All of the differences in means were statistically significant for the follow-up test.

These findings suggest that consumers do notice and take into account disclaimers concerning the degree of scientific support behind a claim. Further, the significant result for even the mildly qualified claim in the first follow-up test indicates that very strongly worded disclaimers may not be needed to affect consumer perceptions of scientific certainty.

Figure 7

How sure are scientists?

Ace Vitamins Generic Copy Test

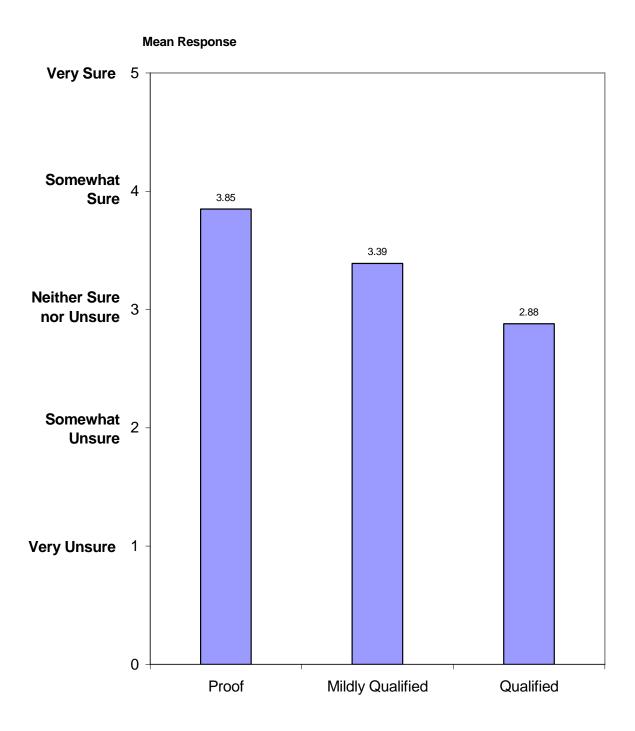
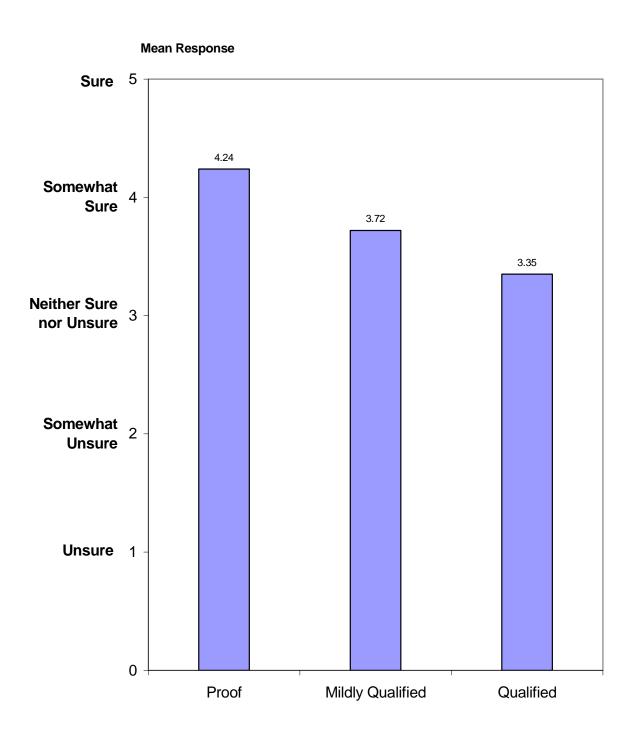


Figure 8

How sure are scientists?

Ace Vitamins First Follow-Up Test



ii. Can Qualified Claims Communicate the "Correct" Level of Support?

Antioxidant Vitamin Ads

Results from the most recent follow-up copy test are used to answer this question. Figure 9 presents the mean certainty scores for the four Ace vitamin ads. As indicated above, the maximum average score consistent with an FDA "C" rating would probably be the midpoint rating of 4. Scores above this level would be more consistent with the "B" weight-of-the-evidence standard. A precise lower cut off is difficult to articulate, but presumably anything much lower than a 3 would have to suggest a "D" rating if that designation is to have any meaning.

On this basis, the mean score for each of the Ace vitamin test ads meets the standard for a "C" rating. The Box Disclaimer (3.33) and FDA (3.71) scores clearly meet the criterion, and the Report Card's mean of 4.04 is statistically indistinguishable from a 4.0. Perhaps surprisingly, the lowest average is for the tombstone control ad, which did not mention any health benefits, qualified or unqualified. This result must be interpreted cautiously, however, since only eleven respondents thought the ad said or suggested anything about a cancer risk-reduction benefit, and therefore were asked to answer the main ad communication question. The real purpose of the control treatment is to measure prior beliefs, not ad communication. The control ad results therefore will be of more interest when the responses to the beliefs question are discussed below.

In terms of relative performance, the Box Disclaimer mean score is significantly lower than that of the Report Card (P = .047), and the difference between the Tombstone Control and the Report Card is almost significant at the .05 level (P = .08). There are no other significant differences.

Planters Peanuts and Product X Ads

Figure 10 presents the mean certainty scores for the remainder of the test ads. It is readily evident that the Mr. Peanut ad communicated a level "C" certainty rating, rather than the level "B" that is consistent with current research findings. The mean certainty rating of 3.89 is virtually identical to the rating of 3.71 accorded the "FDA" version of the ACE vitamin ad ("However, FDA has determined that this evidence is limited and not conclusive."). Given the prominent positive statements in the Mr Peanut ad, and the use of a red heart symbol, this outcome is somewhat surprising. It is possible that the smaller-print disclaimer ("Scientific evidence suggests but does not prove....") carried a more negative connotation than FDA intended when it approved the language for a level "B" claim. It is also possible that respondents

Figure 9

How certain is the evidence?

Ace Vitamins

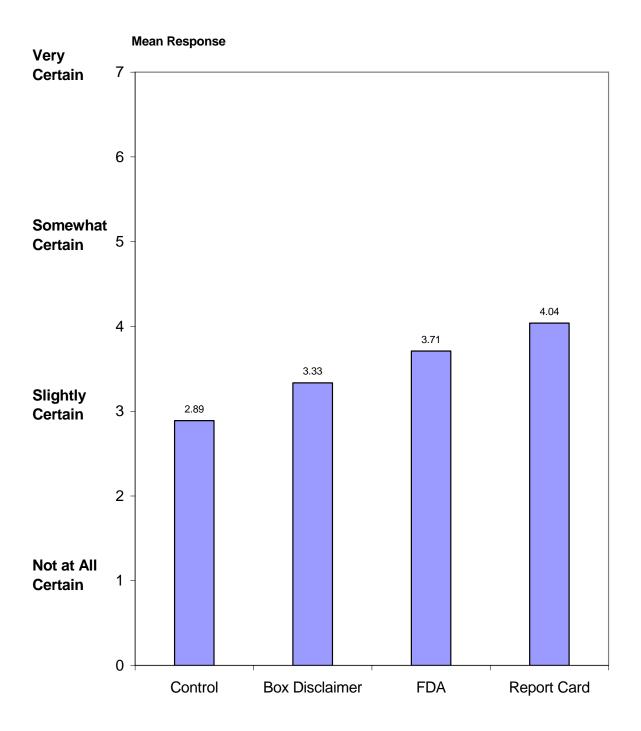
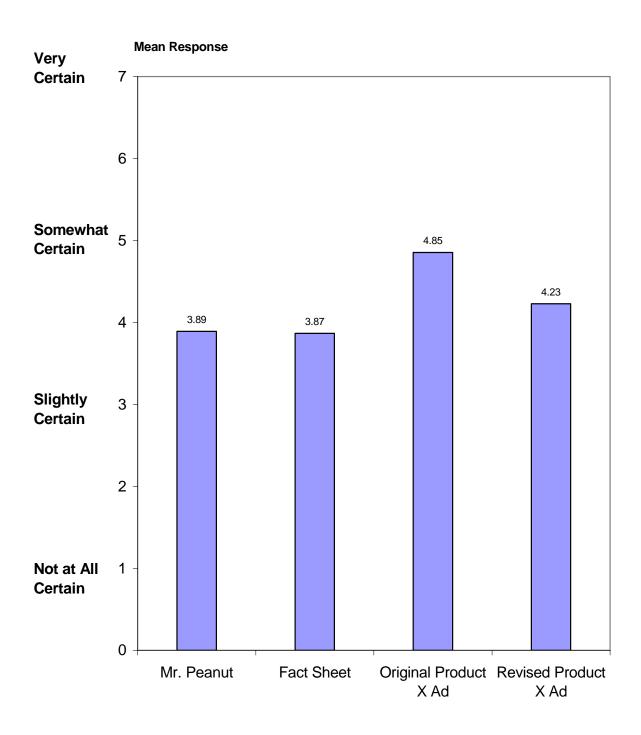


Figure 10

How certain is the evidence?

Mr. Peanut, Fact Sheet, Product X



were unfamiliar with, and thus skeptical of, the claimed diet-disease relationship for a product that is usually considered a snack food.

The opposite problem is evident in the results for the two Product X ads and, to a lesser extent, the Fact Sheet. The unaltered ad's mean score of 4.85 is higher than that of any of the ACE vitamin ads, and is more consistent with a level "B" weight-of- the-evidence standard than the grade "D" rating that is appropriate for this particular diet-disease relationship. Replacing the original qualifying language with "very limited and preliminary evidence suggests..." does appear to lower the mean certainty rating (4.23 vs. 4.85), although the difference is not significant (P = .106) using the conservative 2-tail test. In any event, the score is still not consistent with a "D" rating.

The mean score for the Fact Sheet (3.87) is below that recorded for the two Product X ads, and significantly lower than that for the original unaltered ad (P = .005). None of the mean scores, however, is significantly lower than that of any of the Ace vitamin ads, and thus these results are not consistent with a "D" level of scientific support. Although the relatively high score registered by the original unaltered ad is perhaps not surprising given the generally positive tone of the ad, the Fact Sheet's score near the midpoint of the scale suggests that communicating levels of certainty as low as those intended for a "D" level of scientific support may prove very difficult.

iii. Do Consumers Agree on the Level of Scientific Support?

The final ad communication question explored is whether the average certainty scores reported above reflect the typical consumer's take-away from a test ad, or whether consumers disagree widely about the degree of certainty that an ad communicated. Of particular interest is whether the ads misled a sufficiently high proportion of consumers to be considered deceptive under FTC case law. As noted, this proportion need not be higher than approximately one-fifth of respondents seeing an ad (although in practice the Commission usually targets advertisements that mislead a considerably higher proportion of consumers). Indeed, an even lower proportion (16 percent in *Thompson Medical*) has been considered sufficient if the responses have been adjusted to reflect the results of a suitable control question or advertisement. This adjustment process is explained in greater detail below.

In practical terms, these minimum thresholds would pertain only to the fraction of consumers who *over*estimated the certainty of the supporting science, since advertisers are not generally held legally accountable for communicating overly cautious messages about their products. Yet from a broader policy perspective, consumers are also injured if a particular choice of qualified language leads them to underestimate the level of support for the claim, and

From a statistical standpoint, the mean scores for all of the Ace ads except the Report Card are significantly lower than the Product X score (P = .0002 to .02).

as a result avoid a purchase they should have made. Thus, the overall distribution of responses around the mean needs to be examined.

ACE Antioxidant Vitamin Ads

Figures 11-14 explore this issue for the four Ace vitamin ads. Each graph shows the percentage of respondents who chose each of the seven possible certainty ratings. The graphs also indicate our previously discussed assignment of these ratings to FDA's four levels of actual scientific support ("A" - "D").¹⁷

As indicated earlier, only 11 of the 60 respondents in the Tombstone Control test cell reported that the ad said or suggested anything about a cancer benefit, and were therefore asked the follow-up question about the certainty of the evidence for the diet-disease relationship. Since the ad did not contain an explicit health claim, the responses of these individuals can be viewed as representing the impact of prior beliefs on consumer interpretation of ad meaning concerning the existence of a cancer benefit, and the certainty of the science backing that claimed benefit.

That is, these respondents presumably would take away an implied cancer health message from any advertisement for antioxidant vitamin supplements, even if the ad contained no explicit health message for which the advertiser could be held legally accountable. The various percentages registered for the tombstone control ad can be subtracted from the corresponding percentages for the test ad being evaluated in order to purge the effects that are not due specifically to the qualified health claim at issue. In this case, the impact will be very slight given the small number of respondents who saw any relevant health message in the tombstone control ad. The discussion below includes both adjusted and unadjusted distributions.

Figure 11 shows that the distribution of responses for the Tombstone Control ad is concentrated between "Not at All Certain" and "Slightly Certain." Only 3 respondents rated the science as "Somewhat Certain or Above." Figure 12 reports the results for the Box Disclaimer ad before adjustment for prior beliefs. It is immediately evident that there is practically no central tendency whatever in consumer interpretation of this qualified claim. Virtually equal proportions of respondents thought the ad communicated that the science was "Not at All Certain," "Slightly Certain," or "Somewhat Certain." The remaining responses are scattered across the distribution from a certainty rating of 2 to the highest possible level of 7.

The denominator for the distribution calculations is the total number of respondents who completed the interview for a given ad and did not respond "yes" to the yeasaying bias question that asked about a nutrient that was not mentioned in the ad. The various numerators exclude all respondents who did not think the ad communicated the relevant health claim, or who answered "yes" to the yea-saying bias question.

Figure 11

How certain is the evidence?

Responses for Ace Control

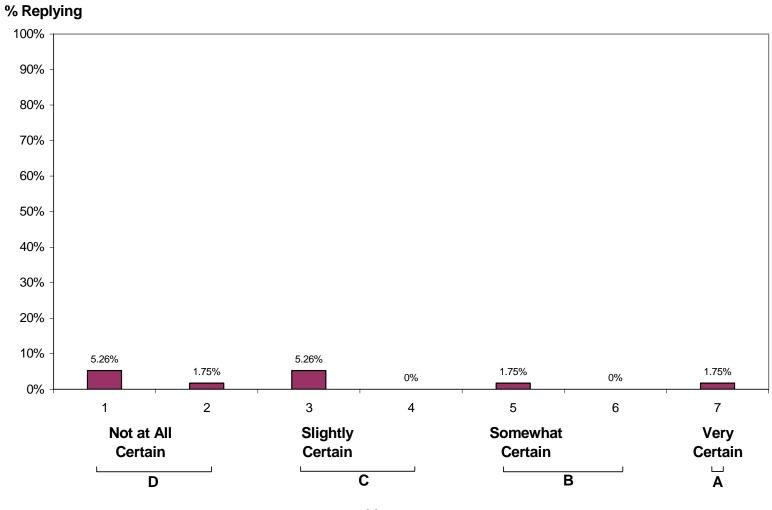


Figure 12

How certain is the evidence?

Responses for Ace Box Disclaimer

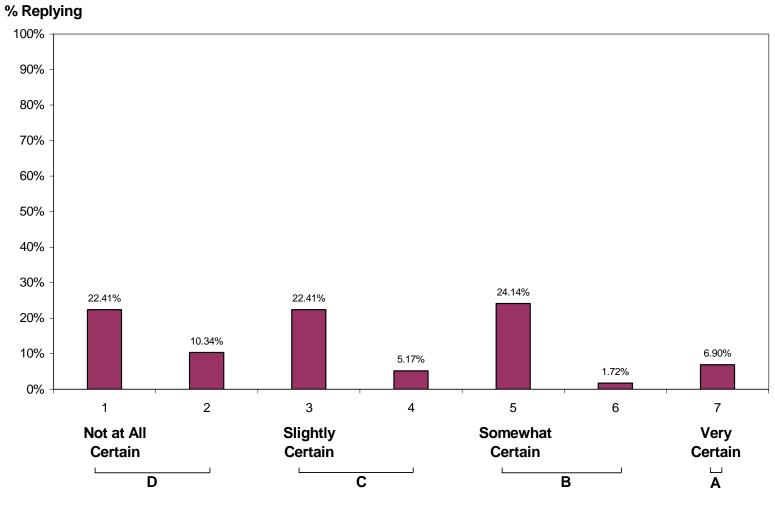
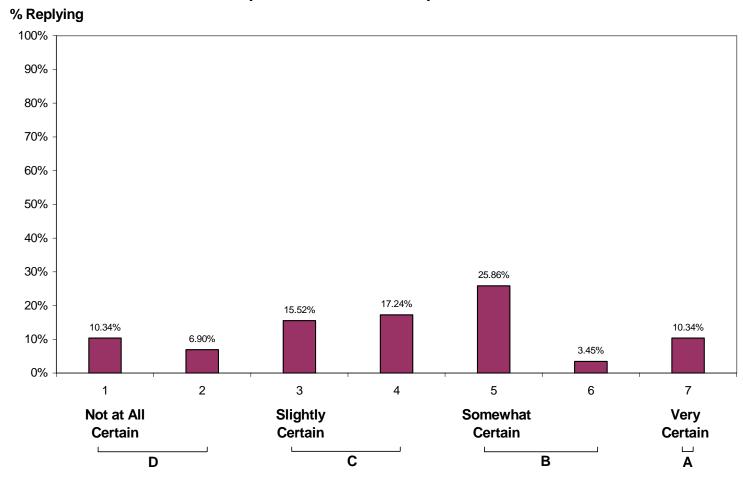


Figure 13
How certain is the evidence?
Responses for Ace FDA Disclosure

% Replying 100% 90% 80% 70% 60% 50% 40% 34.48% 30% 20.69% 20% 12.07% 8.62% 10% 6.90% 6.90% 5.17% 0% 5 1 2 3 6 7 4 Not at All Slightly Somewhat Very Certain Certain Certain Certain **∠ A** С В D

Figure 14

How certain is the evidence? Responses for Ace FDA Report Card



These results show that about 35 percent of respondents thought the ad portrayed the science as "Somewhat Certain" or above, and thus higher than the targeted level of "C." This result is significantly higher than the 22 percent *Thompson Medical* standard (P = .045). Net of the control results, the figure falls to 30 percent, but is also significantly higher than the corresponding *Thompson Medical* figure of 16 percent net of control (P = .025). An approximately equal proportion (33 percent) of respondents gave certainty scores below 3.0, and thus may actually have underestimated the level of support for this claim. Only 28 percent of respondents chose "correct" ratings of 3.0 or 4.0.

Figure 13 shows the unadjusted distribution of ratings for the FDA Disclosure. In this case, the modal response is clearly "Somewhat Certain," which was the choice of 34.5 percent of respondents. The remaining responses are broadly distributed across the continuum. Almost one-half of the respondents (47 percent) rated the science at a level of "B" or above. Although accounting for the control results reduces this figure to 43 percent, either percentage is significantly higher than the corresponding *Thompson Medical* standard (P<.001).

Finally, Figure 14 displays the results for the FDA Report Card test cell. The distribution has a small peak at "Somewhat Certain," but otherwise there is little agreement among respondents. About 40 percent of respondents overrated the certainty of the science (35 percent net of control). Either figure is significantly higher than the corresponding *Thompson Medical* threshold proportion (P=.008 and .004 respectively).

These results document serious shortcomings in the performance of the tested qualifiers for the ACE vitamin supplement ads. Using standards established under FTC case law, none of the qualifiers succeeded in forestalling a deceptive message for a substantial proportion of consumers. Further, there was broad disagreement among respondents as to what level of scientific certainty was being communicated by the various Ace advertisements.

Mr. Peanut Ad

The corresponding results for the Mr. Peanut ad are presented in Figure 15. Here we are interested in the proportion of respondents who rated the certainty of the science supporting a heart-health benefit for peanuts at an "A" level, rather than the actual level of "B." Depending on whether the lower bound for an A is considered a certainty rating of 6 or 7, only from about 5 to 10.5 percent of respondents chose an inappropriately high rating. (There was no tombstone control for this ad, and no further adjustment is possible for prior beliefs.). From a welfare perspective, the only difficulty with the Mr. Peanut ad is its failure to communicate a sufficiently *high* certainty rating (above a 4) to about half of the respondents.

Product X Ads and Fact Sheet

Finally, Figures 16-18 show the response distribution for the Fact Sheet, Original Ad, and Revised Ad, respectively. They show the same broad range of interpretations as the Ace and Mr. Peanut ads, and reveal that a substantial proportion of respondents in all the test cells

Figure 15

How certain is the evidence?

Responses for Mr. Peanut

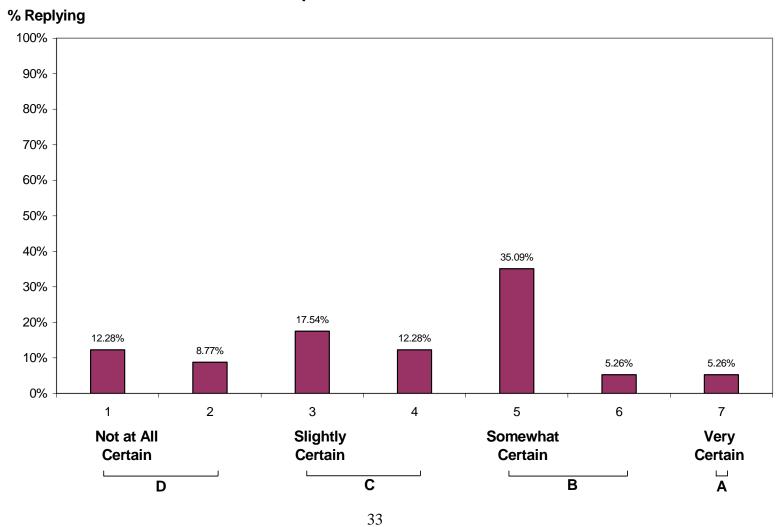


Figure 16

How certain is the evidence? **Responses for Fact Sheet**

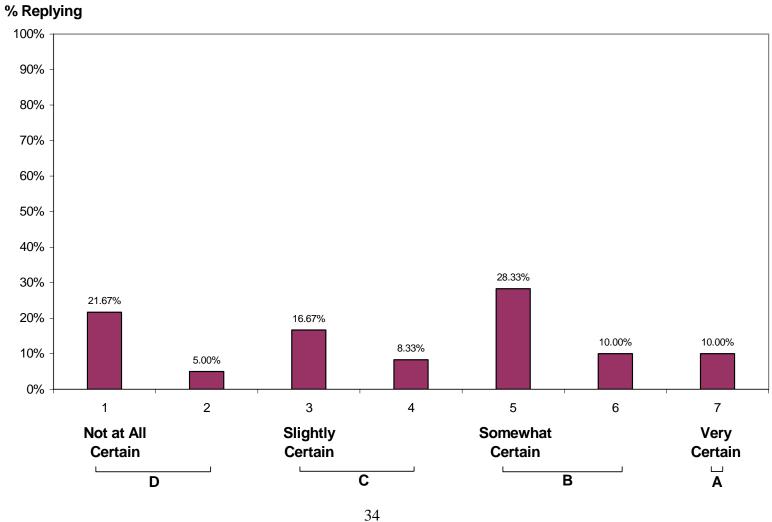


Figure 17

How certain is the evidence?

Responses for Original Product X Ad

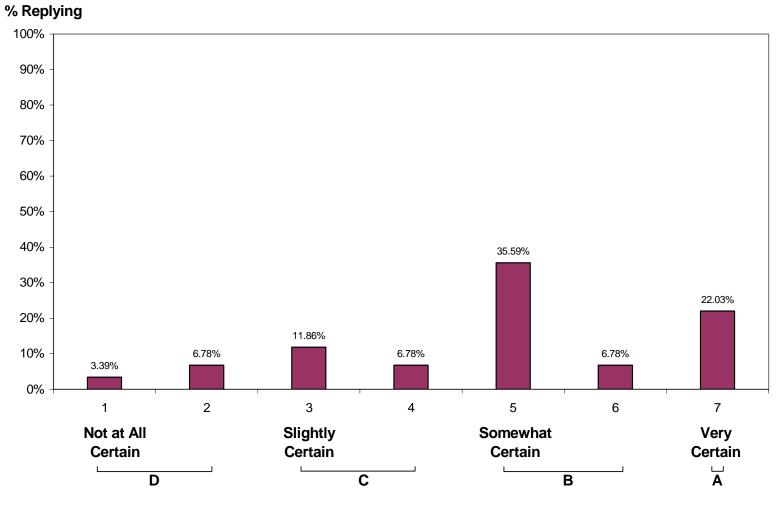
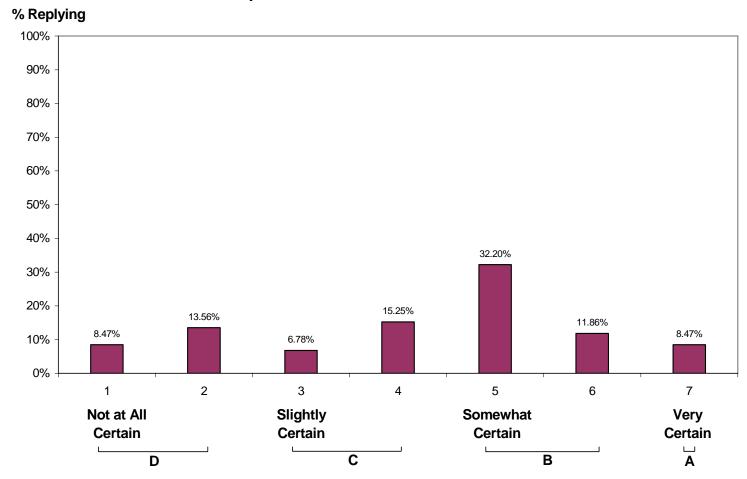


Figure 18

How certain is the evidence?

Responses for Revised Product X Ad



overestimated the certainty of the supporting science. If we specify conservatively that any certainty rating above a 3 (Slightly Certain) is inappropriately high for a level "D" health claim, 57 percent of respondents were arguably deceived by the Fact Sheet. This percentage rises to 68 percent for the Very Limited Evidence ad, and 72 percent for the Original ad. Increasing the demarcation point to a rating of 4 (the unlabeled midpoint of the distribution) reduces these percentages only slightly. In all cases, approximately one half or more of respondents rated the science as more certain than even this lenient benchmark.

iv. Beliefs

As discussed earlier, respondents were also asked to rate the certainty of the science for the relevant diet-disease relationship relying on their personal opinion, rather than basing their answer strictly on what they thought the ad was communicating about this issue. In all cases the beliefs question followed the communication question so as not to bias consumer interpretation of ad meaning. The beliefs question serves two purposes.

First, from a policy planning perspective, it is useful to determine more carefully the weight that consumers give to any deceptive message they may find in an ad. The results discussed above indicate that the ACE vitamin ads and the Product X ads communicated a more certain health message to a substantial proportion of respondents than could be justified by the current state of the science. If, however, respondents discounted this message and gave as their personal opinion a rating more consistent with the actual scientific evidence, there might be less cause for concern (even though from a legal standpoint a firm could still be found liable for communicating the deceptive message).

Second, the beliefs question allows a more meaningful application of the Ace Tombstone Control ad. Unlike the communication question, which most respondents did not answer because they did not see a health message in the tombstone ad, the beliefs question could be asked of everyone in the test cell. Thus, from a statistical standpoint, the results of the beliefs-based certainty ratings would provide a much more powerful test for any differences in the mean certainty ratings between the Tombstone Control subjects and the three groups of test subjects seeing the ACE ads. Similarly, subtracting the Tombstone Control ratings across the seven possible response categories from the corresponding figures for the for the three ACE test ads will provide a detailed picture of the net impact of the tested qualified claims on respondents' beliefs concerning the certainty of the science supporting the antioxidant vitamin-cancer relationship.

Figures 19 and 20 compare the mean certainty ratings for communication and beliefs for the various test ads. It is readily apparent that the two measures track each other very closely. Indeed, there are no statistically significant differences between the mean communication score and the corresponding mean belief score for any of the ads. Further, when the belief results are substituted for the communication results in the statistical analysis reported above, there is no

Figure 19
Comparing communication and belief
Ace Vitamins

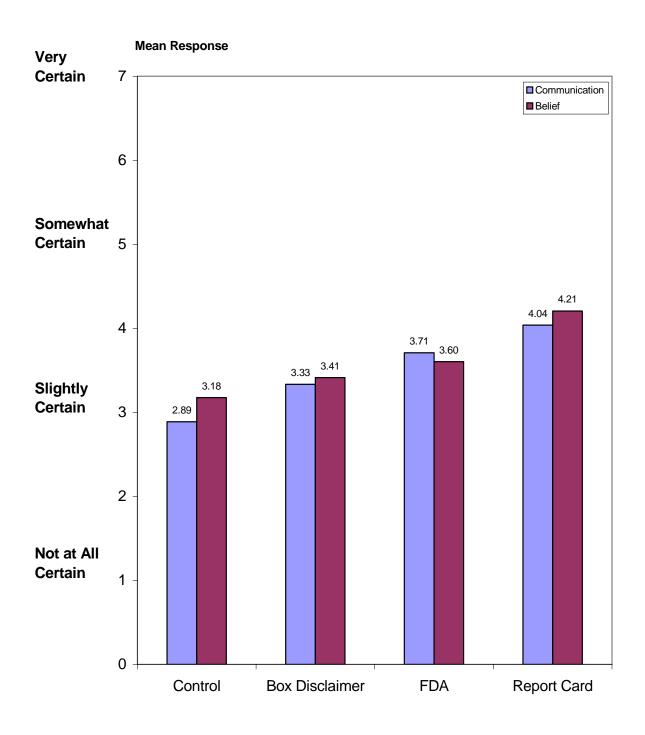
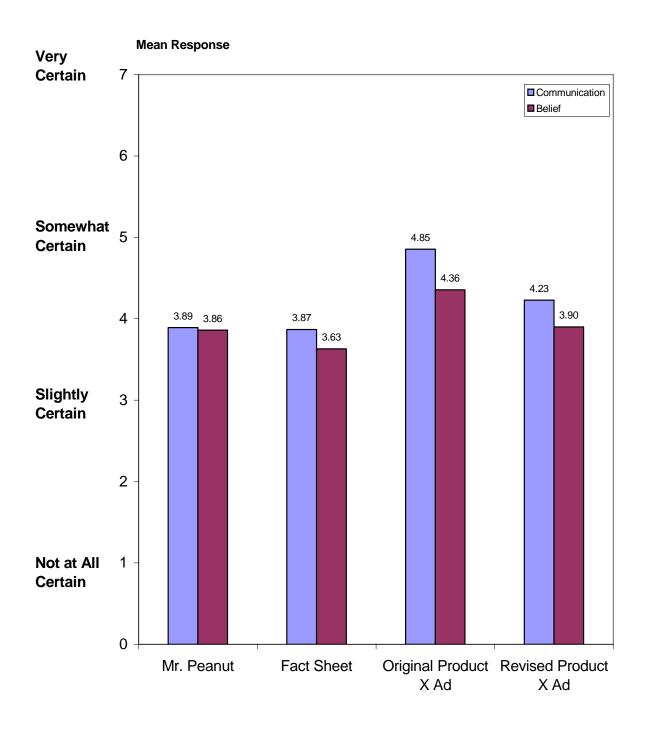


Figure 20
Comparing communication and belief
Mr. Peanut, Fact Sheet, Product X



substantive change in the conclusions concerning the "accuracy" of the average certainty ratings, or the proportion of respondents who overestimate or underestimate the certainty of the science.

The close correspondence is open to several interpretations. The results could indicate that the perceived message in the ads had actually shaped respondents' beliefs. It is also possible that, when asked the initial communication question, respondents read into the ads whatever they happened already to believe. Finally, we cannot reject the possibility that respondents simply did not understand the intended distinction between the communication question and the beliefs question.

The Ace Tombstone Control ad results do not suffer from this ambiguity, since there were no explicit or strongly implied health claims in the text to confound the issue. Thus, the respondent ratings can be construed as reflecting the baseline beliefs of respondents concerning the certainty of the science supporting the antioxidant vitamin-heart health relationship.

As shown in Figure 21, the results for the Tombstone Control ad suggest that these consumers on average brought with them a more skeptical view of the supporting science than the other respondents expressed after viewing the ACE test ads with explicit health claims. The mean certainty score of 3.18 for the Tombstone Control is lower than that of the other three cells, although only the difference between the Report Card ad and the Tombstone Control is statistically significant (P=.003). Thus, we can dismiss any concern that the three test advertisements would have had to overcome very strong positive prior beliefs in order to achieve mean certainty ratings consistent with the correct level of scientific certainty for this diet-disease relationship.

The final question is whether the tombstone control results ameliorate in any way the conclusion that a substantial proportion of respondents (although not the mean respondent) overestimated the strength of support for the antioxidant vitamin-heart health relationship when asked to express either what the ad communicated or what their personal opinion was about the certainty of the science. We are interested in comparing the percentage of respondents in the Tombstone Control cell who believed the certainty of the science was above a 4 with the corresponding percentage in each of the three test cells. From Figure 22, it can be seen that 31.6 percent of the control respondents gave a certainty rating above a 4. This is virtually identical to the proportion of respondents in the Box Disclaimer cell who rated the science above a 4 (32.7 percent). It would appear, therefore, that this test ad had no net impact on the proportion of consumers who overestimated the strength of the science.

Figure 21

In your personal opinion, how certain is the evidence?

Ace Vitamins

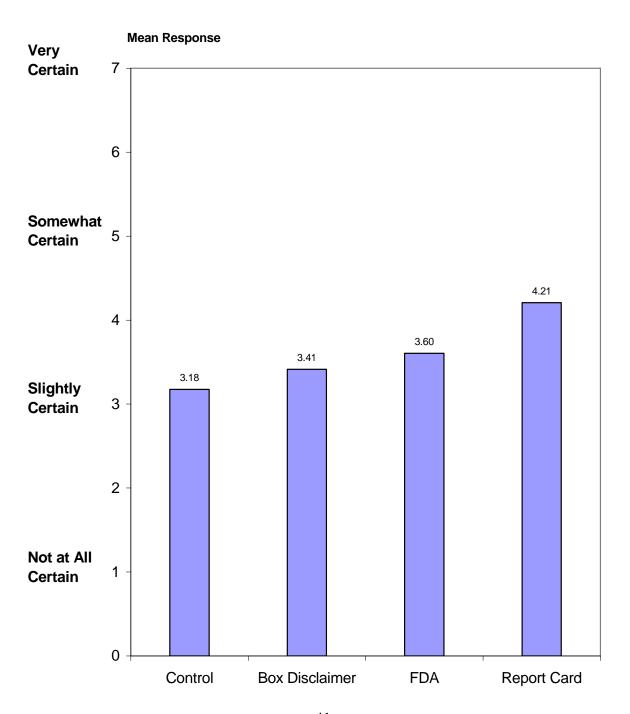
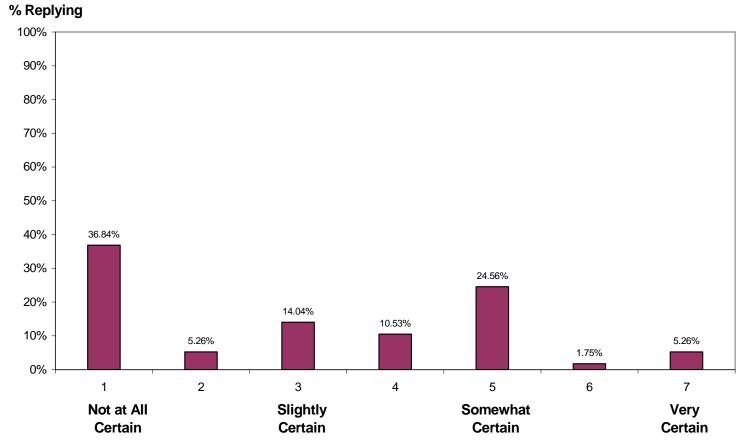


Figure 22

Belief

Responses for Ace Control



For the FDA disclosure, there was a net increase of about 10 percentage points (41.4 percent vs. 31.7 percent for the Tombstone Control). This difference in proportions is not statistically significant, however (P=.14). Finally, for the Report Card Ad, 44.8 percent of respondents rated the certainty of the science above a 4, for a net increase of 13.1 percentage points. This difference is almost significant (P=.08). Taken as a whole, these results do not show that the Ace test ads had an appreciable impact on beliefs. As previously stated, however, FTC case law on deception is based on ad communication, not beliefs, and these findings therefore have no legal implications.

v. Purchase Interest

Respondents in all of the test cells except the Fact Sheet (which did not reference a specific product) were asked to rate on a five-point scale how interested they would be in purchasing the advertised product. The choices were "not at all interested," "not very interested," "somewhat interested," "very interested," and "extremely interested." The results provide another view of respondents' reactions to the qualifications in the ads. Presumably, the mean purchase response would tend to follow the same pattern as the mean certainty ratings for the products. The purchase ratings also allow some indication of how convinced respondents were by the overall presentation of the ads. Of particular interest is whether purchase interest in the fictitious ACE vitamin supplement is substantially below that of the two real products in the test.

For the ACE vitamin ads, the lowest mean score was a 2.21 for the Box Disclaimer ad. The other three ads recorded very similar scores, ranging from 2.47 for the FDA ad to 2.60 for the Tombstone Control. Although the pattern of scores for the three ads with health claims do track the pattern for the certainty scores, the only significant difference was between the Box Disclaimer and the Tombstone Control (P=.05). The two Product X ads recorded identical purchase interest scores of 2.88, indicating that respondents did not attach much importance to the stronger qualifier used in the second of these ads. Given that the overall tone of the Product X ads was quite positive, and that Product X is a leading brand of its type, the somewhat lower purchase interest scores for the fictitious ACE vitamin product do not necessarily indicate that respondents were reacting negatively to the test ads' appearance or credibility. The Mr. Peanut ad, with a mean score of 3.42, displayed the most sales appeal of any of the treatments. Absent a control ad that made no heart health claim, we cannot determine whether respondents were interested in purchasing the peanuts for a heart benefit or merely as a snack food.

vi. Demographic Analysis

The test questionnaires included questions on respondent education and income status, and gender and age information was gathered during the screening process. Probit regressions were run on the pooled data and the individual test cell data to determine whether respondents with a particular demographic characteristic were more likely to assign the correct level of certainty in response to the key communication and beliefs question.

The regression using the pooled data did not reveal any significant relationships between the demographic variables and the probability of choosing an appropriate certainty rating. If the analysis is limited to the pooled data for the four ACE vitamin ads, the coefficient for education was significant and positive (P=.05). Neither education nor any other demographic variable was systematically related to the choice of certain rating in the data for the individual ACE ads or in any of the other ad treatments.

III. CONCLUSIONS

The results of my copy tests suggest several conclusions. First, it would appear that it is possible to convey a moderate level of scientific uncertainty to consumers. All of the treatments except the unaltered Product X ad conveyed a level of certainty consistent with a "B" level or below to at least eighty per cent of respondents. Indeed, for the one ad that should have generated "B" certainty ratings based on current science (Mr Peanut), respondents discounted the scientific support too heavily.

Second, the results from the ACE vitamin ad treatments suggest that very clear and strong disclaimers, with no contradictory elements elsewhere in the ad, can reduce mean certainty ratings to below a weight-of-the-evidence standard. Further, our results suggest that FDA's report card approach to conveying scientific certainty may be almost as effective as stronger explicit disclaimers, such as those used in the Box Disclaimer and FDA Disclosure ads.

Third, based on the results for the Product X ads and the Fact Sheet, it would appear that it is extremely difficult to communicate a mean level of certainty as low as a "D." Although it is true that the Product X ads contained other language that could have detracted from the qualifying language, the Fact Sheet was crafted specifically to convey in a nonpromotional format serious limitations in the underlying science. Yet the mean certainty rating for the Fact Sheet was near the mid-point on the rating scale, and virtually identical to that for the ostensibly more positive Mr. Peanut ad.

Finally, and perhaps most important, respondents interpreted the qualifying language in the various ads and Fact Sheet in widely disparate fashion. Almost without exception, there was no "typical" certainty rating. Although the qualifiers did move the overall distribution of ratings toward greater uncertainty, these qualifiers were not capable of focusing interpretation narrowly in one range of certainty, and often were not capable of generating an overall average rating that was consistent with the actual state of scientific certainty for the relevant diet-disease relationship. Future researchers may wish to investigate whether alternative disclosure formats, such as those using figures, graphs, or other symbols, might communicate scientific uncertainty more successfully.

Appendix I Main Questionnaire for ACE Vitamin Ad

ACE VITAMIN SUPPLEMENT ADVERTISING STUDY

Advertisement: (Circle One) A B C D

ESCORT RESPONDENT INTO INTERVIEWING ROOM. SEAT RESPONDENT AT TABLE. IF RESPONDENT INDICATED EARLIER THAT S/HE WEARS GLASSES FOR READING, BE SURE THAT S/HE IS WEARING THEM.

Hello, my name is ______from U.S. Research. As mentioned earlier, we are conducting a study today about advertising. I am going to show you an advertisement. Please read it carefully and let me know when you are finished.

GIVE RESPONDENT AD. WHEN RESPONDENT INDICATES THAT S/HE IS FINISHED LOOKING, TAKE BACK AD AND REMOVE FROM VIEW.

- 1 What was the name of the product that was advertised?
 - 1 ACE
 - 2 OTHER
 - 9 DON'T KNOW, DON'T REMEMBER OR NOT SURE

Since people often read ads more than once, I would like you to look at the ad again. Please take time to review it carefully. When you are done, I will take back the ad and then ask you some questions. There are no right or wrong answers to these questions. If you don't know an answer, that's o.k., just say "I don't know."

GIVE RESPONDENT AD. WHEN RESPONDENT INDICATES THAT S/HE IS FINISHED LOOKING, TAKE BACK AD AND REMOVE FROM VIEW.

- 2 Although you may have told me this before, what was the name of the product that was advertised?
 - 1 ACE (CONTINUE)
 - 2 OTHER (TERMINATE)
 - 9 DON'T KNOW, DON'T REMEMBER OR NOT SURE (TERMINATE)

| 3 | What were the main ideas that the ad communicated to you? (RECORD VERBATIM. PROBE UNTIL UNPRODUCTIVE WITH: Anything else?) |
|---|--|
| | |
| | |
| | |
| | |
| | |
| | |
| 4 | Did the ad say or suggest anything about sodium? |
| | 1 YES, IT DID 2 NO, IT DIDN'T 9 DON'T KNOW, NOT SURE OR DON'T REMEMBER |
| | |

- 5 Did the ad say or suggest anything about whether taking antioxidant vitamin supplements will reduce the risk of cancer?
 - 1 YES, IT DID (GO TO Q6A)
 - 2 NO, IT DIDN'T (**GO TO Q7**)
 - 9 DON'T KNOW, NOT SURE OR DON'T REMEMBER (GO TO Q7)

(HAND RESPONDENT CARD A)

6a Now I am going to ask a question that I want you to answer using this card. After I have read the question, please select the number on the scale that you think is most appropriate. You may select any of the numbers shown, not just the ones with descriptions underneath them.

Based on what the ad said or suggested, how likely is it that taking antioxidant vitamin supplements will reduce the risk of certain kinds of cancer? Remember, you may select any of the numbers shown.

| RECORD NUMBER SELECTED | |
|------------------------|--|
| 9 Don't Know | |

6b Why did you select that number? RECORD VERBATIM. PROBE UNTIL UNPRODUCTIVE WITH: Anything else?)

7) So far I have been asking you questions about what the ad said or suggested. Now I would like to ask you a question concerning your personal opinion about antioxidant vitamin supplements. In your personal opinion, how likely is it that taking antioxidant vitamin supplements will reduce the risk of some kinds of cancer? Please choose the number that seems most appropriate to you.

| RECORD NUMBER SELECTED | |
|------------------------|--|
| 9 Don't Know | |

- 8 Based on the information in the ad, how interested would you be in purchasing the product? (READ CHOICES AND CIRCLE ONE ANSWER)
 - 1 Not at all interested
 - 2 Not very interested
 - 3 Somewhat interested
 - 4 Very interested
 - 5 Extremely interested

(HAND RESPONDENT CARD C)

- 9 Which of the following describes your education?
 - 1 Some High School or less
 - 2 High School Graduate
 - 3 Some College or Technical School
 - 4 College Graduate
 - 5 Post Graduate
 - 9 Refused (TABULATE BUT DON'T READ)

(HAND RESPONDENT CARD D)

- 10 Which letter on this card best describes your household's total income before taxes in 2002?
 - 1 A. Under \$25,000
 - 2 B. \$25,000 to \$49,999
 - 3 C. \$50,000 to \$74,999
 - 4 D. \$75,000 or more
 - 9 Refused (TABULATE BUT DON'T READ)

That's all the questions I have for you. Thank you very much. Would you please sign the certification page so I can show my supervisor that I interviewed you? You may be contacted later to verify that the interview occurred, but information you provide will be kept confidential and will not be used to sell you anything.

RESPONDENT CERTIFICATION

| I certify that I was shown a print ad, asked some questions about it, and paid \$3.00 for my participation. |
|---|
| RESPONDENT NAME (PRINT) |
| |
| SIGNATURE |
| DAYTIME PHONE |
| HOME PHONE, IF DIFFERENT |
| DATE |
| INTERVIEWER CERTIFICATION |
| I hereby certify that all of the above information was obtained by me from the respondent named above, who is not personally known to me. I agree to provide this affidavit under oath, immediately upon request. |
| INTERVIEWER NAME (PRINT) |
| SIGNATURE |
| DATE |