

The American Recovery and Reinvestment Act is a nationwide effort to create jobs, jumpstart growth and transform our economy to compete in the 21<sup>st</sup> century. The compromise package of \$789 billion will create or save 3.5 million jobs over the next two years. Jobs created will be in a range of industries from clean energy to health care, with over 90% in the private sector. <sup>1</sup>

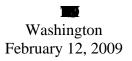
The table below outlines the impact of the American Recovery and Reinvestment Act compromise package on employment by congressional district. The estimates are derived from an analysis of the overall employment impact of the American Recovery and Reinvestment Act conducted by Christina Romer, Chair of the Council of Economic Advisers, and Jared Bernstein, Chief Economist for the Vice President, and detailed estimates of the working age population, employment, and industrial composition by district.

## **Employment Impact of the American Recovery and Reinvestment Plan**


State/Congressional District Alabama	Estimated Effect 52,000
	*
Congressional District 1 Alabama	7,500
Congressional District 2 Alabama	7,300
Congressional District 3 Alabama	7,600
Congressional District 4 Alabama	7,300
Congressional District 5 Alabama	7,800
Congressional District 6 Alabama	8,300
Congressional District 7 Alabama	6,900
Alaska	8,000
Congressional District (at Large) Alaska	8,300
Arizona	70,000
Congressional District 1 Arizona	8,100
Congressional District 2 Arizona	9,900
Congressional District 3 Arizona	8,500
Congressional District 4 Arizona	8,200
Congressional District 5 Arizona	8,300
Congressional District 6 Arizona	10,200
Congressional District 7 Arizona	8,900
Congressional District 8 Arizona	8,100
Arkansas	32,000
Congressional District 1 Arkansas	7,400
Congressional District 2 Arkansas	8,200
Congressional District 3 Arkansas	8,800
Congressional District 4 Arkansas	7,300

-

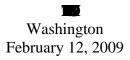
<sup>&</sup>lt;sup>1</sup> Based on Romer, Christina and Jared Bernstein. "The Job Impact of the American Recovery and Reinvestment Plan." January 9, 2009. Available at: <a href="http://otrans.3cdn.net/45593e8ecbd339d074">http://otrans.3cdn.net/45593e8ecbd339d074</a> 13m6bt1te.pdf.



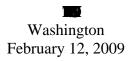
California	396,000
Congressional District 1 California	8,000
Congressional District 2 California	8,100
Congressional District 3 California	8,900
Congressional District 4 California	8,800
Congressional District 5 California	7,800
Congressional District 6 California	7,600
Congressional District 7 California	7,500
Congressional District 8 California	7,900
Congressional District 9 California	7,300
Congressional District 10 California	8,100
Congressional District 11 California	8,700
Congressional District 12 California	7,700
Congressional District 13 California	7,900
Congressional District 14 California	7,500
Congressional District 15 California	7,800
Congressional District 16 California	7,900
Congressional District 17 California	7,500
Congressional District 17 California  Congressional District 18 California	8,000
Congressional District 19 California	8,400
Congressional District 19 California  Congressional District 20 California	7,800
Congressional District 20 California  Congressional District 21 California	8,300
•	8,900
Congressional District 22 California	•
Congressional District 23 California	7,600
Congressional District 24 California	7,800
Congressional District 25 California	8,900
Congressional District 26 California	8,100
Congressional District 27 California	7,900
Congressional District 28 California	7,500
Congressional District 29 California	7,700
Congressional District 30 California	7,800
Congressional District 31 California	7,600
Congressional District 32 California	7,300
Congressional District 33 California	7,700
Congressional District 34 California	7,300
Congressional District 35 California	7,300
Congressional District 36 California	7,900
Congressional District 37 California	7,400
Congressional District 38 California	7,400
Congressional District 39 California	7,600
Congressional District 40 California	7,600
Congressional District 41 California	8,700
Congressional District 42 California	8,200
Congressional District 43 California	8,200
Congressional District 44 California	9,800
Congressional District 45 California	9,300
Congressional District 46 California	7,500
Congressional District 47 California	6,900



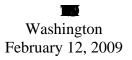
Congressional District 49 California	8,500
Congressional District 48 California Congressional District 49 California	8,600
Congressional District 49 California	8,000
Congressional District 51 California	7,800
Congressional District 52 California	7,600
Congressional District 53 California	8,000
Colorado	60,000
Congressional District 1 Colorado	7,500
Congressional District 2 Colorado	8,700
Congressional District 3 Colorado	7,900
Congressional District 4 Colorado	8,400
Congressional District 5 Colorado	8,100
Congressional District 6 Colorado	9,000
Congressional District 7 Colorado	7,600
Connecticut	41,000
Congressional District 1 Connecticut	8,000
Congressional District 2 Connecticut	8,400
Congressional District 3 Connecticut	8,200
Congressional District 4 Connecticut	7,700
Congressional District 5 Connecticut	8,100
Deleware	11,000
Congressional District (at Large) Delaware	9,900
District of Columbia	12,000
Delegate District (at Large) District of Columbia	7,200
Florida	207,000
Congressional District 1 Florida	8,000
Congressional District 1 Florida Congressional District 2 Florida	8,000 8,300
Congressional District 1 Florida Congressional District 2 Florida Congressional District 3 Florida	8,000 8,300 7,700
Congressional District 1 Florida Congressional District 2 Florida Congressional District 3 Florida Congressional District 4 Florida	8,000 8,300 7,700 8,400
Congressional District 1 Florida Congressional District 2 Florida Congressional District 3 Florida Congressional District 4 Florida Congressional District 5 Florida	8,000 8,300 7,700 8,400 9,400
Congressional District 1 Florida Congressional District 2 Florida Congressional District 3 Florida Congressional District 4 Florida Congressional District 5 Florida Congressional District 6 Florida	8,000 8,300 7,700 8,400 9,400 8,900
Congressional District 1 Florida Congressional District 2 Florida Congressional District 3 Florida Congressional District 4 Florida Congressional District 5 Florida Congressional District 6 Florida Congressional District 7 Florida	8,000 8,300 7,700 8,400 9,400 8,900 8,900
Congressional District 1 Florida Congressional District 2 Florida Congressional District 3 Florida Congressional District 4 Florida Congressional District 5 Florida Congressional District 6 Florida Congressional District 7 Florida Congressional District 8 Florida	8,000 8,300 7,700 8,400 9,400 8,900 8,900 9,000
Congressional District 1 Florida Congressional District 2 Florida Congressional District 3 Florida Congressional District 4 Florida Congressional District 5 Florida Congressional District 6 Florida Congressional District 7 Florida Congressional District 8 Florida Congressional District 9 Florida	8,000 8,300 7,700 8,400 9,400 8,900 8,900 9,000 8,000
Congressional District 1 Florida Congressional District 2 Florida Congressional District 3 Florida Congressional District 4 Florida Congressional District 5 Florida Congressional District 6 Florida Congressional District 7 Florida Congressional District 8 Florida Congressional District 9 Florida Congressional District 10 Florida	8,000 8,300 7,700 8,400 9,400 8,900 8,900 9,000 8,000 7,000
Congressional District 1 Florida Congressional District 2 Florida Congressional District 3 Florida Congressional District 4 Florida Congressional District 5 Florida Congressional District 6 Florida Congressional District 7 Florida Congressional District 8 Florida Congressional District 9 Florida Congressional District 10 Florida Congressional District 11 Florida	8,000 8,300 7,700 8,400 9,400 8,900 8,900 9,000 8,000 7,000 8,000
Congressional District 1 Florida Congressional District 2 Florida Congressional District 3 Florida Congressional District 4 Florida Congressional District 5 Florida Congressional District 6 Florida Congressional District 7 Florida Congressional District 8 Florida Congressional District 9 Florida Congressional District 10 Florida Congressional District 11 Florida Congressional District 12 Florida	8,000 8,300 7,700 8,400 9,400 8,900 8,900 9,000 8,000 7,000 8,000 8,000
Congressional District 1 Florida Congressional District 2 Florida Congressional District 3 Florida Congressional District 4 Florida Congressional District 5 Florida Congressional District 6 Florida Congressional District 7 Florida Congressional District 8 Florida Congressional District 9 Florida Congressional District 10 Florida Congressional District 11 Florida Congressional District 12 Florida Congressional District 13 Florida	8,000 8,300 7,700 8,400 9,400 8,900 8,900 9,000 8,000 7,000 8,000 8,600 7,600
Congressional District 1 Florida Congressional District 2 Florida Congressional District 3 Florida Congressional District 4 Florida Congressional District 5 Florida Congressional District 6 Florida Congressional District 7 Florida Congressional District 8 Florida Congressional District 9 Florida Congressional District 10 Florida Congressional District 11 Florida Congressional District 12 Florida Congressional District 13 Florida Congressional District 14 Florida Congressional District 14 Florida	8,000 8,300 7,700 8,400 9,400 8,900 8,900 9,000 8,000 7,000 8,000 8,600 7,600 8,500
Congressional District 1 Florida Congressional District 2 Florida Congressional District 3 Florida Congressional District 4 Florida Congressional District 5 Florida Congressional District 6 Florida Congressional District 7 Florida Congressional District 8 Florida Congressional District 9 Florida Congressional District 10 Florida Congressional District 11 Florida Congressional District 12 Florida Congressional District 13 Florida Congressional District 14 Florida Congressional District 15 Florida Congressional District 15 Florida	8,000 8,300 7,700 8,400 9,400 8,900 8,900 9,000 8,000 7,000 8,000 8,600 7,600 8,500 8,500
Congressional District 1 Florida Congressional District 2 Florida Congressional District 3 Florida Congressional District 4 Florida Congressional District 5 Florida Congressional District 6 Florida Congressional District 7 Florida Congressional District 8 Florida Congressional District 9 Florida Congressional District 10 Florida Congressional District 11 Florida Congressional District 12 Florida Congressional District 13 Florida Congressional District 14 Florida Congressional District 15 Florida Congressional District 15 Florida Congressional District 15 Florida Congressional District 16 Florida	8,000 8,300 7,700 8,400 9,400 8,900 8,900 9,000 8,000 7,000 8,600 7,600 8,500 8,600 8,600 8,600
Congressional District 1 Florida Congressional District 2 Florida Congressional District 3 Florida Congressional District 4 Florida Congressional District 5 Florida Congressional District 6 Florida Congressional District 7 Florida Congressional District 8 Florida Congressional District 9 Florida Congressional District 10 Florida Congressional District 11 Florida Congressional District 12 Florida Congressional District 13 Florida Congressional District 14 Florida Congressional District 15 Florida Congressional District 15 Florida Congressional District 16 Florida Congressional District 17 Florida	8,000 8,300 7,700 8,400 9,400 8,900 9,000 8,000 7,000 8,600 7,600 8,500 8,600 8,600 8,600 7,500
Congressional District 1 Florida Congressional District 2 Florida Congressional District 3 Florida Congressional District 4 Florida Congressional District 5 Florida Congressional District 6 Florida Congressional District 7 Florida Congressional District 8 Florida Congressional District 9 Florida Congressional District 10 Florida Congressional District 11 Florida Congressional District 12 Florida Congressional District 13 Florida Congressional District 14 Florida Congressional District 15 Florida Congressional District 15 Florida Congressional District 16 Florida Congressional District 17 Florida Congressional District 18 Florida Congressional District 18 Florida	8,000 8,300 7,700 8,400 9,400 8,900 8,900 9,000 8,000 7,000 8,600 7,600 8,500 8,600 8,600 8,500
Congressional District 1 Florida Congressional District 2 Florida Congressional District 3 Florida Congressional District 4 Florida Congressional District 5 Florida Congressional District 6 Florida Congressional District 7 Florida Congressional District 8 Florida Congressional District 9 Florida Congressional District 10 Florida Congressional District 11 Florida Congressional District 12 Florida Congressional District 13 Florida Congressional District 14 Florida Congressional District 15 Florida Congressional District 15 Florida Congressional District 16 Florida Congressional District 17 Florida Congressional District 18 Florida Congressional District 18 Florida Congressional District 19 Florida	8,000 8,300 7,700 8,400 9,400 8,900 8,900 9,000 8,000 7,000 8,600 7,600 8,500 8,500 8,600 7,500 7,500 7,200 6,900
Congressional District 1 Florida Congressional District 2 Florida Congressional District 3 Florida Congressional District 4 Florida Congressional District 5 Florida Congressional District 6 Florida Congressional District 7 Florida Congressional District 8 Florida Congressional District 9 Florida Congressional District 10 Florida Congressional District 11 Florida Congressional District 12 Florida Congressional District 13 Florida Congressional District 14 Florida Congressional District 15 Florida Congressional District 16 Florida Congressional District 17 Florida Congressional District 18 Florida Congressional District 19 Florida	8,000 8,300 7,700 8,400 9,400 8,900 8,900 9,000 8,000 7,000 8,000 7,600 8,600 7,600 8,500 8,600 7,500 7,200 6,900 7,700
Congressional District 1 Florida Congressional District 2 Florida Congressional District 3 Florida Congressional District 4 Florida Congressional District 5 Florida Congressional District 6 Florida Congressional District 7 Florida Congressional District 8 Florida Congressional District 9 Florida Congressional District 10 Florida Congressional District 11 Florida Congressional District 12 Florida Congressional District 13 Florida Congressional District 14 Florida Congressional District 15 Florida Congressional District 15 Florida Congressional District 16 Florida Congressional District 17 Florida Congressional District 18 Florida Congressional District 19 Florida Congressional District 19 Florida Congressional District 20 Florida Congressional District 20 Florida Congressional District 21 Florida	8,000 8,300 7,700 8,400 9,400 8,900 9,000 8,000 7,000 8,600 7,600 8,500 8,600 7,500 7,500 7,200 6,900 7,700 8,000
Congressional District 1 Florida Congressional District 2 Florida Congressional District 3 Florida Congressional District 4 Florida Congressional District 5 Florida Congressional District 6 Florida Congressional District 7 Florida Congressional District 8 Florida Congressional District 9 Florida Congressional District 10 Florida Congressional District 11 Florida Congressional District 12 Florida Congressional District 13 Florida Congressional District 14 Florida Congressional District 15 Florida Congressional District 16 Florida Congressional District 17 Florida Congressional District 18 Florida Congressional District 19 Florida Congressional District 20 Florida	8,000 8,300 7,700 8,400 9,400 8,900 8,900 9,000 8,000 7,000 8,000 7,600 8,600 7,600 8,500 8,600 7,500 7,200 6,900 7,700




Congressional District 24 Florida	8,600
Congressional District 25 Florida	9,200
Georgia Georgia	107,000
Congressional District 1 Georgia	7,700
Congressional District 2 Georgia	7,000
Congressional District 2 Georgia	9,000
Congressional District 4 Georgia	8,200
Congressional District 5 Georgia	8,200
Congressional District 6 Georgia	9,500
Congressional District 7 Georgia	10,200
Congressional District 8 Georgia	8,000
Congressional District 10 Georgia	8,900
Congressional District 10 Georgia	8,200
Congressional District 11 Georgia	8,800
Congressional District 12 Georgia	7,700
Congressional District 13 Georgia	9,100
Hawaii	16,000
Congressional District 1 Hawaii	7,200
Congressional District 2 Hawaii	7,500
Idaho	17,000
Congressional District 1 Idaho	9,000
Congressional District 2 Idaho	7,800
Illinois	148,000
Congressional District 1 Illinois	7,000
Congressional District 2 Illinois	7,100
Congressional District 3 Illinois	7,700
Congressional District 4 Illinois	6,900
Congressional District 5 Illinois	8,100
Congressional District 6 Illinois	7,600
Congressional District 7 Illinois	7,200
Congressional District 8 Illinois	8,600
Congressional District 9 Illinois	7,500
Congressional District 10 Illinois	7,200
Congressional District 11 Illinois	8,600
Congressional District 12 Illinois	7,400
Congressional District 13 Illinois	9,000
Congressional District 14 Illinois	9,300
Congressional District 15 Illinois	7,700
Congressional District 16 Illinois	8,300
Congressional District 17 Illinois	7,000
Congressional District 18 Illinois	7,400
Congressional District 19 Illinois	7,600
Indiana	75,000
Congressional District 1 Indiana	7,900
Congressional District 2 Indiana	7,600
Congressional District 3 Indiana	8,000
Congressional District 4 Indiana	9,000
Congressional District 5 Indiana	7,600



Congressional District 6	Indiana	8,400
Congressional District 7		7,400
Congressional District 8		7,800
Congressional District 9		8,400
lowa	mulana	37,000
	Laura	•
Congressional District 1		6,600
Congressional District 2		7,000
Congressional District 3		7,000
Congressional District 4		6,700
Congressional District 5	Iowa	6,200
Kansas		33,000
Congressional District 1		7,000
Congressional District 2		8,000
Congressional District 3		8,700
Congressional District 4	Kansas	7,700
Kentucky		48,000
Congressional District 1	•	7,800
Congressional District 2		8,400
Congressional District 3	Kentucky	7,900
Congressional District 4		8,500
Congressional District 5	Kentucky	7,800
Congressional District 6	Kentucky	8,600
Louisiana		50,000
Congressional District 1	Louisiana	7,500
Congressional District 2	Louisiana	4,700
Congressional District 3	Louisiana	7,000
Congressional District 4	Louisiana	7,200
Congressional District 5	Louisiana	7,100
Congressional District 6	Louisiana	8,100
Congressional District 7	Louisiana	7,400
Maine		15,000
Congressional District 1	Maine	7,800
Congressional District 2	Maine	7,600
Maryland		66,000
Congressional District 1	Maryland	8,200
Congressional District 2		7,800
Congressional District 3		8,200
Congressional District 4	•	8,000
Congressional District 5	•	8,900
Congressional District 6	•	8,500
Congressional District 7		7,800
Congressional District 8		8,100
Massachusetts	<b>,</b>	79,000
Congressional District 1	Massachusetts	7,500
Congressional District 2		7,600
Congressional District 3		7,600
Congressional District 4		7,700
Congressional District 5		7,700
Jong Costonal District 5	Massachusetts	1,200



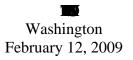
Congressional District 7 Massachusetts Congressional District 8 Massachusetts Congressional District 9 Massachusetts Congressional District 10 Massachusetts  Michigan Congressional District 1 Michigan Congressional District 2 Michigan Congressional District 3 Michigan Congressional District 3 Michigan Congressional District 4 Michigan Congressional District 5 Michigan Congressional District 5 Michigan	7,500 7,300 8,000 7,800 7,100 <b>9,000</b> 7,400 7,900 8,000 7,700 7,700 7,900 8,500
Congressional District 8 Massachusetts Congressional District 9 Massachusetts Congressional District 10 Massachusetts  Michigan Congressional District 1 Michigan Congressional District 2 Michigan Congressional District 3 Michigan Congressional District 4 Michigan Congressional District 5 Michigan Congressional District 5 Michigan	8,000 7,800 7,100 <b>9,000</b> 7,400 7,900 8,000 7,900 7,400 7,700 7,900
Congressional District 9 Massachusetts Congressional District 10 Massachusetts  Michigan Congressional District 1 Michigan Congressional District 2 Michigan Congressional District 3 Michigan Congressional District 4 Michigan Congressional District 5 Michigan Congressional District 5 Michigan	7,800 7,100 <b>9,000</b> 7,400 7,900 8,000 7,900 7,700 7,900
Congressional District 10 Massachusetts  Michigan  Congressional District 1 Michigan  Congressional District 2 Michigan  Congressional District 3 Michigan  Congressional District 4 Michigan  Congressional District 5 Michigan  Congressional District 5 Michigan	7,100 <b>9,000</b> 7,400 7,900 8,000 7,900 7,400 7,700 7,900
Michigan109Congressional District 1 Michigan7Congressional District 2 Michigan7Congressional District 3 Michigan8Congressional District 4 Michigan7Congressional District 5 Michigan7	9,000 7,400 7,900 8,000 7,900 7,400 7,700 7,900
Congressional District 1 Michigan Congressional District 2 Michigan Congressional District 3 Michigan Congressional District 4 Michigan Congressional District 5 Michigan Congressional District 5 Michigan	7,400 7,900 8,000 7,900 7,400 7,700 7,900
Congressional District 2 Michigan Congressional District 3 Michigan Congressional District 4 Michigan Congressional District 5 Michigan 7	7,900 8,000 7,900 7,400 7,700 7,900
Congressional District 3 Michigan Congressional District 4 Michigan Congressional District 5 Michigan 7	8,000 7,900 7,400 7,700 7,900
Congressional District 4 Michigan Congressional District 5 Michigan 7	7,900 7,400 7,700 7,900
Congressional District 5 Michigan 7	7,400 7,700 7,900
	7,700 7,900
Congressional District 6 Michigan 7	7,900
Congressional District 7 Michigan 7	3.500
Congressional District 8 Michigan	_,
Congressional District 9 Michigan 7	7,800
Congressional District 10 Michigan	8,400
<u> </u>	8,300
	7,200
	6,600
	6,700
	8,500
	6,000
	7,100
•	8,400
<u>-</u>	7,600
•	7,000
<u> </u>	7,200
· ·	8,700
<u> </u>	6,800
•	7,400
•	0,000
• •	8,700
· · ·	
•	7,700
•	8,300
	8,300
	9,000
	6,800
	7,900
•	7,600
<u> </u>	7,400
	7,100
	7,700
•	7,800
<u> </u>	7,100
•	7,700
	1,000
, , ,	1,100
Nebraska 23	3,000



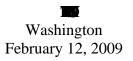
( `anaraccional I lictrict 1 Nahracka	6,900
Congressional District 1 Nebraska Congressional District 2 Nebraska	7,000
Congressional District 3 Nebraska	6,100
Nevada	34,000
Congressional District 1 Nevada	9,100
Congressional District 1 Nevada  Congressional District 2 Nevada	9,100
<u> </u>	·
Congressional District 3 Nevada	11,100
New Hampshire	16,000
Congressional District 1 New Hampshire	7,900
Congressional District 2 New Hampshire	7,600
New Jersey	100,000
Congressional District 1 New Jersey	7,800
Congressional District 2 New Jersey	7,900
Congressional District 3 New Jersey	7,400
Congressional District 4 New Jersey	7,900
Congressional District 5 New Jersey	7,600
Congressional District 6 New Jersey	8,000
Congressional District 7 New Jersey	7,700
Congressional District 8 New Jersey	7,200
Congressional District 9 New Jersey	7,600
Congressional District 10 New Jersey	7,300
Congressional District 11 New Jersey	7,700
Congressional District 12 New Jersey	8,000
Congressional District 13 New Jersey	7,800
New Mexico	22,000
Congressional District 1 New Mexico	7,700
Congressional District 2 New Mexico	7,100
Congressional District 3 New Mexico	7,500
New York	215,000
Congressional District 1 New York	7,700
Congressional District 2 New York	7,700
Congressional District 3 New York	7,100
Congressional District 4 New York	7,500
Congressional District 4 New York	
Congressional District 5 New York	7,400 7,800
Congressional District 5 New York Congressional District 6 New York	7,400 7,800
Congressional District 5 New York Congressional District 6 New York Congressional District 7 New York	7,400 7,800 7,900
Congressional District 5 New York Congressional District 6 New York Congressional District 7 New York Congressional District 8 New York	7,400 7,800 7,900 8,500
Congressional District 5 New York Congressional District 6 New York Congressional District 7 New York Congressional District 8 New York Congressional District 9 New York	7,400 7,800 7,900 8,500 7,800
Congressional District 5 New York Congressional District 6 New York Congressional District 7 New York Congressional District 8 New York Congressional District 9 New York Congressional District 10 New York	7,400 7,800 7,900 8,500 7,800 7,600
Congressional District 5 New York Congressional District 6 New York Congressional District 7 New York Congressional District 8 New York Congressional District 9 New York Congressional District 10 New York Congressional District 11 New York	7,400 7,800 7,900 8,500 7,800 7,600 7,800
Congressional District 5 New York Congressional District 6 New York Congressional District 7 New York Congressional District 8 New York Congressional District 9 New York Congressional District 10 New York Congressional District 11 New York Congressional District 12 New York	7,400 7,800 7,900 8,500 7,800 7,600 7,800 8,400
Congressional District 5 New York Congressional District 6 New York Congressional District 7 New York Congressional District 8 New York Congressional District 9 New York Congressional District 10 New York Congressional District 11 New York Congressional District 12 New York Congressional District 13 New York	7,400 7,800 7,900 8,500 7,800 7,600 7,800 8,400 8,300
Congressional District 5 New York Congressional District 6 New York Congressional District 7 New York Congressional District 8 New York Congressional District 9 New York Congressional District 10 New York Congressional District 11 New York Congressional District 12 New York Congressional District 13 New York Congressional District 14 New York Congressional District 14 New York	7,400 7,800 7,900 8,500 7,800 7,600 7,800 8,400 8,300 7,900
Congressional District 5 New York Congressional District 6 New York Congressional District 7 New York Congressional District 8 New York Congressional District 9 New York Congressional District 10 New York Congressional District 11 New York Congressional District 12 New York Congressional District 13 New York Congressional District 14 New York Congressional District 15 New York Congressional District 15 New York	7,400 7,800 7,900 8,500 7,800 7,600 7,800 8,400 8,300 7,900 8,100
Congressional District 5 New York Congressional District 6 New York Congressional District 7 New York Congressional District 8 New York Congressional District 9 New York Congressional District 10 New York Congressional District 11 New York Congressional District 12 New York Congressional District 13 New York Congressional District 14 New York Congressional District 15 New York Congressional District 15 New York Congressional District 16 New York	7,400 7,800 7,900 8,500 7,800 7,600 7,800 8,400 8,300 7,900 8,100 7,500
Congressional District 5 New York Congressional District 6 New York Congressional District 7 New York Congressional District 8 New York Congressional District 9 New York Congressional District 10 New York Congressional District 11 New York Congressional District 12 New York Congressional District 13 New York Congressional District 14 New York Congressional District 15 New York Congressional District 15 New York Congressional District 16 New York Congressional District 17 New York	7,400 7,800 7,900 8,500 7,800 7,600 7,800 8,400 8,300 7,900 8,100 7,500 7,700
Congressional District 5 New York Congressional District 6 New York Congressional District 7 New York Congressional District 8 New York Congressional District 9 New York Congressional District 10 New York Congressional District 11 New York Congressional District 12 New York Congressional District 13 New York Congressional District 14 New York Congressional District 15 New York Congressional District 15 New York Congressional District 16 New York	7,400 7,800 7,900 8,500 7,800 7,600 7,800 8,400 8,300 7,900 8,100 7,500

## Washington February 12, 2009

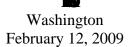
Congressional District 20 New York	8,000
Congressional District 21 New York	7,800
Congressional District 22 New York	7,900
Congressional District 23 New York	7,800
Congressional District 24 New York	7,600
Congressional District 25 New York	7,500
Congressional District 26 New York	7,900
Congressional District 27 New York	7,100
Congressional District 28 New York	7,000
Congressional District 29 New York	7,500
North Carolina	105,000
Congressional District 1 North Carolina	6,800
Congressional District 2 North Carolina	8,200
Congressional District 3 North Carolina	7,900
Congressional District 4 North Carolina	9,100
Congressional District 5 North Carolina	7,600
Congressional District 6 North Carolina	7,900
Congressional District 7 North Carolina	8,100
Congressional District 8 North Carolina	7,700
Congressional District 9 North Carolina	9,400
Congressional District 10 North Carolina	7,700
Congressional District 11 North Carolina	7,400
Congressional District 12 North Carolina	7,700
Congressional District 13 North Carolina	8,600
North Dakota	9,000
Congressional District (at Large) North Dakota	7,300
Ohio	133,000
Congressional District 1 Ohio	7,100
Congressional District 2 Ohio	7,700
Congressional District 3 Ohio	7,300
Congressional District 4 Ohio	7,100
Congressional District 5 Ohio	7,100
Congressional District 6 Ohio	7,100
Congressional District 7 Ohio	7,600
Congressional District 8 Ohio	7,300
Congressional District 9 Ohio	7,200
Congressional District 10 Ohio	6,700
Congressional District 11 Ohio	6,200
Congressional District 12 Ohio Congressional District 13 Ohio	8,300
Congressional District 14 Ohio	7,400 7,500
Congressional District 15 Ohio	7,500
Congressional District 16 Ohio	7,300
Congressional District 17 Ohio	6,900
Congressional District 17 Onio  Congressional District 18 Ohio	7,100
Oklahoma	40,000
Congressional District 1 Oklahoma	8,200
Congressional District 2 Oklahoma	8,000
	5,000



Congressional District 3 Oklahoma	8,000
Congressional District 4 Oklahoma	8,500
Congressional District 5 Oklahoma	8,100
•	44,000
Oregon  Congressional District 1 Oregon	9,300
	8,500
Congressional District 2 Oregon	•
Congressional District 3 Oregon	8,700
Congressional District 4 Oregon	8,400
Congressional District 5 Oregon	8,700
Pennsylvania	143,000
Congressional District 1 Pennsylvania	7,000
Congressional District 2 Pennsylvania	6,800
Congressional District 3 Pennsylvania	7,300
Congressional District 4 Pennsylvania	7,200
Congressional District 5 Pennsylvania	7,400
Congressional District 6 Pennsylvania	8,100
Congressional District 7 Pennsylvania	7,700
Congressional District 8 Pennsylvania	7,800
Congressional District 9 Pennsylvania	7,400
Congressional District 10 Pennsylvania	7,500
Congressional District 11 Pennsylvania	7,700
Congressional District 12 Pennsylvania	7,100
Congressional District 13 Pennsylvania	7,200
Congressional District 14 Pennsylvania	6,600
Congressional District 15 Pennsylvania	8,000
Congressional District 16 Pennsylvania	7,800
Congressional District 17 Pennsylvania	7,600
Congressional District 18 Pennsylvania	7,500
Congressional District 19 Pennsylvania	8,200
Rhode Island	12,000
Congressional District 1 Rhode Island	6,100
Congressional District 2 Rhode Island	6,100
South Carolina	50,000
Congressional District 1 South Carolina	9,300
Congressional District 2 South Carolina	8,900
Congressional District 3 South Carolina	8,000
Congressional District 4 South Carolina	8,500
Congressional District 5 South Carolina	8,400
Congressional District 6 South Carolina	7,700
South Dakota	10,000
Congressional District (at Large) South Dakota	8,900
Tennessee	71,000
Congressional District 1 Tennessee	7,700
Congressional District 1 Tennessee  Congressional District 2 Tennessee	8,200
Congressional District 2 Tennessee  Congressional District 3 Tennessee	7,800
Congressional District 3 Tennessee  Congressional District 4 Tennessee	7,600
Congressional District 4 Tennessee  Congressional District 5 Tennessee	8,200
Congressional District 6 Tennessee	8,700



0	0.000
Congressional District 7 Tennessee	8,600
Congressional District 8 Tennessee	7,400
Congressional District 9 Tennessee	6,800
Texas	269,000
Congressional District 1 Texas	7,800
Congressional District 2 Texas	8,800
Congressional District 3 Texas	9,800
Congressional District 4 Texas	9,000
Congressional District 5 Texas	7,900
Congressional District 6 Texas	8,900
Congressional District 7 Texas	9,300
Congressional District 8 Texas	8,900
Congressional District 9 Texas	8,100
Congressional District 10 Texas	10,400
Congressional District 11 Texas	7,500
Congressional District 12 Texas	8,900
Congressional District 13 Texas	7,300
Congressional District 14 Texas	8,400
Congressional District 15 Texas	7,700
Congressional District 16 Texas	7,600
Congressional District 17 Texas	8,500
Congressional District 18 Texas	7,700
Congressional District 19 Texas	7,300
Congressional District 20 Texas	7,700
Congressional District 21 Texas	9,100
Congressional District 22 Texas	10,000
Congressional District 23 Texas	8,500
Congressional District 24 Texas	9,100
Congressional District 25 Texas	9,200
Congressional District 26 Texas	9,900
Congressional District 27 Texas	7,700
Congressional District 28 Texas	8,200
Congressional District 29 Texas	7,400
Congressional District 30 Texas	7,900
Congressional District 31 Texas	9,100
Congressional District 32 Texas	7,600
Utah	32,000
Congressional District 1 Utah	9,600
Congressional District 2 Utah	9,600
Congressional District 3 Utah	9,900
Vermont	8,000
Congressional District (at Large) Vermont	7,400
Virginia	93,000
Congressional District 1 Virginia	8,800
Congressional District 2 Virginia	7,600
Congressional District 3 Virginia	7,500
Congressional District 4 Virginia	8,500
Congressional District 5 Virginia	7,600



	_
Congressional District 6 Virginia	7,800
Congressional District 7 Virginia	8,700
Congressional District 8 Virginia	8,100
Congressional District 9 Virginia	7,500
Congressional District 10 Virginia	9,200
Congressional District 11 Virginia	9,000
Washington	75,000
Congressional District 1 Washington	8,500
Congressional District 2 Washington	8,600
Congressional District 3 Washington	8,800
Congressional District 4 Washington	8,000
Congressional District 5 Washington	8,100
Congressional District 6 Washington	7,800
Congressional District 7 Washington	8,600
Congressional District 8 Washington	9,300
Congressional District 9 Washington	8,100
West Virginia	20,000
Congressional District 1 West Virginia	6,900
Congressional District 2 West Virginia	7,200
Congressional District 3 West Virginia	6,700
Wisconsin	70,000
Congressional District 1 Wisconsin	8,200
Congressional District 2 Wisconsin	8,800
Congressional District 3 Wisconsin	8,200
Congressional District 4 Wisconsin	7,500
Congressional District 5 Wisconsin	8,100
Congressional District 6 Wisconsin	8,000
Congressional District 7 Wisconsin	7,800
Congressional District 8 Wisconsin	8,000
Wyoming	8,000
Congressional District (at Large) Wyoming	6,100

Population Estimates: U.S. Department of Commerce. Population Division: U.S. Census Bureau. 2007 American Community Survey 1-Year Estimates. Employment Data: U.S. Department of Labor. Bureau of Labor Statistics. Current Employment Statistics. 2007 Annual - Employment, Hours, and Earnings - State and Metro Area. 2008. Stimulus Employment Projections: Romer, Christina and Jared Bernstein. "The Job Impact of the American Recovery and Reinvestment Plan." January 9, 2009. NOTE: State totals may not sum due to rounding.