

Combined Annual Performance Report 2002 and Initial Annual Performance Plan 2004

NATIONAL CREDIT UNION ADMINISTRATION



Dennis Dollar Chairman



JoAnn Johnson Vice Chair



Deborah Matz Board Member

Message from the NCUA Board

We are pleased to present the National Credit Union Administration's Combined Annual Performance Report 2002 and Initial Annual Performance Plan 2004. In 2000, NCUA began a transition designed to foster a regulatory agency that is more responsive to an ever increasing, rapidly changing economic environment. This transition will require the Agency to be flexible and responsive in addressing the needs of a dynamic, growing credit union system. The need to be responsive must be properly balanced with our first and foremost priority of ensuring safety and soundness of the overall credit union system and to protect the National Credit Union Share Insurance Fund. At the same time, NCUA must continue its efforts to facilitate the extension of affordable financial services and products to Americans from all walks of life through its *Access Across America* initiative. At the heart of this transition is an evolution to a forward-looking, risk-focused examination and supervision process. For this process to be successful NCUA must continue to evaluate its organizational structure in an effort to achieve optimum operational efficiency. It is important to note that many meaningful and necessary measures have already been taken in response to the changing credit union environment. As NCUA continues its transition, the agency will continue to promote and provide an environment built firmly on the foundation of safety and soundness that fosters innovation, creativity, growth and the development necessary for credit unions to remain competitive in today's dynamic and ever-changing financial services market.

NCUA Combined Annual Performance Report 2002 and Initial Annual Performance Plan 2004 serve as an annual report to our stakeholders as well as a tool to sharpen the focus of future actions. NCUA Annual Performance Report 2002 provides an account of how NCUA achieved its stated goals and objectives for the year 2002, and reports how cost effective NCUA was in achieving them. NCUA Initial Annual Performance Plan 2004 builds on the performance lessons learned during 2002 and ongoing during 2003. It endeavors to lay out the initial groundwork for NCUA program and support operations for 2004, as the agency continues on the journey first envisioned and institutionalized under NCUA Strategic Plan 2000-2005.

Table of Contents

SECTION I: NCUA Mission, Vision, and Values	5
SECTION II: NCUA Annual Performance Report 2002	6
Industry Overview	6
Trend Analysis and Emerging Issues	7
Performance Summary	
Resource Utilization Summary	9
Annual Performance Goal Results Analysis	
Annual Performance Results	
Strategic Goal #1	
Strategic Goal #2	
Strategic Goal #3	14
Strategic Goal #4	15
Strategic Goal #5	
Strategic Program Evaluation	
SECTION III: NCUA Initial Annual Performance Plan 2004	
Environmental Scan	
Strategic and Outcome Goals	
Resource Utilization Projection	
Annual Performance Goals, Means, and Strategies	
Strategic Program Evaluation	40
SECTION IV: Combined Appendices	41
APPENDIX A: Cross-Cutting Strategies	41
APPENDIX B: Data Verification and Validation	
APPENDIX C: Human Capital Management Plan	
APPENDIX D: Information Technology Resource Management Plan	
APPENDIX E: Contingency Planning	60
SECTION V: Glossary of Terms	

SECTION I: NCUA Mission, Vision, and Values

NCUA

NCUA is the independent federal agency that charters and supervises federal credit unions, and, through management of the National Credit Union Share Insurance Fund (NCUSIF), insures the majority of member funds held in the nation's credit unions. NCUA also works in cooperation with the state supervisory authorities to maintain the safety and soundness of state chartered credit unions insured by the NCUSIF. NCUA's regulatory responsibilities are entirely funded by federally insured credit unions; it receives no federal tax dollars in the execution of its chartering, supervision and enforcement mission.

Vision

NCUA must ensure the cooperative credit union movement can safely provide financial services to all segments of American society, enabling credit unions and their members to thrive in the 21st century.

Mission

NCUA's charge is to foster the safety and soundness of federally insured credit unions and to better enable the credit union community to extend the availability of financial services for provident and productive purposes to all who seek such service, while recognizing and encouraging credit unions' historical emphasis on extension of financial services to those of modest means.

NCUA's mission is accomplished by managing the NCUSIF in an efficient and prudent manner through an effective supervision program and a regulatory environment that encourages innovation, flexibility and continued focus on attracting new members and improving financial service to existing members.

Values

Integrity – This is the underlying value in everything NCUA does as an agency and as individual staff members. Integrity is the result of communicating openly and honestly, delivering what we promise and doing the right thing, not merely doing things right. Integrity directly addresses the concepts of honor and duty, which the American public has the right to expect from us as public servants.

Forward-Looking – NCUA

continuously scans the horizon, plans how to address emerging issues and acts upon these issues sufficiently in advance to provide timely, cost effective solutions where warranted.

Responsiveness – NCUA strives to provide effective policies and procedures that are designed to address safety and soundness, as well as concerns of credit unions in an ever-changing financial marketplace.

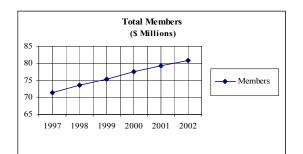
Teamwork – Teamwork inspires, motivates and guides NCUA toward its goals. It was from a group identity – commitment, team spirit and a willingness to work together for the betterment of all members -- that credit unions were created, and it is that identity which sustains NCUA today.

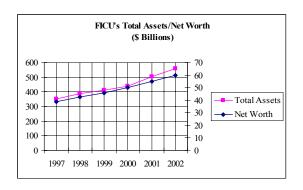
SECTION II: NCUA Annual Performance Report 2002

Industry Overview

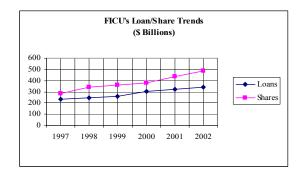
As of December 31, 2002

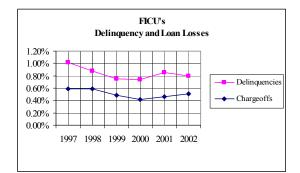
The number of federally insured credit unions declined from 10.018 as of December 31, 2001, to 9,730 as of December 31, 2002. Of this number. 5,978 credit unions are federally chartered and 3,752 are state chartered. Despite the decrease in total numbers, the industry today is stronger than ever, as evidenced by their financial performance. As indicated in the following charts, membership in credit unions has steadily increased with a corresponding increase in assets and net worth. Credit unions are making more loans while the delinquency rate and the number of problem credit unions remain among the lowest in years. The increase in the number of credit unions providing electronic access capability is a clear indication that credit unions have been leveraging technology as they keep pace with the rapidly changing financial services market place.

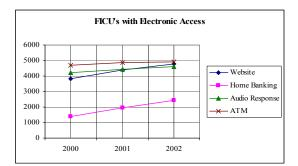


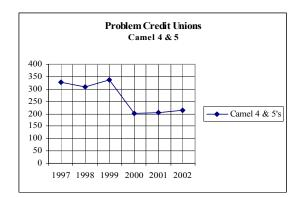


NCUA Combined Annual Performance Report 2002 / Initial Annual Performance Plan 2004









Trend Analysis and Emerging Issues

As a whole, the credit union industry remains strong and healthy. High growth in assets, shares, and investments continued while loan growth remained moderate. To maintain safe and sound operations and a healthy industry, NCUA and credit unions must consider emerging risks.

In 2002, the soft economy, turmoil in the equities market, and the low interest rate environment resulted in some changes to credit union operations, balance sheets, and risk profiles. Key trends to note include:

- Share growth, fueled by a flight to safety and liquidity, exceeded loan growth. Growth was concentrated in short-term, liquid share accounts, raising potential liquidity and earnings risk when interest rates rise.
- Loan growth, primarily concentrated in fixed rate real estate loans granted at the lowest rates in some time, has increased potential interest rate risk. Many households conducted cashout refinancing, reducing consumer borrowing and stifling demand.
- New auto loan growth slowed considerably while real estate loans, spurred by low rates, emerged as the predominant loan product. Some credit unions trying to compete in the consumer loan market may turn to indirect or third party lending, which could introduce the credit union to

potential risks that could result from third party transactions.

• The potential for transaction risk is increasing as more credit unions move into transactional websites and as the industry expands into increasingly complex e-Commerce services.

The combination of increased fixed rate real estate loans, volatile shares, and historically low interest rates presents the potential for significant risk to credit unions. An economic recovery may lead to increased equity market investing, greater demand for consumer borrowing, and higher interest rates.

Credit unions may find themselves challenged to retain shares by raising dividend rates, while fixed rate real estate portfolios restrain their gross yields. Credit unions could also face liquidity concerns when members withdraw volatile shares to reinvest in other investments.

After seven years of no recorded losses, NCUSIF losses increased in 2002 to \$12.5 million. The soft economy could result in higher numbers of problem credit unions and NCUSIF losses. NCUA staff and credit union officials must ensure that they effectively identify, measure, monitor, and manage risks.

Performance Summary

The following table reflects NCUA's performance results in achieving its strategic goals and in efficiently utilizing resources. Detailed performance results for each Annual Performance Goal follows the Resource Utilization Summary.

Strategic Goals	Performance Summary	Reso Utiliz	
	Measures	FTE	Dollars
<i>Strategic Goal 1</i> A financially healthy credit union system.			
<i>Strategic Goal 2</i> A technologically safe and secure credit union system.			
<i>Strategic Goal 3</i> A safe, sound and facilitative regulatory environment.	O		
<i>Strategic Goal 4</i> Reasonable access to financial services for Americans of all walks of life.	\bigcirc		
<i>Strategic Goal 5</i> Enhanced Organizational Efficiency and Effectiveness.			
Overall Measure of Effectiveness Efficiency in Insured Shares per FTE ¹			

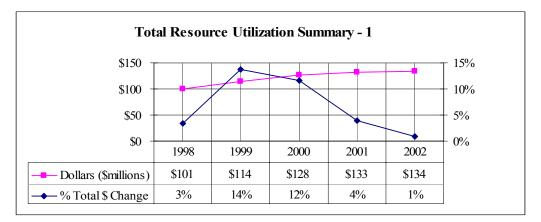
Performance Key	
All measures and targets achieved	
Output and Performance goals achievedUsed the same or less dollars than budgeted	
Used the same or less full time equivalents than allocated	
 Measure and target ongoing Output and Performance goals partially achieved (within 10%) or ongoing Used more dollars than budgeted, but within 3% Used more full time environments then allocated but within 0.5% 	\bigcirc
 Used more full time equivalents than allocated, but within 0.5% Measure and target not achieved Output and Performance goals not achieved Used greater than 3% more dollars than budgeted 	
• Used greater than 0.5% more full time equivalents than allocated	
Measure and target data not yet availableData not available for associated year	\bigcirc

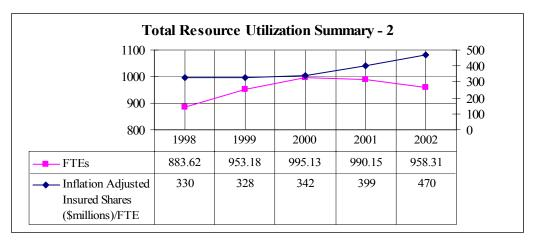
¹ Green – see graph titled *Resource Utilization Summary* – 2 on the following page.

Resource Utilization Summary

The following two graphs depict the total resources utilized to accomplish NCUA's mission and goals for the years 1998 - 2002. Total Resource Summary - 1 shows the actual dollars spent and the percentage change in dollars spent for this time period. As shown, the percentage increase in actual dollars spent declined each year for the past three years with only a slight percentage increase in 2002. The 2002 increase is attributed to the implementation of a new GEO structure in 2001. The costs associated with the new GEO structure impacted 2002, because it was the first full calendar period of its existence.

Total Resource Summary - 2 shows the actual full time equivalents (FTEs) employed for the years 1998 - 2002. This second graph also depicts a method to measure efficiency in resource utilization. In this graph, efficiency is measured by adjusting total insured shares for inflation², and dividing the result by the number of FTEs. As demonstrated, the amount of insured shares per FTE increased for the years 2000 - 2002, indicating increased operational efficiency.





 $^{^{2}}$ Insured shares for years 1998 – 2001 are adjusted for inflation equivalent to 2002 dollars.

Annual Performance Goal Results Analysis

We successfully achieved 20 of the 25 annual performance goals established in NCUA Annual Performance Plan 2002. We lacked the data to measure three of our goals, and we failed to achieve only two of those goals.

Goals not Measurable

We lacked sufficient data to quantifiably measure success in achieving the following three annual performance goals (APG):

- APG 3.3(a) Arrange new partnerships among credit unions;
- APG 5.1(a) Maintain constant improvement in the results of the NCUA Board and Staff Organizational Assessment Survey; and
- APG 5.3(c) Maintain Subject Matter Examiner and other competencies through an optimal mix of classroom and e-learning training.

Appropriate processes have been implemented to provide future data for APG 5.1(a) and APG 5.3(c). APG 3.3(a) was eliminated in NCUA Annual Performance Plan 2003 because it was determined not to be an appropriate measure of a safe, sound and facilitating regulatory environment. However, the Office of Credit Union Development and the Regional Offices continue to facilitate partnerships with other government agencies to assist credit unions in meeting their members' needs.

Goals not Achieved

Members Using Share Draft Accounts The reported percentage of total federally insured credit unions (FICU) members using share draft accounts increased each year for the past five consecutive years. However, there has been a slowing in the amount of the increase over time. APG 3.1(a) targeted an annual increase of 3.0 percent. The actual increase was 1.85 percent.

Because the increase in the percentage of FICU members using share draft accounts was not necessarily a direct measure of NCUA's efforts to assist credit unions in understanding the impact of changing demographics and in positioning themselves to address the changing expectations of members, it was removed as a measure in NCUA Annual Performance Plan 2003. The increased use of technology by credit union members to pay bills and transact other financial business is a driver for this reduction in usage as well.

<u>Number of Credit Union Members</u> The number of reported FICU members increased each year for the past five years. The rate of increase has waned over time from 3.3 percent in 1997 to 1.9 percent in 2002. Thus, we did not meet the targeted 3 percent increase established in APG 4.1(a).

The 2002 increase would have been 2.3 percent if not for the conversion of three FICUs to non-federally insured credit unions and one FICU conversion to a non-credit union all with members totaling 235,924 as of December 31, 2001.

The increase in FICU membership was used as a performance measure for APG 4.1(a) in support of Outcome Goal 4.1, which addressed the need to increase the number of FICU members annually. In Annual Performance Plan 2003, this target was moved to measure APG 3.3, which addresses our responsibility to encourage credit unions to meet the economically and sociologically changing financial needs of credit union members.

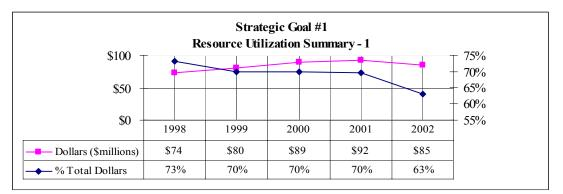
Performance and Budget Integration

With the exception of Strategic Goal 3, Credit Union Innovation, we successfully achieved all goals under budget due to agency-wide vacancies. This year the agency experienced 36.89 or 3.71 percent in unused Full Time Equivalents (FTE).

The resources devoted to Strategic Goal 3 were 79.55 FTE and \$11,119,362. This goal was over budget by 7.38 FTE and \$466,085 due to higher than anticipated meeting hours.

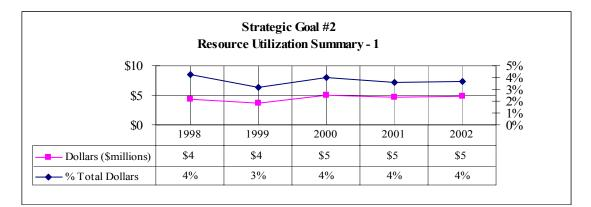
Annual Performance Results

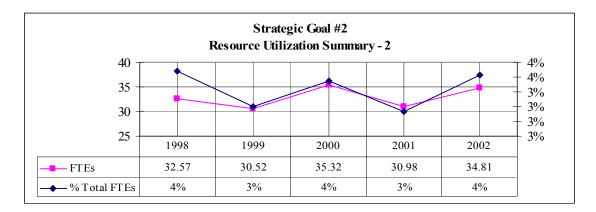
Strategic Goal #1 A financially healthy credit union system	97	98	99	00	01	02
<u>Goal 1.1(a)</u> : Facilitate a reduction in the percentage of federally insured credit unions with ROA of less than 0.5% & net worth of less than 6%				•	•	•
Measure: % credit unions in category Target: 1.28%	1.59%	1.80%	1.36%	0.73%	0.70%	0.63%
<u>Goal 1.1(b):</u> Facilitate an increase in the total capital in the corporate credit union system.	\bigcirc	\bigcirc	\bigcirc	\bigcirc	\bigcirc	\bigcirc
Measure: % increase in total dollars available Target: 0.50%	Base	9.75%	17.0%	1.0%	8.79%	16.4%
<u>Goal 1.2(a)</u> : Maintain an above average score on credit union survey	\bigcirc	\bigcirc	\bigcirc	\bigcirc	\bigcirc	\bigcirc
<u>Measure</u> : Examiner's ability to provide information on trends and issues	N/A	N/A	N/A	4.6	4.6	4.6
<u>Target</u> : 4.6 out of 5 on questions #4 & #8 <u>Goal 1.2(b)</u> : Reduce the percentage of those federally insured credit unions that remain CAMEL			\bigcirc	\bigcirc		\bigcirc
code 3 for more than 36 months <u>Measure</u> : % credit unions in category Target: 4%	6.0%	5.2%	4.3%	3.63%	3.55%	3.27%
<u>Goal 1.3(a)</u> : Maintain the insurance loss ratio ten- year average below \$0.30 per \$1,000.						
<u>Measure</u> : Insurance Fund loss ratio <u>Target</u> : \$0.30 per \$1000.00.	N/A	\$0.28	\$0.22	\$0.17	\$0.09	\$0.04



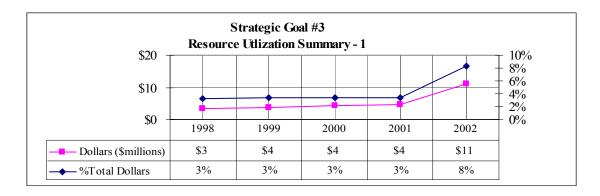
Strategic Goal #1 Resource Utilization Summary - 2										
⁸⁰⁰ T	•					⊤ ^{75%}				
700 +						+ 70% + 65%				
600 -						- 65% - 60%				
500 -						55%				
	1998	1999	2000	2001	2002					
—— FTEs	650.9	665.84	697.36	692.85	604.76					
→ % Total FTEs	74%	70%	70%	70%	63%					

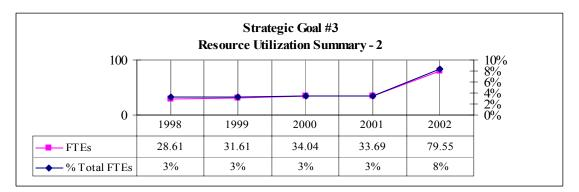
Strategic Goal #2 A technologically safe and secure credit union system.	97	98	99	00	01	02
<u>Goal 2.1(a)</u> : Increase the number of credit unions offering interactive services. <u>Measure</u> : % increase of the number of credit unions in this category <u>Target</u> : 10%	N/A	N/A	100%	112%	29%	20%



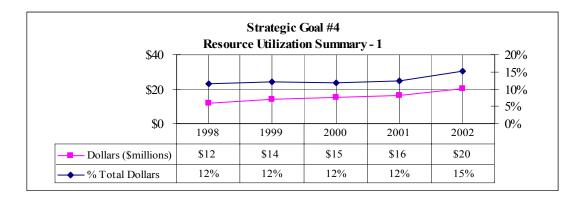


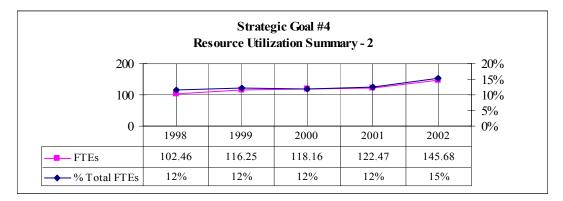
Strategic Goal #3 A safe, sound and facilitative regulatory environment	97	98	99	00	01	02
<u>Goal 3.1(a)</u> : Increase the percentage of members using draft accounts.		\bigcirc	\bigcirc			
<u>Measure</u> : % increase in draft accounts to total members <u>Target</u> : 3.0% Actual: 1.85%	1.8%	3.5%	3.4%	2.5%	2.5%	1.85%
<u>Goal 3.2(a)</u> : Maintain a cooperative working relationship facilitating credit union growth without lowering safety		\bigcirc	\bigcirc	\bigcirc	\bigcirc	\bigcirc
and soundness standards. Measure: Overall response to NCUA Examination Survey. <u>Target</u> : 4.4 out of 5 overall response rating	4.4	4.4	4.4	4.5	4.4	4.59
<u>Goal 3.2(b)</u> : Maintain a risk-focused approach to the examination process.		•	\bigcirc	\bigcirc	•	0
<u>Measure</u> : Questions number 3 and 4 on the NCUA Examination Survey (examiners focus on significant issues) <u>Target</u> : 4.4 average response rating	4.4	4.4	4.4	4.5	4.4	4.58
Goal 3.3(a): Arrange new partnerships among credit	0	\bigcirc	\bigcirc	\bigcirc	\bigcirc	\bigcirc
unions. <u>Measure</u> : Partnerships noted in examination reports <u>Target</u> : average one new partnership per SE group	N/A	N/A	N/A	60	58	No Data





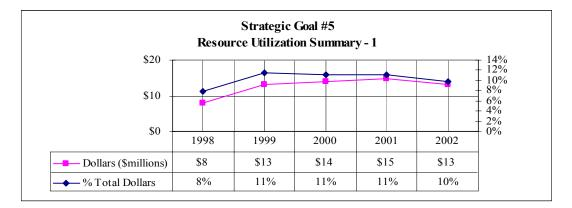
Strategic Goal #4 Reasonable access to financial services for Americans of all walks of life	97	98	99	00	01	02
<u>Goal 4.1(a)</u> : Facilitate an increase in credit union membership.	\bigcirc	\bigcirc		\bigcirc		
<u>Measure</u> : ¹ / ₉ increase in reported membership. <u>Target</u> : 3.0% <u>Actual</u> : 1.9%	3.3%	2.8%	2.5%	2.9%	2.3%	1.9%
<u>Goal 4.1(b)</u> : Facilitate an increase in community charters. Measure: Number of community charters approved	\bigcirc	\bigcirc	\bigcirc	\bigcirc	\bigcirc	\bigcirc
annually. Target: TBD	N/A	N/A	N/A	N/A	N/A	96
<u>Goal 4.2(a)</u> : Facilitate an increase in the potential membership of the underserved.	\bigcirc	\bigcirc	\bigcirc	\bigcirc		\bigcirc
<u>Measure</u> : Percentage annual increase in potential underserved membership. <u>Target</u> : 10% annually		N/A	N/A	N/A	579%	46%

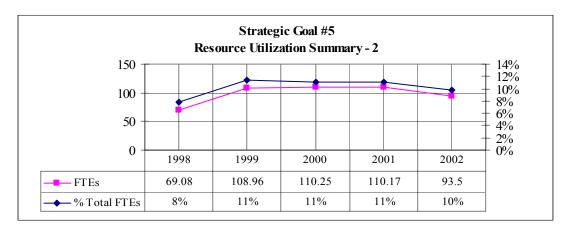




Strategic Goal #5 Enhanced Organizational Efficiency and Effectiveness	97	98	99	00	01	02
<u>Goal 5.1(a)</u> : Maintain constant improvement in the results of the NCUA Board and Staff Organizational Assessment Survey.	\bigcirc	\bigcirc	\bigcirc	0	0	\bigcirc
<u>Measure</u> : Satisfaction with quality and timeliness of cross-agency communication <u>Target</u> : TBD	N/A	N/A	N/A	N/A	N/A	No Data Ongoing
<u>Goal 5.1(b)</u> : Integrate human capital planning into the agency's strategic mission and goals.	0	\bigcirc	\bigcirc	\bigcirc	\bigcirc	\bigcirc
<u>Measure</u> : Development of a 5-year workforce management plan. <u>Target</u> : Complete by 11/02	N/A	N/A	N/A	N/A	N/A	Complete
<u>Goal 5.1(c)</u> : Transition workforce to requisite competencies and skills to fully implement the risk-focused examination and supervision	\bigcirc	\bigcirc	\bigcirc	0	0	\bullet_{\bigcirc}
program. <u>Measure</u> : Development of examiner training program and transition plan. <u>Target</u> : Complete by 11/02	N/A	N/A	N/A	N/A	N/A	Complete And Ongoing
<u>Goal 5.1(d)</u> : Continue transition to a more citizen-based/streamlined results oriented	\circ	\bigcirc	\bigcirc	\bigcirc		
organization. <u>Measure</u> : Increased efficiency through effective staff management <u>Target</u> : 4% staff reduction by 12/03	952.5	1013.15 6.37%	1042.15 2.86%	1049.07 .66%	1028.75 (1.94)%	995.20 (3.26)%
<u>Goal 5.2(a)</u> : Ensure NCUA has the appropriate information technology tools to accomplish its mission effectively and efficiently.	0	\bigcirc	\bigcirc	0	0	
<u>Measure</u> : Development and institutionalization of an Enterprise Architecture Infrastructure Blueprint. <u>Target</u> : Complete by 1/03.	N/A	N/A	N/A	N/A	N/A	Complete
<u>Goal 5.2(b)</u> : Maintain current and efficient information technology tools for examiners and staff	0	\bigcirc	\bigcirc	0	0	•
<u>Measure</u> : Satisfaction with information technology tools and their capabilities. <u>Target</u> : A survey response of 3.0 or better on a 5-point scale	N/A	N/A	N/A	N/A	N/A	3.83
<u>Goal 5.2(c)</u> : Ensure the reliability of NCUA's network architecture.	0	\bigcirc	\bigcirc	\bigcirc	\bigcirc	
<u>Measure</u> : Percentage of network availability. <u>Target</u> : 97% or better	N/A	N/A	N/A	N/A	N/A	98.94%

<u>Goal 5.2(d)</u> : Ensure the reliability of NCUA's server capability.	\bigcirc	0	\bigcirc	\bigcirc	\bigcirc	
<u>Measure</u> : Percentage of the server availability <u>Target</u> : 97% or better	N/A	N/A	N/A	N/A	N/A	98.57%
<u>Goal 5.2(e)</u> : Ensure the security of NCUA's information technology system	\bigcirc	\bigcirc	\bigcirc	\bigcirc	\bigcirc	\bigcirc
<u>Measure</u> : Results of an independent security audit. <u>Target</u> : No material weaknesses.	N/A	N/A	N/A	N/A	N/A	None Noted
Goal 5.3(a): Maintain personnel at the optimal level. Measure: Authorized level of FTEs. Target: 95% or better			•		\bigcirc	•
	98.27	89.78	95.87	97.86	96.7	96.30
<u>Goal 5.3(b)</u> : Maintain the turnover rate at an acceptable level.	\bigcirc		\bigcirc	\bigcirc	\bigcirc	\bigcirc
Measure: Percentage Examiner turnover rate. Target: 9% or lower	9.1	11.5	9.3	7.5	9.1	3.0
<u>Goal 5.3(c)</u> : Maintain Subject Matter Examiner and other competencies through an optimal mix of classroom and e-learning training.	\bigcirc	\bigcirc	\bigcirc	\bigcirc	\bigcirc	0
<u>Measure</u> : Annual percentage increase in e-learning training. Target: TBD	N/A	N/A	N/A	N/A	N/A	Ongoing





Strategic Program Evaluation

During 2002, the Office of the Inspector General (OIG) conducted a review of the activities and results from Strategic Goal 1 for the years 2000, 2001, and to a lesser degree 2002. The purpose of the review was to evaluate NCUA's performance in meeting and reporting on Strategic Goal 1. The emphasis was on verification and validation of goal performance information reported to the NCUA Board and outside agencies. The review scope covered natural person credit unions. The review did not address the question of whether the measures selected were appropriate.

The review procedures included reviewing Results Act requirements as appropriate for NCUA; reviewing NCUA plans and guidance for Goal 1; interviewing NCUA staff; and reviewing report documentation.

Overall, the Office of the Inspector General concluded that the planning, operating plans, and progress in achieving Goal 1 were appropriate. Also the Office of Inspector General concluded that the call report system, and the methods used by the agency in verifying and validating the call report information for the identified goals, were appropriate.

The Office of Inspector General provided four recommendations for consideration and system improvement:

• NCUA should establish consistent input and cutoff times for information that is provided

to the Strategic Planning Division.

- NCUA should establish a consistent policy for counting (or not counting) inactive federally insured state chartered credit unions (FISCUs) to ensure accurate and consistent reporting of FISCU numbers.
- NCUA should develop a consistent method of analysis, documentation, and reporting in accomplishing annual performance goals to support progress reports to the NCUA Board and the annual performance report to OMB.
- NCUA should consider implementing at least quarterly reporting of 5300 data to ensure timeliness of information and to affect needed changes in plans and strategies to achieve all goals.

During 2002, the Office of Strategic Program Support and Planning completed the review and update of NCUA Instruction 9501 "NCUA Strategic and Annual Performance Planning and Reporting Process." The Instruction established timelines for submission of information by all contributing regions and offices. The NCUA Board approved the implementation of quarterly call reporting as of the quarter ended September 30, 2002.

SECTION III: NCUA Initial Annual Performance Plan 2004

Environmental Scan

The environmental scan provides information on the economic, social/demographic, technologic, and political/legislative environment. This information, combined with performance results from NCUA Annual Performance Report 2002, provides the foundation for formulating NCUA Initial Annual Performance Plan 2004.

Economic Outlook

The United States economy will move ahead slowly in early 2003, as excess capacity and uncertainty lead businesses to hold back on capital expenditures and hiring. Business investment is the key to a robust recovery, and economists expect business investment to turn positive in late 2003. Consumer confidence is low, but household savings and wealth should both turn up in 2003.

The forecasted growth rates in Gross Domestic Product (GDP) are 2.9 percent for the 1st half 2003, 3.8 percent for the 2nd half 2003. The outlook for 2004 is moderate growth, in the two to four percent range.

Because unemployment is almost as low as the non-accelerating inflation rate of unemployment, there is not much room to leave interest rates at current low levels once growth returns. After the Federal Reserve has nurtured the recovery, it will return to a neutral stance on inflation; this means interest rates are expected to begin rising in the 2nd half of 2003 and through 2004. By year end 2004, the Fed funds rate will be at three to four percent and the 10-year Treasury rate will rise from the current rate of four to six percent.

Credit unions will continue to grow in 2004, but the composition of their balance sheets will not change much, and there will not be any significant changes in credit quality. Credit union balance sheets will grow about ten percent per year, with a slight increase in liquidity. Aggregate interest rate risk exposure is expected to be unchanged. Return on assets and net worth ratios will be practically unchanged. Prompt Corrective Action is not expected to be a material constraint.

Social/Demographic Outlook

The U.S. population more than tripled from 76 million people in 1900 to 281 million people in 2000. The growth of 32.7 million people in the 1990s represented the largest numerical increase of any decade in U.S. history.

At the beginning of the century, half of the U.S. population was less than 22.9 years old. At the century's end, half of the population was more than 35.3 years old, the country's highest median age ever.

The United States' gender composition shifted from a majority male population to a majority female population around mid-century. As the United States entered the 21st century, most of the population lived in the South or the West, in metropolitan areas, was female, at least 35 years old, White (but much less so), owned a home, and lived alone or in a household with one or two other people.

The United States population was much more racially diverse in 2000 than in 1900. At the beginning of the century, 1 out of 8 Americans was of a race other than White; at the end of the century, the ratio was 1 out of 4. Large-scale immigration, primarily from Latin America and Asia, underlies both increased racial and ethnic diversity. In just the last two decades of the century, the Asian and Pacific Islander population tripled, and the Hispanic population more than doubled. Between 1998 and 2001 about 45 percent of the population increase was due to net immigration.

The rising economic tide of the late 1990s lifted the family income of almost all American families but also sharply increased the net worth gap between the rich and the rest of society. The percentage change in median net worth from 1998 to 2001 for families in the lowest 20 percent of income (14.4 percent) was less than that for those in the highest 10 percent (19.3 percent). The median net worth for most families rose 10.4 percent. Although equity markets declined in 2001, studies suggest that with equity prices as low as they were in October 2002, median family net worth still exceeded 1998 levels.

In 2001, 12.7 percent of surveyed families reported not having a checking account. The most commonly reported reason given by 28.6 percent of families was that the family did not write enough checks to make account ownership worthwhile. Another 14.0 percent said that they did not have enough money to make account ownership worthwhile. Of those surveyed, 22.6 percent said that they did not like dealing with banks; this response showed the largest increase since 1998 – 4.1 percentage points.

Families that did not have transaction accounts in 2001 were disproportionately likely to have low incomes, to be younger than 35, to be nonwhite or Hispanic, to be headed by a person who was neither working nor retired, to be a renter, and to have relatively low levels of wealth.

In summary, the United States population is increasing, aging, more racially diverse, and more likely to be female. Family income has risen in every income category, but the net worth gap between the rich and the rest of society has widened. In 2004, credit union products and services are expected to be tailored to meet the needs of this changing population.

Technological Outlook

As of December 31, 2002, approximately fifty percent of all federally insured credit unions reported having a website. The rate of website growth is currently 4.4 percent, but is declining annually as saturation is reached. Although the growth in new websites is declining, the growth in advanced websites is increasing. Interactive websites make up an increasingly larger percent of the total websites, currently 66.8 percent. Credit unions continue to offer the standard e-commerce services and are starting to implement more sophisticated services (i.e., aggregation, xx).

In 2004, credit unions will increasingly use the Internet and World Wide Web to deliver financial services. The growth rate of credit union websites will continue to decline as saturation is reached. Websites will continue to shift from Informational/Interactive to Transactional thus increasing transactional and reputation risks.

Vendors are developing e-Commerce products and solutions in-house and/or are establishing relationships with 3rd party vendors. The number of vendors offering vendor designed or 3rd party e-Commerce products will continue to increase. Vendors with turnkey products will continue to place system (hardware/software) security responsibility directly on their clients.

The more complex the systems and services become, the less likely credit unions (primarily small to mid size) will be able to effectively secure and manage those systems. To secure systems and protect member data, credit unions will need to spend more for technology, personnel, and staff training as well as gain management focus and commitment.

Political/Legislative Outlook

Regulatory Relief

In 2002, House Financial Services Committee member Shelly Moore Capito (R-WV) and Mike Ross (D-AR) introduced legislation (H.R. 3951) to provide regulatory relief for financial institutions, including credit unions. In response to an inquiry from Chairman Mike Oxley of the House Financial Services Committee, NCUA submitted several recommendations designed to reduce regulatory burden on federal credit unions. NCUA recommended that the legislation include provisions that would:

- 1. Allow credit unions to provide check cashing, wire transfers, and other money transfer services for nonmembers within the field of membership;
- 2. Increase the twelve-year maturity on loans;
- 3. Increase the one percent investment limit in CUSOs;
- 4. Expand the "reasonable proximity" requirement;
- 5. Expand investment options of Federal credit unions;
- 6. Allow mergers of credit unions with groups over 3,000; and
- 7. Provide relief from SEC registration requirements.

Reps. Capito and Ross reintroduced similar legislation (H.R. 1375) on March 20, 2003. The legislation includes all the provisions suggested by NCUA except for the provision that would expand the "reasonable proximity" requirement. On April 19, 2003, the Subcommittee approved the legislation, as amended, by voice vote. The amendment approved by the Subcommittee included a new section that would require all banking regulators, including NCUA, to report to Congress the number of minorities and women employed by the agencies. On May 20, 2003, the House Financial Services Committee approved H.R. 1375. Senate Banking Chairman Richard Shelby (R-Ala.) has asked regulatory agencies, including NCUA, to submit input to a regulatory relief package he will be crafting for committee consideration. Agency recommendations are due by June 30, 2003.

FY 2004 Appropriations

NCUA will continue to seek assistance from Congress to fund the Community Development Revolving Loan Fund (CDRLF). For fiscal year 2004, NCUA requested an additional \$1 million appropriation for the CDRLF over last year's funding level bringing the total amount requested to \$2 million. The additional appropriation could provide the CDRLF program even greater ability to further the growth and long-term viability of credit unions in low-income and underserved areas.

GAO Studies

In 2002, Senate Banking Committee Chairman Paul Sarbanes (D-MD) requested the Government Accounting Office (GAO) study and review NCUA's implementation of the Credit Union Membership Access Act of 1998. The study is expected to be completed in late 2003.

The FY 2003 appropriations legislation recently approved by Congress contains language asking for a study of the implementation of section 151 of the Federal Deposit Insurance Corporation Improvements Act of 1991 (FDICIA). GAO is also expected to study enforcement of Section 151 of FDICIA, evaluate the risk to consumers if this provision is not enforced, and make recommendations on which Federal agency could most effectively enforce this provision. The GAO report is expected to be submitted to Congress in early fall 2003.

Deposit Insurance Reform

Legislation to make structural changes to the Federal Deposit Insurance System and to consider reforms which would make it more effective has been introduced in both the House and the Senate. While the legislation does not affect the structure of the NCUSIF, it does increase the coverage for depositors in credit unions.

The Bush Administration has voiced its opposition to increasing the coverage for depositors. It is possible that a bill will be introduced to make structural changes to the Federal Deposit Insurance System without increasing insurance coverage.

Bankruptcy Reform

The House and Senate Judiciary Committees have both indicated their commitment to reintroduce legislation to reform the bankruptcy laws again this year. The House Judiciary Committee has scheduled hearings on the legislation, while the Senate Judiciary Committee has decided to skip the Committee process and bring legislation directly to the Senate floor.

NCUA has made several recommendations to legislators to change the legislation to include credit unions in the language that amends the bankruptcy insolvency laws with respect to the termination and netting of qualified financial contracts.

Fair Credit Reporting Act

The Fair Credit Reporting Act (FCRA) was enacted in 1970 to protect consumers and the ways their credit information is gathered and disseminated. The FCRA, which expires on December 31, 2003, prevents states from adopting separate rules on credit reporting. The House and Senate will hold hearings in May 2003 to consider whether and how to extend the FCRA. The FCRA is expected to be the main vehicle to carry the privacy debate.

Miscellaneous Legislation

President Bush's FY 2004 budget proposed the recharacterizing of several retirement vehicles, including Roth IRAs, Archer Medical Savings Accounts, and the Coverdell Education Savings Accounts. Also, the FY 2004 budget proposes to expand tax incentives for savings.

Under proposed Individual Development Account (IDA) legislation, all credit unions would be eligible for a transferable tax credit to offset the costs of setting up an IDA program. Under current law, only low-income credit unions are eligible for government assistance in the IDA program that is administered by the Department of Health and Human Services.

Election Year

It is important to note that 2004 is an election year where the full House is up for election, as well as one-third of the Senate. Most notably, it is a presidential election year. Although it is not easy to predict what will occur, legislative priorities generally shift during election years.

This environmental scan highlights the economic, social/demographic, technologic, and political/legislative environment that may affect credit union operations in 2004. Thus, this information influenced the development of NCUA's goals and strategies for 2004.

Strategic and Outcome Goals

Strategic Goal 1:

A system of financially sound, well-managed, federally insured credit unions able to withstand economic volatility.

Outcome Goals:

- 1.1. NCUA promotes effective risk management practices.
- 1.2. NCUA timely resolves safety and soundness issues.
- 1.3. NCUA's supervision efforts influence credit unions to effectively plan to meet current and future financial and managerial challenges.
- 1.4. NCUA diligently manages the National Credit Union Share Insurance Fund (NCUSIF).

Strategic Goal 2:

The safe integration of credit union financial services and emerging technology.

Outcome Goals:

- 2.1. NCUA's supervision process is designed to identify, measure, monitor, report, and control the risks that existing and emerging financial service technologies pose to credit unions and the NCUSIF.
- 2.2. NCUA provides information and resources to help ensure credit unions safely integrate, operate, and effectively manage existing and emerging financial service technologies.

Strategic Goal 3:

A regulatory environment that facilitates credit union innovation to meet member financial service expectations while maintaining safety and soundness.

Outcome Goals:

- 3.1. NCUA regulations are current, clearly written, flexible, necessary and relevant for an effective regulatory environment.
- 3.2. NCUA's supervision process supports credit union financial services that are innovative and competitive in a changing economic environment.
- 3.3. NCUA contributes to a statutory environment that promotes credit union innovation.

Strategic Goal 4:

Credit unions leverage their unique place in the American financial system to extend availability of service to all who seek such service, while encouraging and recognizing their historical emphasis on servicing those of modest means.

Outcome Goals:

- 4.1. NCUA promotes increased credit union membership and accessibility with service to the underserved and enhanced financial service offerings.
- 4.2. NCUA appropriately shapes the regulatory environment to allow credit unions to meet the changing economical and sociological financial needs of credit union members.
- 4.3. NCUA identifies and shares innovative initiatives to further credit union service while ensuring the safe and sound condition of the credit union system.

Strategic Goal 5:

NCUA's organization is appropriately structured to enable credit unions to continue to flourish while addressing the challenges of the 21st century.

Outcome Goals:

- 5.1. NCUA has the ability to identify emerging management and human capital issues and trends and implement timely, cost effective solutions.
- 5.2. NCUA strategic goals are supported by an integrated, reliable and secure Information Technology architecture.
- 5.3. NCUA's organizational structure supports a safe and sound credit union system while facilitating growth and development in a changing environment.
- 5.4. NCUA has the people, tools, and structure in place to minimize the impact of any potential crisis situation.

Resource Utilization Projection

The following chart shows how NCUA resources have been applied to accomplish its five strategic goals since 1999. The 2004 projected FTE and budget dollars are estimates only. The final 2004 budget will be approved by the NCUA Board in November 2003.

Goal		1999	2000	2001	2002	2003 ³	Est. 2004 ⁴
1	Budget	704.69	729.20	706.22	628.66	634.71	634.18
FTE	Actual	665.84	697.36	692.85	604.76	N/A	N/A
1	Budget	\$82,368,695	\$93,276,711	\$96,086,414	\$92,790,450	\$95,485,302	\$99,162,555
Dollars	Actual	\$79,927,400	\$89,008,270	\$92,422,097	\$84,528,781	N/A	N/A
2	Budget	34.41	39.00	31.81	36.48	31.86	36.18
FTE	Actual	30.52	35.32	30.98	34.81	N/A	N/A
2	Budget	\$4,172,141	\$5,738,137	\$4,928,441	\$5,460,094	\$4,792,946	\$5,657,114
Dollars	Actual	\$3,612,356	\$5,053,257	\$4,707,265	\$4,874,055	N/A	N/A
3	Budget	35.18	32.69	33.95	72.18	70.65	70.72
FTE	Actual	31.61	34.04	33.69	79.55	N/A	N/A
3	Budget	\$4,112,044	\$4,181,701	\$4,618,820	\$10,653,276	\$10,628,670	\$11,058,473
Dollars	Actual	\$3,794,983	\$4,344,719	\$4,493,986	\$11,119,362	N/A	N/A
4	Budget	129.34	115.84	123.67	151.58	126.20	126.54
FTE	Actual	116.25	118.16	122.47	145.68	N/A	N/A
4	Budget	\$15,118,454	\$14,818,098	\$16,826,083	\$22,372,974	\$18,984,865	\$19,786,804
Dollars	Actual	\$13,955,037	\$15,081,098	\$16,337,272	\$20,362,714	N/A	N/A
5	Budget	138.52	132.34	133.10	106.30	107.60	103.40
FTE	Actual	108.96	110.25	110.17	93.50	N/A	N/A
5	Budget	\$16,191,016	\$16,927,899	\$18,108,822	\$15,690,667	\$16,187,929	\$16,167,474
Dollars	Actual	\$13,079,304	\$14,071,940	\$14,695,977	\$13,069,330	N/A	N/A
Total	Budget	1042.15	1049.07	1028.75	995.20	971.02	971.02
FTE	Actual	953.18	995.13	990.16	958.30	N/A	N/A
Total	Budget	\$121,962,349	\$134,942,546	\$140,568,580	\$146,967,461	\$146,079,712	\$151,832,420
Dollars	Actual	\$114,369,080	\$127,559,283	\$132,656,597	\$133,954,242	N/A	N/A
% Tota Dollar (13.70%	11.53%	4.00%	.98%	N/A	N/A

 ³ The 2003 budget was approved by NCUA Board on November 21, 2002.
 ⁴ The 2004 FTE and budget projections are annualized and are for planning purposes only. The 2004 FTE and budget projections will not be approved by the NCUA Board until November 2003.

Annual Performance Goals, Means, and Strategies

Strategic Goal 1:

A system of financially sound, well-managed, federally insured credit unions able to withstand economic volatility

Outcome Goal 1.1:

NCUA promotes effective risk management practices.

1.1(a): NCUA Rules and Regulations promote the use of effective risk management practices.

<u> </u>	Measure	Target				
(1) The review and	Complete	one third	annually			
and Regulations as	appropria					
	H	listorical	Performa	nce		
	99	00	01	02	Est. 03	Est. 04
(1) Complete by	N/A	N/A	N/A	N/A	12/03	12/04

1.1(b): NCUA's risk-focused supervision process provides credit unions with useful, effective, and efficient means for improving their risk management practices.

Measure					<u>Target</u>	
(1) Recommendations from the post				Implement by year-end		
implementation pro	gram eva	luation				
conducted by the O	ffice of E	xaminatio	on and			
Insurance in 2003						
(2) Necessary change	ges identi	fied throu	ıgh	Implemen	nt by year-	end
third-party reviews	(i.e., OIG	6, GAO, C	OMB,			
etc.)						
(3) Question 2^5 on the revised NCUA			4.5 average rating			
Examination Surve	у					
(4) Corporate credit	t unions w	vith a CR	IS Risk	90% or better		
Management rating	of 3 or b	etter				
	Н	listorical	Performa	nce		
	99	00	01	02	Est. 03	Est. 04
(1) Implement by	N/A	N/A	N/A	N/A	N/A	12/04
(2) Implement by	N/A N/A N/A			N/A	N/A	12/04
(3) 4.5 or >	(3) 4.5 or > N/A N/A N/A			N/A	4.5	4.5
(4) 90% or $>$	100%	100%	100%	100%	100%	100%

⁵ Question 2 asks whether the examination provided management with sufficient direction for improving risk management at the credit union.

NCUA Combined Annual Performance Report 2002 / Initial Annual Performance Plan 2004

1.1(c): Emerging risks and trends are identified and evaluated for resulting regulatory changes, changes to the supervision process, and/or the development of guidance.

Measure				Target		
(1) National Risk Trends Report and other			Distribute to staff semi-			
communications			annually	and as need	ded	
Historical Performa			Performa	nce		
99 00 01 02 Est. 03				Est. 03	Est. 04	
(1) Distribute by	by N/A N/A N/A N/A 3/03 3/0					3/04
					9/03	9/04

Outcome Goal 1.2:

NCUA timely resolves safety and soundness issues.

1.2(a): The percentage of federally insured credit unions (FICUs) with long-standing unresolved problems that threaten their safety and soundness is limited.

	Measure				Target	
(1) FICUs with a CAMEL code 3 or greater			25 percent or less			
(2) FICUs that rema	ain a CAN	MEL code	e 3 or	3 percent	or less	
greater for 36 mont	hs and ha	ve a		_		
Management comp	onent cod	e of 3 or	greater			
(3) FICUs that rema	ain a CAN	MEL code	e 4 or 5	1 percent	or less	
for more than 12 m	onths					
(4) FICUs with a re	turn on as	ssets of le	ss than	Acceptable range is 1 percent		
0.50% and net wort	h less tha	n 6%		+ or (-) .25%		
	H	listorical	Performa	nce		
	99	00	01	02	Est. 03	Est. 04
(1) 25% or less	23%	20%	20%	22%	25%	25%
(2) 3% or less	3.78% 3.01% 3.11%			2.83%	3%	3%
(3) 1% or less	1%	1%	1%	1%	1%	1%
(4) 1% +(-) 25%	1.36%	0.73%	0.70%	0.63%	0.75%	0.75%

1.2(b): FICUs in danger of insolvency are effectively monitored and assessed for continued viability.

<u> </u>	<u>Target</u>					
(1) FICUs with a net worth ratio of less than			0.25 percent or less			
two percent						
	H	Iistorical	Performation	nce		
	99	00	00 01 02 Est. 03 Est. 04			Est. 04
(1) 0.25 % or less						0.25%

Outcome Goal 1.3:

NCUA's supervision efforts influence credit unions to effectively plan to meet current and future financial and managerial challenges.

1.3(a): NCUA staff, credit unions, and other interested parties are proficient in assessing strategic risk and understanding strategic planning concepts.

Measure				<u>Target</u>			
(1) Percentage of FICUs with a high strategic Baseline to be establishe				lished			
risk rating							
Historical Performan			nce				
	99	00	01	02 Est. 03 Est. 04			
(1) Baseline TBD	N/A	N/A	N/A	N/A	N/A	TBD	

1.3(b): NCUA provides credit unions and staff with critical and valuable information to assist with planning and evaluating emerging issues.

Measure					<u>Target</u>		
(1) Question 1 ⁶ on the revised NCUA			4.5 average rating				
Examination Survey							
(2) Letters to Credit	t Unions,	Regulato	ry	Issue as w	varranted		
Alerts, and other co	mmunica	tions					
(3) Recommendation	ons to imp	rove NC	UA's	Implement as necessary			
communication pro	cesses ide	entified by	y audits				
conducted by the O	IG.						
	H	listorical	Performa	nce			
	99	00	01	02	Est. 03	Est. 04	
(1) 4.5 or $>$	N/A	N/A	N/A	N/A	4.5	4.5	
(2) Issue by	N/A N/A N/A			N/A	N/A	12/04	
(3) Implement by	N/A	N/A	N/A	N/A	N/A	12/04	

Outcome Goal 1.4:

NCUA diligently manages the National Credit Union Share Insurance Fund (NCUSIF).

1.4(a): NCUA diligently manages the NCUSIF to support credit union deposit insurance needs.

Measure	Target
(1) NCUSIF Equity Ratio	1.3 percent
(2) Percentage of the credit union industry's market share of federally insured assets	Increase from prior year

⁶ Question 1 asks if the examiner communicated effectively with management and officials throughout the examination (e.g., sharing information, discussing applicable current credit union issues).

Historical Performance								
99 00 01 02 Est. 03 Est. 04								
(1) 1.3% 1.3% 1.25% 1.27% 1.3% 1.3%								
(2) % Increase	5.63%	5.55%	5.99%	6.31%	6.32%	6.33%		

Means and Strategies:

- 1. Focus the risk-focused examination on the forward-looking analysis of the seven areas of risk relevant to credit union operations and on credit union management's ability to identify, evaluate, monitor, and control risk in their institutions.⁷
- 2. Conduct quality control reviews and supervisory examiner appraisals of the risk-focused examinations at the regional level to help ensure the integrity and effectiveness of risk-focused examination process.
- 3. Work cooperatively with the State Supervisory Authorities in their assessment of the financial and operational condition of federally insured state-chartered credit unions and in properly managing their risk to the NCUSIF.
- 4. Utilize supervision tools currently available and under development to evaluate risk to the NCUSIF at the individual credit union, geographic area, region, and national level and react appropriately to mitigate this risk.
- 5. Continue to issue Letters to Credit Unions, Regulatory Alerts, Technical Bulletins and other official communications as warranted on a timely basis.
- 6. Ensure the Central Liquidity Facility continues to operate in an efficient and timely manner in meeting the unforeseen liquidity needs of its members.

Strategic Goal 2:

The safe integration of credit union financial services and emerging technology

Outcome Goal 2.1:

NCUA's supervision process is designed to identify, measure, monitor, report, and control the risks existing and emerging financial service technologies pose to credit unions and the NCUSIF.

2.1(a): NCUA Information System & Technology (IS&T) subject matter examiner workforce possesses an above average knowledge of procedures and controls in internal and external IS&T environments.

Measure	Target
(1) Appropriate number of IS&T Subject Matter Examiners (SME) with the desired competency level.	Determined by each Region based on the number, size, and services of its credit unions
(2)): IS&T SME Concept Understanding ⁸	Review and, if necessary, update by year-end

⁷ The seven risk areas are; credit, interest rate, liquidity, transaction, compliance, strategic, and reputation.

Historical Performance								
99 00 01 02 Est. 03 Est. 04								
(1) TBD	N/A	N/A	N/A	N/A	N/A	TBD		
(2) Complete by	N/A	N/A	N/A	N/A	N/A	12/04		

Outcome Goal 2.2:

NCUA provides information and resources to help ensure credit unions safely integrate, operate, and effectively manage existing and emerging financial service technologies.

2.2(a): The credit union community's use and understanding of technology planning including disaster recovery and contingency plans, due diligence expectations and best practices is enhanced.

<u> </u>	<u>Target</u>					
(1) Guidance on eff	effective technology Issue as necessary					
management practices						
	H	listorical	Performa	nce		
99 00 01 02 Est. 03 Est.					Est. 04	
(1) Issue by	N/A	N/A	N/A	N/A	N/A	12/04

Means and Strategies:

- 1. Develop and implement a comprehensive program designed to provide initial and continuing education/training to subject matter examiners, examiners and SSA staff. This program should include establishing a baseline, program testing, evaluation, and reassessment through an examiner survey.
- 2. Enhance the sharing of Information Systems and Technology best practices among examiners, credit unions and trade associations through group meetings, regional intranet sites, and participation in sessions provided by the trade associations.
- 3. Monitor the number of CUs engaging in e-commerce activity and the type of activity utilized (informational, transactional, interactive).
- 4. Promote voluntary agreements for 3rd party e-commerce vendor reviews.
- 5. Track e-commerce providers to monitor the volume and level of associated risk.

Strategic Goal 3:

A regulatory environment that facilitates credit union innovation to meet member financial service expectations while maintaining safety and soundness

Outcome Goal 3.1:

NCUA regulations are current, clearly written, flexible, necessary and relevant for an effective regulatory environment.

⁸ A Concept Understanding is the list of knowledge, skills and abilities that a SME should possess after a specified period of time.

3.1(a): NCUA regulations facilitate credit union innovation.

<u> </u>	Target					
(1) The completed review and update of the			One third annually			
NCUA Rules and R	NCUA Rules and Regulations as appropriate.					
	H	listorical	Performa	nce		
	99 00 01			02	Est. 03	Est. 04
(1) Complete by	N/A	N/A	N/A	N/A	12/03	12/04

Outcome Goal 3.2:

NCUA's supervision process supports credit union financial services that are innovative and competitive in a changing economic environment.

3.2(a): The NCUA Board's regulatory philosophy is effectively communicated throughout all levels of the organization.

Measure				Target			
(1) Employee satisfaction level with				A mid-range response on			
management communication of				Question	64 of the H	Human	
organizational information.				Capital Survey ⁹			
	H	listorical	Performa	nce			
	99	00	01	02	Est. 03	Est. 04	
(1) Mid-range	N/A N/A N/A			N/A	N/A	Mid-	
						range	

3.2(b): NCUA's supervision process is efficient, effective, flexible and facilitative in a competitive environment yet maintains safety and soundness standards.

Measure				Target			
(1) Credit union satisfaction with relevancy,				Rating of	Rating of 4.5 or greater		
(risk) focus and effectiveness of NCUA's							
supervision process							
3 and 7 of the NCU	A Exami	nation Su	rvey ¹⁰ .				
(2) Examination and supervision productive				50% or greater			
time as a percentage	e of total	examiner	time.				
	H	listorical	Performa	nce			
	99	00	01	02 Est. 03 Est. 04			
(1) 4.5 or >	N/A	N/A	N/A	N/A	4.5	4.5	
(1) 50% or >	57%	56%	59%	59%	59%	59%	

⁹ Question 64 of the Human Capital Survey asks NCUA employees to rate their satisfaction level with the information they receive from management on what's going on in their organization.

¹⁰ Question 3 asks if the topics discussed with credit union officials were relevant to the identified risks and potential risk exposure in the credit union. Question 7 asks if the overall examination process was effective.

Outcome Goal 3.3:

NCUA contributes to a statutory environment that promotes credit union innovation.

3.3(a): Communication of legislative and regulatory information is efficient, timely and effective.

Measure				Target		
(1) Availability of legislative and regulatory			Publish as appropriate			
information to credit unions, credit union						
leagues, and trade a	leagues, and trade associations.					
	H	Iistorical	Performa	nce		
	99 00 01			02	Est. 03	Est. 04
(1) Publish by	N/A	N/A	N/A	N/A	N/A	12/04

Means and Strategies:

- 1. Promote the flexible regulatory philosophy through publications and meetings.
- 2. Review examination and supervision procedures for necessary changes considering economic conditions.
- 3. Review NCUA regulations for both natural person and corporate credit unions for needed changes to ensure they are current, necessary, and effective.
- 4. Enhance the ability of NCUA to share information and legislative efforts with credit unions, leagues, State Supervisory Authorities and associations.
- 5. Continue to promote a strong dual-chartering system by maintaining a balanced "playing field" through the appropriate means for the two systems.
- 6. Review and consider all communications/input regarding the effectiveness of all regulations.

Strategic Goal 4:

Credit unions leverage their unique place in the American financial system to extend availability of service to all who seek such service, while encouraging and recognizing their historical emphasis on servicing those of modest means

Outcome Goal 4.1:

NCUA promotes increased credit union membership and accessibility with service to the underserved and enhanced financial service offerings.

4.1(a): Financial service availability is expanded to people from all walks of life.

Measure	Target
(1) Potential underserved members added	An amount equal to or above
	the three-year moving
	average number of potential
	underserved members added

Historical Performance						
99 00 01 02 Est. 03 Est. 04						
(1) Three year moving average	N/A	2.37	16.1	23.5	14	18

4.1(b): Emerging trends in demographics and financial service offerings are identified and shared with examiners, State Supervisory Authorities and federal credit unions.

Measure				Target		
(1) An annual survey of emerging trends in			Publish by year-end			
demographics and financial service offerings						
Historical Performar			nce			
	99	00	01	02	Est. 03	Est. 04
(1) Publish by	N/A	N/A	N/A	N/A	N/A	12/04

4.1(c): Common themes or reasons for the success or failure of newly chartered credit unions are identified.

Measure			Target			
C C			Revise or appropriately			
				update by year-end		
Historical Performan				nce		
	99	00 01 02 Est. 03 Est.				Est. 04
(1) Revise by	N/A	N/A	N/A	N/A	N/A	12/04

Outcome Goal 4.2:

NCUA appropriately shapes the regulatory environment to allow credit unions to meet the changing economical and sociological financial needs of credit union members.

4.2(a): The regulatory environment allows credit unions to enhance financial services by reducing regulatory barriers and sharing information and legislative efforts with credit unions, leagues, and associations.

Measure				Target		
				An amount equal to or above the three-year moving		
				average		
	H	listorical	Performa	nce		
	99	00	01	02	Est. 03	Est. 04
(1) Three year	75.4 77.6 79.4			80.9	82.8	84.6
moving average	2.5%	2.9%	2.3%	1.9%	2.3%	2.2%

¹¹ The chartering model encompasses the established standards for organizing and chartering a credit union. The study will focus on ways in which the standards may be modernized for more successful chartering.

NCUA Combined Annual Performance Report 2002 / Initial Annual Performance Plan 2004

Outcome Goal 4.3:

NCUA identifies and shares innovative initiatives to further credit union service while ensuring the safe and sound condition of the credit union system.

Measure				Target		
(1) Communications describing best practice			Post articles semi-annually			
member service solutions						
(2) Single focus workshops that foster <i>Access</i>			Conduct	by year-en	d	
Across America Initiative objectives						
	H	Iistorical	Performa	nce		
	99	00	01	02	Est. 03	Est. 04
(1) Post by	N/A	N/A	N/A	N/A	N/A	6/04
						12/04
(2) Conduct by	N/A	N/A	N/A	N/A	N/A	12/04

4.3(a): Innovative best practice member service solutions are available to credit unions.

Means and Strategies:

- 1. Promote and enhance the ability of federal credit unions to expand the availability of affordable products and services to people from all walks of life through the *Access Across America* initiative.
- 2. Encourage credit union use by all Americans through an education initiative on the value of the NCUSIF account coverage.
- 3. Encourage and facilitate federally chartered credit unions to focus on providing competitive services based on sound business practices, to partner with others to increase efficiencies and to consider means to provide technologically based services to those not having access to the Internet.
- 4. Provide federal credit unions with an efficient process to expand fields of membership through effective statutes (including Federal legislation), regulations, policies and procedures.
- 5. Identify challenges in forming new federal charters and expanding existing charters, and identify and share resources to mitigate those challenges, partnering with trade associations and others to enhance service to underserved groups.
- 6. Facilitate the identification of resources available for federal credit unions to obtain economies of scale and to attract and retain new members, especially the underserved.

Strategic Goal 5:

NCUA's organization is appropriately structured to enable credit unions to continue to flourish while addressing the challenges of the 21st century

Outcome Goal 5.1:

NCUA has the ability to identify emerging management and human capital issues and trends and implement timely, cost effective solutions.

5.1(a): Human resource decisions are optimal, supported by data and aligned with the agency's mission, values, and goals.

Measure				<u>Target</u>		
				Act on areas identified for improvement in the 2003		
				survey.		
	H	listorical	Performa	nce		
	99 00 01			02	Est. 03	Est. 04
(1) Complete by	N/A	N/A	N/A	N/A	N/A	12/04

5.1(b): Subject Matter Examiners (SME) maintain the requisite competencies required by their SME designation.

Measure				<u>Target</u>			
(1) SME Concept Understanding Standards				Review a	Review and, if necessary,		
				update annually			
					response ra	ting of	
Survey competency self-assessment on				4 ¹² or better			
questions pertaining	g to the S	ME desig	nation.				
	H	listorical	Performa	nce			
	99	00	01	02	Est. 03	Est. 04	
(1) Complete by	N/A N/A N/A			N/A	N/A	12/04	
(1) 4 or >	N/A	N/A	N/A	N/A	N/A	4	

5.1(c): NCUA staff has the requisite information technology skills to effectively support the accomplishment of agency mission and goals.

Measure				<u>Target</u>			
					Average response rating of		
				4^{13} or be	tter		
questions pertaining	g to the us	se of agen	icy				
provided hardware,	purchase	d softwar	e, and				
custom applications	5.						
	H	listorical	Performa	nce			
	99 00 01			02	Est. 03	Est. 04	
(1) 4 or >	N/A	N/A	N/A	N/A	N/A	4	

 ¹² A rating of 4 indicates employee is provided training to achieve the requisite competency level.
 ¹³ A rating of 4 on the 5 point training and experience scale indicates the employee uses the hardware or software independently as a regular part of the job, normally without review by a supervisor or senior employee

Measure				Target			
(1) FFIEC Annual Report			Advancement of inter-				
				agency w	orking gro	up	
				mutual goals.			
Historical Performance							
	99	00	01	02	Est. 03	Est. 04	
(1) Complete by	N/A	N/A	N/A	N/A	N/A	12/04	

5.1(d): Efficiency and effectiveness is enhanced through partnerships with sister FFIEC agencies.

Outcome Goal 5.2:

NCUA strategic goals are supported by an integrated, reliable and secure Information Technology architecture.

5.2(a): NCUA program and operational support-related capabilities are enhanced by leveraging existing and emerging technologies.

Measure				Target			
(1) Independent customer service survey				Equal to or above peer group			
evaluation				average rating.			
Historical Performance							
	99	00	01	02	Est. 03	Est. 04	
(1) Equal to or above peer group	N/A	N/A	N/A	3.83	3	3	

5.2(b): Security reviews reflect minimal deficiencies

Measure				Target			
(1) Government Information Security Reform				Minimum material			
Act-mandated security review				deficiencies noted ¹⁴			
Historical Performance							
	99	00	01	02	Est. 03	Est. 04	
(1) Deficiencies noted	N/A	N/A	N/A	None	None	None	

5.2(c): NCUA networks and servers are reliable.

Measure	Target
	Maintain at an acceptably high level (98%)

¹⁴ If any determined, they will be corrected as soon as practical and prudent given the nature of the deficiency and the degree of risk.

Historical Performance						
	99	00	01	02	Est. 03	Est. 04
(1) 98 %	N/A	N/A	N/A	98.94	98	98
Availability				98.57	98	98

Outcome Goal 5.3:

NCUA's organizational structure supports a safe and sound credit union system while facilitating growth and development in a changing environment.

5.3(a): NCUA employs sound business planning principles at all levels of the agency to assess past performance and improve future operating results.

Measure			<u>Target</u>				
(1) Requirements d	etailed in	NCUA		Complete	Complete applicable		
Instruction 9501 "N	ICUA Str	ategic and	d	requirements by year-end		ir-end	
Annual Performanc	Annual Performance Planning" dated April						
15, 2003.							
Historical Performat			nce				
99 00 01			02	Est. 03	Est. 04		
(1) Complete by	N/A	N/A	N/A	N/A	N/A	12/04	

5.3(b): The current environment and NCUA organizational structure and procedures are continually assessed to enhance effectiveness and efficiency.

Measure				Target		
(1) Closure of Regi	on IV off	ice, reloca	ation of	Complete by year-end		
Region VI office, and	nd integra	ation of st	aff			
(2) Postmortem rev	iew of the	e Region 1	IV	Initiate by	y year-end	
office closure and the	he Regioi	n VI offic	e			
relocation						
	H	listorical	Performa	nce		
	99	00	01	02	Est. 03	Est. 04
(1) Complete by	N/A	N/A	N/A	N/A	N/A	12/04
(2) Initiate by	N/A	N/A	N/A	N/A	N/A	12//04

5.3(c): NCUA examination and supervision procedures are appropriately structured to identify and minimize the potential risks arising from large credit unions.

Measure			Target			
(1) Large credit union pilot program findings			Implement by year-end			
Historical Performa			Performa	nce		
	99	00	01	02	Est. 03	Est. 04
(1) Implement by	N/A	N/A	N/A	N/A	N/A	12/04

5.3(d): The Economic Development Specialist Program is appropriately structured to provide enhanced economic development support.

Measure				Target		
(1) Economic Development Specialist			Complete study by year-end			
Program Study	Program Study					
	H	listorical	Performa	nce		
99 00 01			02	Est. 03	Est. 04	
(1) Complete by	N/A	N/A	N/A	N/A	N/A	12/04

Outcome Goal 5.4:

The people, tools, and structure is in place to minimize the impact of any potential crisis situation.

5.4(a): The operational impact of a crisis situation is minimized.

Measure				Target		
(1) Continuity of Operations Management			Review, test and, if			
			necessary, update by year-		y year-	
Plan			end			
	H	listorical	Performa	nce		
	99	00	01	02	Est. 03	Est. 04
(1) Test and update by	N/A	N/A	N/A	N/A	N/A	12/04

5.4(b): NCUA physical, human capital and information technology assets are protected during a crisis situation.

Measure				Target		
			Review, test and, if necessary, update by year-			
Plan	5 1			end		
	H	listorical	Performa	nce		
	99	00	01	02	Est. 03	Est. 04
(1) Test and update by	N/A	N/A	N/A	N/A	N/A	12/04

- 1. Employ effective business planning strategies to continually evaluate the validity and applicability of NCUA's strategic goals, outcome goals, and annual performance goals and measures.
- 2. Ensure human capital support systems provide necessary tools to meet current and evolving requirements of risk-focused transition and those set by the Office of Personnel Management.

- 3. Evaluate emerging technologies as potential tools to enhance operational effectiveness and efficiency where appropriate.
- 4. Promote internal collaboration and efficiency by maintaining a continual strategic dialog between all NCUA Regional and Office Directors through their participation on the Strategic Management Council.
- 5. Identify, resolve, and report security weaknesses and risks, as well as protect against future vulnerabilities and threats in accordance with the Government Information Security Reform Act, and the Office of Management and Budget's Updated Guidance on Security Plans of Action and Milestones.

Strategic Program Evaluation

The NCUA Office of the Inspector General's 2003 -2004 audit schedule includes the following audits:

2003 PROJECTS

- Financial statement audits (4)
- Government Information Security Act 2003
- Material loss reviews (as necessary)
- Nationwide Member Complaint Process
- NCUA Risk Based Exam Scheduling Program
- Credit Union E-Commerce
- Federally Insured State Chartered Credit Unions
- Training and Equipment provided to State Supervisory Authorities

2004 PROJECTS

- Financial statement audits (4)
- Government Information Security Act 2004
- Material loss reviews (as necessary)
- Resource Allocation Process
- Adequacy of Information Technology Vendor Reviews
- Geo Differential
- Subject Matter Examiners
- Risk Focused Examination Process
- Communication with Credit Unions

SECTION IV: Combined Appendices

APPENDIX A: Cross-Cutting Strategies

NCUA participates in various interagency working groups to share ideas, promote the advancement of mutual goals, and increase consistency and efficiency. Following is a list of interagency working groups NCUA staff participated in during 2002, along with a brief description of major 2002 accomplishments. NCUA anticipates working in collaboration with these same groups in 2004.

Atlanta Federal Executive Board (FEB). FEBs operate in major metropolitan areas around the United States to discuss areas of common interest such as security to leaders of Federal agencies.

Bank Fraud Working Group. The BFWG is chaired by the Fraud Section of the Department of Justice and generally meets on a monthly basis to discuss issues of concern to the various agencies. The current membership includes the financial regulatory agencies and a number of law enforcement agencies. Its primary purpose is to provide a forum to enhance cooperation between these entities in order to assure that crimes against federally insured financial institutions are promptly prosecuted to the full extent of the law. Recently the group has been developing standard civil prohibition language for use in criminal plea agreements.

Banking Agencies FOIA Working Group.

This group is comprised of disclosure officers from each of the financial institution regulators and focuses on developing consistency among the agencies' disclosure policies for examination materials and sharing best practices on general disclosure issues.

Conference of State Bank Supervisors (CSBS) District One. Our involvement with the CSBS includes semi-annual meetings between state and federal regulators. The

meetings are designed to coordinate regional issues, discuss common areas of concerns and identify upcoming risks. The CSBS meetings also allow us to keep up to date on regulatory issues affecting other federal regulators.

Dallas Regional Bank Fraud Working

Group. This group's function is to discuss and share information of mutual interest to regulatory and law enforcement agencies regarding white collar crime in financial institutions. In 2002, the group made participants better informed of issues and initiatives important to fellow agencies, most often related to fraudulent activities.

Economic Growth and Regulatory Paperwork Reduction Act (EGRPA)

Interagency Group. This group, which is made up of all the financial institution regulators, is required by section 2222 of the EGRPRA of 1996 to categorize all of the agencies regulations by type and then issue a notice and request for comment for each of the categories. The notice must request comment on areas of the regulations that are outdated, unnecessary, or unduly burdensome. This must be done on a 10-year cycle. The first cycle ends in September 2006.

Employment Information Work Group. The Employment Information Work Group serves as a conduit for OPM to report on the employment information program, funded by legislatively-mandated fees from all federal agencies, and receive input and evaluations of program effectiveness from agency users. Participation in the work group has kept OHR up to date on interagency services including USAJOBS internet and automated telephone systems advertising federal vacancies, automated application services, and information on federal employment.

Employee Relations Network. The OPM sponsored network serves as a conduit for employee relations information sharing across Executive Branch agencies. Participants share and/or disseminate information on employee relations issues/practices, e.g., conferences, training, key misconduct issues/cases, and MSPB and Court decisions. Discussions of new issues/initiatives and their impact in personnel actions contribute to the successful adjudication of cases.

FACTS Notes Committee. This group, comprised of representatives from the US Treasury, FDIC and OMB, was formed to establish financial reports for non-appropriated agencies. Significant achievements include development of report formats consistent with the President's budget and the report to Congress.

Fair Credit Reporting Act (FCRA) Group.

This group, which consists of all the financial institution regulators, is working on writing regulations that implement the FCRA, with the help of Federal Trade Commission (FTC) staffers. The Gramm-Leach-Bliley Act gave rule-writing authority to the financial institution regulators for the first time. Previously, the FTC attempted to analyze the law through staff legal opinions. The group is working on its second proposed rule to make it compatible with the privacy rule and current industry practices. The group has not met in several months, however, as the group awaits possible amendments to the FCRA that Congress is likely to make this session.

Fair Lending Task Force. This group is chaired by the Federal Reserve and is comprised of representatives from the federal financial institution regulators and others including HUD and Treasury. The group meets every other month to share information on fair lending issues and develop uniform strategies to fair lending problems. The group has developed policy statements and brochures in the past but has not issued any documents in the past few years.

Federal Financial Institutions Examination Council (FFIEC). The FFIEC is an interagency body empowered to prescribe uniform principles, standards, and report forms for the federal examination of financial institutions by the Board of Governors of the Federal Reserve System, the Federal Deposit Insurance Corporation, the National Credit Union Administration, the Office of the Comptroller of the Currency, and the Office of Thrift Supervision and to make recommendations to promote uniformity in the supervision of financial institutions. To effectively administer projects in all its functional areas, the Council established six interagency task forces, each including one senior official from each agency. The Council also established the Legal Advisory Group, composed of a senior legal officer from each agency.

Activities of the six FFIEC Interagency Staff Task Forces

<u>Task Force on Consumer Compliance:</u> This task force promotes policy coordination and uniform enforcement of consumer protection laws and regulations. Initiatives addressed in 2002:

- Examination procedures for the Home Ownership and Equity Protection Act
- Examination procedures for the rule on prohibition against using interstate branches primarily for deposit production
- Consumer leasing examination procedures
- HMDA efficiency
- Guidance in dealing with the lapse of FEMA authority to issue flood insurance contracts

<u>Task Force on Examiner Education:</u> This task force promotes interagency education through timely, cost-efficient, state-of-the-art training programs for agency examiners. Initiatives addressed in 2002:

- Update Release of the first InfoBase CD on Subprime Lending
- Negotiated Agreement with the Conference of State Banking Supervisors to co-sponsor an online distance-learning course on fraud identification
- Development of three Supervisory Update sessions including topics on subprime lending, credit scoring, electronic financial services, and risk management

<u>Task Force on Information Sharing:</u> This task force promotes the sharing of electronic information among the FFIEC agencies to support the supervision, regulation, and deposit insurance responsibilities of financial regulators. Initiatives addressed in 2002:

- Establishment of a process to transmit FDIC documents to the FRB securely and an automated T1 line between the FDIC and the OTS for secure e-mail and bulk data transmissions
- Establishment of a collaborative website among FFIEC agencies

Task Force on Reports: This task force helps to develop interagency uniformity in the reporting of periodic information needed for effective supervision and other public policy purposes. Initiatives in 2002:

- Call Report processing modernization
- Reporting requirements for the Call Report

Task Force on Supervision: This task force promotes quality, consistency, and

effectiveness in examination and supervisory practices to minimize regulatory burden. Initiatives in 2002:

- Interagency guidance on implicit recourse in asset securitization
- Interagency questions and answers on the capital treatment of recourse, direct credit substitutes, and residual interests in asset securitization
- Interagency advisory on the regulatory capital treatment of accrued interest receivable related to credit card securitization
- Crisis management efforts updated supervisory communication protocols
- Credit card and subprime lending identified accounting, policy and examination issues related to assessing the associated risks
- Corporate Governance and Audit approved a Notice of Proposed Rule Making that would strengthen the authority of federal banking agencies to take disciplinary actions against independent public accountants and accounting firms that perform audit and attestation services required by section 36 of the Federal Deposit Insurance Act
- Capital Standards issued supervisory guidance to address the appropriate capital treatment of certain asset securitization activities
- Information Technology focused resources to update and revise the FFIEC's Information Systems Examination Handbook

<u>Task Force on Surveillance Systems</u>: This task force oversees the development and implementation of uniform interagency surveillance and monitoring systems. Initiatives in 2002:

> • Electronic distribution of the Uniform Bank Performance Report (UBPR)

- Internet versions of related statistical reports
- New UBPR pages for securitization and fiduciary activities

Legal Advisory Group NCUA attorneys in the Office of General Counsel are members of the FFIEC interagency Legal Advisory Group. This group considers and provides advice on legal issues arising from the work of the Federal Financial Institution Examination Council; its members are the General Counsels from the agencies making up the Council. In 2002, among other matters, the group addressed data collection and distribution costs associated with financial institution compliance with the Home Mortgage Disclosure Act that is expected to promote fair sharing of the costs among the agencies

Federal Interagency Travel Committee. This group assists GSA in development of travel management and policy. Significant achievements include streamlining travel activities through the use of the travel card and developing the Premier Lodging Program to keep lodging rates in high-rate areas within established government rates.

Financial and Banking Information Infrastructure Committee (FBIIC). The FBIIC is a standing committee of the President's Critical Infrastructure Protection Board, serves as the Office of Homeland Security Financial Markets Work Group, and is charged with coordinating federal and state financial regulatory efforts to improve the reliability and security of the U.S. financial system. Treasury's Assistant Secretary for Financial Institutions chairs the committee.

FIRREA Compensation Committee. The Compensation Committee facilitates information sharing among FIRREA agencies on compensation and classification programs, practices, and issues to solve problems and identify best practices. OHR participation has assisted NCUA in meeting the legal requirement to maintain comparability across FIRREA agencies in compensation programs.

Government Performance and Results Act Financial Institutions Regulatory Working Group. This interagency working group is composed of the federal financial regulatory agencies. It was formed to work on issues related to common strategic goals and to collaborate in understanding and meeting GPRA requirements. Initiatives taken by this group in 2002 include sharing of "best practices" and addressing common budget and planning issues.

Gramm-Leach-Bliley Act (GLBA) Study Working Group. This group, which is chaired by Treasury and includes all the financial institution regulators, the Federal Trade Commission, the Commodity Futures Trading Commission, and the Securities and Exchange Commission, is preparing a report for Congress required by GLBA §508 on information sharing practices among financial institutions and their affiliates. The report is nearing completion and will contain recommendations regarding legislative actions to address consumer privacy issues. The same agency representatives also meet as needed to discuss questions regarding interpretation of the GLBA consumer privacy provisions.

High Risk Money Laundering and Related Financial Crimes Areas (HIFCA) NY/NJ.

HIFCA is comprised of federal, state and local enforcement authorities in the New York City area with the goal of combating money laundering. Our participation in HIFCA includes periodic meetings to address the tracing of funds, collaborative investigative techniques and the exchange of information on money laundry issues among participants.

Human Resources Management Council

(HRMC). The HRMC is an interagency advisory group of federal HR Directors, chartered by OPM, identifies emerging government-wide human resources management policy and operational issues and proposes specific measures and approaches for dealing with them. The HRMC worked with OPM in developing and refining the Human Capital Scorecard and government-wide human capital survey NCUA has used in human capital planning.

Interagency Accounting Seminar Planning

Committee. The Interagency Accounting Seminar Planning Committee plans and oversees the annual Interagency Accounting Seminar. The objective of the seminar is to update participants on emerging accounting and auditing issues. During 2002, the committee held a successful seminar and began planning for the 2003 seminar.

Interagency Budget Group. This group covers budget related issues of the smaller and non-CFO agencies. Efforts have resulted in standardization of budgetary reporting to OMB.

Interagency Ethics Council. This group, which is comprised of ethics representatives from all federal executive branch agencies, meets monthly to share information on developments in ethics law and regulations, such as Office of Government Ethics news as well as interpretations of the Executive Branch Standards of Conduct regulations.

Interagency Relocations Advisory

Committee. This group communicates developments in the moving and real estate industry which affect relocation policies. The group has influenced changes to relocation regulations and related activities.

Interagency Staffing Issues Group. The Interagency Staffing Issues Group facilitates

cross-agency information sharing on federal staffing issues and provides a sounding board for OPM on proposed and existing staffing programs. Participation in the Group provided OHR staff with up to date information on current staffing issues and initiatives; OPM issuances, legislation, and executive orders; problems and best practices; and evaluations of staffing products and services.

National Academy of Public Administration (NAPA). NAPA is an independent, nonpartisan organization chartered by Congress to assist federal, state, and local governments in improving their effectiveness, efficiency, and accountability. Its Center for Human Resources Management (CHRM) provides research, information, education, & consulting services on human resources issues to help organizations strengthen their capacity to develop & deliver effective human resources programs. Participation in NAPA conferences and meeting during 2002 is assisting NCUA in meeting the human capital goals set out in the President's Management Agenda.

National Association of State Credit Union Supervisors (NASCUS). We meet semiannually with NASCUS to discuss areas of mutual concern to the NCUA and state credit union regulators. The primary achievement of these meetings is the development of a national Document of Cooperation between the NCUA and state regulators. The Document of Cooperation defines our regulatory efforts regarding state chartered credit unions.

New England Regulatory Compliance

Council (NERCC). NERCC involves state and federal financial regulators located in New England. NERCC's goals include providing a forum for inter-agency communications, promoting greater compliance with consumer compliance laws, promoting greater consistency in the examination process and providing training to examiners, financial institutions and community organizations. NERCC meetings are held on a monthly basis.

Office of Financial Institution Adjudications.

This group, which consists of all the federal financial institution regulators, monitors the work of the Administrative Law Judges. The group meets four times a year, receives verbal reports from the judges, adopts budgets, and hires administrative law judges as appropriate.

Office of Personnel Management Employee Assistance Program Report Committee. This interagency committee, established by OPM, is creating a government-wide OPM Employee Assistance Program (EAP) report of the future that will present government-wide data from EAP Program Managers to demonstrate the value of the EAP and the need for resources and support, and position the program to serve its organizations. The data will help NCUA in making EAP program decisions, managing operations and contractors, discovering best practices, and understanding issues cutting across the larger Federal EAP community.

Section 314 (U.S.A. Patriot Act) Working

Group. This group is chaired by the Department of the Treasury and is comprised of representatives from the federal banking agencies. This section of the U.S.A. Patriot Act provides for information sharing between law enforcement agencies and financial institutions as well as between financial institutions themselves. The group developed Treasury's implementing regulation and has been working on guidance to financial institutions involved in information sharing.

Section 326 (U.S.A. Patriot Act) Working

Group. This group is chaired by the Department of the Treasury and is comprised of representatives from the federal banking agencies and others. This section of the U.S.A. Patriot Act requires the establishment of customer identification programs at a broad range of institutions offering financial services. The group is in the process of drafting regulations to implement this section of the statute.

Sharing Neutrals Program. Provide mediators from other agencies for mediation requests HHS provides the administrative framework for agencies to share mediators at no cost.

Small Agency Financial Council. The purpose of this group is to discuss financial related issues of importance and best practices among the non-CFO Act agencies. Efforts of the council have improved overall financial management of the smaller or non-CFO Act federal agencies.

Small Agency Human Resource Council (SAHRC). The SAHRC identifies human resources management policy and operational issues and propose specific measures and approaches for dealing with them. Agency HR Directors supported each other in defining, encouraging innovative approaches to address HR problems common to small and independent agencies.

Southeastern Federal Recruiting Council

(SEFRC). SEFRC has operated since 1956 with membership open to public and private colleges and Federal agencies with the purpose of increasing awareness of Federal employment opportunities. SEFRC conducts annual conferences to that end with speakers from within the group as well as outside speakers.

Special Emphasis Program Managers.

Networking group for the FIRREA agencies and other small agencies. Share program ideas and present ideas to EEOC for the EEO Special Emphasis Programs.

APPENDIX B: Data Verification and Validation

The examination and supervision programs for natural person and corporate credit unions employ multiple checks and balances to evaluate processes and to verify and validate data collected. These checks and balances are the responsibility of the Office of Examination and Insurance, the Office of Corporate Credit Unions, and the Regional Offices. The Office of the Chief Financial Officer is responsible for the verification and validation of budget data collected. A few of the processes used are listed below by way of example:

Surveillance Systems Working Group. This newly formed group is made up of regional and central office employees. The group's charter is to develop a comprehensive understanding of NCUA's entire data collection, storage, and retrieval process, maintain up-to-date documentation on these processes and systems, assist in the implementation of needed changes to our processes and systems, and provide recommendations for improving data collection methods.

5300 Call Report Program. The 5300 Call Report Program is the source of most data collected and reports produced concerning natural person credit union activities. The data are reviewed at three levels for accuracy and validity: the examiner level, the Regional or State Supervisory Authority level, and the Central Office level. The Automated Integrated Regulatory Examination System Committee conducts continuous reviews of the data collected to ensure specific alignment with the agency's program and to the changing environment of credit unions.

5310 Call Report Program. The 5310 Call Report Program is the source of most data collected and reports produced concerning corporate credit union activities. The data are initially reviewed for accuracy and integrity by the corporate field staff. If the corporate credit union has a state charter, the appropriate State Supervisory Authority may review the data. The Office of Corporate Credit Union staff then reviews the 5310 data of both federal and state corporate credit unions to assist in ensuring its integrity and accuracy. Corporate examination procedures are also periodically reviewed by the Office of Corporate Credit Union staff to ensure their specific alignment with the agency's program and to the changing environment of corporate credit unions.

Information System and Technology Program. The Information System and Technology Program provides continuous oversight of the natural person credit union technology related data in addressing safe and secure integration and use of information technology. The accuracy of this data is also reviewed at three levels, as above.

Annual Audits. An outside independent accounting firm conducts annual Certified Public Accountant audits on the National Credit Union Share Insurance Fund, National Credit Union Administration Operating Fund, Community Development Revolving Loan Program, and the Central Liquidity Facility to ensure the accuracy of their financial data.

APPENDIX C: Human Capital Management Plan

NCUA's Human Capital Management Plan focuses on the means by which its personnel are recruited, trained, and retained in the most effective and efficient manner to accomplish the mission. It also addresses the requirements of The President's Management Agenda and the directives of the Office of Personnel Management. The concepts, ideas and elements expressed within are intended for NCUA internal use only.

Environmental Scan:

Demographics. The NCUA staff is its most critical and valuable asset. The agency has invested substantial amounts of time and effort in recruiting, developing and maintaining its highly performing, qualified and diverse workforce. NCUA's workforce demographics reflect a much younger workforce than is typical in most federal agencies. For this reason, NCUA does not expect a wave of retirements proportionate to what other agencies will experience in the next 10 years. At the staff, or non-supervisory level, the peak in retirement eligibility is not anticipated before 2020.

However, NCUA's largest number of retirements within the next 10 years will be at the supervisory and executive level. Nearly 65 percent of the supervisory examiner workforce and nearly 50 percent of the executive level workforce will be eligible to retire between 2005 and 2010. The anticipated executive level and supervisory level retirements provide an excellent opportunity to reassess NCUA's structure; with a focus on ensuring the agency is citizen-centered as directed by the President's Management Agenda. Implementation of the results of this reassessment began in 2002 and will continue over the next several years. This assessment will include a determination of the necessary and appropriate number of executive and supervisory staff, and the number and location of regional offices.

To assure a continuing source of highly qualified leaders, NCUA has developed its management and executive development efforts with in-house programs targeted at NCUA employees currently at the CU-12 through CU-16 levels.

At the staff level, retention is steady at a high 94 percent fill-rate due to recruitment and retention programs. The fill-rate is also influenced by planned staff reductions in 2002. These recruitment programs will enable NCUA to maintain a steady influx of candidates for the primary agency occupation, the credit union examiner, with minimal disruptions as workforce losses occur due to retirements and other causes.

Skills Evaluation. During 2001, we performed a skills evaluation of our largest and most critical occupation, credit union examiners. This workforce analysis included a comprehensive survey of 461 examiners. The objective of the survey was to determine the appropriate level of training, education, and experience needed to perform the work requirements essential to the examiner's job.

The survey data support multiple human resource purposes, including the

development of recruitment, staffing, training, and performance management mechanisms needed to assure examiners have the skills needed to achieve the agency's strategic goals. Analyses of other critical NCUA occupations, such as supervisory examiner and the specialty examiner and analyst positions, will follow the examiner workforce analysis.

Skills Vital to Goal Accomplishment. The examiners' technical, communication, and customer service skills are all vital to the accomplishment of NCUA's federal insurance mission. They are also essential in assisting credit unions in promoting thrift among members and creating a source of credit for provident or productive purposes, to all who seek such service, while encouraging and recognizing their historical emphasis on serving those of modest means.

As the primary representative of NCUA, the examiner independently applies discretion and judgment concerning the safety and soundness of the credit union based on its financial (management) systems and practices, credit union staff and volunteer interaction, and assessments of its relative financial condition. This process of regulatory, supervisory, and mentoring provides a direct service to the customer (industry). It fosters the continued safety and soundness of federally insured credit unions and protects the National Credit Union Share Insurance Fund (NCUSIF).

This "hands on" approach is even more critical to smaller credit unions that, in many instances, serve a less affluent population or are located in underserved areas. The infrequent and relatively small losses to the NCUSIF and the overall integrity of the credit union system result, in part, from a highly educated and trained examiner force. Large, complex credit unions make up 80 percent of credit union assets and only 20 percent of the total number of credit unions. They require NCUA staff to be diligent in their supervision skills to identify risk on a forward-looking basis. In 2002, NCUA implemented a **Risk-Focused Examination process**, which will further enhance credit union examiners' effectiveness.

Human Capital Program Activity

Support of Safety and Soundness Mission:

- Agency Program Alignment
- Recruitment and Retention
- ➢ Leadership

- Performance Culture
- Continuous Learning
- Equal Opportunity

Note: NCUA's 5-Year Work Force Plan is designed to meet the human capital goals and standards set in the Office of Personnel Management's *Human Capital Scorecard* and the Office of Management and Budget's *Human Capital Standards for Success*, for the President's Management Agenda (PMA).

Strategic Goal #1

Align human capital policies with strategic goals.

Outcome Goal 1.1: Align NCUA's human capital policies to support accomplishment of its mission, vision, goals and strategies.

- 1. Ensure human capital goals and strategies in the agency's strategic plan and the human resources annual performance plan support mission needs and the PMA.
- 2. Reinforce linkage between competencies for mission critical occupations and achievement of NCUA strategic goals through such activities as employee training on risk focused supervision process; changes in position descriptions and performance standards to reflect a new risk-focused credit union supervision role; and regular reports to all employees on progress in meeting goals.
- 3. Assess structure of agency and implement changes to better meet mission goals.
- 4. Promote progress toward this goal by addressing goal related issues presented by the Human Capital Survey administered in 2003.
- 5. Identify issues and progress toward this goal through Human Resources Internal Review program.
- 6. Encourage broad employee involvement in updates to NCUA Strategic Plan.
- 7. Participate in Government-wide collaborative efforts and/or managerial/professional/employee organizations to share best practices and leverage lessons learned.

	Annual Performance Goal 1.1
> 2004	 1.1a: Ensure there are explicit and well communicated links between HR strategies and plans and the agency's strategic objectives. 1.1b: Ensure the agency is well structured to support its mission. 1.1c: Ensure employees understand their department's plans and are involved in the strategic planning and reporting process.

Recruit, develop, and retain employees with strategic competencies.

Outcome Goal 2.1: Ensure NCUA recruits, develops, and retains employees with the strategic competencies required for mission critical occupations.

- 1. Identify current and potential competency gaps and succession planning needs by conducting workforce planning studies of primary mission-critical occupations and implement recruitment, staffing, training, retention, or other actions (as needed) to better meet requirements.
- 2. Give management direct automated access to competency information to assist in addressing individual employee and organizational competency needs.
- 3. Ensure employees acquire mission critical competencies by modifying training and development programs and guidance materials as required (e.g., Entry Level Examiner training courses, manuals, and on-the-job development program; technical training for subject matter examiners; competency-based training and development catalog).
- 4. Provide efficient, effective staffing services to meet NCUA's resource management needs (e.g., fill times for examiner recruitment).
- 5. Maintain turnover rate for Credit Union Examiners at 9 percent or less.
- 6. Maintain 95 percent fill-rate for Credit Union Examiners throughout the year. Note: Turnover-rate and fill-rate are independent of the target full time equivalent. For example, should a lower full time equivalent level be established, the 95 percent is based on the lower full time equivalent.
- 7. Identify issues and progress toward goals through the Human Resources Internal Review program.
- 8. Promote progress toward this goal by addressing goal related issues presented by the Human Capital Survey administered in 2003.

	Annual Performance Goal 2.1
> 2004	 2.1a: Ensure the desired competency levels in mission critical occupations are achieved. 2.1b: Ensure the desired recruitment/retention rate for employees with strategic competencies is achieved. 2.1c: Ensure the desired quality level of new hires is achieved.

Inspire and guide achievement of strategic goals in a high quality work environment.

Outcome Goal 3.1: Ensure agency leadership inspires, motivates, and guides others toward goals; coaches, mentors, and challenges staff; adapts leadership styles to various situations; establishes a clear vision for change; models high standards of honesty, integrity, trust, openness, and respect for all by applying these values.

- 1. Provide opportunities, on a competitive basis, for supervisory and nonsupervisory staff to identify and overcome gaps in first line supervisory and executive level competencies through participation in NCUA Management and Executive Development Programs and government-wide leadership programs.
- 2. Promote compliance with merit principles and ethical standards through training of supervisory, management, and executive staff.
- 3. Identify and address current and potential competency gaps and succession planning needs by conducting workforce planning studies of mission-critical supervisory occupations and implement recruitment, staffing, training, retention, or other actions, as needed.
- 4. Promote progress toward this goal by addressing goal related issues presented by the Human Capital Survey administered in 2003.
- 5. Promote and support employee participation on committees at agency and regional/office levels to address strategic, operational, and quality of life issues.

	Annual Performance Goal 3.1
▶ 2004	3.1a: Ensure agency recruits, develops, and retains high performing leaders.3.1b: Ensure agency leaders create high levels of motivation
	and commitment in the workforce.3.1c: Ensure leaders maintain high standards of honesty and integrity that serve as a model to the whole workforce.

Develop and maintain a high performance organizational culture.

Outcome Goal 4.1: Create a high performance culture that values and rewards employees' contributions to the work of the organization and promotes shared values while ensuring fairness in the workplace.

- 1. Ensure employee pay is tied to work performance through use of NCUA-wide merit pay system.
- 2. Foster a high performance culture by use of the full range of awards programs.
- 3. Use a contributions-based personnel system for NCUA executives to determine pay for promotions or reassignments to executive level.
- 4. Address employee performance problems through use of performance improvement plans, employee removals, and other performance actions.
- 5. Identify issues and progress toward this goal through a Human Resources Internal Review program.
- 6. Promote progress toward this goal by addressing goal related issues presented by the Human Capital Survey administered in 2003.
- 7. Foster a climate that values diversity through diversity education programs in connection with government-wide diversity recognition programs.
- 8. Promote employment diversity within NCUA through diversity recruitment efforts.
- 9. Assure employee's contributions are accurately measured and goal oriented by strengthening understanding of the appraisal process.

	Annual Performance Goal 4.1
> 2004	 4.1a: Ensure agency develops, rewards, and retains high performers while dealing effectively and efficiently with poor performers. 4.1b: Ensure employees are engaged and focused on achieving the high standards and optimum results expected of them. 4.1c: Ensure the agency fosters a climate that values diversity.

Create and promote an agency culture of continuous learning (knowledge management). Outcome Goal 5.1: Ensure agency promotes a knowledge-sharing culture in a climate of fairness, openness, and continuous learning and improvement.

- 1. Link employee training and development goals and programs to mission related goals in NCUA strategic plan (e.g., transition to risk-focused credit union supervision).
- 2. Address current and potential competency gaps and succession planning needs by conducting workforce planning studies of mission-critical supervisory occupations and implement recruitment, staffing, training, retention, or other actions, as needed.
- 3. Enhance ongoing management of competencies across mission critical occupations by exploring computer-based skills competency management tools.
- 4. Improve access to learning opportunities through an NCUA training and development catalog based on competencies.
- 5. Promote continuous learning and improvement through Individual Development Plans for every employee on an annual basis.
- 6. Improve access by every employee to the latest information, best practices, and upcoming program changes via NCUA's e-mail and intranet systems.
- 7. Facilitate more cost-efficient training, meetings, and information sharing by a widely dispersed nationwide workforce through an agency videoconferencing system.
- 8. Promote skills development and maintenance of state-of-the-art knowledge of credit union and financial issues with in depth technical training programs.
- 9. Encourage participation in the Federal Financial Institutions Examination Council technical training courses offered to NCUA employees.
- 10. Enable each Credit Union Examiner to maintain up-to-date knowledge by providing an annual stipend for the purchase of work-related publications.
- 11. Invest in internal Management/Executive Development Programs, which enable employees, selected on a competitive basis, to participate in formal courses, developmental assignments, and a group project providing experiential learning.
- 12. Test computer-based electronic learning to identify the costs/benefits of this methodology for a workforce that is geographically dispersed.
- 13. Maintain comparability with credit union and banking industry* on percent of budget spent for employee training and development relative to salary and benefits expenditures. (E.g., in 2001, NCUA spent 2.85 percent as compared to an average of 2.8 percent spent by the credit union and banking industry.*)
- 14. Promote progress toward this goal by addressing goal related issues presented by the Human Capital Survey administered in 2003.
- 15. Encourage learning and growth through training and development opportunities offered to employees each year.

16. Promote effective utilization of resources by enhancing supervisory competencies and maintaining state-of-the-art knowledge through performance management and discipline training.

	Annual Performance Goal 5.1
> 2004	 5.1a: Ensure knowledge management systems and/or strategies are in place for use within the agency. 5.1b: Ensure agency invests strategically in training and development opportunities for all employees. 5.1c: Ensure a climate of learning and growth exists throughout the agency.

* Industry data published by American Society of Training & Development (ASTD)

APPENDIX D: Information Technology Resource Management Plan

NCUA's Information Technology Management Plan focuses on the means by which information technology will be used to support and enhance mission accomplishment. It also addresses the requirements of The President's Management Agenda and directives of the Office of Management and Budget. The concepts, ideas, and elements expressed within are intended for NCUA internal use only and do not address credit union use of information technology.

Introduction:

The Clinger-Cohen Act requires all Federal agencies to define the current and future information technology environment or "Enterprise Architecture." The difference between the current and the future (target) environment determines what must be accomplished and is used as a basis to develop the agency's information technology strategic and annual performance goals.

Information Technology Vision Statement

To be a leader in government and serve as a model to the credit union industry in the delivery of timely, accurate and complete information technology resources, products and services.

Information Technology Mission

Statement Provide agency staff and external customers with quality information technology products and services that foster efficient operations and support the mission of NCUA.

Current Environment

Work Processes and Information Sets Used:

Used:	
Support Data	
Financial and	
management data,	
personnel resource	
execution data, and	
regional and	
national trend	
information	
Accounting,	
budgeting, travel,	
expense, and other	
financial data	
Personnel	
management and	
life cycle	
information (i.e.,	
recruiting,	
classification,	
staffing,	
compensation,	
benefits, training,	
etc.)	

Applications and Systems Supported:

Custom Applications. The core custom applications maintain chartering, examination and financial data stored in the central office database. The applications are multi-tiered and serve both office and field functions. Some custom applications are designed to run on the Intranet or the Extranet.

Automated Integrated Regulatory Examination System (AIRES). AIRES supports the core agency function of examining natural person credit unions for safety and soundness.

Comprehensive Human Resources Integrated System (CHRIS). CHRIS is maintained for NCUA by the General Services Administration and supports all aspects of the personnel life cycle to include recruiting, classification, staffing, compensation, benefits, training, equal employment opportunity reporting, and personnel processing and management.

Financial and Statistical System (F&S). The F&S System contains the financial data for the credit unions. The data from the Form 5300 and Form 5310 Call Reports are maintained in this system.

Management Information System (MIS). The MIS contains information regarding the credit union's location and select event history and financial data. An event can be a merger, liquidation, operations resumption, purchase and assumption, conversion, and/or cancellation.

OSCAR. OSCAR maintains historical credit union examination data for viewing and use by examiners. The data is collected from other systems supported by the NCUA.

Risk Management System (RMS). The RMS contains problem credit union data.

Time Management System (TMS). The TMS contains examiner's weekly examination hours, details of time charged, and itinerary.

Videoconferencing System. The Videoconferencing System connects the regional offices and the Central Office using an Internet Protocol based videoconferencing system.

Software. All client computers are identically configured with a combination of commercial and custom software based on WinTel standards.

NCUA uses the SAP R/3 Enterprise Resource Planning software package to manage the agency's core financial processes. The SAP R/3 Financial Accounting, Controlling, Material Management, and the Human Resources modules have been implemented to support NCUA headquarters, six regional offices, and the Asset Management & Assistance Center. This system also supplies financial processing services for the National Credit Union Share Insurance Fund, the NCUA Operating Fund, the Central Liquidity Facility, and the Community Development Revolving Loan Fund.

Web-based Environments. NCUA maintains three different web-based environments, which are accessed using a standard Internet browser. Each environment serves a different customer base and is built accordingly.

- Internet. The NCUA web site (www.ncua.gov) is accessible by anyone having Internet access. The Office of Public and Congressional Affairs maintains the site with content supplied by NCUA offices.
- Intranet. The NCUA Intranet is accessible only by NCUA employees. The Office of Public

and Congressional Affairs maintains the structure of the site, as well as the custom applications that are hosted on the Intranet. Various NCUA offices own portions of the Intranet and are responsible for appearance and content.

Extranet. The NCUA extranet serves credit unions interested in using the automated field of membership expansion application. The Office of the Chief Information Officer maintains the extranet site and the custom application it serves. Only those credit unions that have been granted a certificate can access this site.

Technology Architecture:

Hardware. NCUA uses a single end-user computing platform for all users. NCUA servers are periodically upgraded or replaced to ensure availability and maintainability. The current configuration is documented in a network diagram maintained by OCIO. Network storage for all servers is provided via a Storage Area Network (SAN) system.

Communications. NCUA has Local Area Networks in each Regional Office and the Central Office that are connected through the agency Wide Area Network. This configuration is described in the NCUA Wide Area Network diagram. Connections to communication systems outside NCUA are protected through a firewall.

<u>Future (Target) Environment</u>

Work Processes:

The focus will be to provide tools to enhance the work processes for increased efficiency and effectiveness in accordance with the NCUA program on Accountability in Management.

Information and Information Sets Used:

All information and information sets shown above will continue to be collected. The focus will be on providing tools to enhance the collection processes for increased efficiency and effectiveness in accordance with the NCUA programs. NCUA will migrate toward using Web-based collection means and information distribution. Web-based Form 5300 and Form 5310 Call Report filing is the first step in that migration.

Applications and Systems Supported:

All functions of the applications and systems supported will continue to be supported. The focus will be on enhancing the applications and systems to improve the work. The Financial and Statistical System (Form 5300 and 5310 Call Report Data Collection) is under continuous review and enhancements by the Office of Examination and Insurance and the Office of Corporate Credit Unions. Efforts are also underway to develop a Risk Modeling System to enhance the examiner's capability to assess credit union risk profiles. Additionally, NCUA will develop offsite monitoring for enhanced data management and supervision for increased efficiency and effectiveness in accordance with the new NCUA Risk-Focused Examination Program. Further, NCUA has embarked upon the process of developing enhanced training tools

integrating e-learning capabilities into our training process across the agency's enterprise. This enhanced training capability will greatly assist with NCUA's ability to transition to a riskfocused examination process through the efficient training of subject matter examiners.

Technology Architecture:

Hardware. NCUA replaces all the agency end-user computers every three years. This allows NCUA to stay current with changes in hardware and software technology. Anticipated improvements in hardware include faster processing and greater data storage.

Communications. NCUA's goal is to constantly improve performance and availability of the network.

Security. Security is an integral part of all agency systems and is incorporated throughout the life cycle of each system. The Government Information Security Reform Act requires that agencies maintain and implement a security plan with appropriate security controls for all critical elements of each system in place. Each plan is reviewed annually for effectiveness. More frequent reviews are completed as necessary for significant changes to the system or to the environment.

APPENDIX E: Contingency Planning

The Federal Government is committed to ensuring that the financial services system will be able to continue to operate under crisis conditions. The Contingency Planning Appendix looks at how NCUA assesses and mitigates event risk and how NCUA evaluates its programs for mission impact.

This appendix also addresses the requirements of The President's Management Agenda, the Government Information Security Reform Act, and recent guidance from the Office of Management and Budget.

The concepts, ideas and elements expressed herein are intended for NCUA internal use only and do not address individual credit union contingency planning efforts, which should be based upon their own needs and requirements.

NCUA's approach to Contingency Planning is based on the concept that the most effective management of a crisis situation occurs when it is detected and dealt with quickly.

Contingency Planning Mission

Minimize the impact of any potential disruption to agency operations while continuing to carry out its mission. NCUA accomplishes this by identifying those functions and/or processes that are critical to its operations and develops plans to deal with the potential failure of one or more of them.

NCUA Strategic and Outcome Contingency Planning Goals follow in the table below.

Contingency Planning Strategic Goals

Strategic Goal #1

NCUA management has the ability to assess, direct and manage the potential impact on operations during crisis situations.

Objective

This goal deals with the element of Situation Management. This is the development and communication of management actions to staff and the training of staff to handle these actions during a crisis. The ability of senior management to assess and manage a crisis is often the single most important aspect of minimizing the impact of the crisis to the organization.

Outcome Goal

Effectively manage NCUA operations while minimizing the impact of any potential crisis situation.

Means and Strategies:

- 1. Identify, train and maintain an effective crisis management team.
- 2. Identify and prioritize potential crisis scenarios.
- 3. Prioritize overall agency operations and allocate resources appropriately during a crisis.
- 4. Provide oversight of the development, testing, and distribution of crisis response plans.
- 5. Review, update and enhance crisis response plans.

Strategic Goal #2

NCUA has the capability to continue critical operations in crisis situations.

Objective

This goal addresses Continuity of Operations. While no one can think of or plan for all possible options, it is possible to identify those critical elements needed to sustain operations. It is these critical elements that NCUA must focus on during a crisis.

Outcome Goal

Create and maintain an effective operational structure to ensure the continuity of operations.

- 1. Assess potential crisis situations for the potential impact on program operations.
- 2. Identify critical program and operational systems.
- 3. Assess critical systems for their potential impact on the continuity of operations and prioritize based on impact (e.g., allowable down time).
- 4. Protect the operational integrity of the control structure during a crisis situation.
- 5. Develop continuity of operations / crisis response plans for critical systems.
- 6. Train and exercise staff in the execution of continuity of operations / crisis response plans.

NCUA's Physical, Human Capital and Information Technology assets are safe and secure. Objective

This goal addresses the various aspects of security for NCUA's assets.

Outcome Goal

Protect NCUA's Physical, Human Capital and Information Technology assets during a crisis situation.

Means and Strategies:

- 1. Identify NCUA's critical facilities and equipment, human capital and information technology assets.
- 2. Assess critical assets for potential internal and external threats.
- 3. Assess critical systems to identify external factors that affect NCUA's ability to protect critical assets.
- 4. Develop options to protect critical assets during a crisis.
- 5. Test agency-wide plans to protect critical assets, both physical and electronic, during a crisis.
- 6. Train NCUA and SSA employees on the appropriate aspects of the Government Information Security Reform Act.

Strategic Goal #4

NCUA has an effective, secure and sustainable communications network during a crisis situation.

Objective

This goal addresses Crisis Communication. NCUA must be prepared to provide effective communications to its staff, other Federal and state agencies, the credit union community and the general public during a crisis.

Outcome Goal

Maintain the integrity and function of NCUA's communication network during a crisis.

- 1. Identify critical agency communication needs.
- 2. Identify NCUA's critical communications systems (facilities, equipment, and/or personnel).
- 3. Assess critical communications systems for potential internal and external threats.
- 4. Develop alternative means of communicating during a crisis.
- 5. Develop and maintain an effective public affairs and media communications plan for use during a crisis situation.
- 6. Test agency-wide communication systems as part of the continuity of operations plan.

SECTION V: Glossary of Terms

Environmental Scan – a forwardlooking perspective or scan of social, technological, economic, ecologic, political/legislative, international, or other conditions that are relevant to the major functions and operations of the agency over the time period covered by the plan.

Information Technology Enterprise

Architecture - the framework an organization uses to articulate its information technology priorities, to manage for results, and to tie information technology architecture to mission objectives. This framework is a comprehensive plan that includes the delimitation of information technology objectives and a description of how resources will be deployed to accomplish them.

Outcome Goal – a description of an intended result, effect, or consequence that will occur from carrying out a program or activity.

Output Goal – a target of performance of the level of activity or effort that will be produced or provided over a period of time or by a specified date, including a description of the characteristics and attributes (e.g., timeliness) established as standards in the course of conducting the activity or effort.

Mission Statement – the articulation of why an organization exists, the "business" it engages in to achieve its purpose, and the values that guide the accomplishment of the mission.

Performance Goal – a target level of performance expressed as a tangible,

measurable objective, against which actual achievement can be compared, including a goal expressed as a quantitative standard, value, or rate.

Performance Measure – the results of a program activity compared to its intended purpose expressed as an outcome (assessment) or an output (quantitative or qualitative).

Performance Plan – derived from an agency's strategic plan and sets out measurable goals that define what will be accomplished during the time period of the plan.

Performance Report – an assessment of an agency's actual performance and progress in achieving the goals and objectives in the strategic plan and annual performance plan. It also assesses the reliability and completeness of the data contained within it.

Performance Target – a specific tabulation, calculation, characteristic or value used to measure output or outcome.

Program Activity – a specific activity or project as listed in the program and financing schedules of the annual budget.

Program Evaluation – an assessment, through objective measurement and systematic analysis, of the manner and extent to which programs achieve intended objectives.

Strategic Goal – a broad definition of what an agency wants to achieve both organizationally and/or

programmatically over a period of time. It should allow for a future assessment to be made of whether the goal was or is being achieved.

Strategic Plan – the framework an organization uses to articulate priorities, to manage for results, and to tie results to the customer/member/beneficiary. The strategic plan is a comprehensive plan that includes the delimitation of strategic objectives and a description of how resources will be deployed to accomplish them.

Strategic Picture – the articulation of a forward-looking image based on the intelligent projection of trends that represent one or more probable scenarios over the time period covered by the plan. It identifies the environmental and operational factors that are relevant to the accomplishment of the major functions and operations of the agency.

Value Statement – the articulation of those defining characteristics or values that guide an organization's members as they pursue the mission.

Vision Statement – the articulation of the mental image that represents the successful accomplishment of the mission.

Work Force Plan – the framework an organization uses to articulate human capital priorities, to manage for results, and to align the organizational structure with the efficient accomplishment of its mission. The work force plan is a comprehensive plan that includes the delimitation of specific human capital objectives designed to enhance effectiveness and a description of how resources will be deployed to accomplish them.