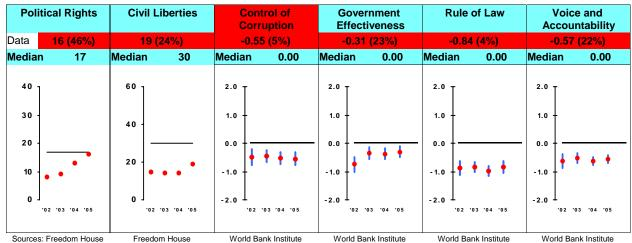
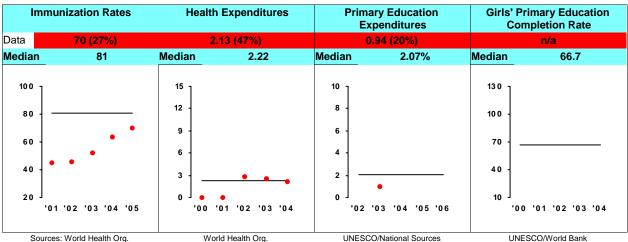
Ruling Justly



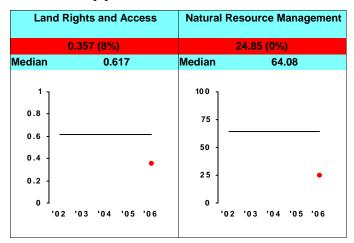
Investing In People



Economic Freedom

Regulatory Quality		Cost Of Starting A Business		Days To Start A Business		Trade Policy		Inflation		Fiscal Policy	
Data	-0.87 (14%)	67.4 (61%)		8 (100%)		n/a		13.20 (19%)		-1.29% (68%)	
Median	n 0.00	Median	85.7	Median	43	Median	59.1	Max.	15	Median	-2.54%
2.0]		° 1		° 1	• •	100		•]		4.50 -	
1.0		50 -	•.•	50 -		80 -		10 -	•	2.00 -	
0.0		100		100 -	•	60 -		20 -	•	-3.00	•••
-1.0	+++	150 -		150 -		40 -			•	-5.50 -	
-2.0 I	02 '03 '04 '05	200 J '02	'04 '06	200 J '02	2 '04 '06	20 J '02	'04 '06	30 J '01	'03 '05	-8.00 J	'03 '05
Sources: World Bank Inst.		Intl. Finance Corp.		Intl. Finance Corp.		Heritage Foundation		Intl. Monetary Fund		National Sources	

Supplemental Information



Albania FY07

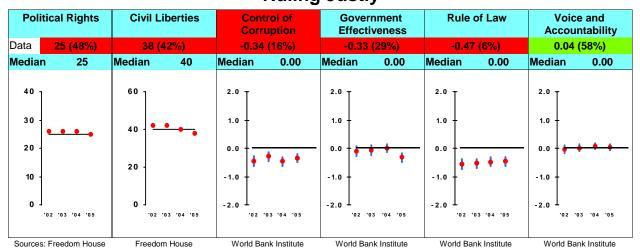
Population:

GNI/Cap: \$2,580

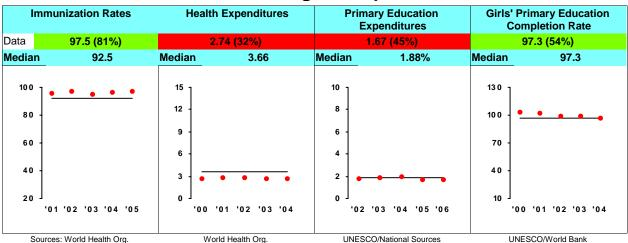
3,111,720

LMIC

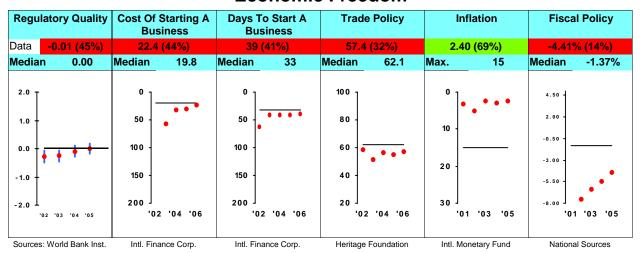
Ruling Justly



Investing In People



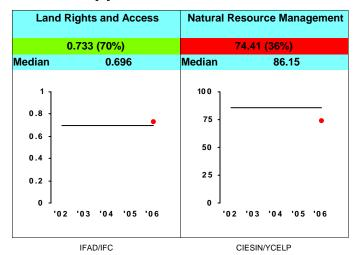
Economic Freedom



Albania FY07

Population: 3,111,720 GNI/Cap: \$2,580 LMIC

Supplemental Information



Algeria FY07

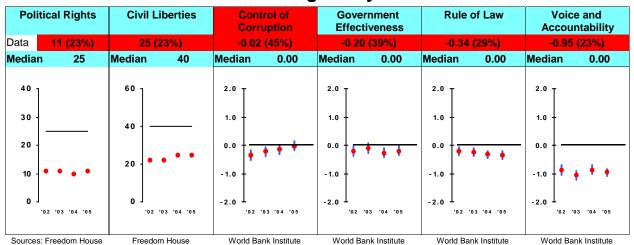
Population:

GNI/Cap: \$2,730

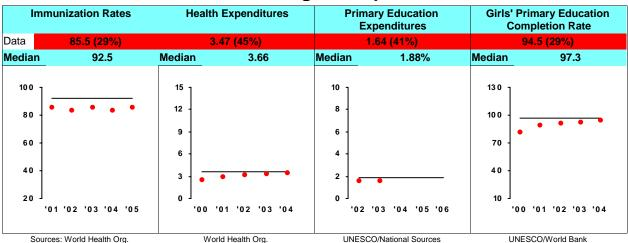
32,357,570

LMIC

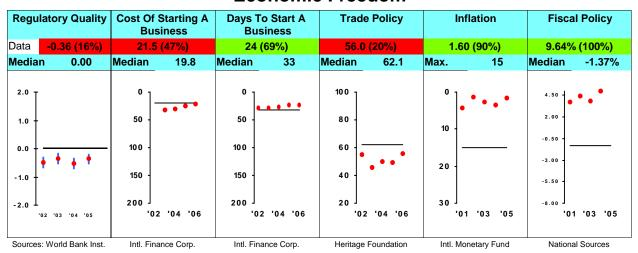
Ruling Justly



Investing In People

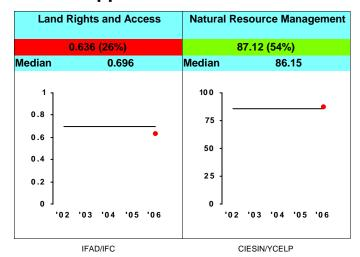


Economic Freedom



Population: 32,357,570 GNI/Cap: \$2,730 LMIC

Supplemental Information



Angola FY07

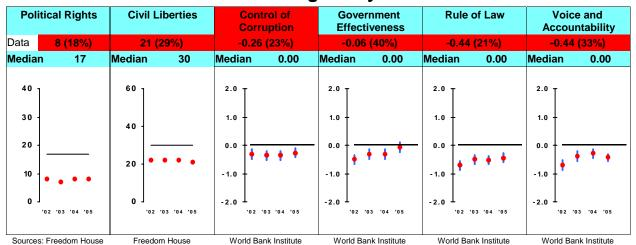
Population:

GNI/Cap: \$1,350

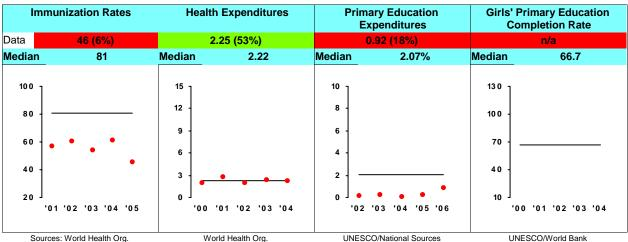
15,490,050

LIC

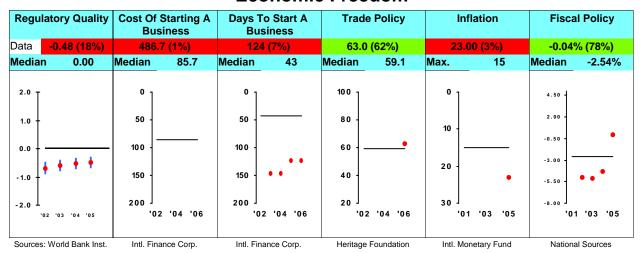
Ruling Justly



Investing In People



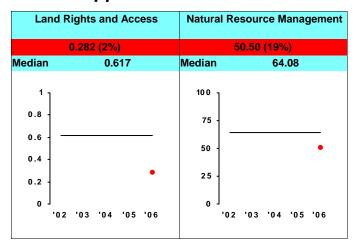
Economic Freedom



Angola FY07

Population: 15,490,050 GNI/Cap: \$1,350 LIC

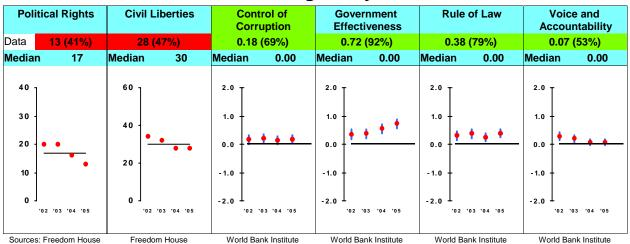
Supplemental Information



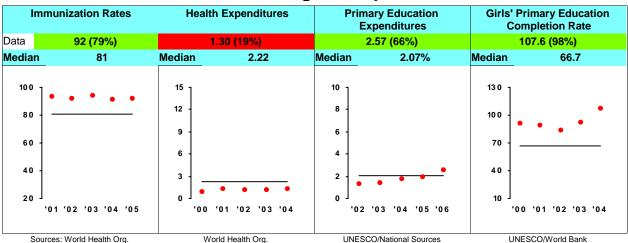
Armenia FY07

Population: 3,026,089 GNI/Cap: \$1,470 LIC

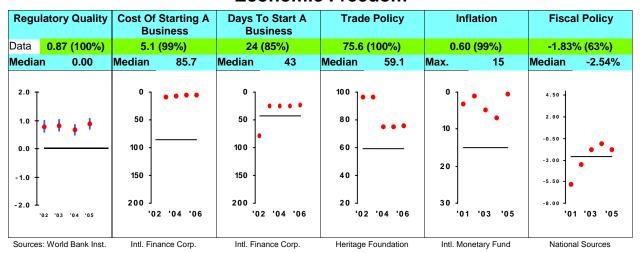
Ruling Justly



Investing In People



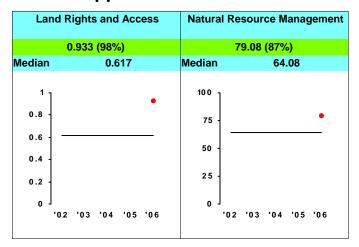
Economic Freedom



Armenia FY07

Population: 3,026,089 GNI/Cap: \$1,470 LIC

Supplemental Information



Azerbaijan FY07

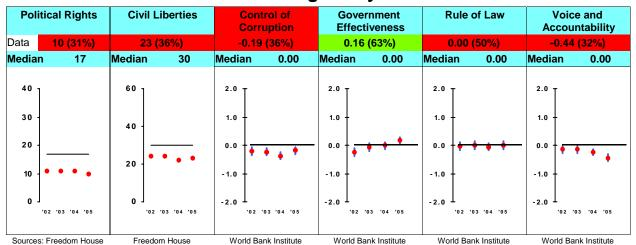
Population:

GNI/Cap: \$1,240

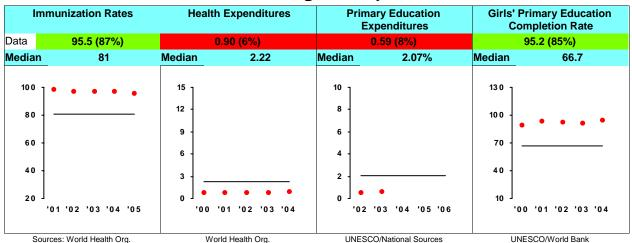
8,306,400

LIC

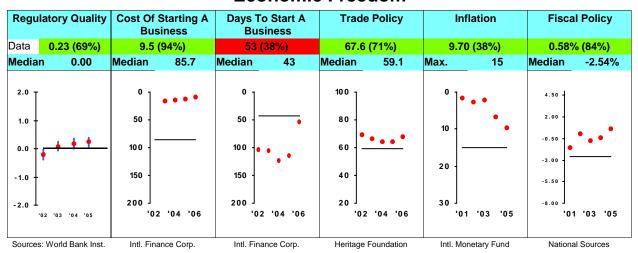
Ruling Justly



Investing In People



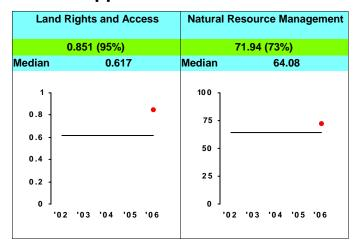
Economic Freedom



Azerbaijan FY07

Population: 8,306,400 GNI/Cap: \$1,240 LIC

Supplemental Information



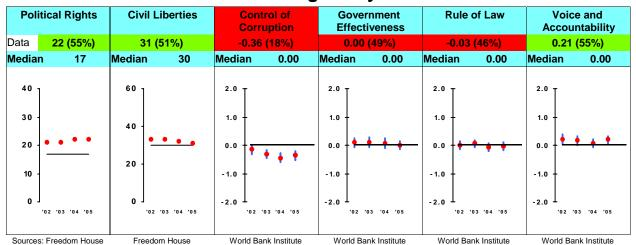
Bangladesh FY07

Population: 139,214,500

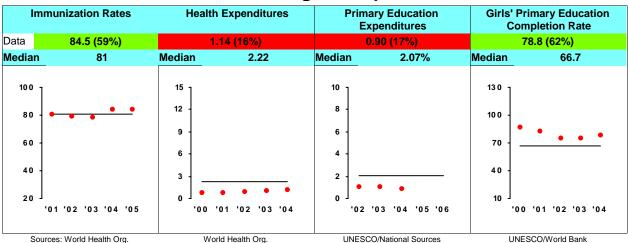
LIC

GNI/Cap: \$470

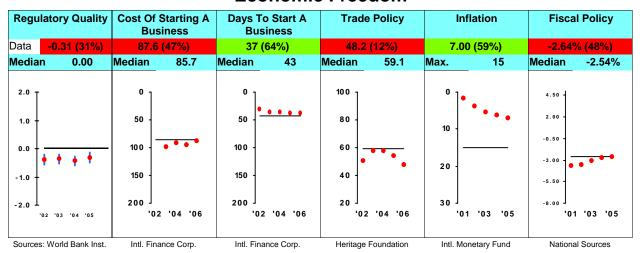
Ruling Justly



Investing In People



Economic Freedom



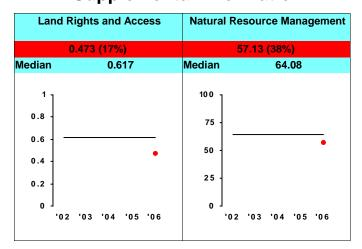
Bangladesh FY07

Population: 139,214,500

LIC

GNI/Cap: \$470

Supplemental Information



Belarus FY07

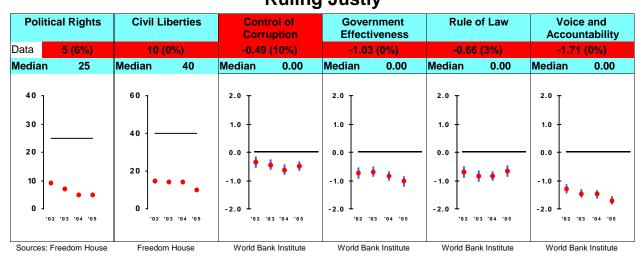
Ruling Justly

Population:

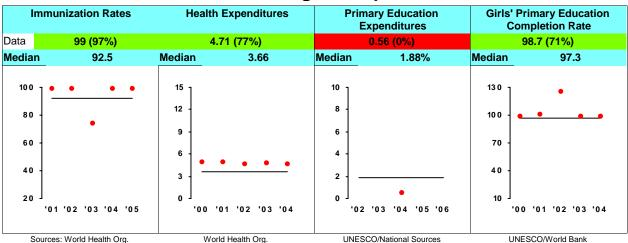
GNI/Cap: \$2,760

9,824,469

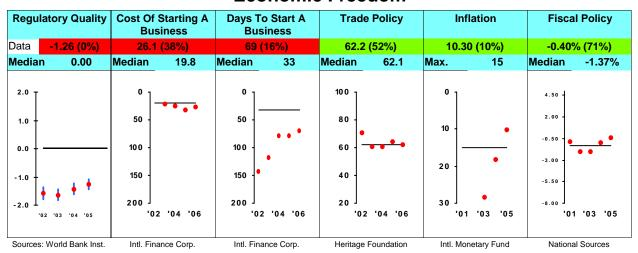
LMIC



Investing In People

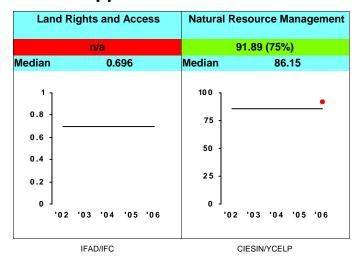


Economic Freedom



Population: 9,824,469 GNI/Cap: \$2,760 LMIC

Supplemental Information



Benin FY07

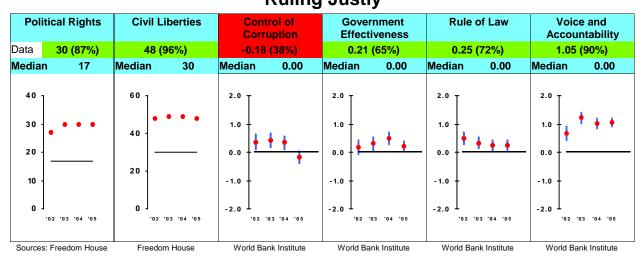
Population:

GNI/Cap: \$510

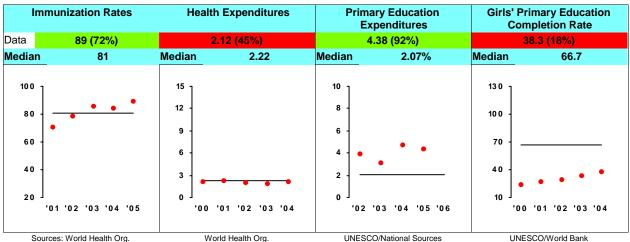
8,177,208

LIC

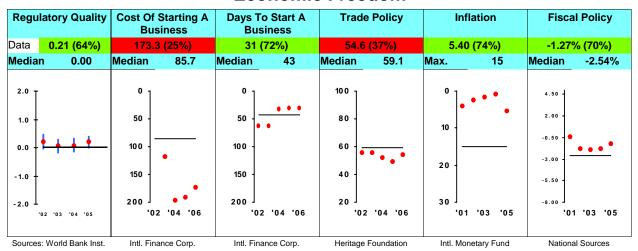
Ruling Justly



Investing In People

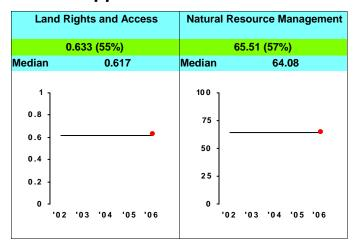


Economic Freedom



Population: 8,177,208 GNI/Cap: \$510 LIC

Supplemental Information

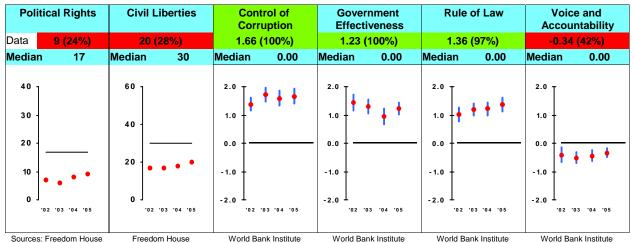


Bhutan FY07

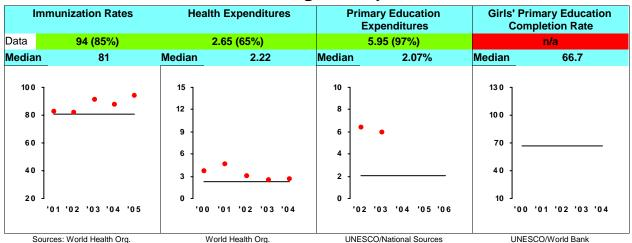
Population: GNI/Cap: \$870 896,011

LIC

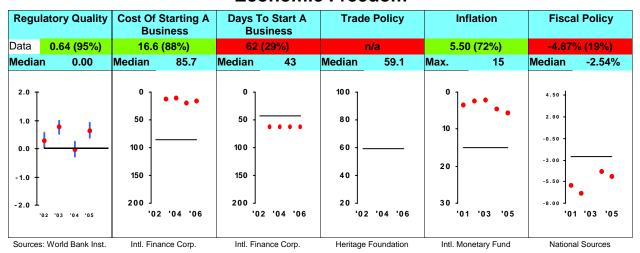
Ruling Justly



Investing In People



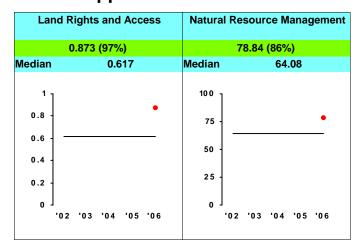
Economic Freedom



Population: 896,011 GNI/Cap: \$870

LIC

Supplemental Information



Bolivia FY07

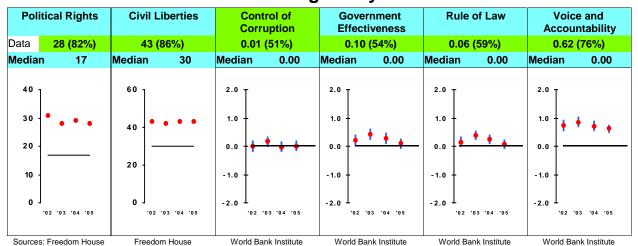
Population:

GNI/Cap: \$1,010

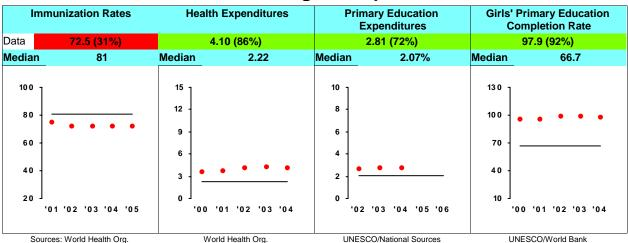
9,009,045

LIC

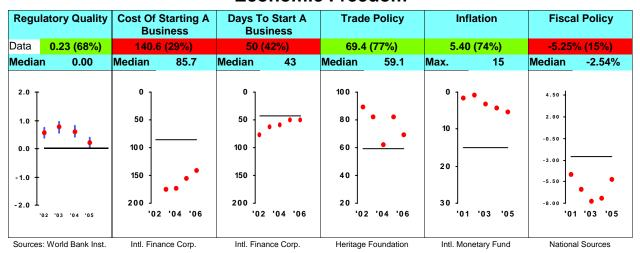
Ruling Justly



Investing In People

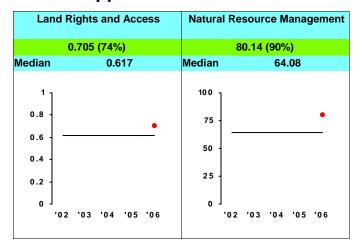


Economic Freedom



Population: 9,009,045 GNI/Cap: \$1,010 LIC

Supplemental Information



Bosnia and Herzegovina FY07

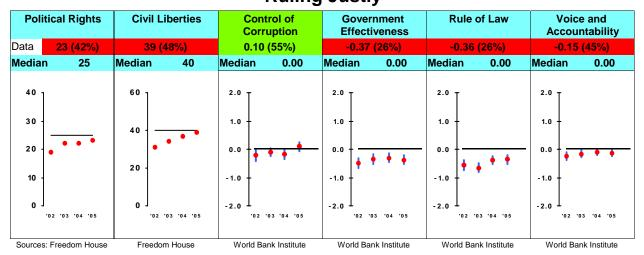
Population:

GNI/Cap: \$2,440

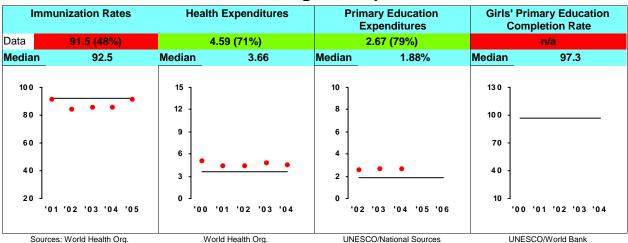
3,909,479

LMIC

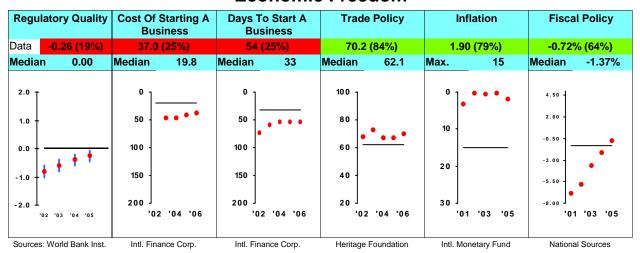
Ruling Justly



Investing In People



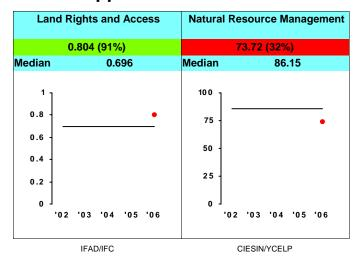
Economic Freedom



Bosnia and Herzegovina FY07

Population: 3,909,479 GNI/Cap: \$2,440 LMIC

Supplemental Information



Brazil FY07

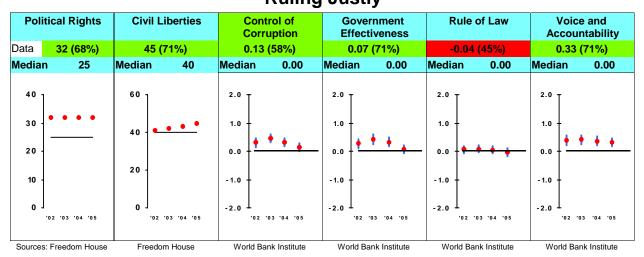
Population:

GNI/Cap: \$3,460

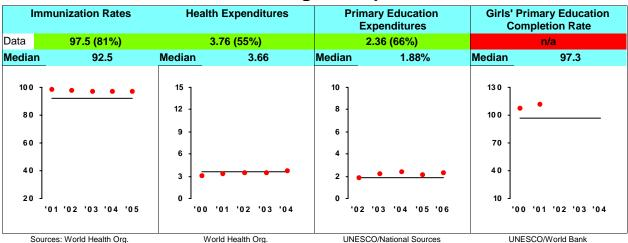
183,912,500

LMIC

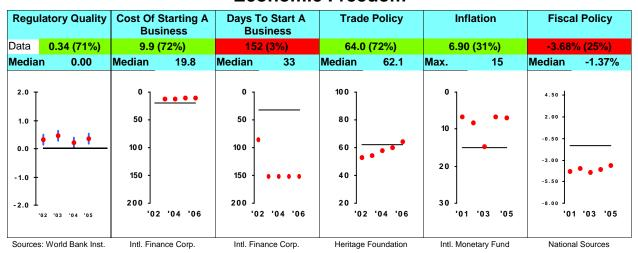
Ruling Justly



Investing In People

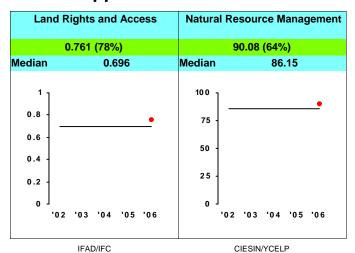


Economic Freedom



Population: 183,912,500 GNI/Cap: \$3,460 LMIC

Supplemental Information



Bulgaria FY07

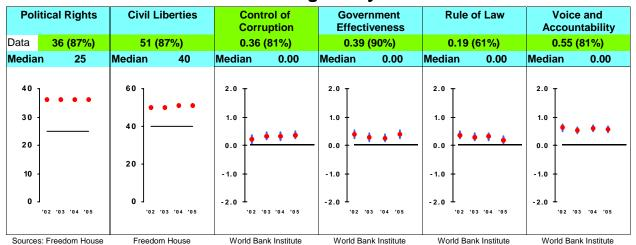
Population:

GNI/Cap: \$3,450

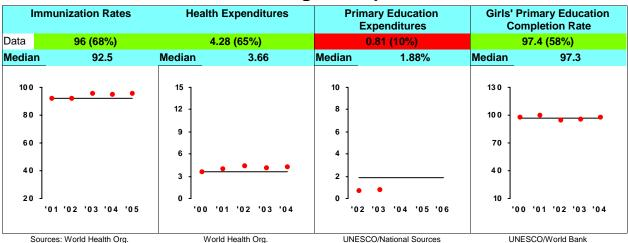
7,761,000

LMIC

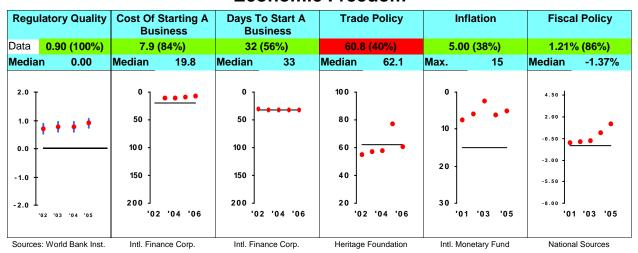
Ruling Justly



Investing In People



Economic Freedom



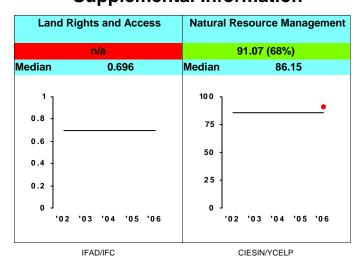
Population:

GNI/Cap: \$3,450

7,761,000

LMIC

Supplemental Information



Burkina Faso FY07

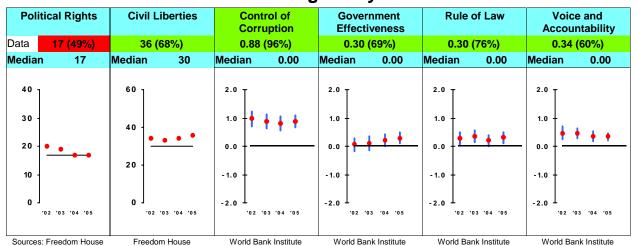
Population:

GNI/Cap: \$400

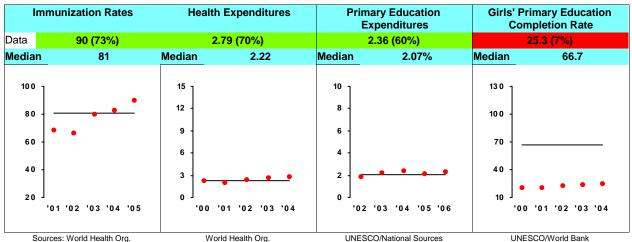
12,821,690

LIC

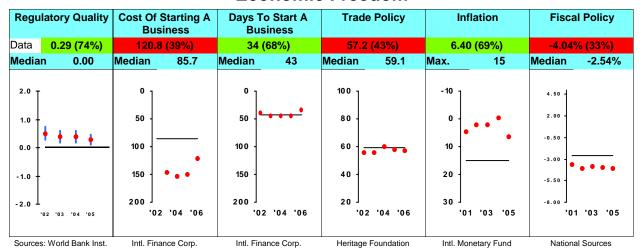
Ruling Justly



Investing In People



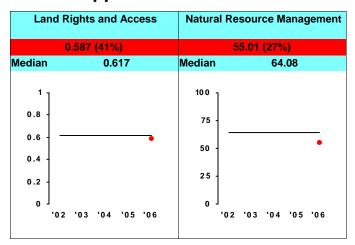
Economic Freedom



Burkina Faso FY07

Population: 12,821,690 GNI/Cap: \$400 LIC

Supplemental Information



Burma FY07

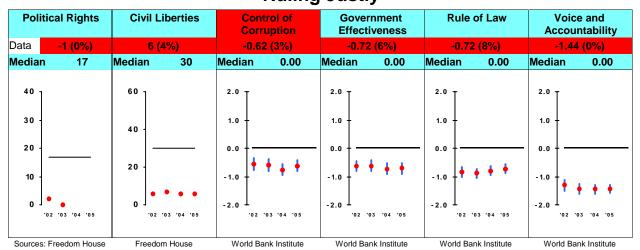
Population:

GNI/Cap:

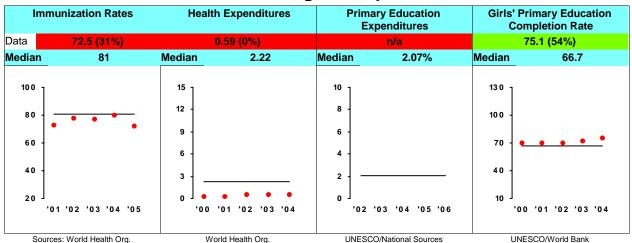
50,003,990

LIC

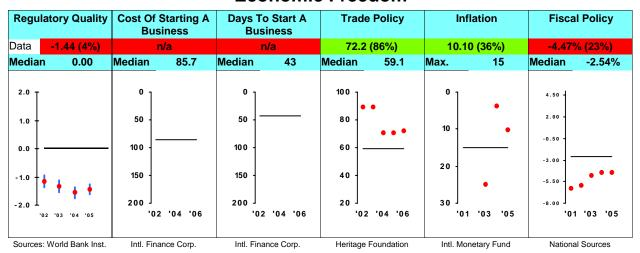
Ruling Justly



Investing In People

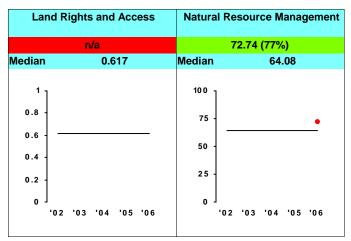


Economic Freedom



Population: 50,003,990 GNI/Cap: LIC

Supplemental Information



Burundi FY07

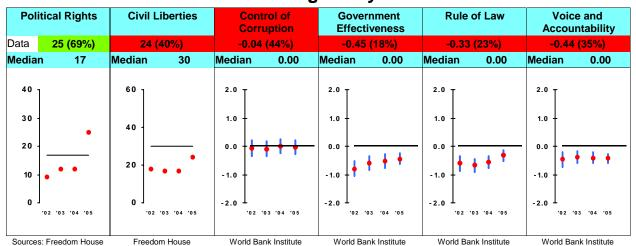
Population:

GNI/Cap: \$100

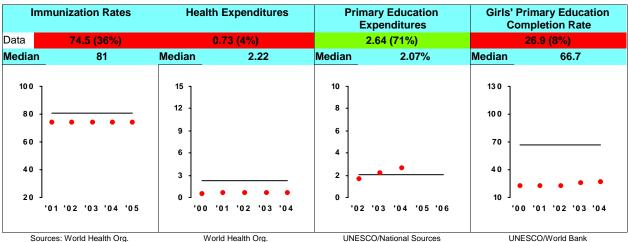
7,281,837

LIC

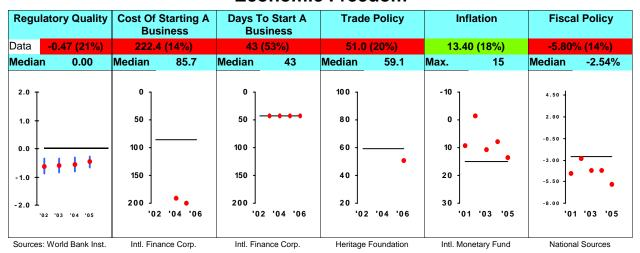
Ruling Justly



Investing In People

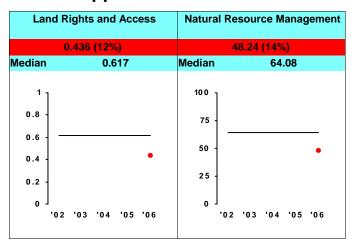


Economic Freedom



Population: 7,281,837 GNI/Cap: \$100 LIC

Supplemental Information



Cambodia FY07

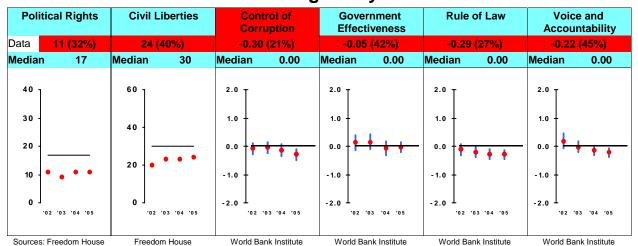
Population:

GNI/Cap: \$380

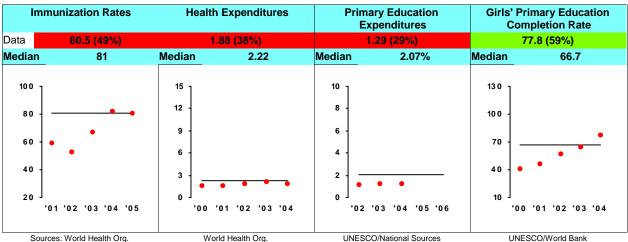
13,798,120

LIC

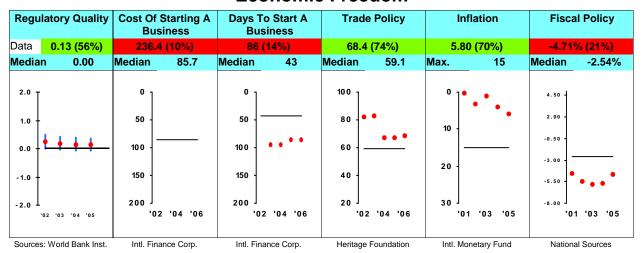
Ruling Justly



Investing In People

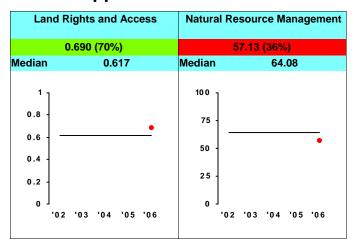


Economic Freedom



Population: 13,798,120 GNI/Cap: \$380 LIC

Supplemental Information



Cameroon FY07

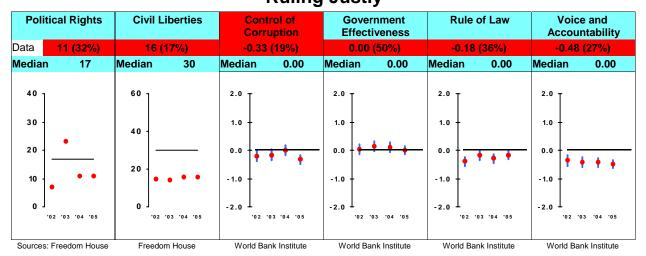
Population:

GNI/Cap: \$1,010

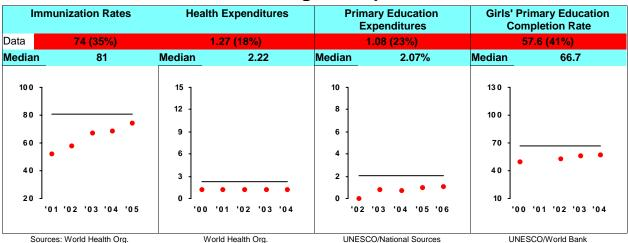
16,037,750

LIC

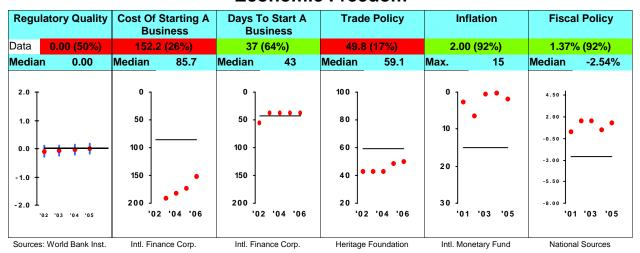
Ruling Justly



Investing In People



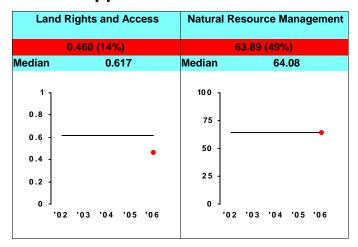
Economic Freedom



Cameroon FY07

Population: 16,037,750 GNI/Cap: \$1,010 LIC

Supplemental Information



Cape Verde FY07

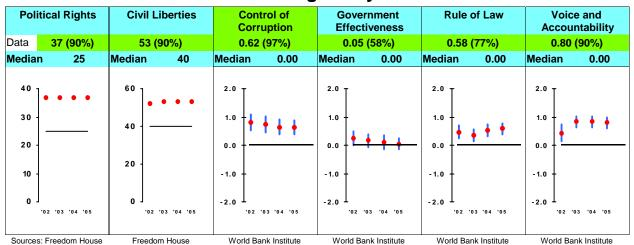
Population:

GNI/Cap: \$1,870

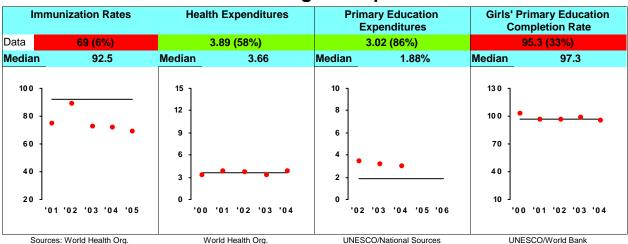
495,171

LMIC

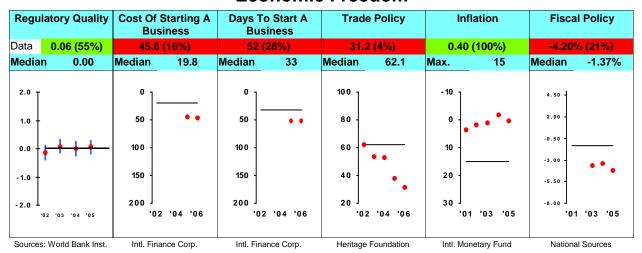
Ruling Justly



Investing In People



Economic Freedom



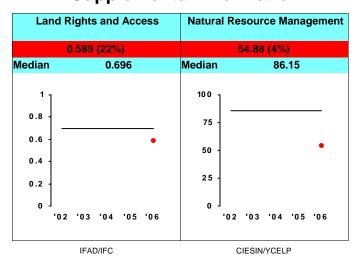
Population:

GNI/Cap: \$1,870

495,171

LMIC

Supplemental Information

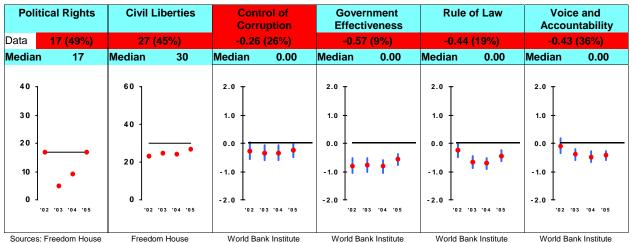


Central African Republic FY07

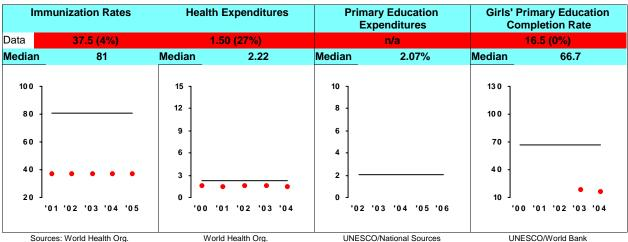
Population: 3,98 GNI/Cap: \$350

3,985,971 LIC

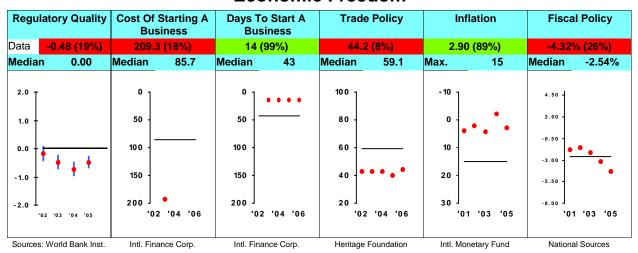
Ruling Justly



Investing In People



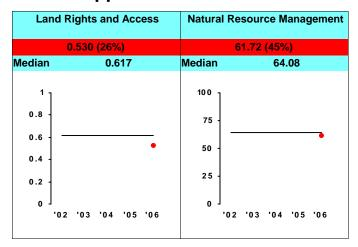
Economic Freedom



Central African Republic FY07

Population: 3,985,971 GNI/Cap: \$350 LIC

Supplemental Information



Chad FY07

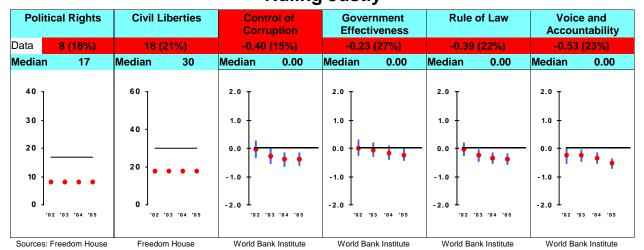
Population:

GNI/Cap: \$400

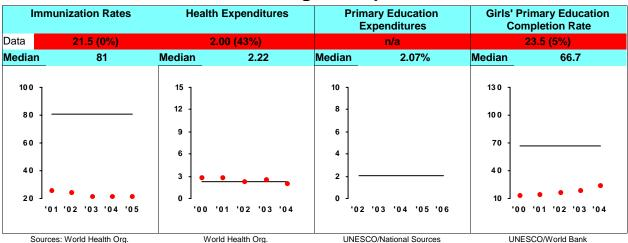
9,447,944

LIC

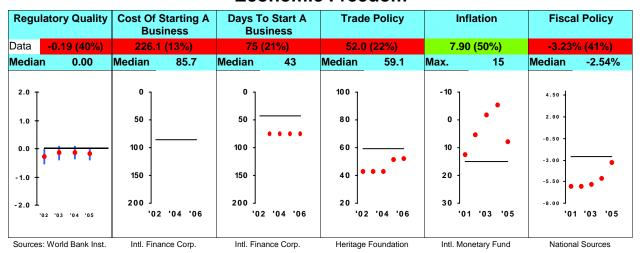
Ruling Justly



Investing In People

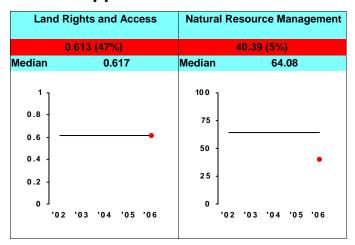


Economic Freedom



Population: 9,447,944 GNI/Cap: \$400 LIC

Supplemental Information



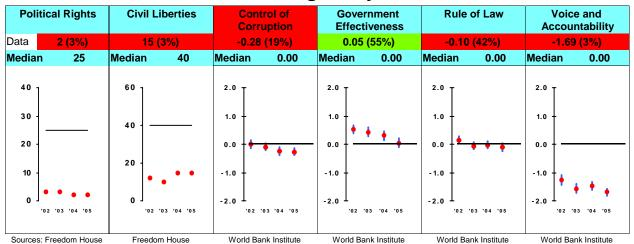
China FY07

GNI/Cap: \$1,740

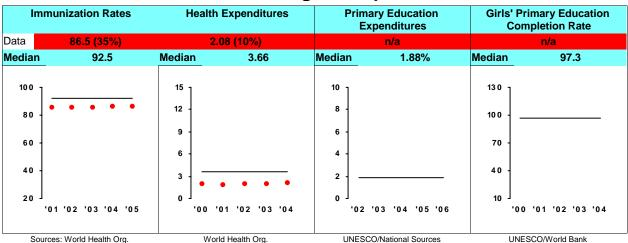
Population: 1,296,157,000

LMIC

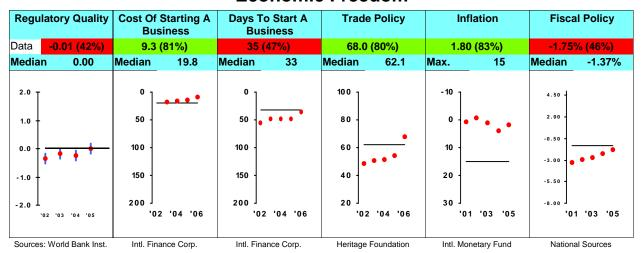
Ruling Justly



Investing In People



Economic Freedom

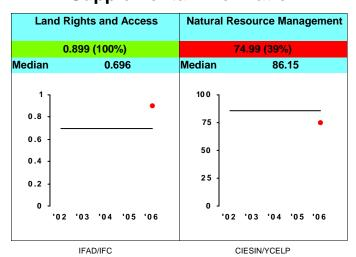


Population: 1,296,157,000

LMIC

GNI/Cap: \$1,740

Supplemental Information



Colombia FY07

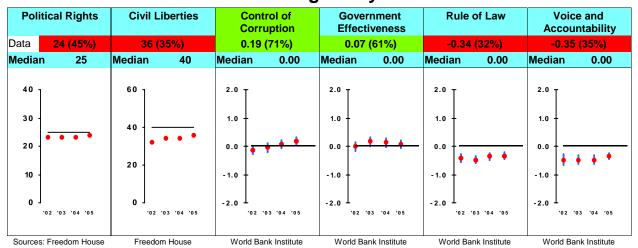
Population:

GNI/Cap: \$2,290

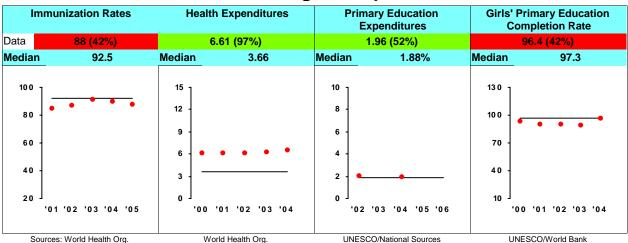
44,915,020

LMIC

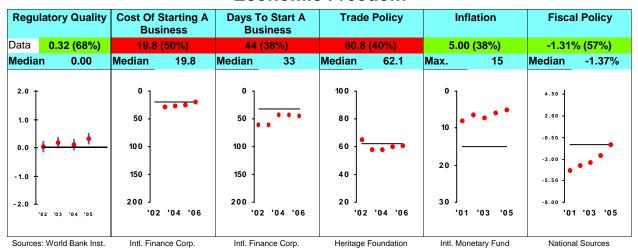
Ruling Justly



Investing In People

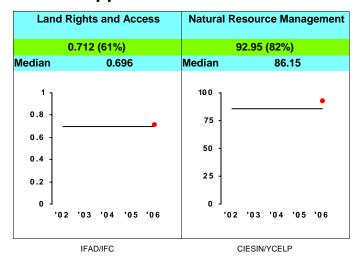


Economic Freedom



Population: 44,915,020 GNI/Cap: \$2,290 LMIC

Supplemental Information



Comoros FY07

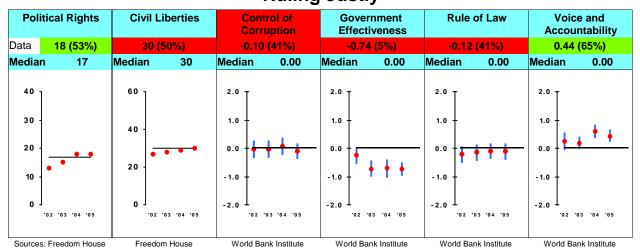
Population:

GNI/Cap: \$640

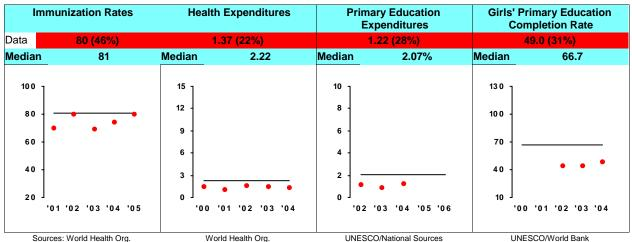
587,944

LIC

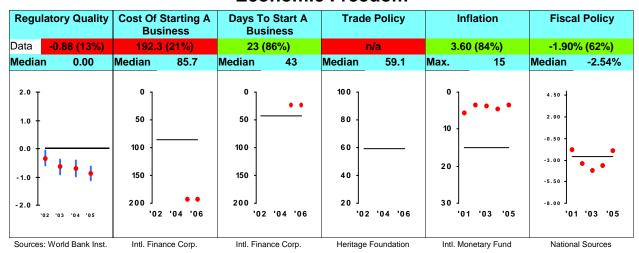
Ruling Justly



Investing In People



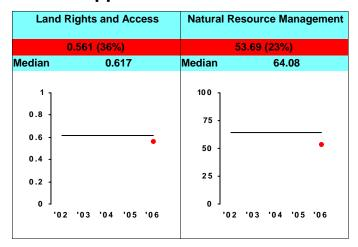
Economic Freedom



Comoros FY07

Population: 587,944 GNI/Cap: \$640 LIC

Supplemental Information



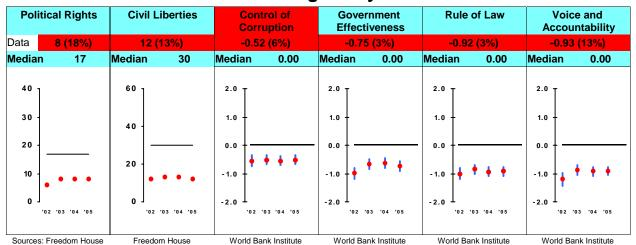
Population:

GNI/Cap: \$120

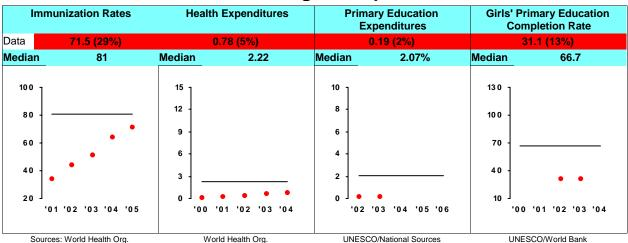
55,852,890

LIC

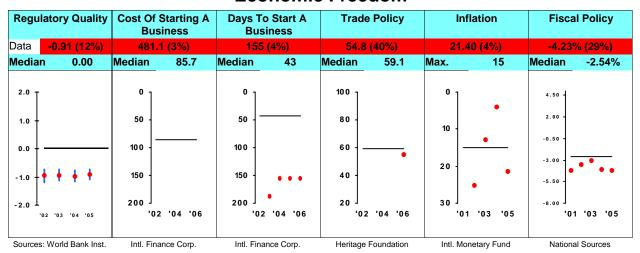
Ruling Justly



Investing In People



Economic Freedom



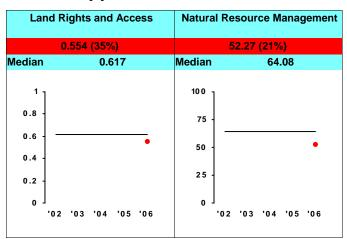
Population:

GNI/Cap: \$120

55,852,890

LIC

Supplemental Information



Congo, Rep. FY07

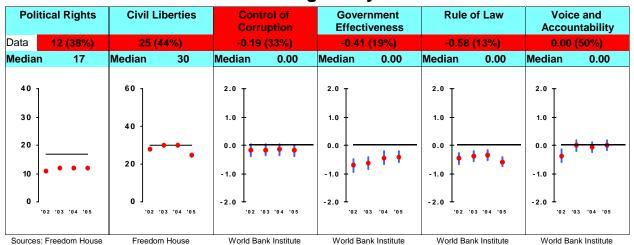
Population:

GNI/Cap: \$950

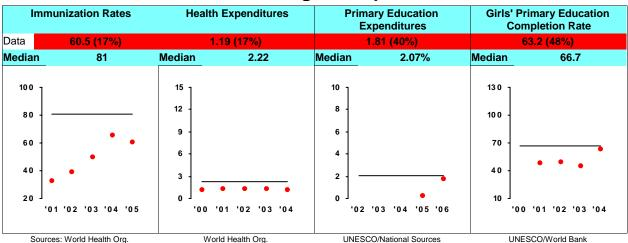
3,882,947

LIC

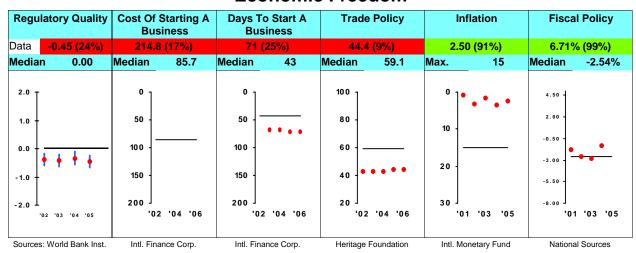
Ruling Justly



Investing In People



Economic Freedom



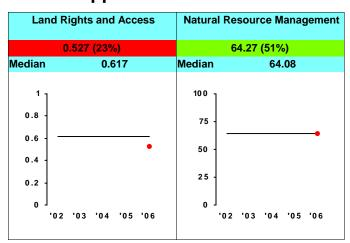
Population:

GNI/Cap: \$950

3,882,947

LIC

Supplemental Information



Cote d'Ivoire FY07

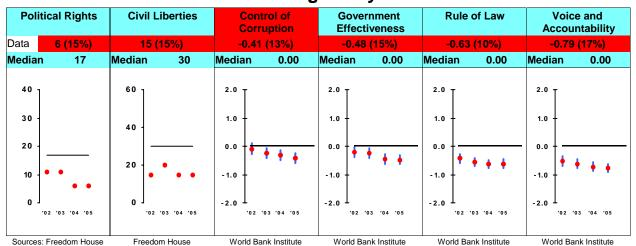
Population:

GNI/Cap: \$840

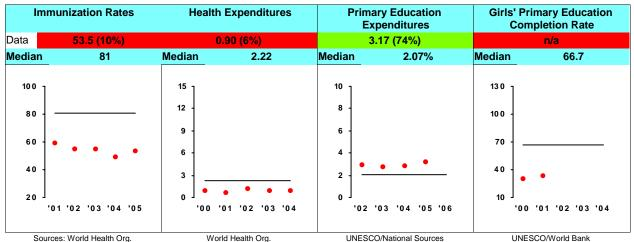
17,871,900

LIC

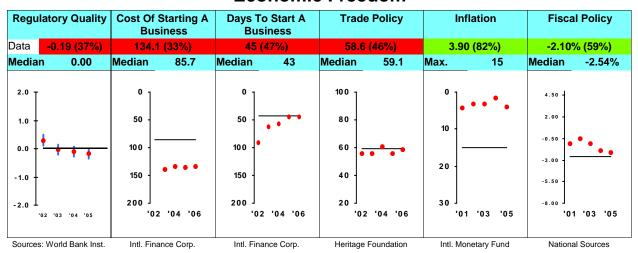
Ruling Justly



Investing In People



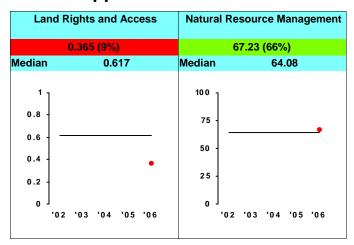
Economic Freedom



Cote d'Ivoire FY07

Population: 17,871,900 GNI/Cap: \$840 LIC

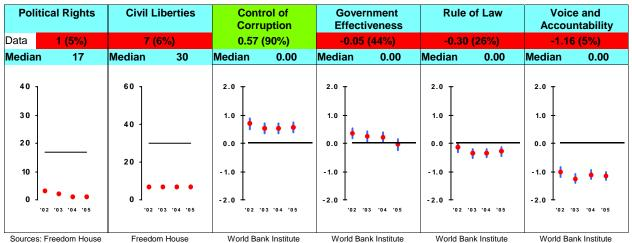
Supplemental Information



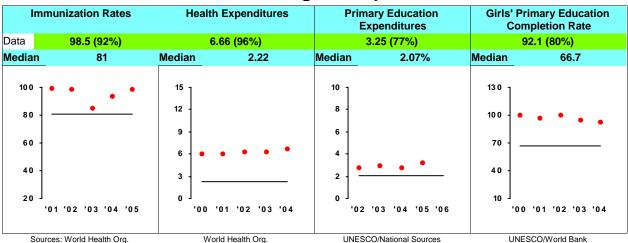
Cuba FY07

Population: 11,244,990 GNI/Cap: LIC

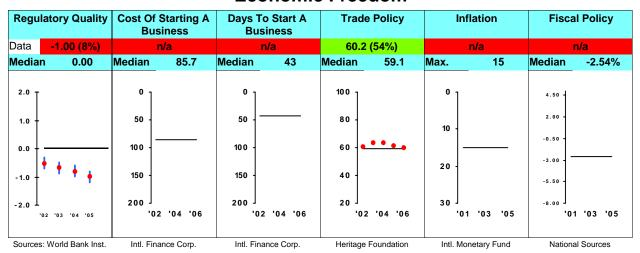
Ruling Justly



Investing In People

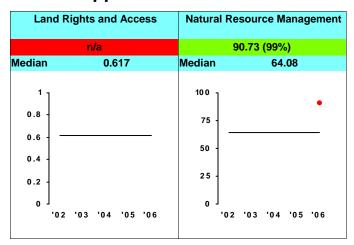


Economic Freedom



Population: 11,244,990 GNI/Cap: LIC

Supplemental Information



Djibouti FY07

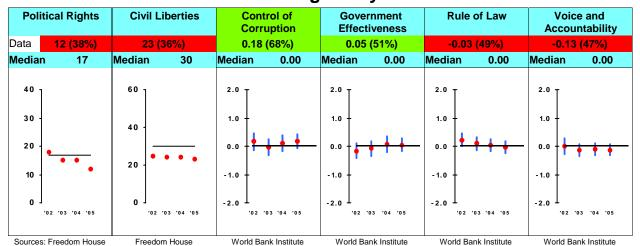
Population:

GNI/Cap: \$1,020

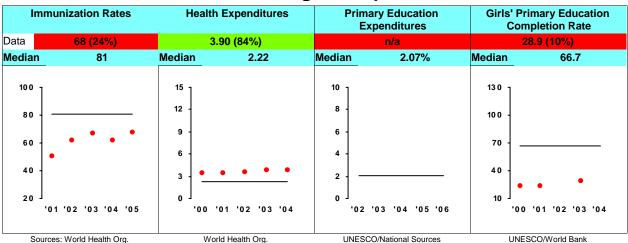
779,102

LIC

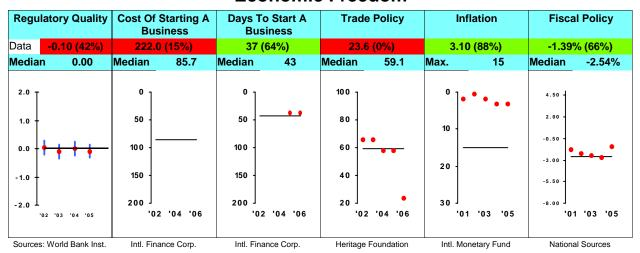
Ruling Justly



Investing In People

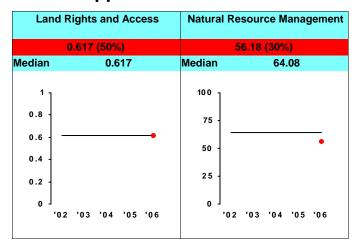


Economic Freedom



Population: 779,102 GNI/Cap: \$1,020 LIC

Supplemental Information



Dominican Republic FY07

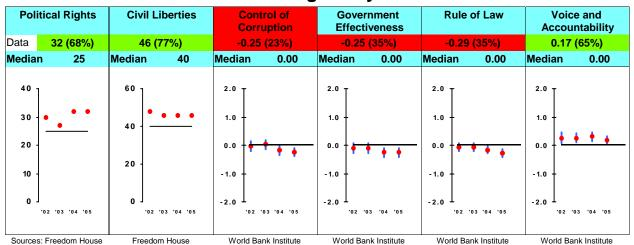
Population:

GNI/Cap: \$2,370

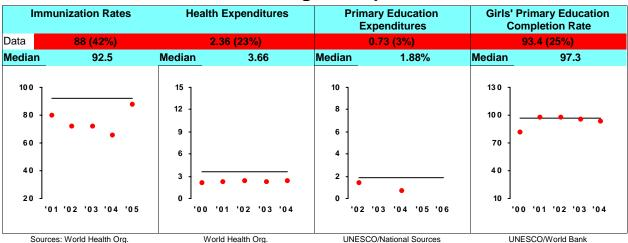
8,767,870

LMIC

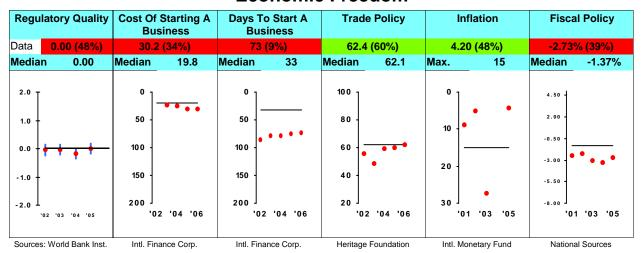
Ruling Justly



Investing In People



Economic Freedom



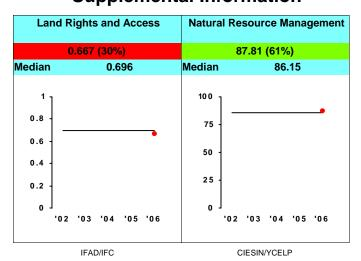
Population:

GNI/Cap: \$2,370

8,767,870

LMIC

Supplemental Information



East Timor FY07

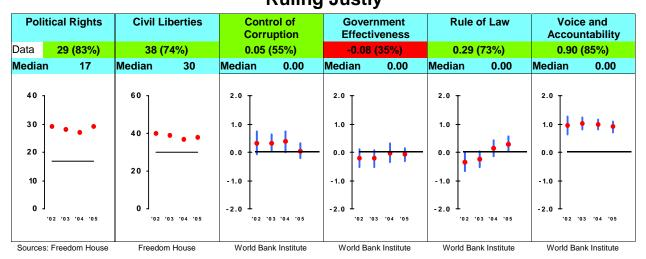
Ruling Justly

Population:

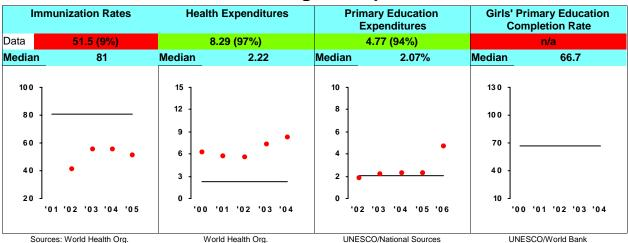
GNI/Cap: \$750

924,642

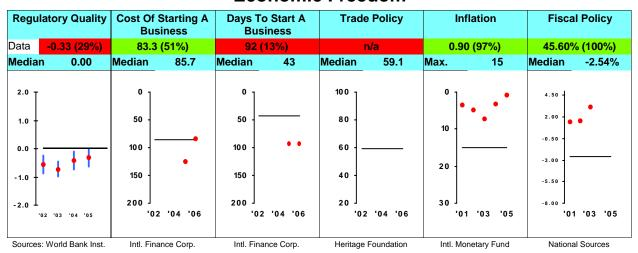
LIC



Investing In People



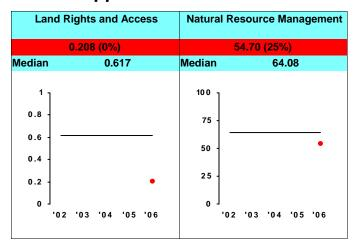
Economic Freedom



East Timor FY07

Population: 924,642 GNI/Cap: \$750 LIC

Supplemental Information



Ecuador FY07

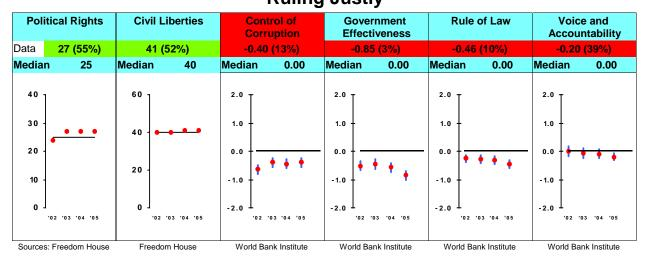
Population:

GNI/Cap: \$2,630

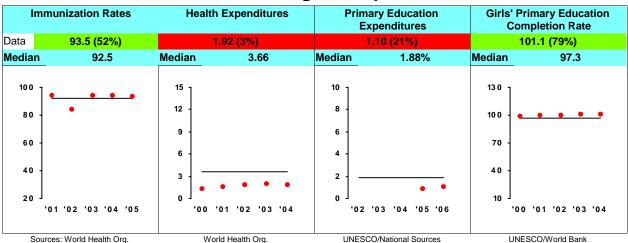
13,039,980

LMIC

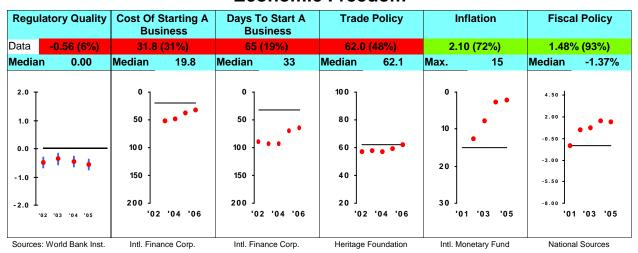
Ruling Justly



Investing In People

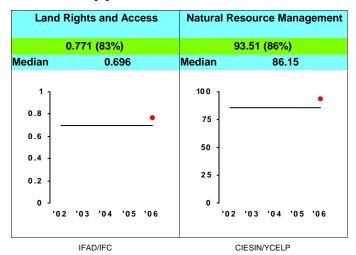


Economic Freedom



Population: 13,039,980 GNI/Cap: \$2,630 LMIC

Supplemental Information



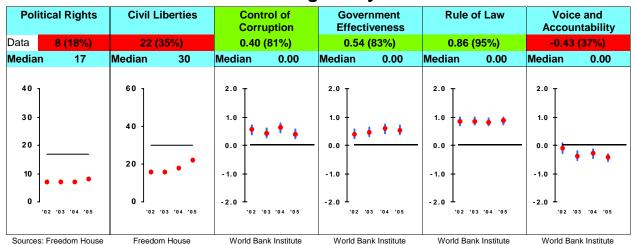
Population:

GNI/Cap: \$1,250

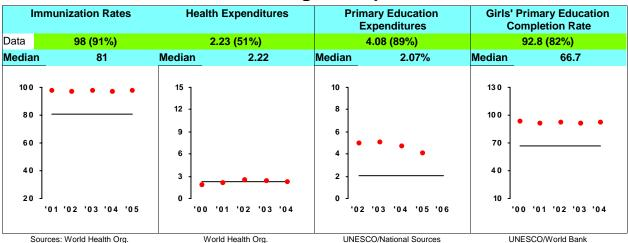
72,642,220

LIC

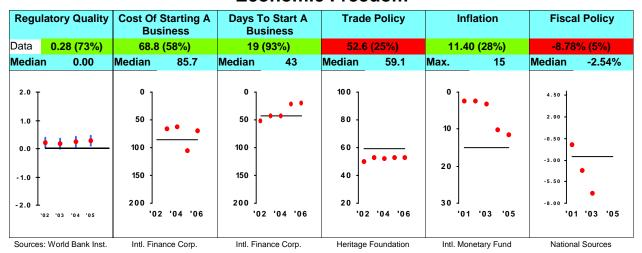
Ruling Justly



Investing In People



Economic Freedom



Egypt, Arab Rep. FY07

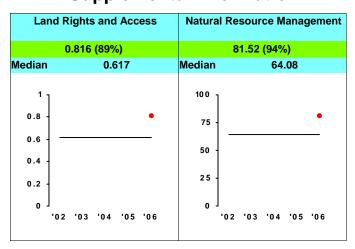
Population:

GNI/Cap: \$1,250

72,642,220

LIC

Supplemental Information



El Salvador FY07

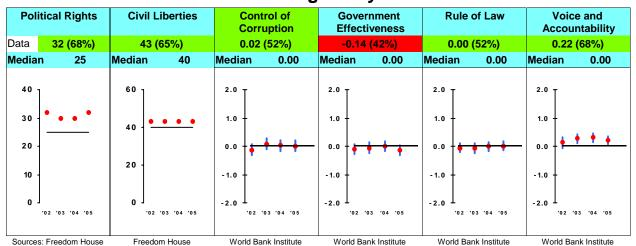
Population:

GNI/Cap: \$2,450

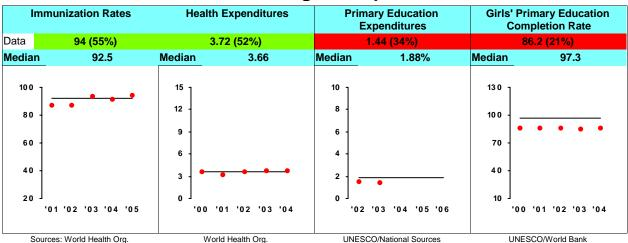
6,762,439

LMIC

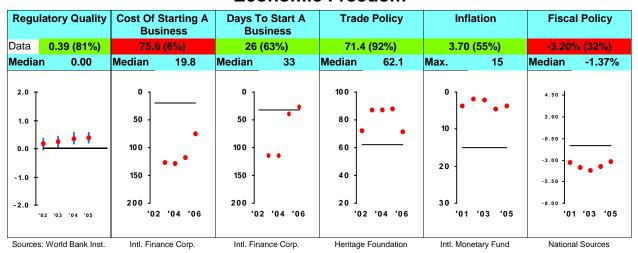
Ruling Justly



Investing In People

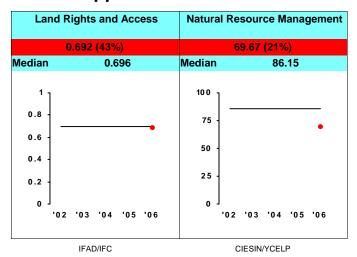


Economic Freedom



Population: 6,762,439 GNI/Cap: \$2,450 LMIC

Supplemental Information



Eritrea FY07

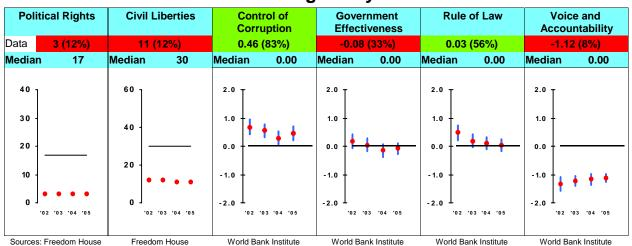
Population:

GNI/Cap: \$220

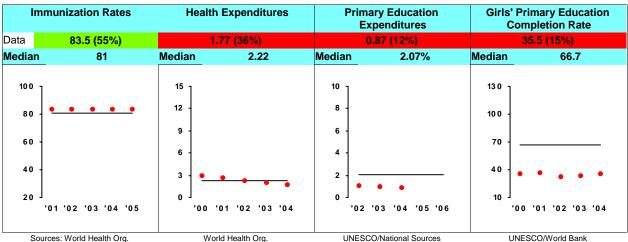
4,231,538

LIC

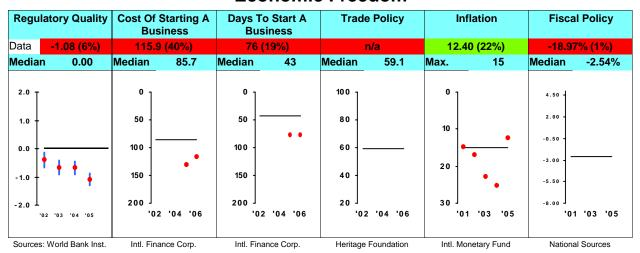
Ruling Justly



Investing In People

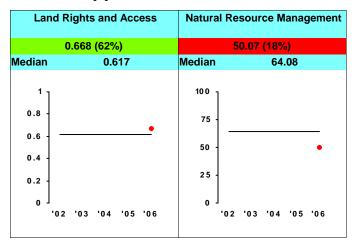


Economic Freedom



Population: 4,231,538 GNI/Cap: \$220 LIC

Supplemental Information



Ethiopia FY07

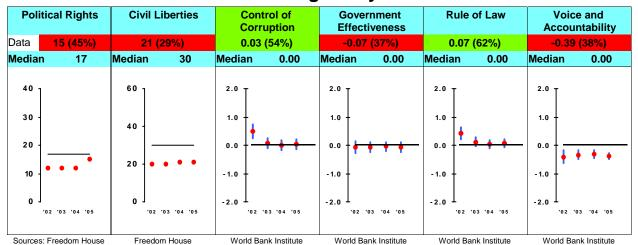
Population:

GNI/Cap: \$160

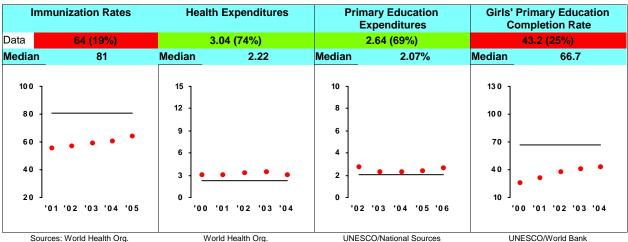
69,960,840

LIC

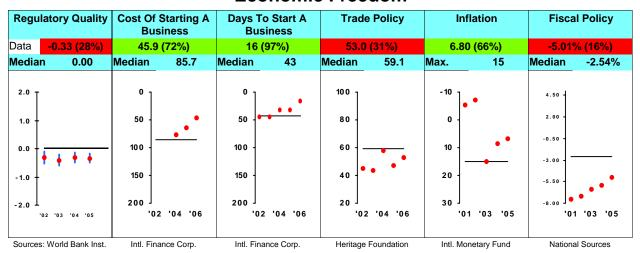
Ruling Justly



Investing In People

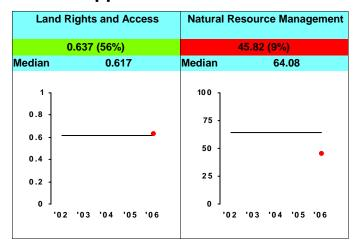


Economic Freedom



Population: 69,960,840 GNI/Cap: \$160 LIC

Supplemental Information



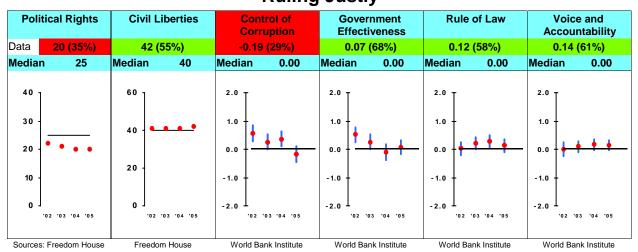
Population:

GNI/Cap: \$3,280

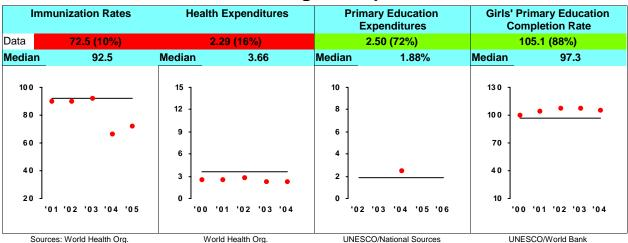
840,814

LMIC

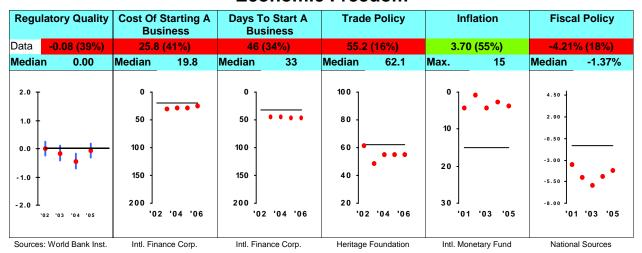
Ruling Justly



Investing In People

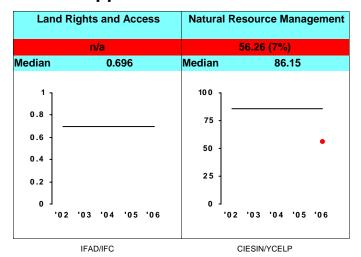


Economic Freedom



Population: 840,814 GNI/Cap: \$3,280 LMIC

Supplemental Information



Gambia FY07

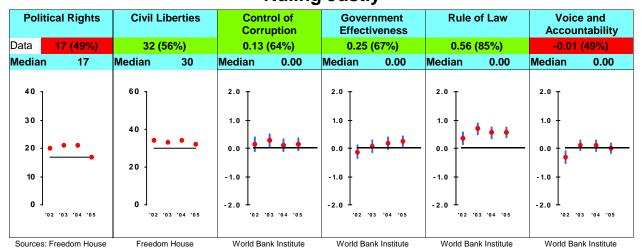
Population:

GNI/Cap: \$290

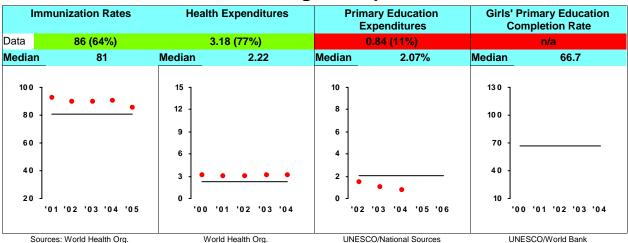
1,477,666

LIC

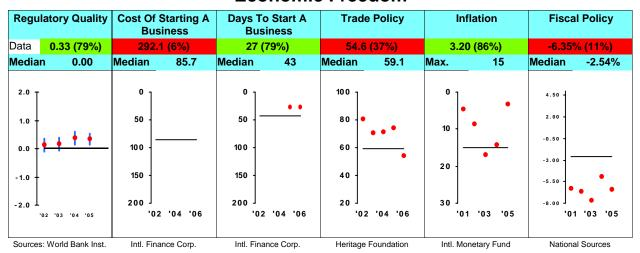
Ruling Justly



Investing In People

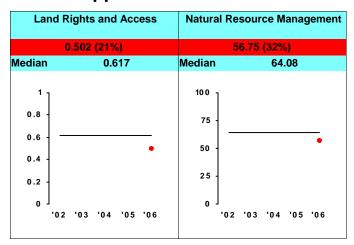


Economic Freedom



Population: 1,477,666 GNI/Cap: \$290 LIC

Supplemental Information



Georgia FY07

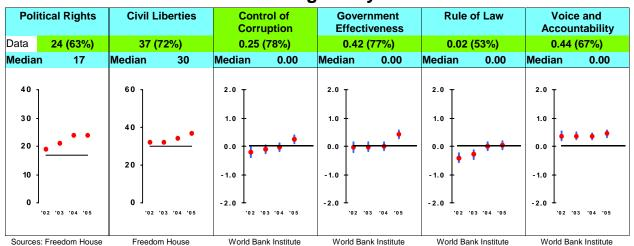
Population:

GNI/Cap: \$1,350

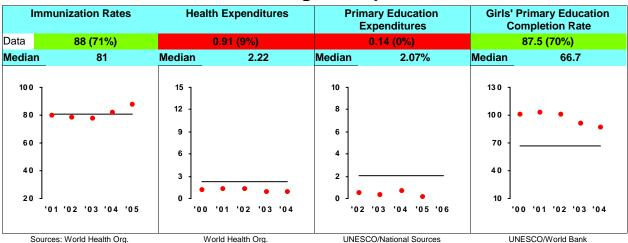
4,517,981

LIC

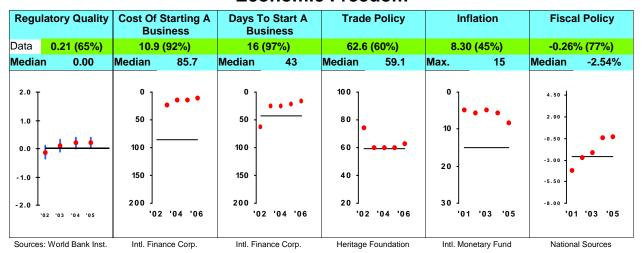
Ruling Justly



Investing In People

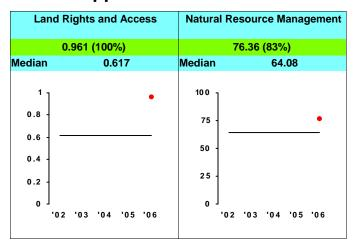


Economic Freedom



Population: 4,517,981 GNI/Cap: \$1,350 LIC

Supplemental Information



Ghana FY07

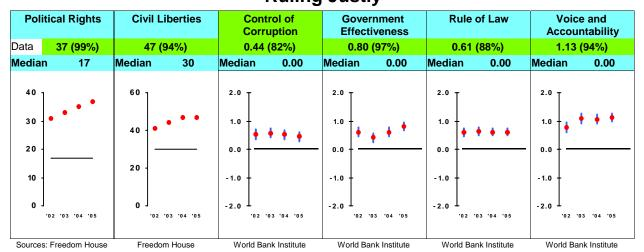
Population:

GNI/Cap: \$450

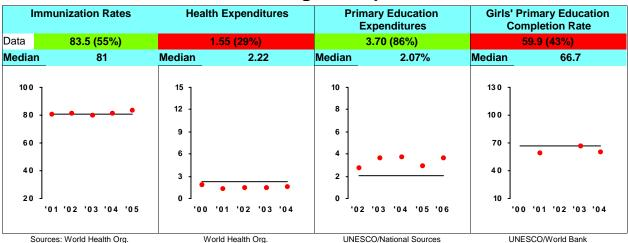
21,664,440

LIC

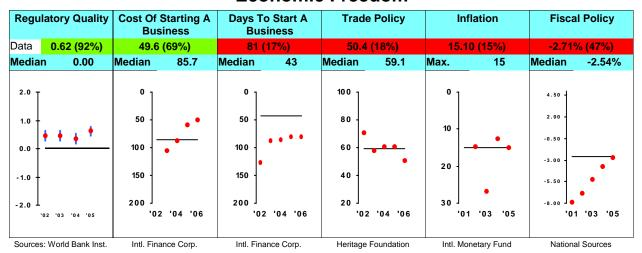
Ruling Justly



Investing In People

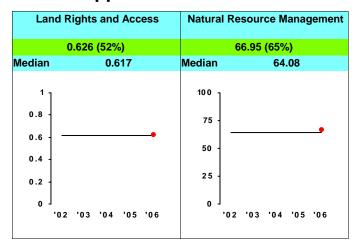


Economic Freedom



Population: 21,664,440 GNI/Cap: \$450 LIC

Supplemental Information



Guatemala FY07

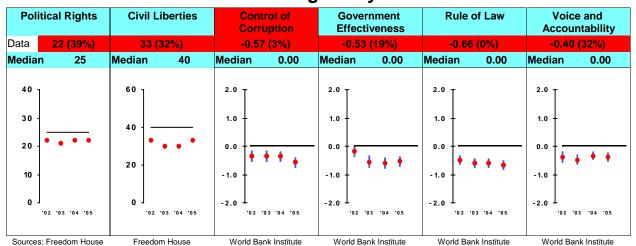
Population:

GNI/Cap: \$2,400

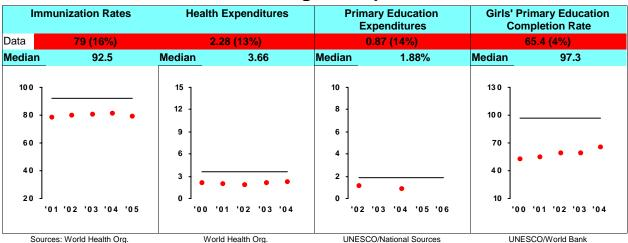
12,294,790

LMIC

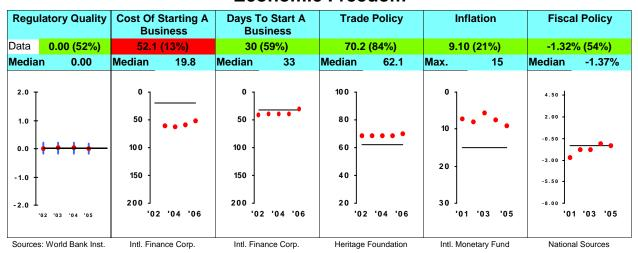
Ruling Justly



Investing In People



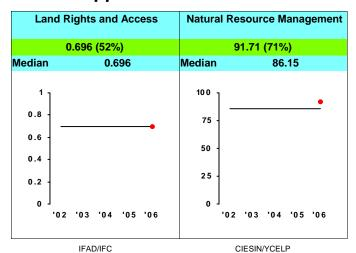
Economic Freedom



Guatemala FY07

Population: 12,294,790 GNI/Cap: \$2,400 LMIC

Supplemental Information



Guinea FY07

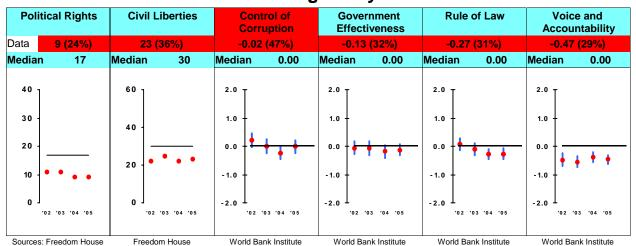
Population:

GNI/Cap: \$370

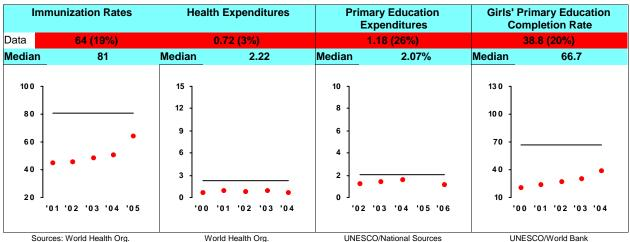
9,201,759

LIC

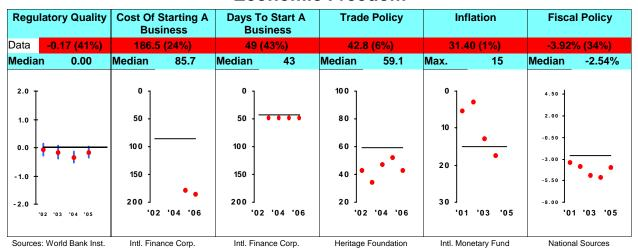
Ruling Justly



Investing In People

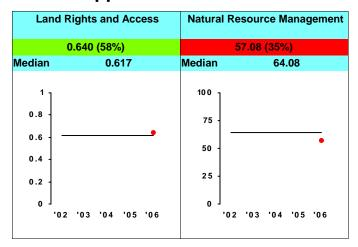


Economic Freedom



Population: 9,201,759 GNI/Cap: \$370 LIC

Supplemental Information



Guinea-Bissau FY07

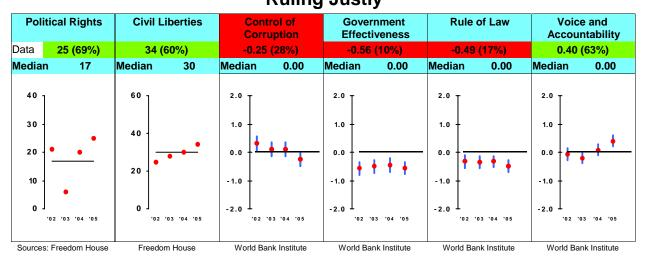
Population:

GNI/Cap: \$180

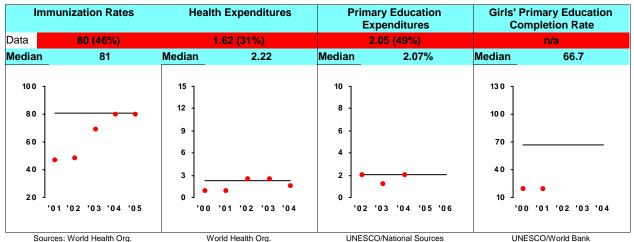
1,539,712

LIC

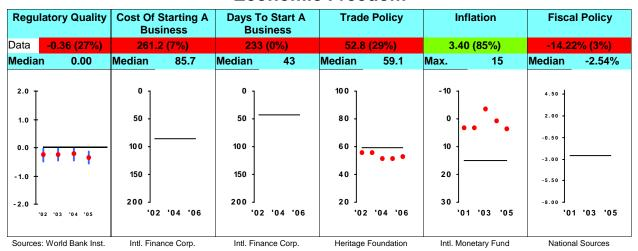
Ruling Justly



Investing In People

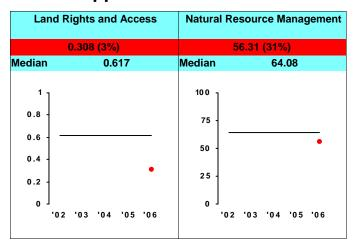


Economic Freedom



Population: 1,539,712 GNI/Cap: \$180 LIC

Supplemental Information



Guyana FY07

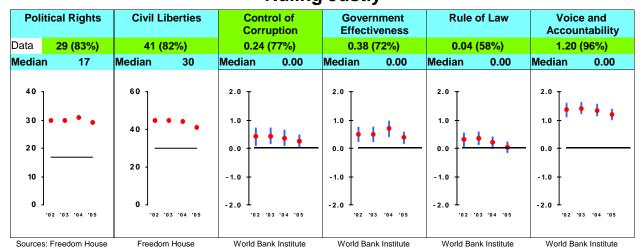
Population:

GNI/Cap: \$1,010

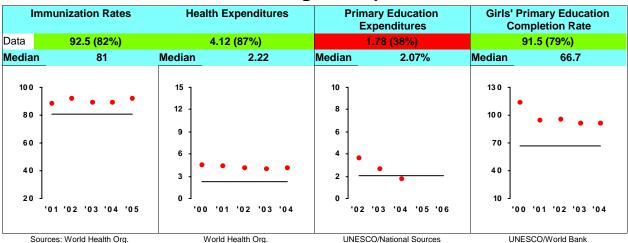
750,232

LIC

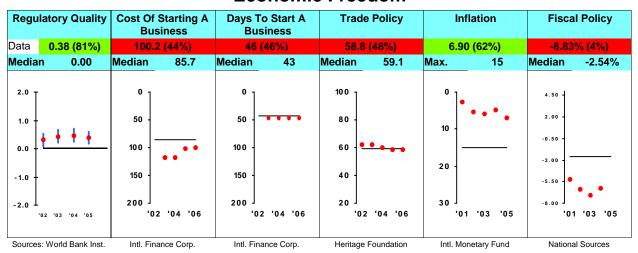
Ruling Justly



Investing In People

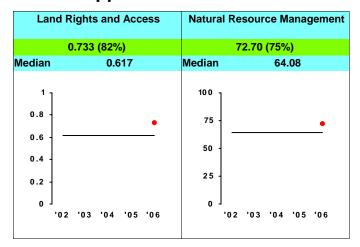


Economic Freedom



Population: 750,232 GNI/Cap: \$1,010 LIC

Supplemental Information



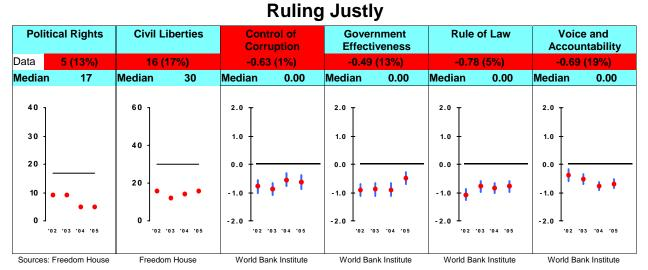
Haiti FY07

Population:

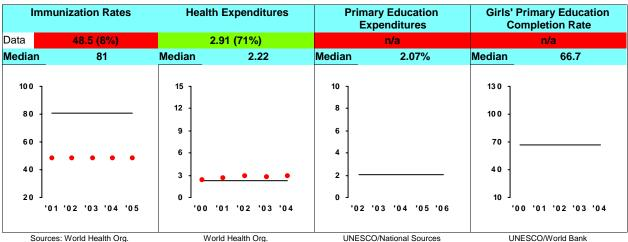
GNI/Cap: \$450

8,406,941

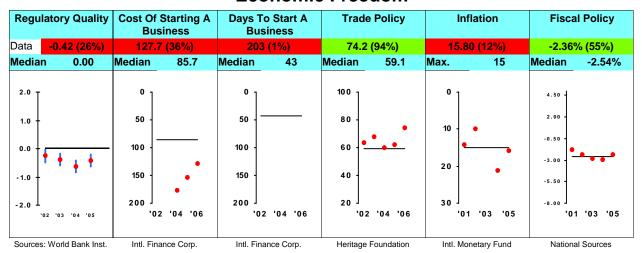
LIC



Investing In People

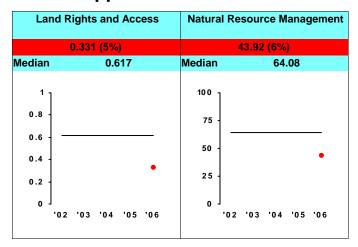


Economic Freedom



Population: 8,406,941 GNI/Cap: \$450 LIC

Supplemental Information



Honduras FY07

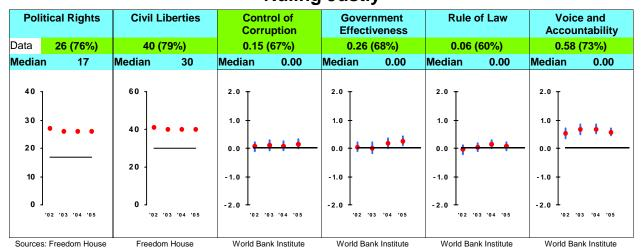
7,048,327

LIC

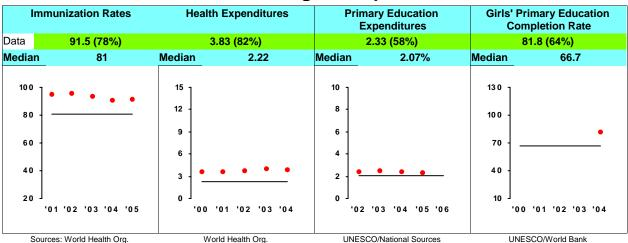
Population:

GNI/Cap: \$1,190

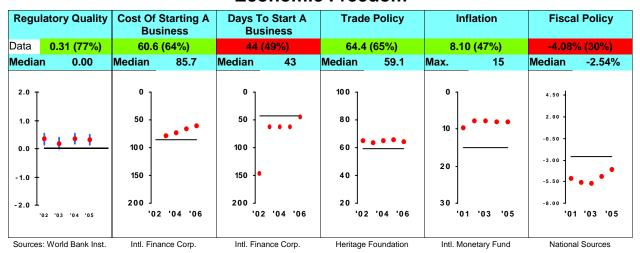
Ruling Justly



Investing In People



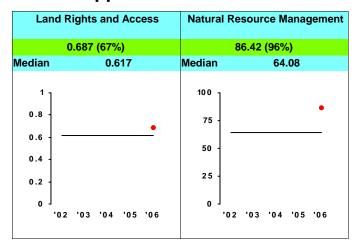
Economic Freedom



Honduras FY07

Population: 7,048,327 GNI/Cap: \$1,190 LIC

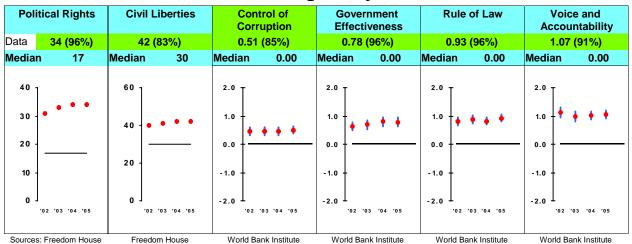
Supplemental Information



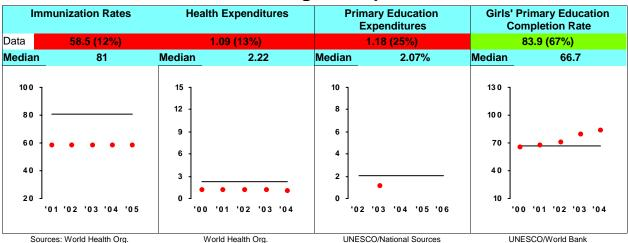
India FY07

Population: 1,079,721,000 GNI/Cap: \$720 LIC

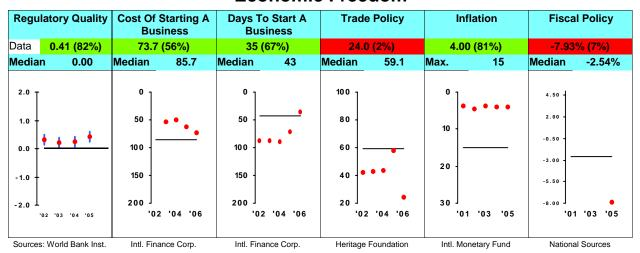
Ruling Justly



Investing In People



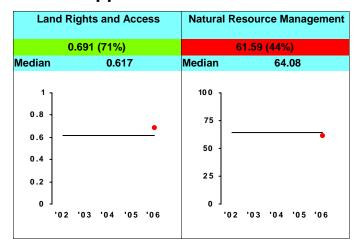
Economic Freedom



India FY07

Population: 1,079,721,000 GNI/Cap: \$720 LIC

Supplemental Information



Indonesia FY07

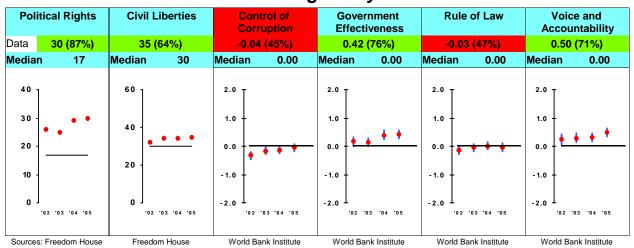
Population:

GNI/Cap: \$1,280

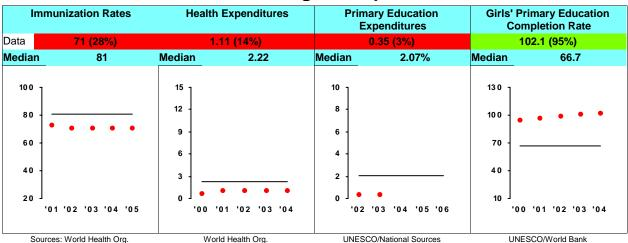
217,587,500

LIC

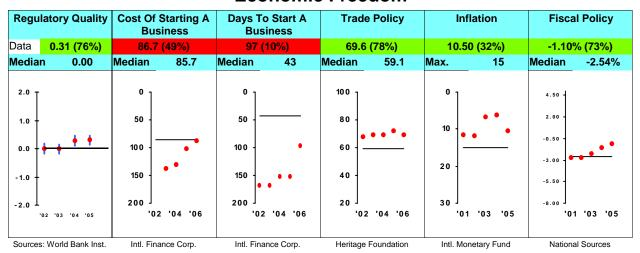
Ruling Justly



Investing In People

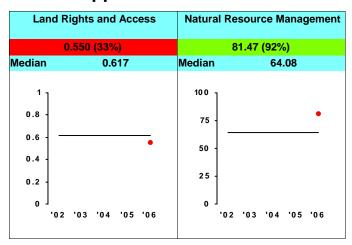


Economic Freedom



Population: 217,587,500 GNI/Cap: \$1,280 LIC

Supplemental Information



Iran, Islamic Rep. FY07

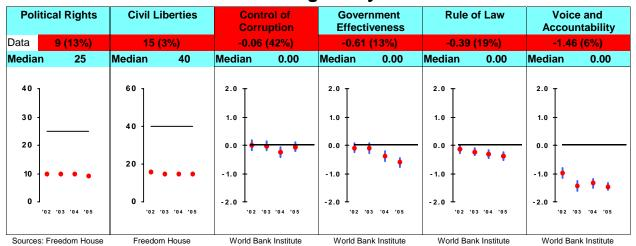
Population:

GNI/Cap: \$2,770

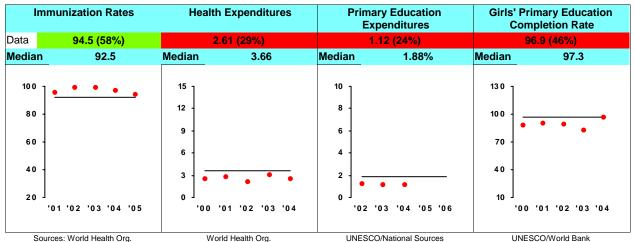
67,005,950

LMIC

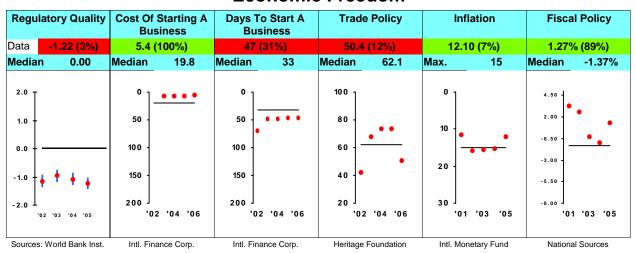
Ruling Justly



Investing In People

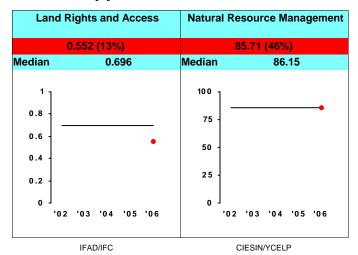


Economic Freedom

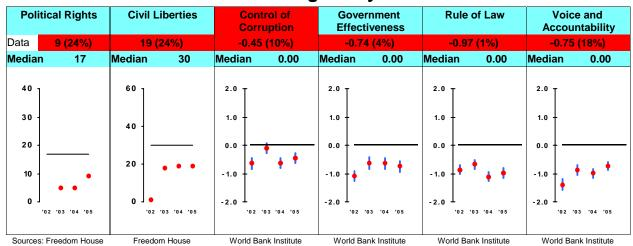


Population: 67,005,950 GNI/Cap: \$2,770 LMIC

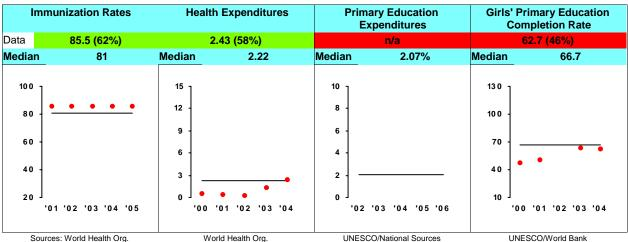
Supplemental Information



Ruling Justly



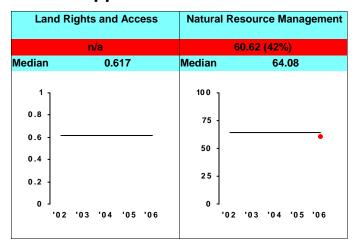
Investing In People



Economic Freedom

Regulatory Quality		Cost Of Starting A Business		Days To Start A Business		Trade Policy		Inflation		Fiscal Policy	
Data	-0.85 (15%)	67.6 (60%)		77 (18%)		70.0 (82%)		n/a		n/a	
Median	0.00	Median	85.7	Median	43	Median	59.1	Max.	15	Median	-2.54%
2.0		°]		°]		100		°]		4.50 -	
1.0		50 -	•	50 -		80 -		10 -		2.00 -	
0.0	1	100		100 -		60 -		20 -		-3.00 -	
-1.0	* † † * }	150 -		150 -		40 -				-5.50 -	
-2.0 I	2 '03 '04 '05	200 J '02	'04 '06	200 J '02	'04 '06	20 J '02	'04 '06	30 J '01	'03 '05	-8.00 J	'03 '05
Sources:	Sources: World Bank Inst. Intl. Finance Corp.		nce Corn	Intl. Finance Corp.		Heritage Foundation		Intl. Monetary Fund		National Sources	

Supplemental Information



Jamaica FY07

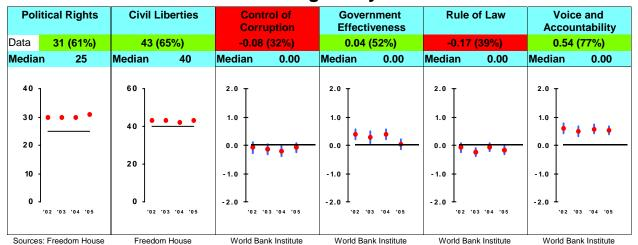
Population:

GNI/Cap: \$3,400

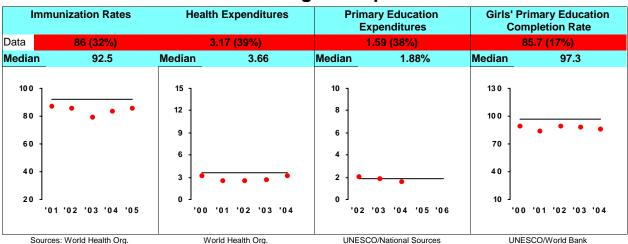
2,644,593

LMIC

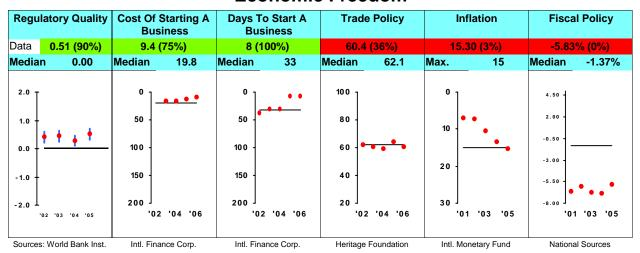
Ruling Justly



Investing In People

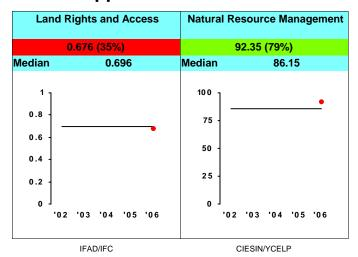


Economic Freedom



Population: 2,644,593 GNI/Cap: \$3,400 LMIC

Supplemental Information



Jordan FY07

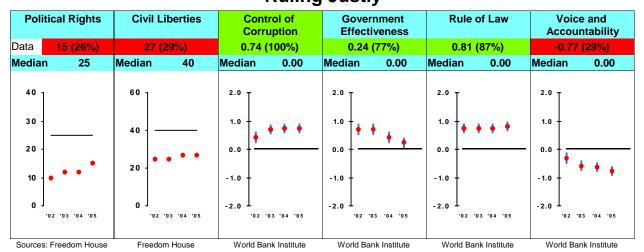
Population:

GNI/Cap: \$2,500

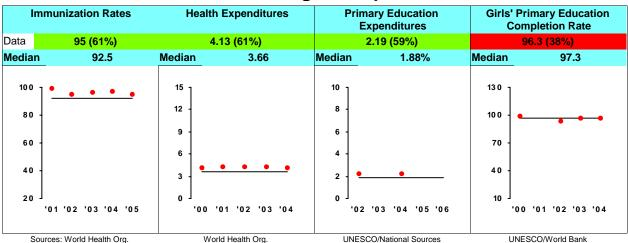
5,439,952

LMIC

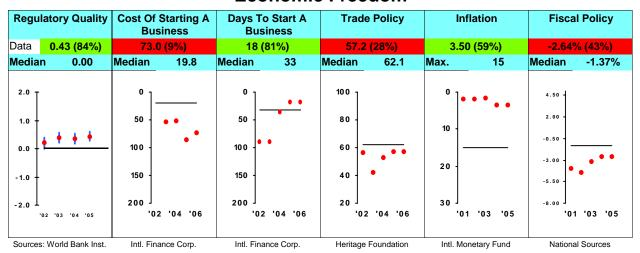
Ruling Justly



Investing In People

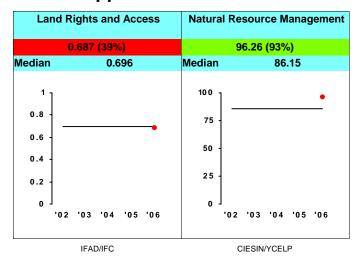


Economic Freedom



Population: 5,439,952 GNI/Cap: \$2,500 LMIC

Supplemental Information



Kazakhstan FY07

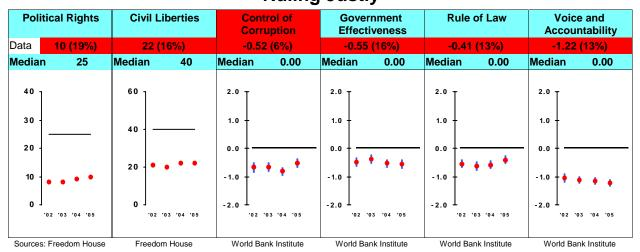
Population:

GNI/Cap: \$2,930

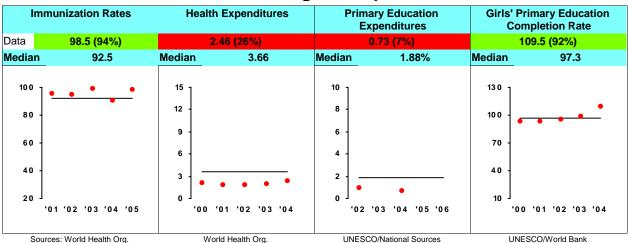
14,993,530

LMIC

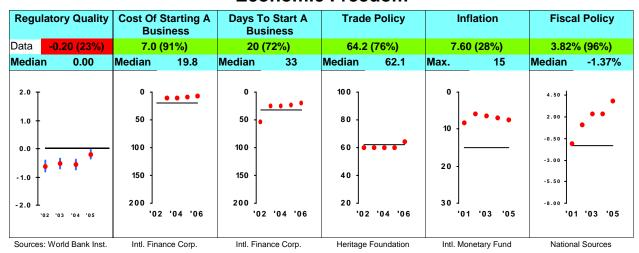
Ruling Justly



Investing In People



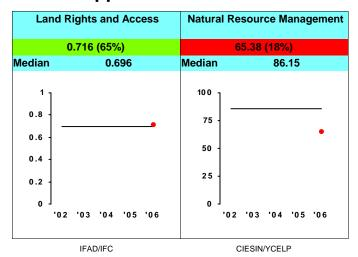
Economic Freedom



Kazakhstan FY07

Population: 14,993,530 GNI/Cap: \$2,930 LMIC

Supplemental Information



Kenya FY07

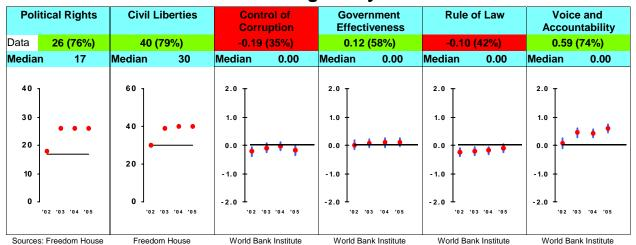
Population:

GNI/Cap: \$530

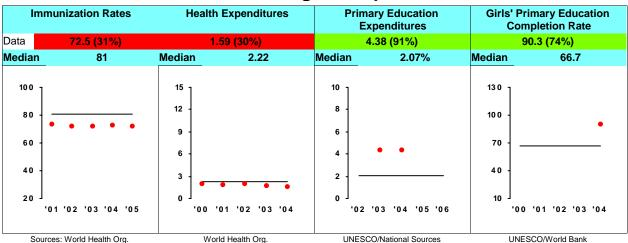
33,467,330

LIC

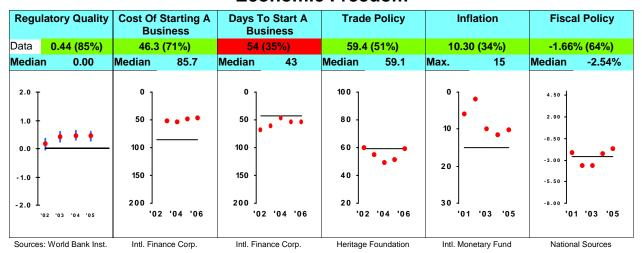
Ruling Justly



Investing In People



Economic Freedom



Supplemental Information

Population:

GNI/Cap: \$530

33,467,330

LIC

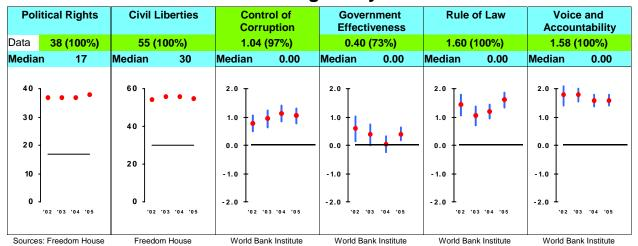
Land Rights and Access Natural Resource Management 0.720 (79%) 66.53 (62%) Median 0.617 Median 64.08 100 0.8 75 0.6 50 0.4 25 0.2 0 '02 '03 '04 '05 '06 '02 '03 '04 '05 '06

Kiribati FY07

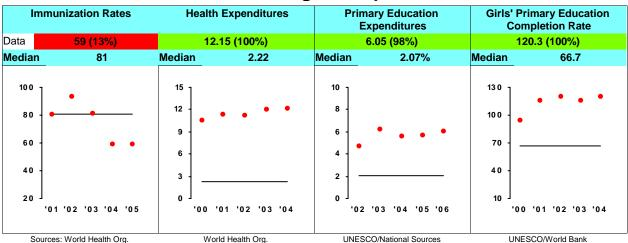
Population: 97,813 GNI/Cap: \$1,390

LIC

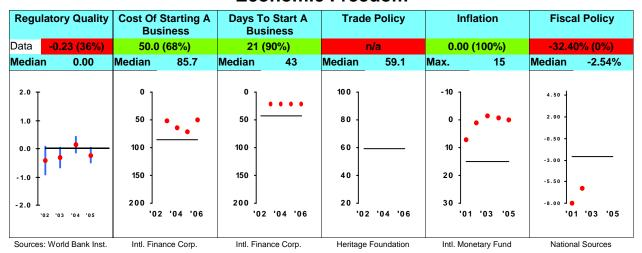
Ruling Justly



Investing In People

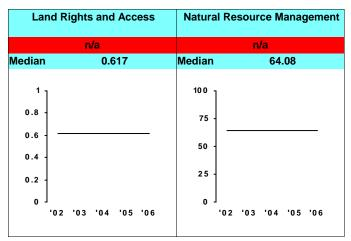


Economic Freedom



Population: 97,813 GNI/Cap: \$1,390 LIC

Supplemental Information



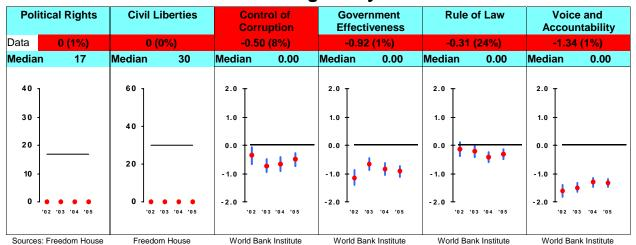
Population:

GNI/Cap:

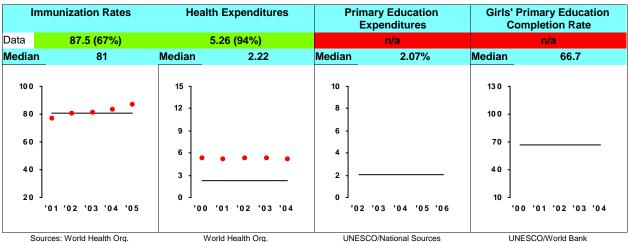
22,383,780

LIC

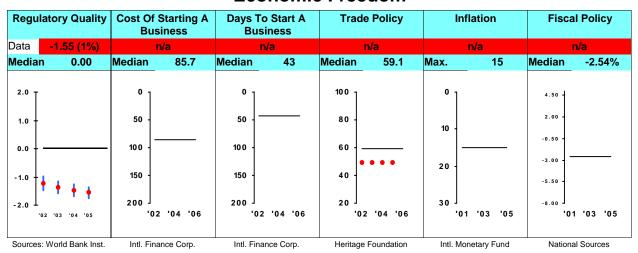
Ruling Justly



Investing In People



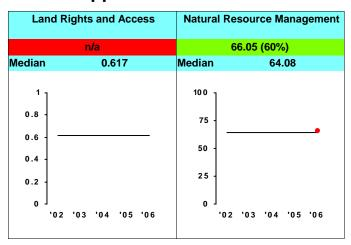
Economic Freedom



Population: 22,383,780 GNI/Cap:

LIC

Supplemental Information



Kyrgyz Republic FY07

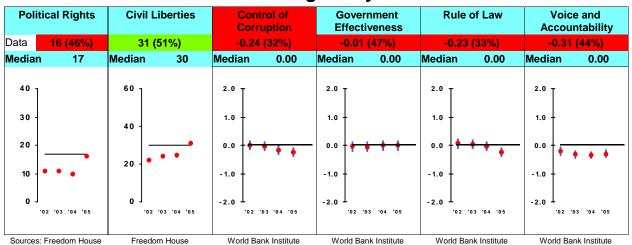
Population:

GNI/Cap: \$440

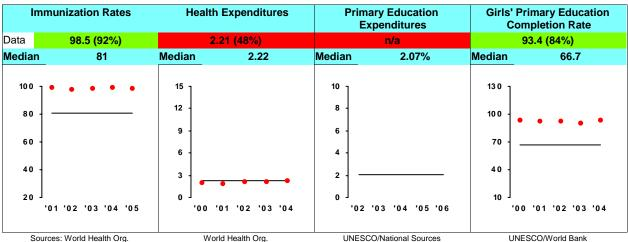
5,092,802

LIC

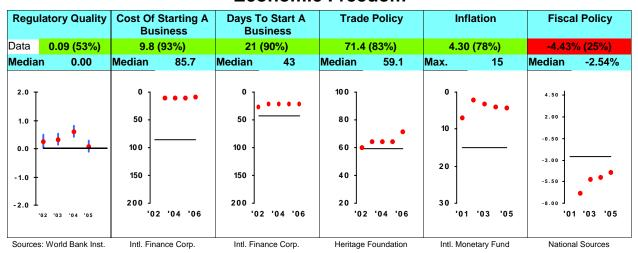
Ruling Justly



Investing In People

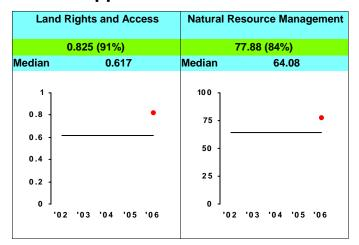


Economic Freedom



Population: GNI/Cap: \$440 5,092,802 LIC

Supplemental Information



Lao PDR FY07

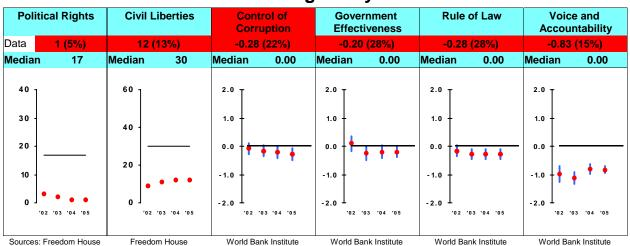
Population:

GNI/Cap: \$440

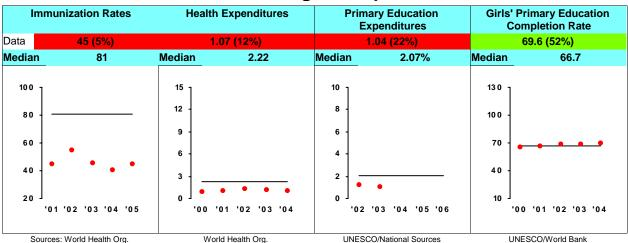
5,791,695

LIC

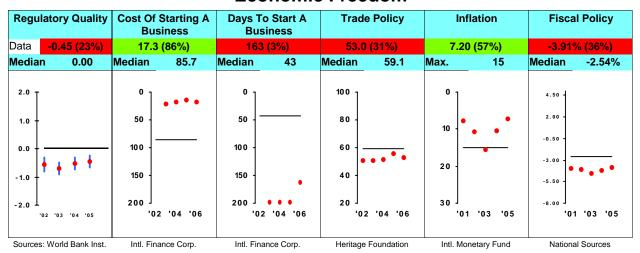
Ruling Justly



Investing In People

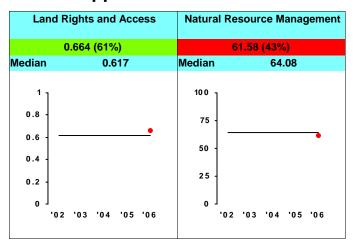


Economic Freedom



Population: 5,791,695 GNI/Cap: \$440 LIC

Supplemental Information



Lesotho FY07

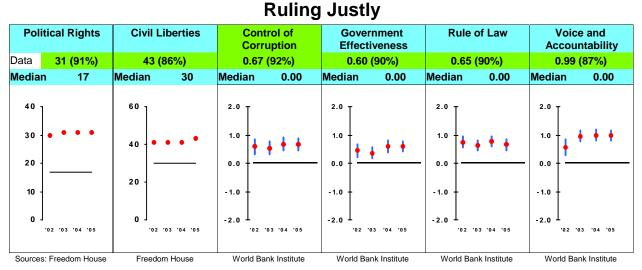
ulina luath.

Population:

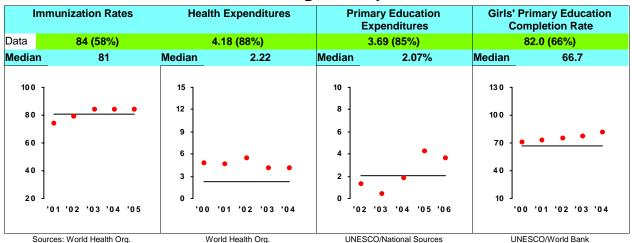
GNI/Cap: \$960

1,797,972

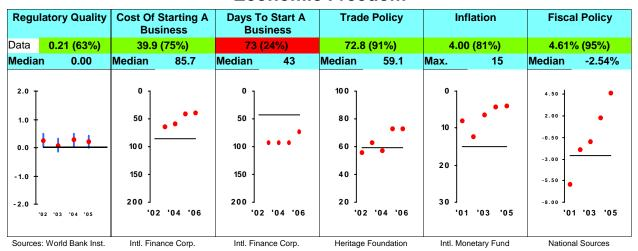
LIC



Investing In People



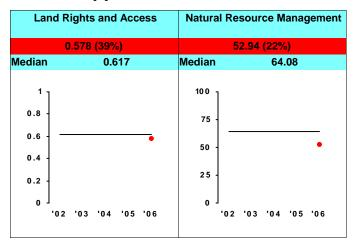
Economic Freedom



Lesotho FY07

Population: 1,797,972 GNI/Cap: \$960 LIC

Supplemental Information



Liberia FY07

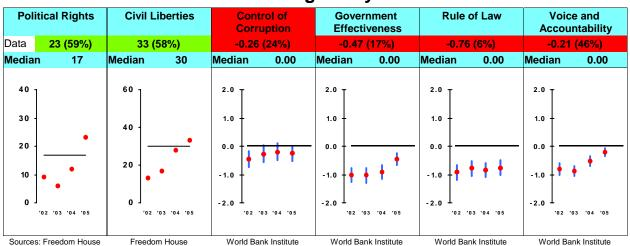
Population:

GNI/Cap: \$130

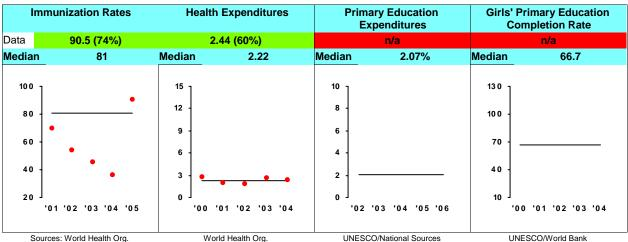
3,240,578

LIC

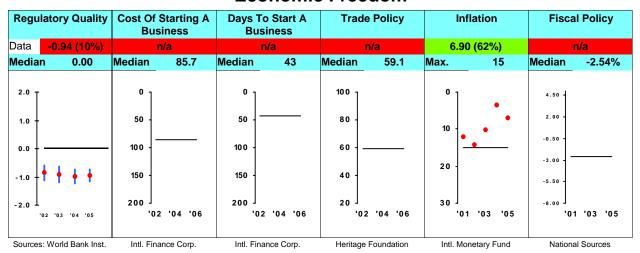
Ruling Justly



Investing In People

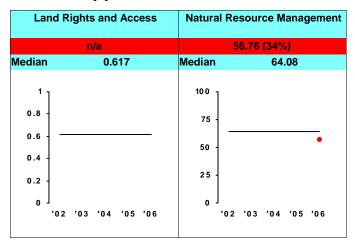


Economic Freedom



Population: 3,240,578 GNI/Cap: \$130 LIC

Supplemental Information



Macedonia FY07

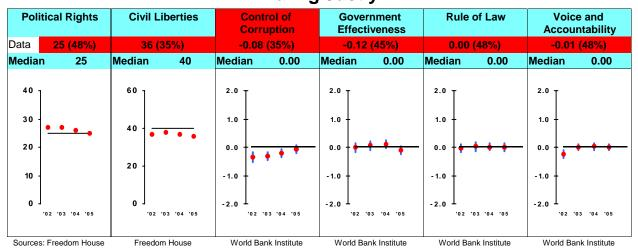
Population:

GNI/Cap: \$2,830

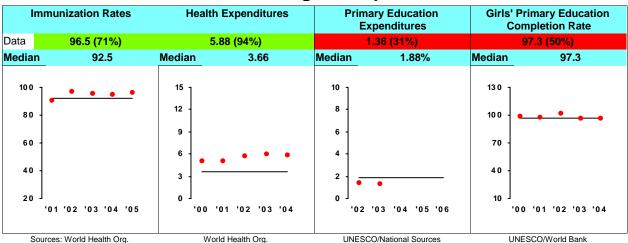
2,030,491

LMIC

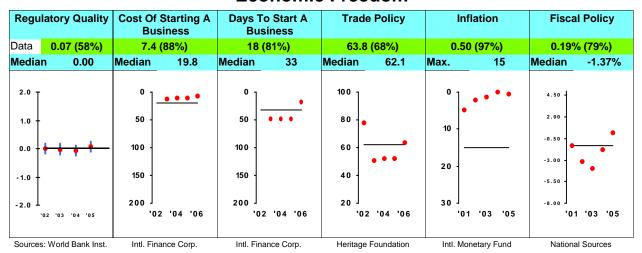
Ruling Justly



Investing In People

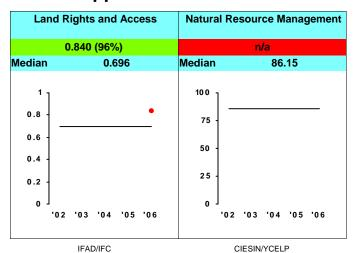


Economic Freedom



Population: 2,030,491 GNI/Cap: \$2,830 LMIC

Supplemental Information



Madagascar FY07

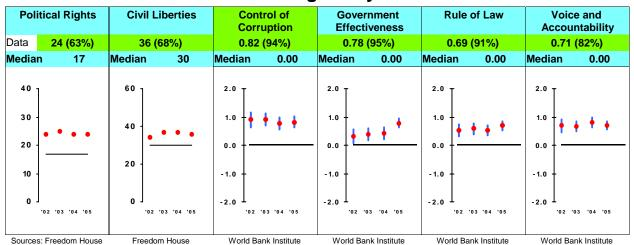
Population:

GNI/Cap: \$290

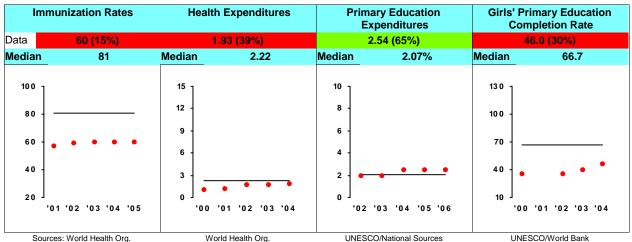
18,112,720

LIC

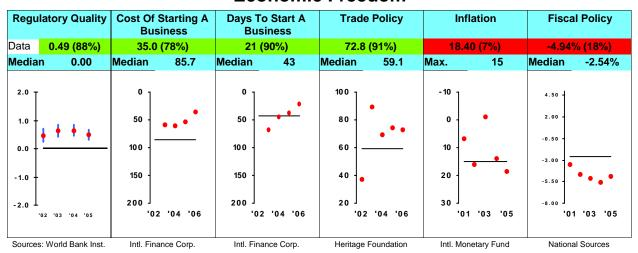
Ruling Justly



Investing In People



Economic Freedom



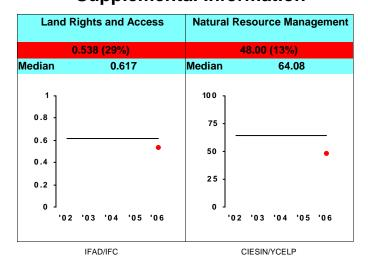
Population:

GNI/Cap: \$290

18,112,720

LIC

Supplemental Information



Malawi FY07

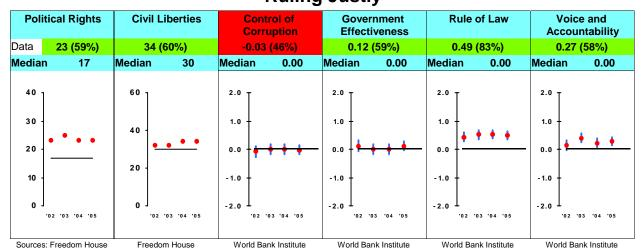
Population:

GNI/Cap: \$160

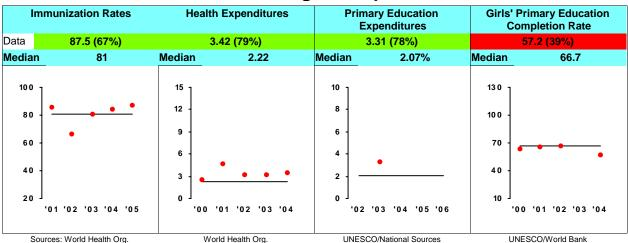
12,608,270

LIC

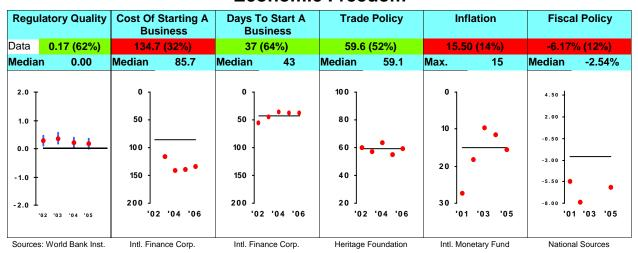
Ruling Justly



Investing In People

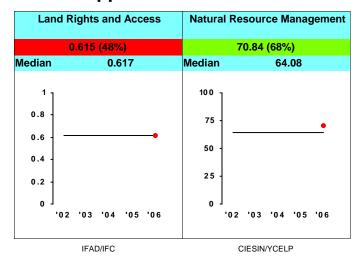


Economic Freedom



Population: 12,608,270 GNI/Cap: \$160 LIC

Supplemental Information



Maldives FY07

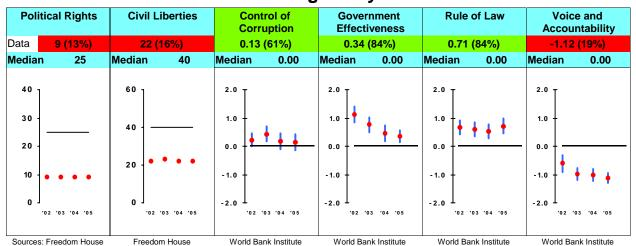
Population:

GNI/Cap: \$2,390

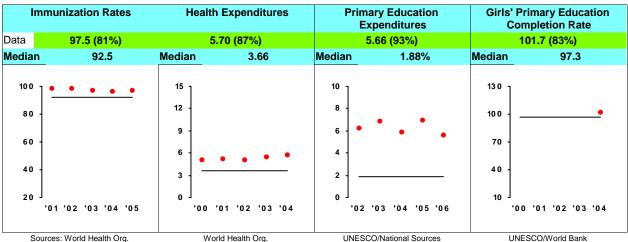
321,196

LMIC

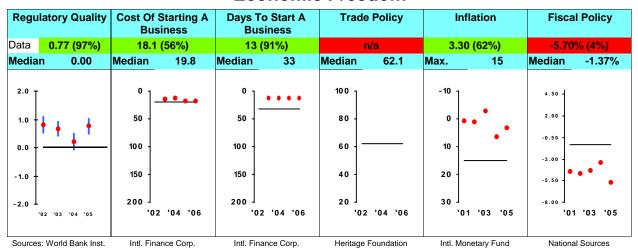
Ruling Justly



Investing In People



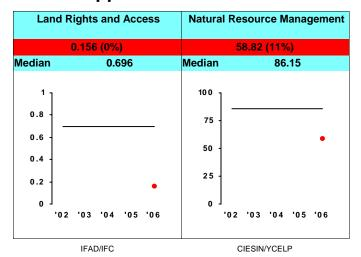
Economic Freedom



Maldives FY07

Population: 321,196 GNI/Cap: \$2,390 LMIC

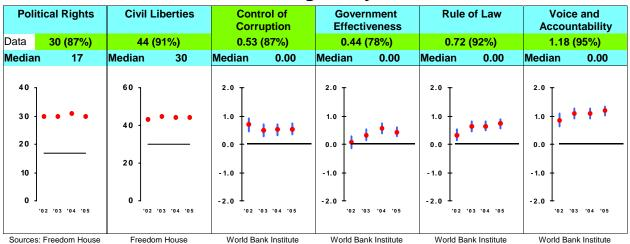
Supplemental Information



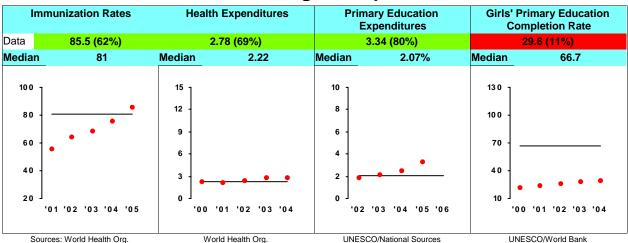
Mali FY07

Population: 13,124,020 GNI/Cap: \$380 LIC

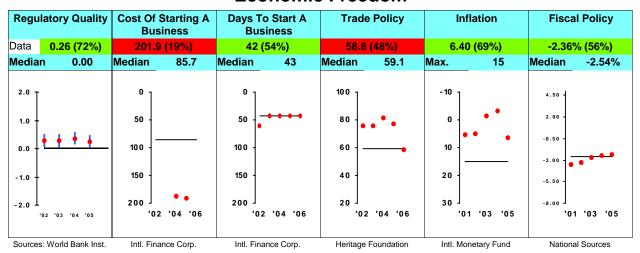
Ruling Justly



Investing In People

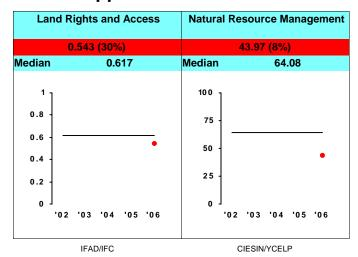


Economic Freedom



Population: 13,124,020 GNI/Cap: \$380 LIC

Supplemental Information



Marshall Islands FY07

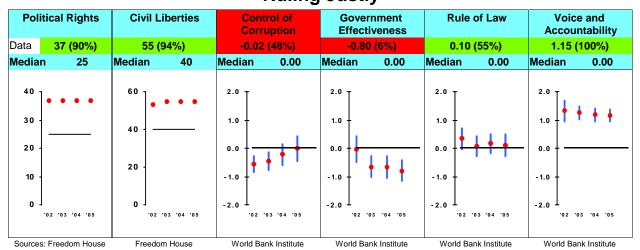
Population:

GNI/Cap: \$2,930

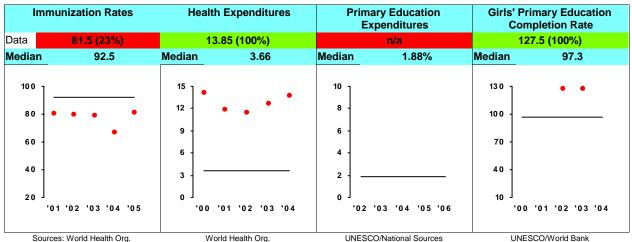
61,218

LMIC

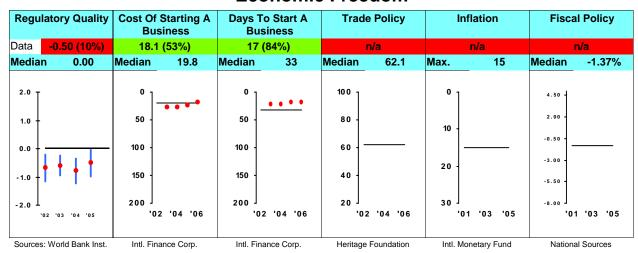
Ruling Justly



Investing In People



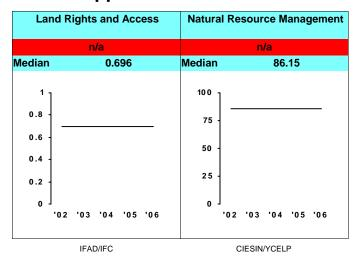
Economic Freedom



Population: 6° GNI/Cap: \$2,930

61,218 LMIC

Supplemental Information



Mauritania FY07

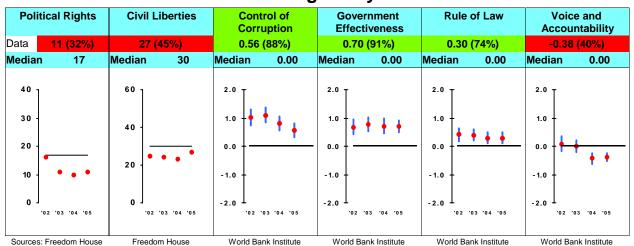
2,980,357

LIC

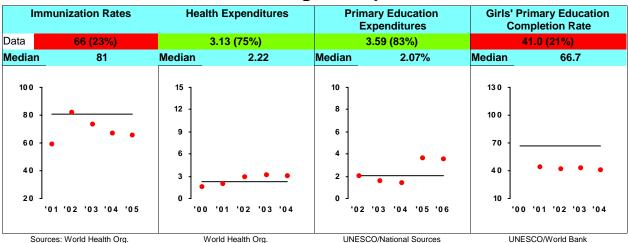
Population:

GNI/Cap: \$560

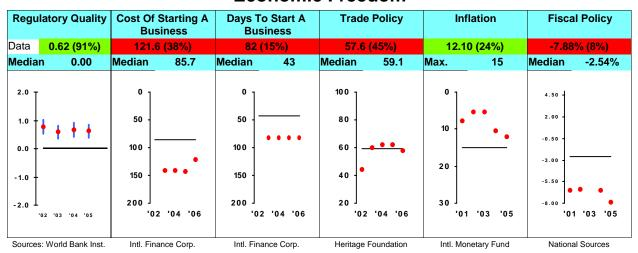
Ruling Justly



Investing In People

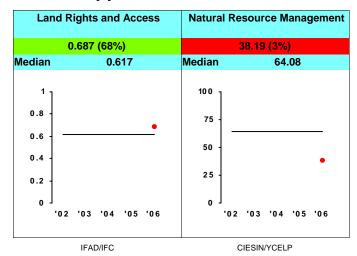


Economic Freedom



Population: 2,980,357 GNI/Cap: \$560 LIC

Supplemental Information



Micronesia, Fed. Sts. FY07

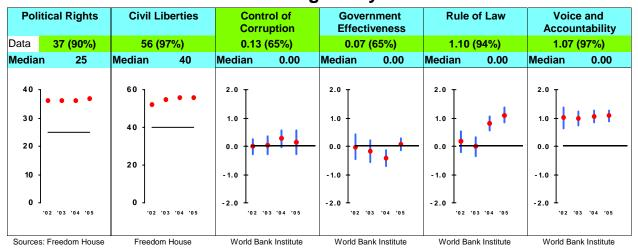
Population:

GNI/Cap: \$2,300

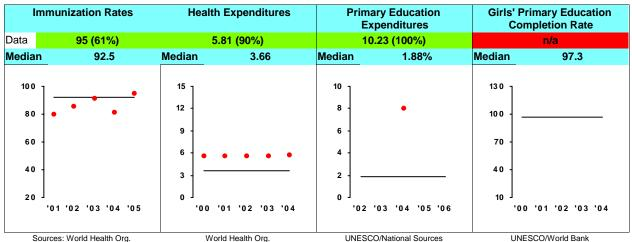
109,691

LMIC

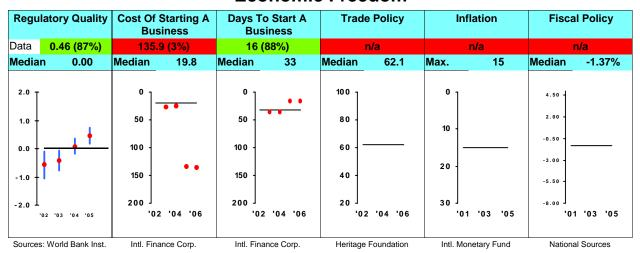
Ruling Justly



Investing In People



Economic Freedom

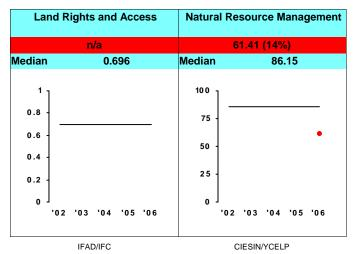


Population:

GNI/Cap: \$2,300

109,691 LMIC

Supplemental Information



Moldova FY07

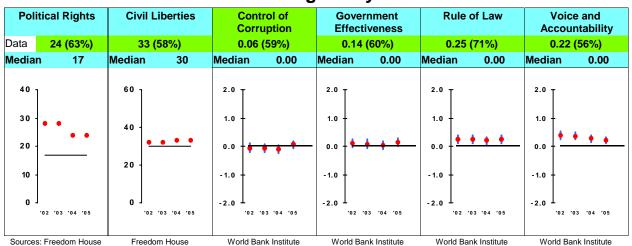
Population:

GNI/Cap: \$880

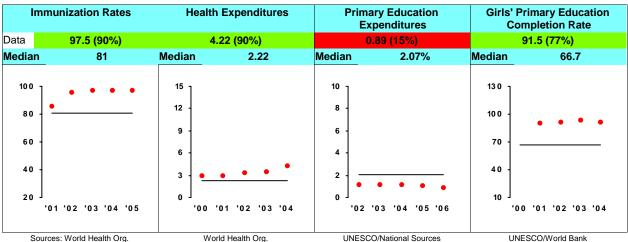
4,217,911

LIC

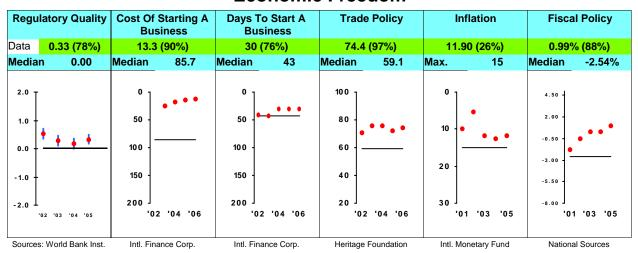
Ruling Justly



Investing In People

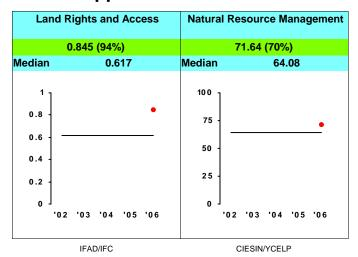


Economic Freedom



Population: 4,217,911 GNI/Cap: \$880 LIC

Supplemental Information



Mongolia FY07

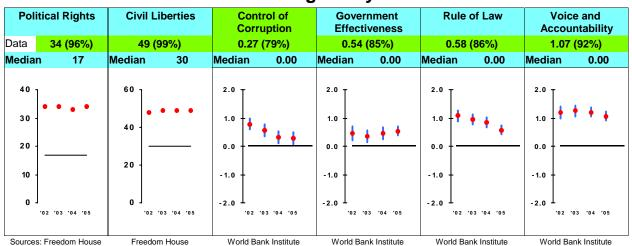
Population:

GNI/Cap: \$690

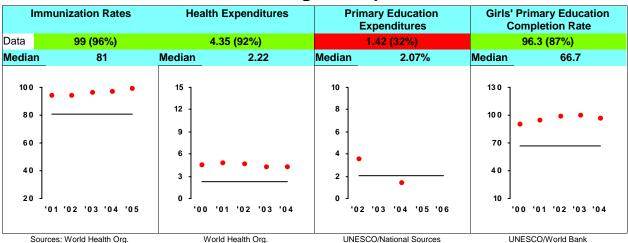
2,514,678

LIC

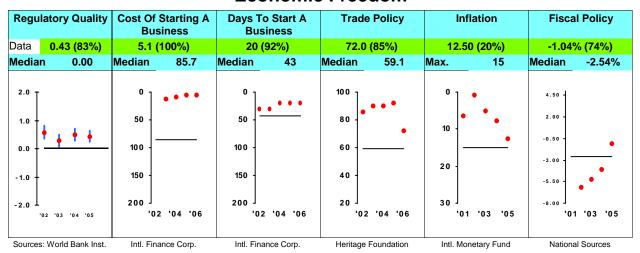
Ruling Justly



Investing In People

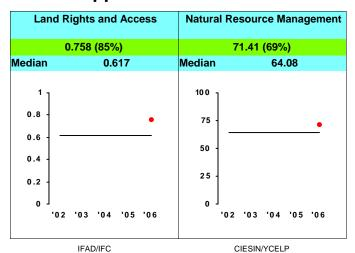


Economic Freedom



Population: 2,514,678 GNI/Cap: \$690 LIC

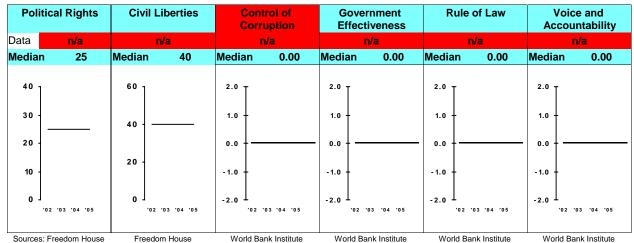
Supplemental Information



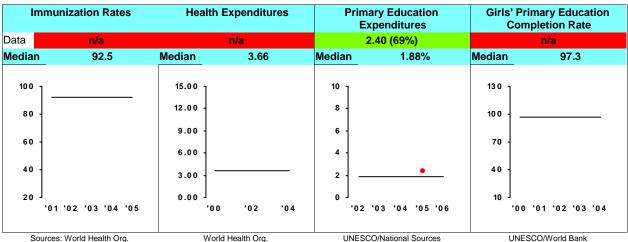
Population: GNI/Cap: \$3,330

LMIC

Ruling Justly



Investing In People



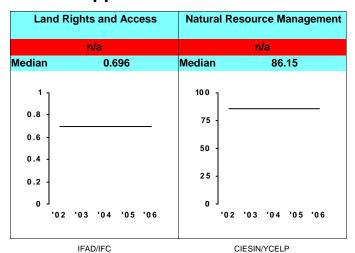
Economic Freedom

Regulatory Quality		Cost Of Starting A Business		Days To Start A Business		Trade Policy		Inflation		Fiscal Policy	
Data n/a		6.6 (94%)		24 (69%)		n/a		n/a		n/a	
Median	0.00	Median	19.8	Median	33	Median	62.1	Max.	15	Median	-1.37%
2.0		50 -	••	0 50]	••	100		0		4.50 - 2.00 -	
0.0 -		100 - 150 -		100 -		60		20		-0.50 - -3.00 -	
-2.0	3 '04 '05	200	'04 '06	200)	2 '04 '06	20 102	'04 '06	30 101	'03 '05	-8.00	1 '03 '05
Sources: Wor	rld Bank Inst	Intl. Finar	nce Corn	Intl Fins	ance Corp.	Heritage I	oundation	Intl Mone	etary Fund	Nationa	al Sources

Population: GNI/Cap: \$3,330

LMIC

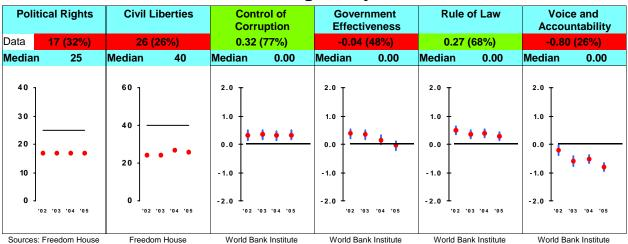
Supplemental Information



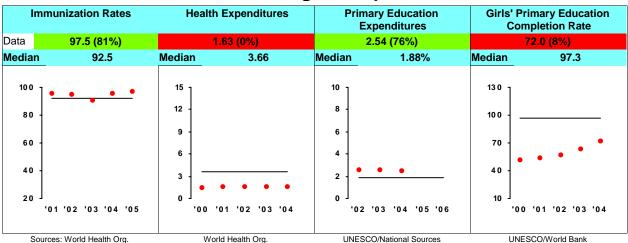
Morocco FY07

Population: 29,823,710 GNI/Cap: \$1,730 LMIC

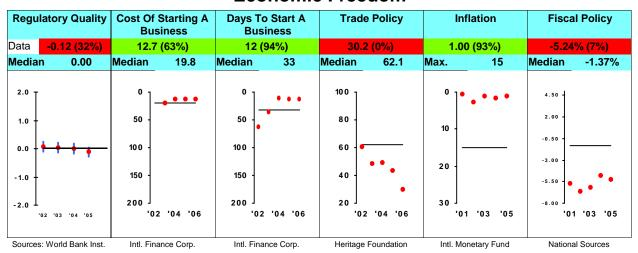
Ruling Justly



Investing In People

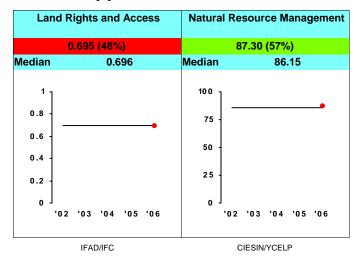


Economic Freedom



Population: 29,823,710 GNI/Cap: \$1,730 LMIC

Supplemental Information



Mozambique FY07

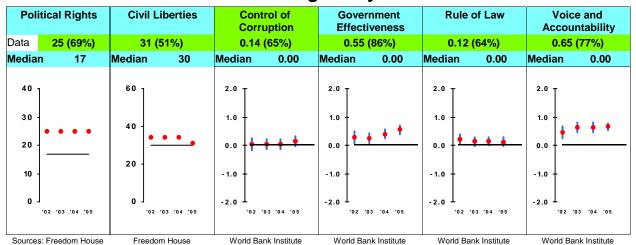
19,423,920

LIC

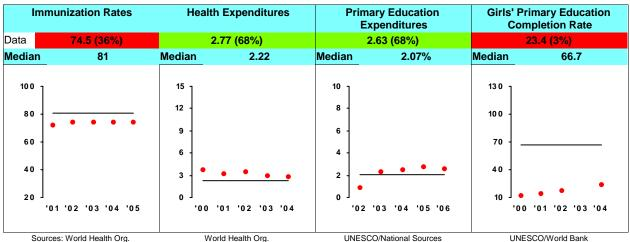
Population:

GNI/Cap: \$310

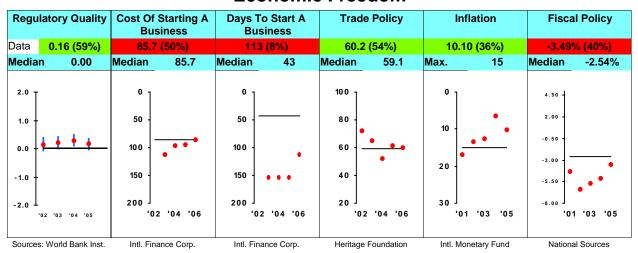
Ruling Justly



Investing In People



Economic Freedom



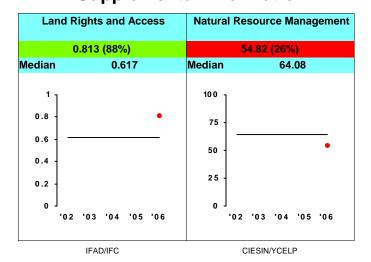
Population:

GNI/Cap: \$310

19,423,920

LIC

Supplemental Information



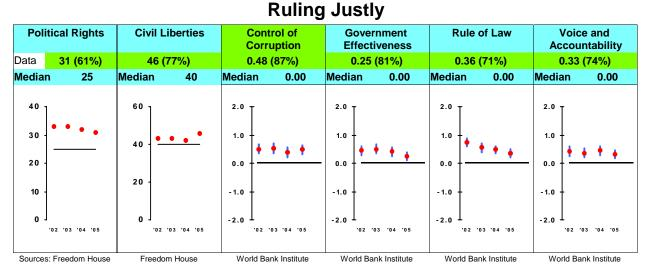
Namibia FY07

Population:

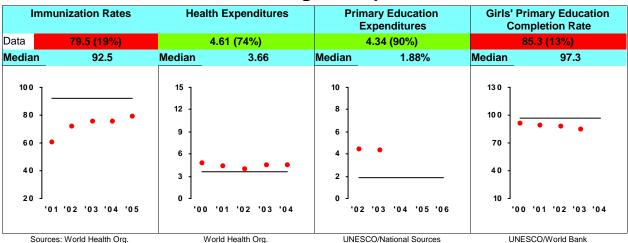
GNI/Cap: \$2,990

2,009,251

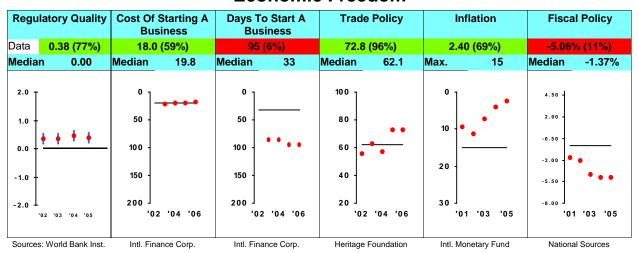
LMIC



Investing In People

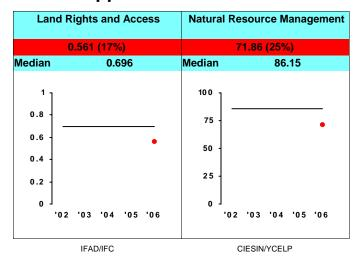


Economic Freedom



Population: 2,009,251 GNI/Cap: \$2,990 LMIC

Supplemental Information



Nepal FY07

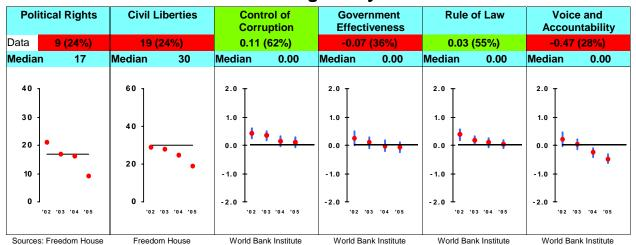
Population:

GNI/Cap: \$270

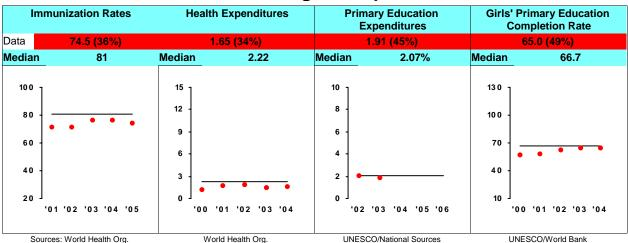
26,591,180

LIC

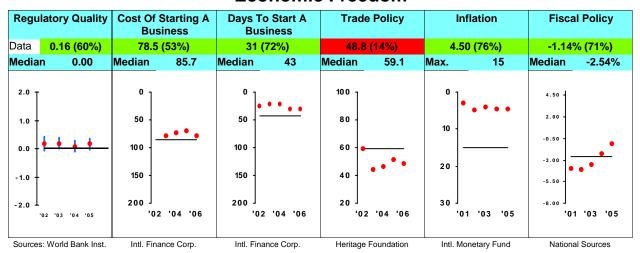
Ruling Justly



Investing In People



Economic Freedom



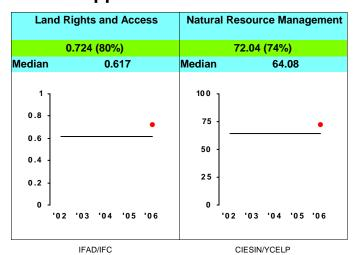
Population:

GNI/Cap: \$270

26,591,180

LIC

Supplemental Information



Nicaragua FY07

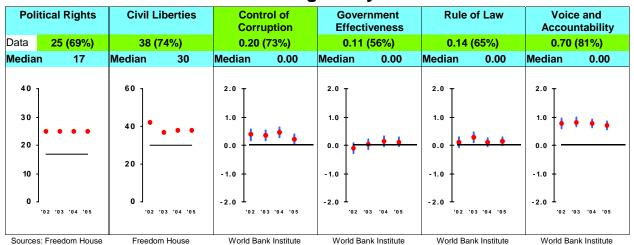
Population:

GNI/Cap: \$910

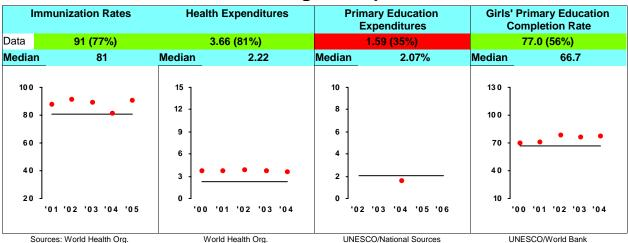
5,376,140

LIC

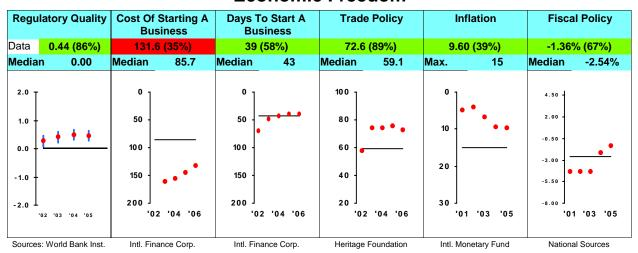
Ruling Justly



Investing In People



Economic Freedom



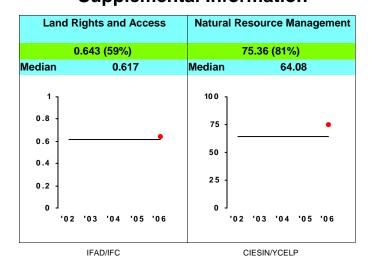
Supplemental Information

Population:

GNI/Cap: \$910

5,376,140

LIC



Niger FY07

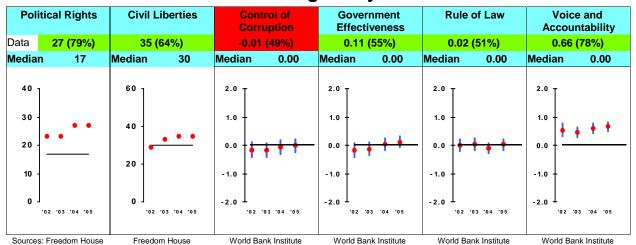
Population:

GNI/Cap: \$240

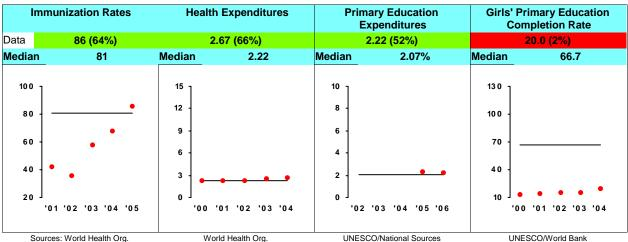
13,498,800

LIC

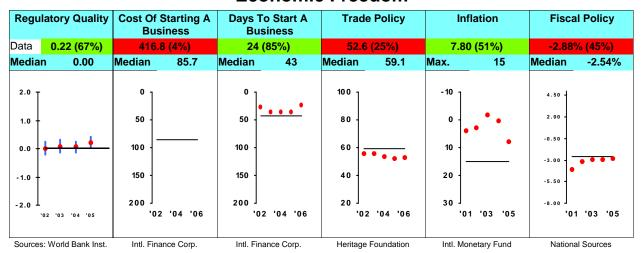
Ruling Justly



Investing In People

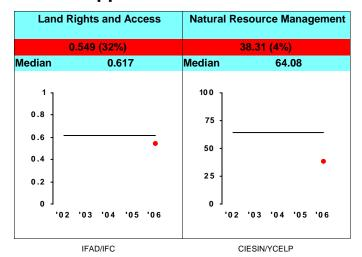


Economic Freedom



Population: 13,498,800 GNI/Cap: \$240 LIC

Supplemental Information



Nigeria FY07

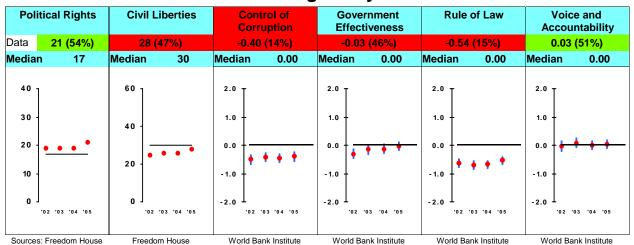
Population:

GNI/Cap: \$560

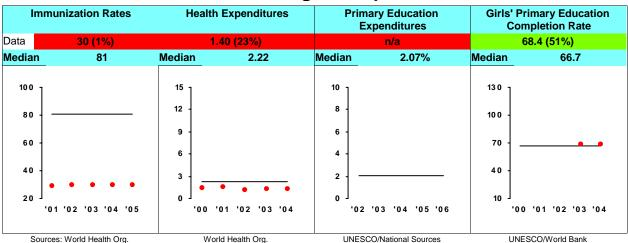
128,708,900

LIC

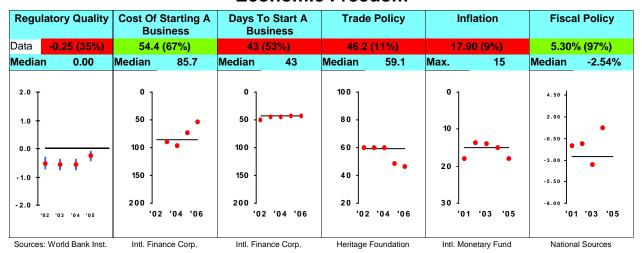
Ruling Justly



Investing In People



Economic Freedom

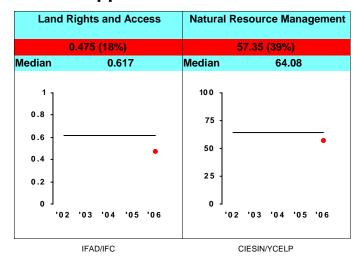


Population: 128,708,900

LIC

GNI/Cap: \$560

Supplemental Information



Pakistan FY07

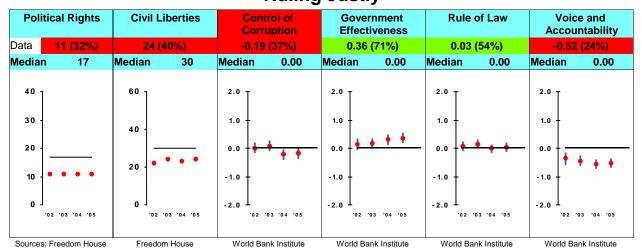
Population:

GNI/Cap: \$690

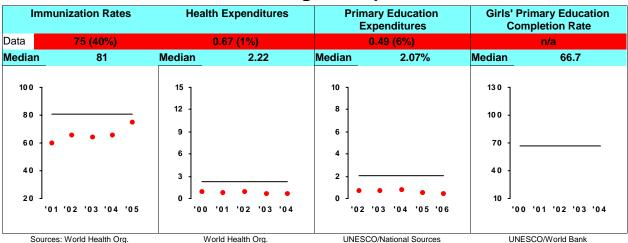
152,061,300

LIC

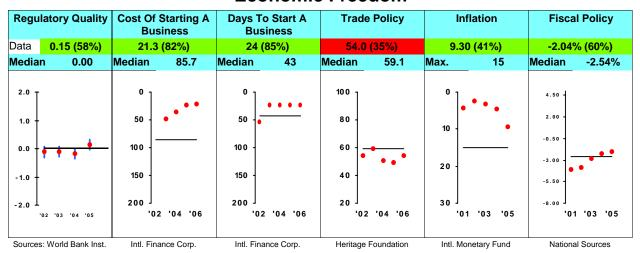
Ruling Justly



Investing In People



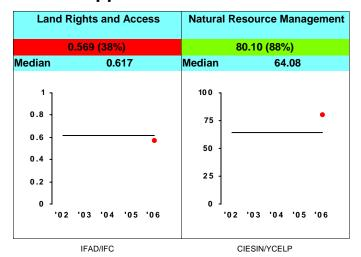
Economic Freedom



Pakistan FY07

Population: 152,061,300 GNI/Cap: \$690 LIC

Supplemental Information



Papua New Guinea FY07

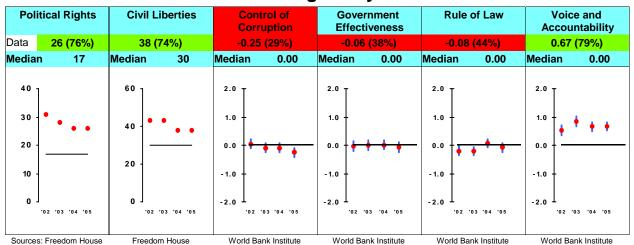
Population:

GNI/Cap: \$660

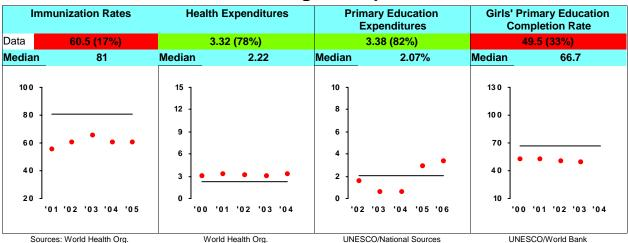
5,771,947

LIC

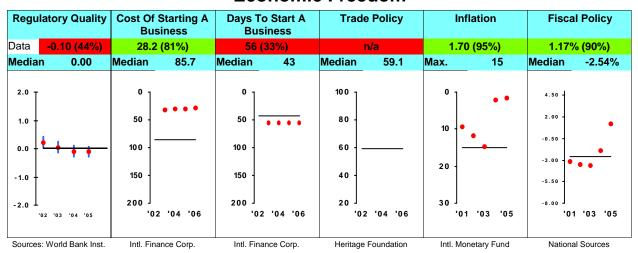
Ruling Justly



Investing In People



Economic Freedom



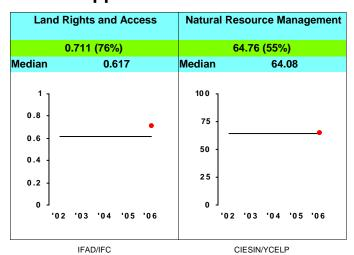
Population:

GNI/Cap: \$660

5,771,947

LIC

Supplemental Information



Paraguay FY07

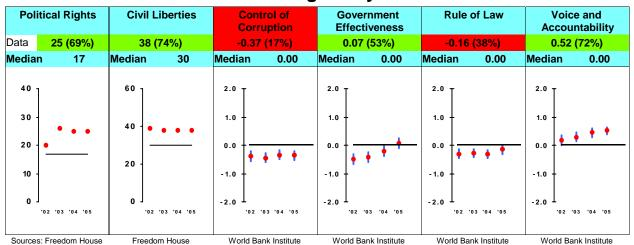
Population:

GNI/Cap: \$1,280

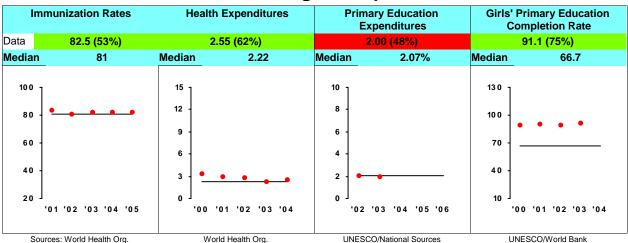
6,017,196

LIC

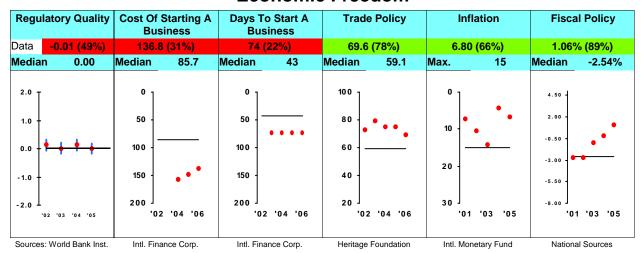
Ruling Justly



Investing In People

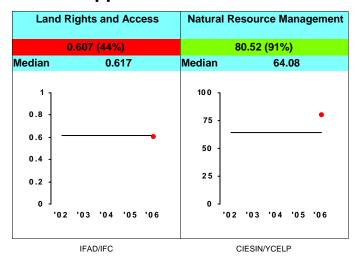


Economic Freedom



Population: 6,017,196 GNI/Cap: \$1,280 LIC

Supplemental Information



Peru FY07

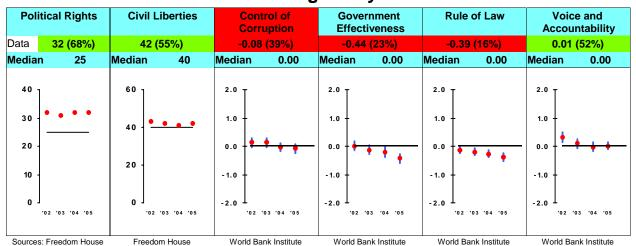
Population:

GNI/Cap: \$2,610

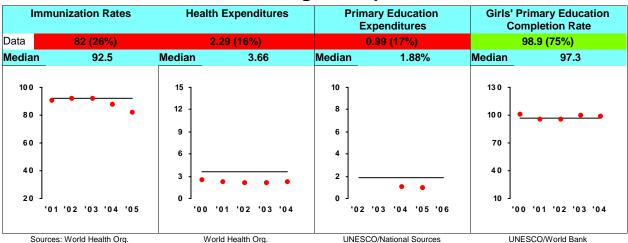
27,562,390

LMIC

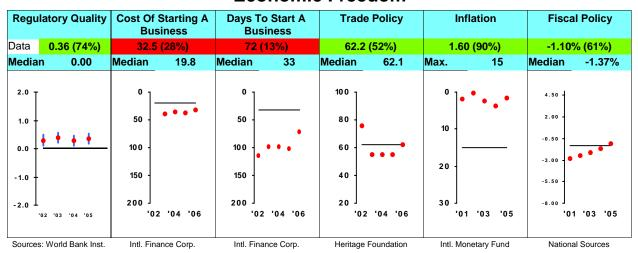
Ruling Justly



Investing In People

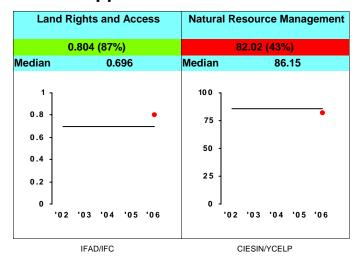


Economic Freedom



Population: 27,562,390 GNI/Cap: \$2,610 LMIC

Supplemental Information



Philippines FY07

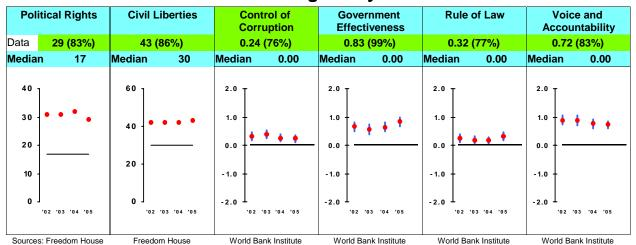
81,617,020

LIC

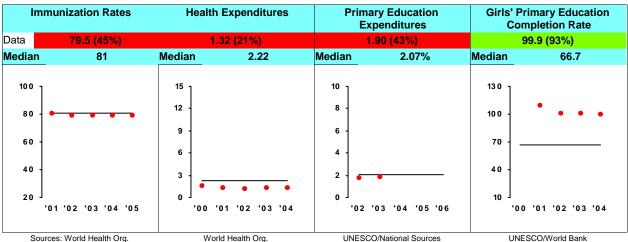
Population:

GNI/Cap: \$1,300

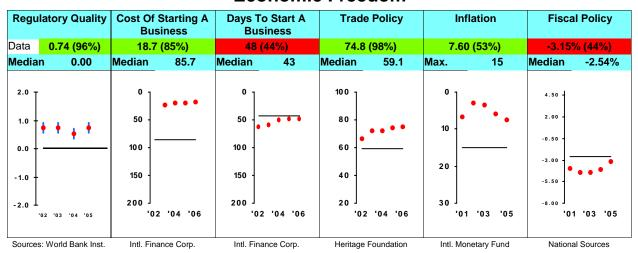
Ruling Justly



Investing In People



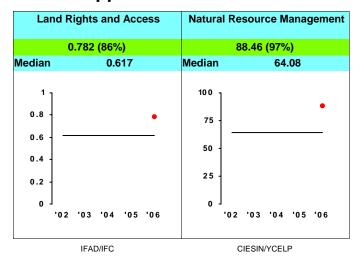
Economic Freedom



Philippines FY07

Population: 81,617,020 GNI/Cap: \$1,300 LIC

Supplemental Information



Rwanda FY07

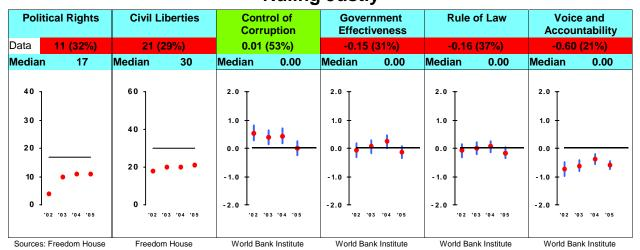
Population:

GNI/Cap: \$230

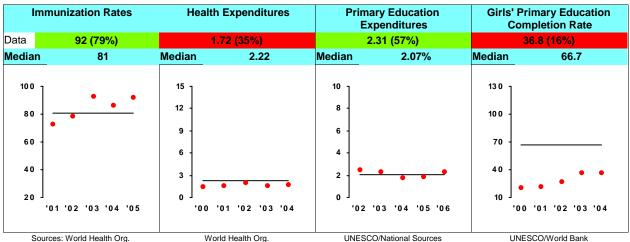
8,882,365

LIC

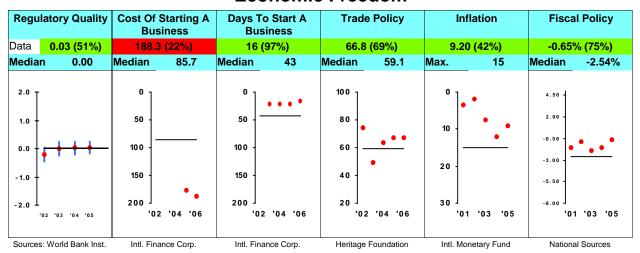
Ruling Justly



Investing In People

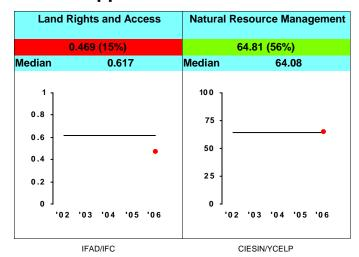


Economic Freedom



Population: 8,882,365 GNI/Cap: \$230 LIC

Supplemental Information



Samoa FY07

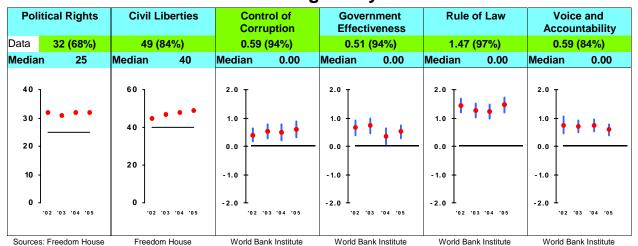
Population:

GNI/Cap: \$2,090

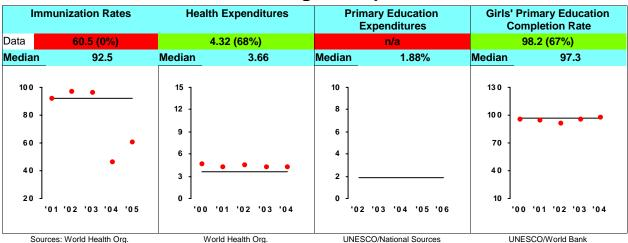
183,746

LMIC

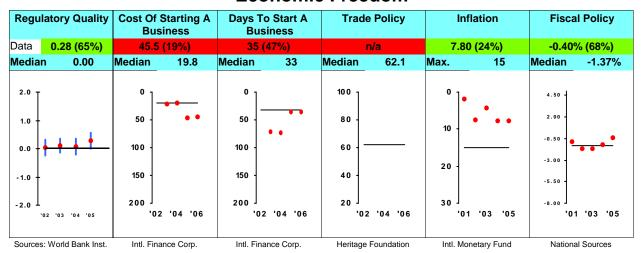
Ruling Justly



Investing In People

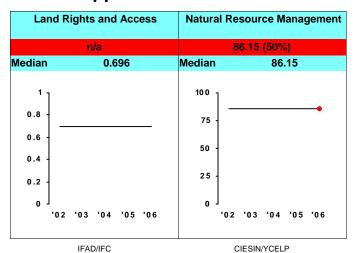


Economic Freedom



Population: 183,746 GNI/Cap: \$2,090 LMIC

Supplemental Information

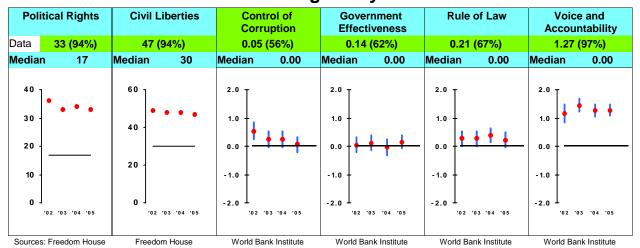


Sao Tome and Principe FY07

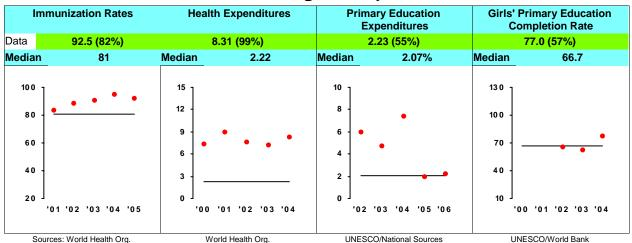
Population: 152,964 GNI/Cap: \$390

LIC

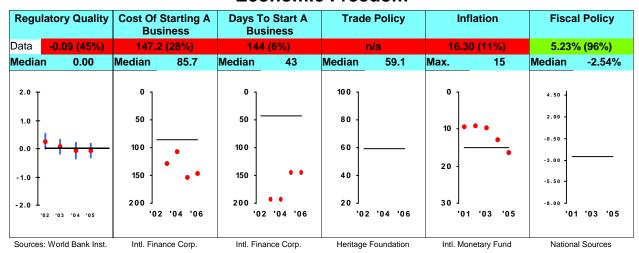
Ruling Justly



Investing In People



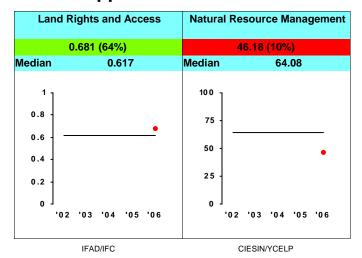
Economic Freedom



Population: GNI/Cap: \$390

152,964 LIC

Supplemental Information



Senegal FY07

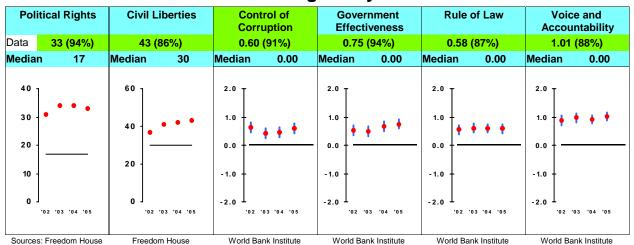
Population:

GNI/Cap: \$710

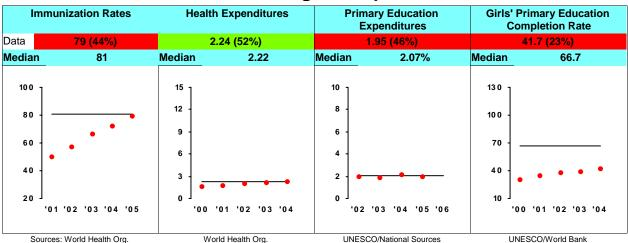
11,385,910

LIC

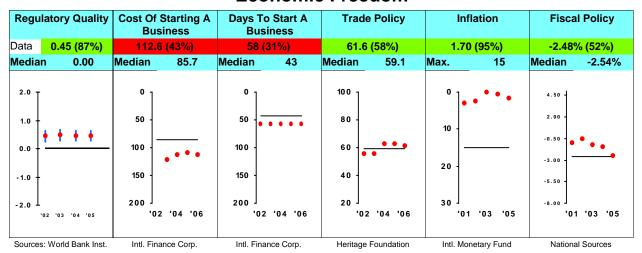
Ruling Justly



Investing In People

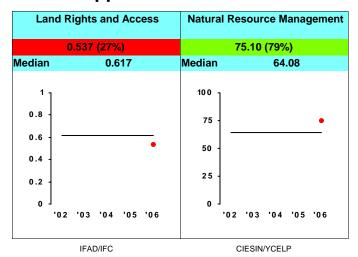


Economic Freedom



Population: 11,385,910 GNI/Cap: \$710 LIC

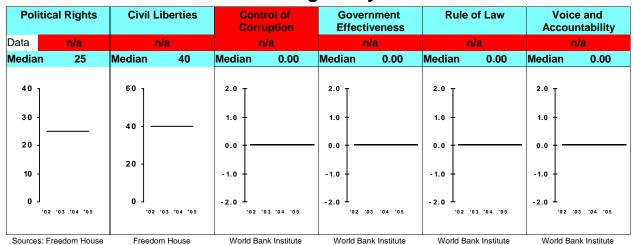
Supplemental Information



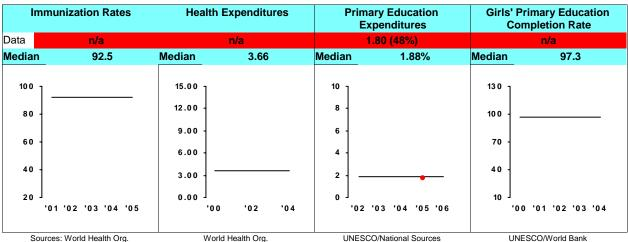
Population: GNI/Cap: \$3,197

LMIC

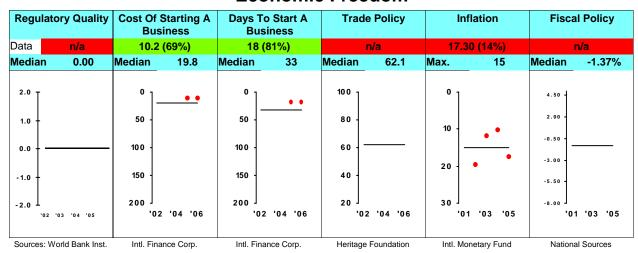
Ruling Justly



Investing In People



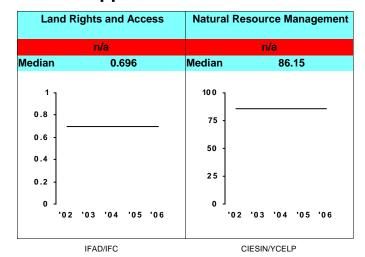
Economic Freedom



Population: GNI/Cap: \$3,197

LMIC

Supplemental Information



Sierra Leone FY07

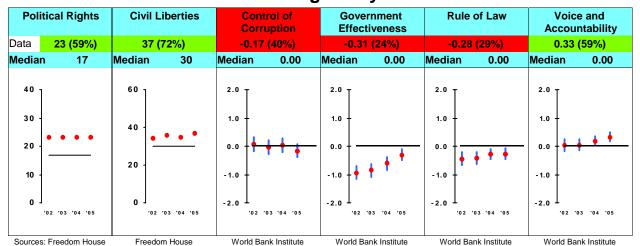
Population:

GNI/Cap: \$220

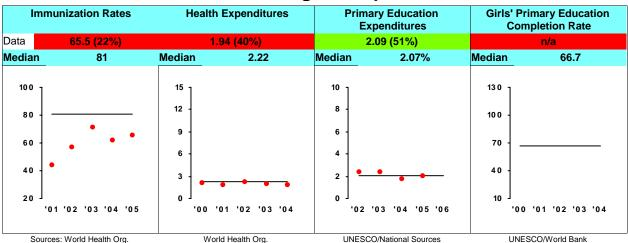
5,336,449

LIC

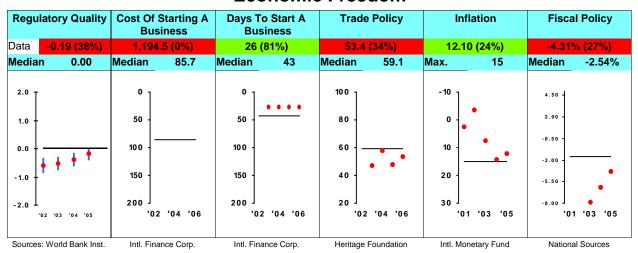
Ruling Justly



Investing In People



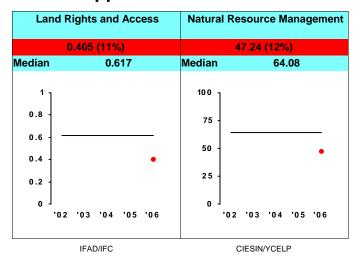
Economic Freedom



Sierra Leone FY07

Population: 5,336,449 GNI/Cap: \$220 LIC

Supplemental Information



Solomon Islands FY07

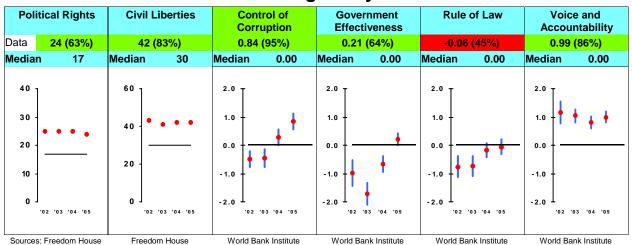
Population:

GNI/Cap: \$590

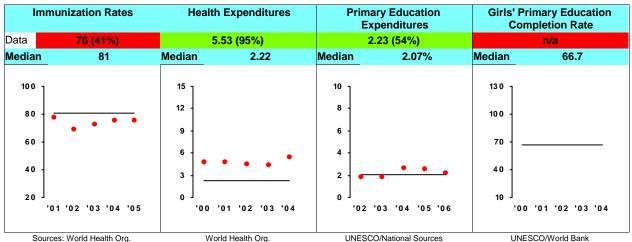
465,793

LIC

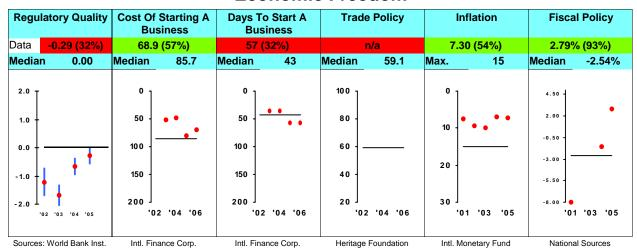
Ruling Justly



Investing In People



Economic Freedom

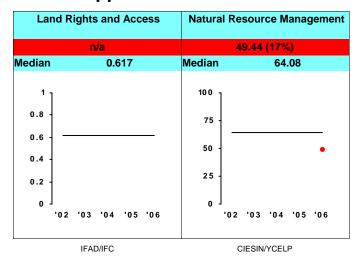


GNI/Cap: \$590

Population:

465,793 LIC

Supplemental Information



Somalia FY07

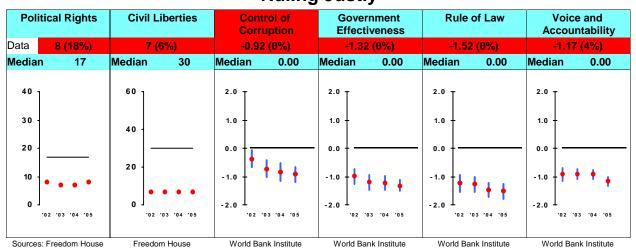
Population:

GNI/Cap:

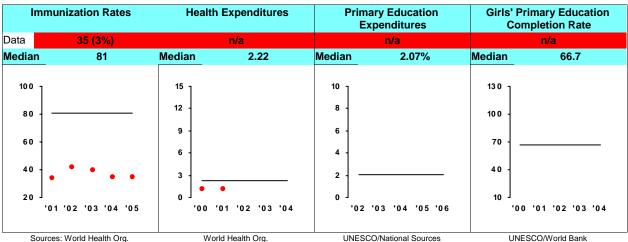
7,964,414

LIC

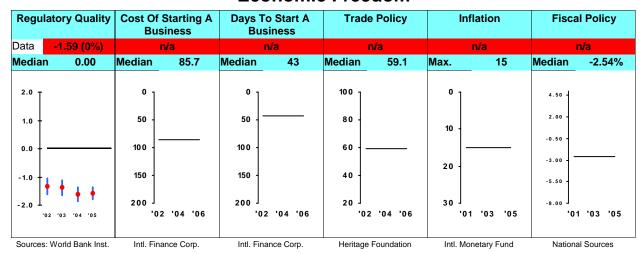
Ruling Justly



Investing In People

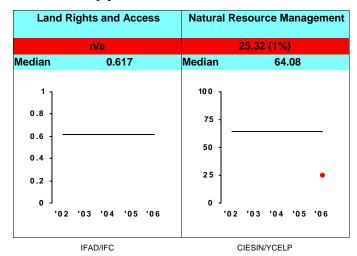


Economic Freedom



Population: 7,964,414 GNI/Cap: LIC

Supplemental Information



Sri Lanka FY07

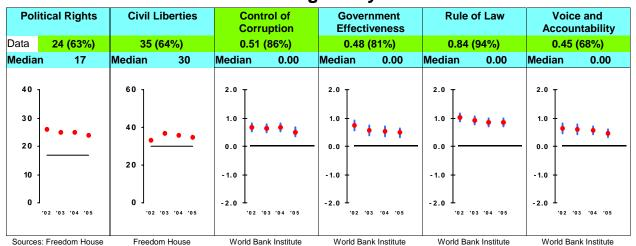
Population:

GNI/Cap: \$1,160

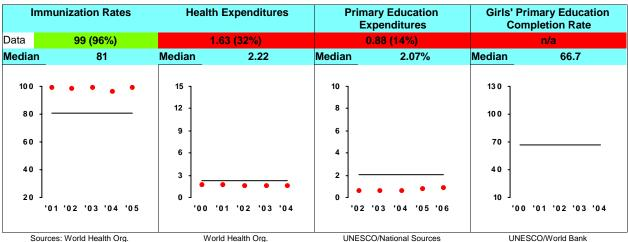
19,419,190

LIC

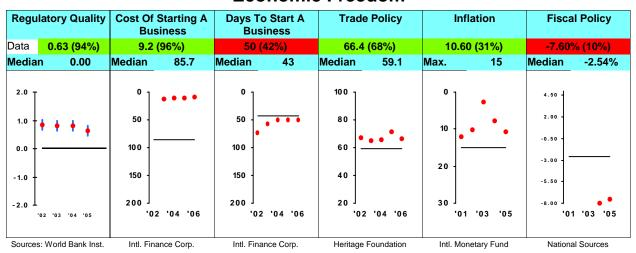
Ruling Justly



Investing In People

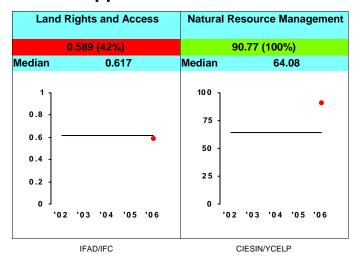


Economic Freedom



Population: 19,419,190 GNI/Cap: \$1,160 LIC

Supplemental Information



Sudan FY07

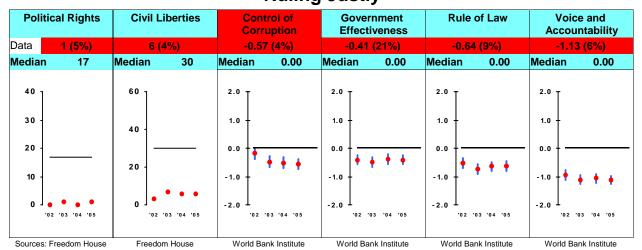
Population:

GNI/Cap: \$640

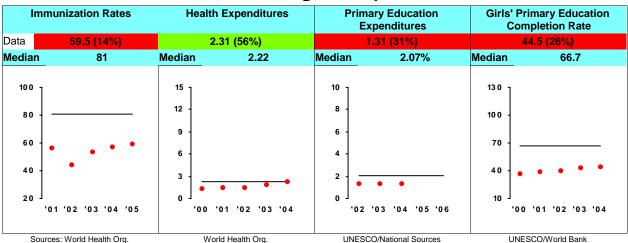
35,522,990

LIC

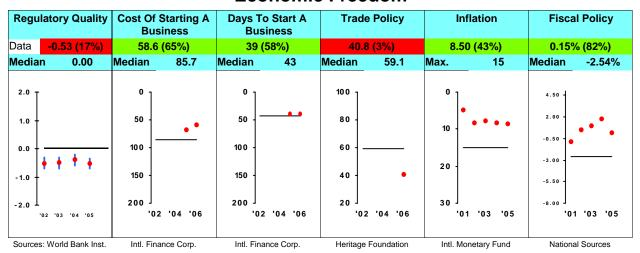
Ruling Justly



Investing In People

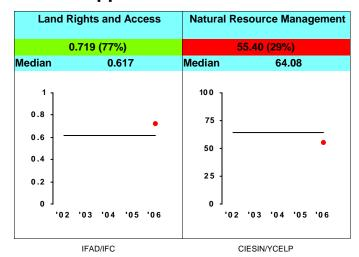


Economic Freedom



Population: 35,522,990 GNI/Cap: \$640 LIC

Supplemental Information



Suriname FY07

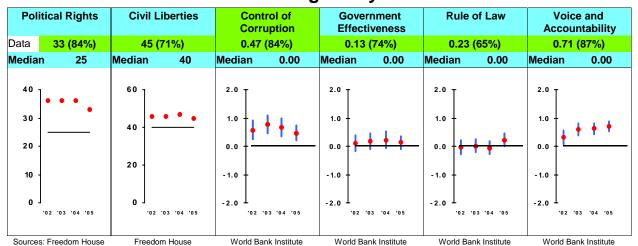
Population:

GNI/Cap: \$2,540

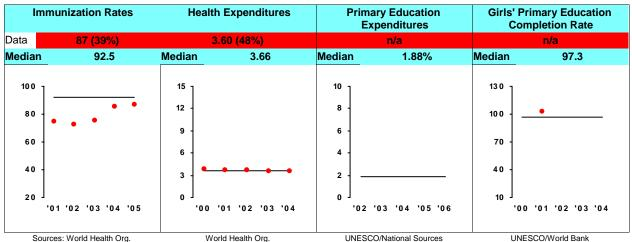
446,460

LMIC

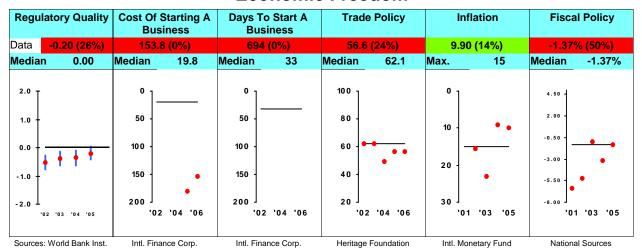
Ruling Justly



Investing In People

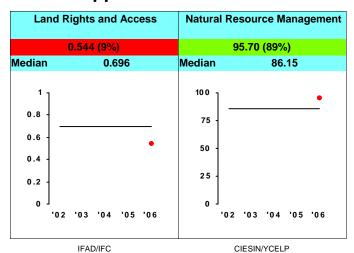


Economic Freedom



Population: 446,460 GNI/Cap: \$2,540 LMIC

Supplemental Information



Swaziland FY07

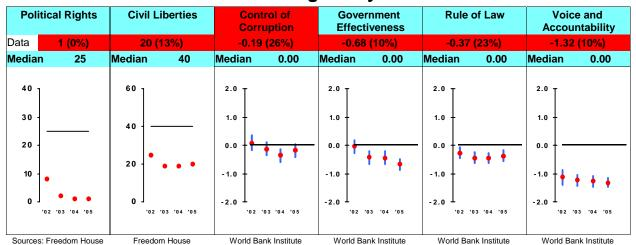
Population:

GNI/Cap: \$2,280

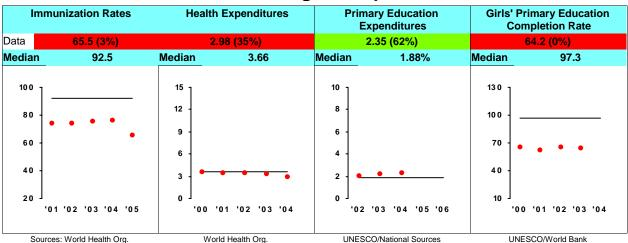
1,119,841

LMIC

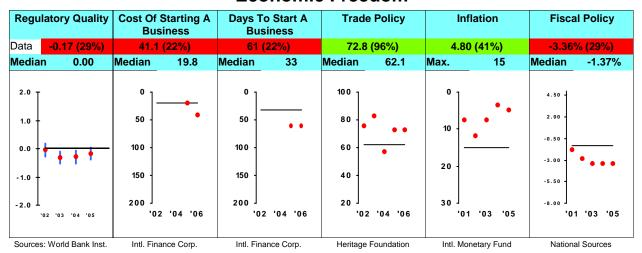
Ruling Justly



Investing In People



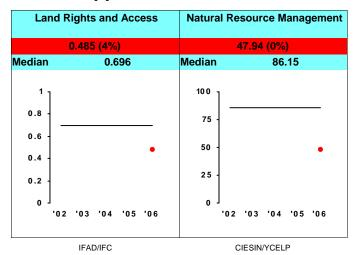
Economic Freedom



Swaziland FY07

Population: 1,119,841 GNI/Cap: \$2,280 LMIC

Supplemental Information



Syrian Arab Republic FY07

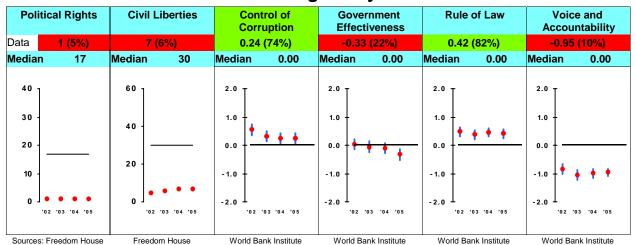
Population:

GNI/Cap: \$1,380

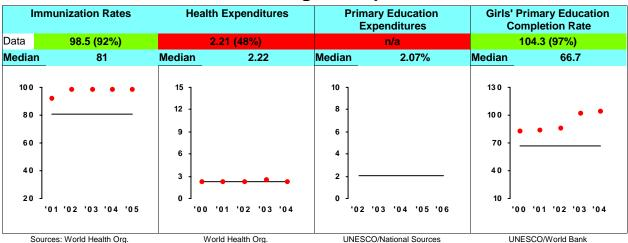
18,582,150

LIC

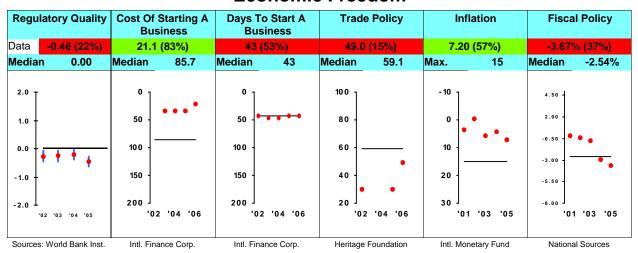
Ruling Justly



Investing In People



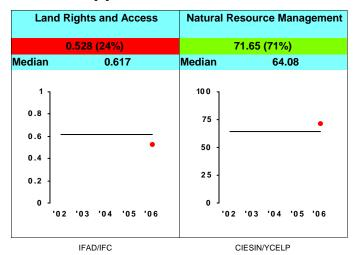
Economic Freedom



Syrian Arab Republic FY07

Population: 18,582,150 GNI/Cap: \$1,380 LIC

Supplemental Information



Tajikistan FY07

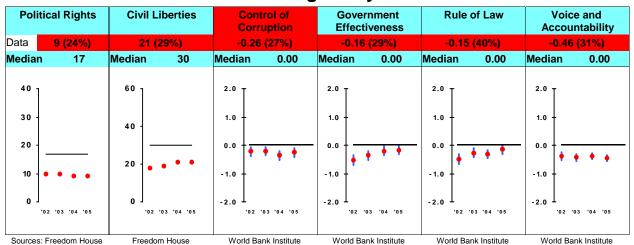
Population:

GNI/Cap: \$330

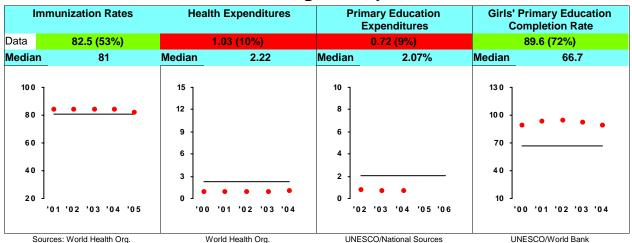
6,430,265

LIC

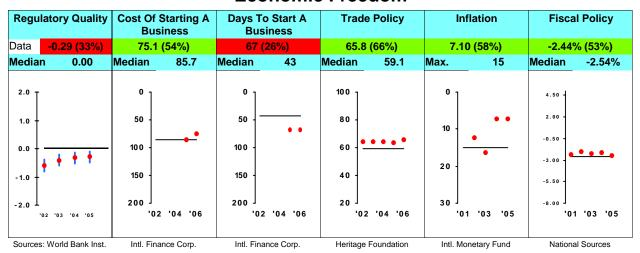
Ruling Justly



Investing In People

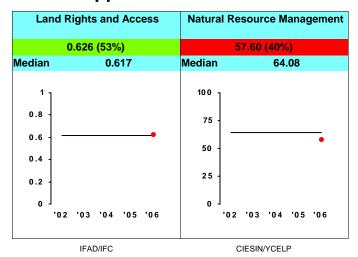


Economic Freedom



Population: 6,430,265 GNI/Cap: \$330 LIC

Supplemental Information



Tanzania FY07

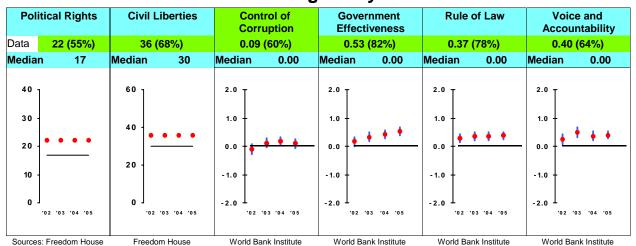
Population:

GNI/Cap: \$340

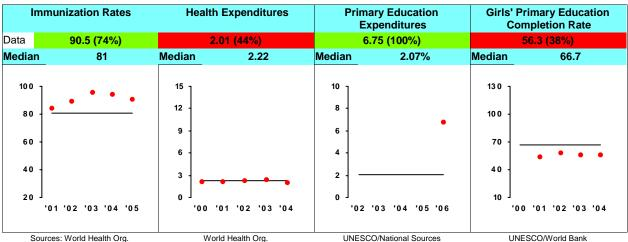
37,626,920

LIC

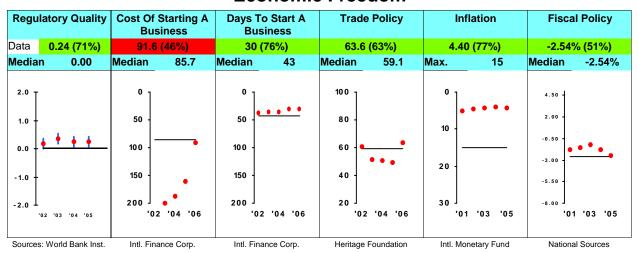
Ruling Justly



Investing In People

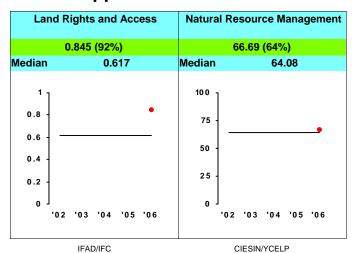


Economic Freedom



Population: 37,626,920 GNI/Cap: \$340 LIC

Supplemental Information



Thailand FY07

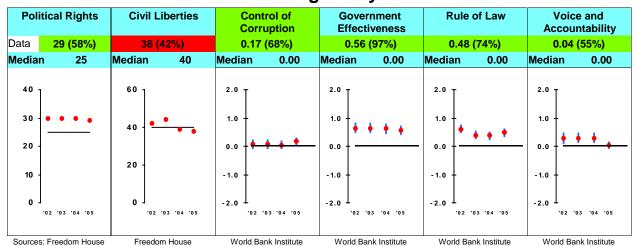
Population:

GNI/Cap: \$2,750

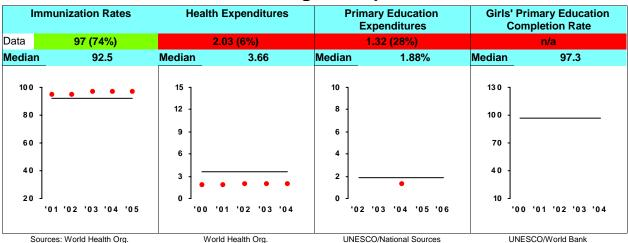
63,693,660

LMIC

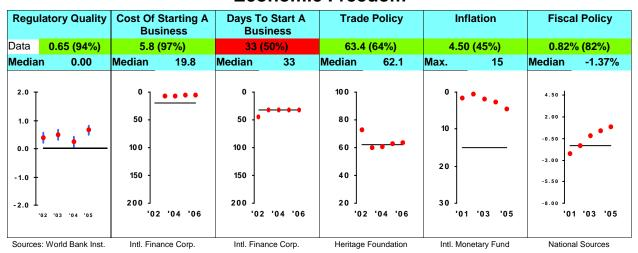
Ruling Justly



Investing In People



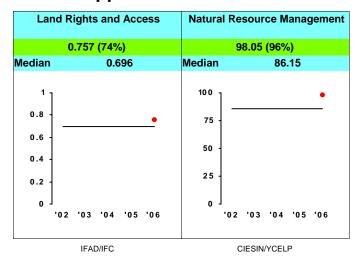
Economic Freedom



Thailand FY07

Population: 63,693,660 GNI/Cap: \$2,750 LMIC

Supplemental Information



Togo FY07

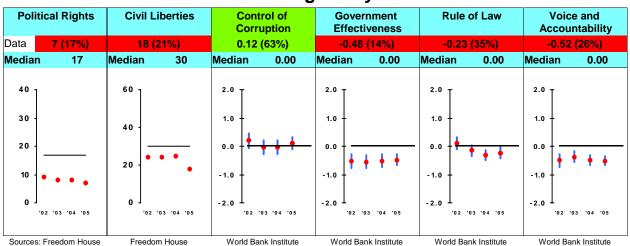
Population:

GNI/Cap: \$350

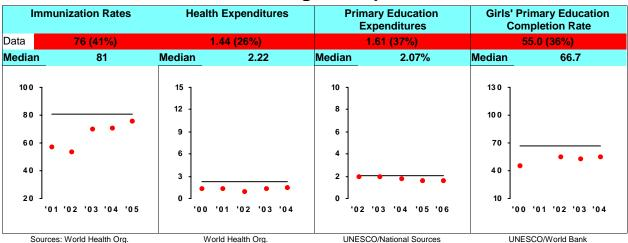
5,988,380

LIC

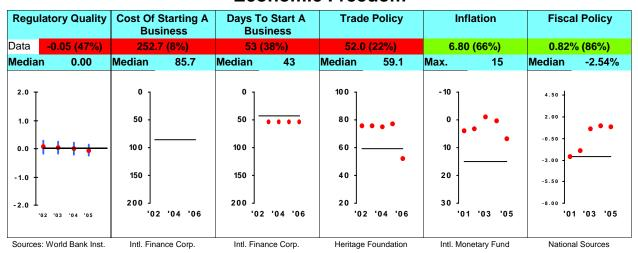
Ruling Justly



Investing In People

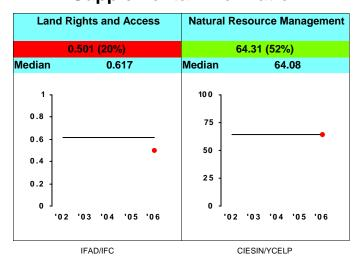


Economic Freedom



Population: 5,988,380 GNI/Cap: \$350 LIC

Supplemental Information



Tonga FY07

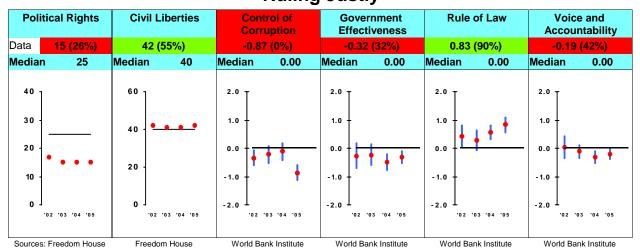
Population:

GNI/Cap: \$2,190

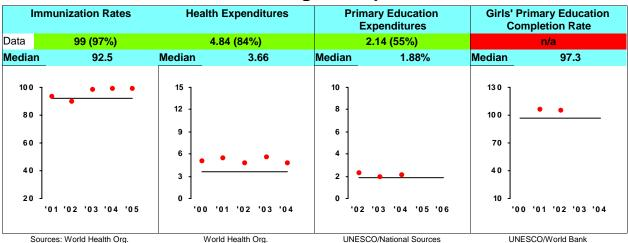
101,982

LMIC

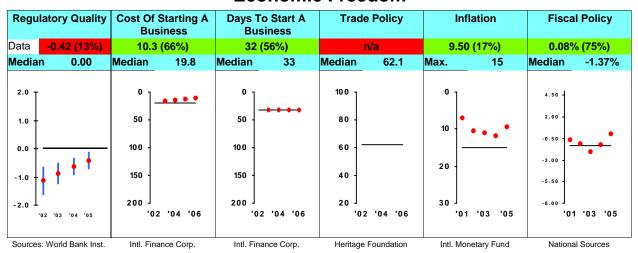
Ruling Justly



Investing In People

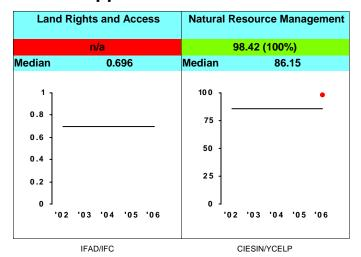


Economic Freedom



Population: 101,982 GNI/Cap: \$2,190 LMIC

Supplemental Information



Tunisia FY07

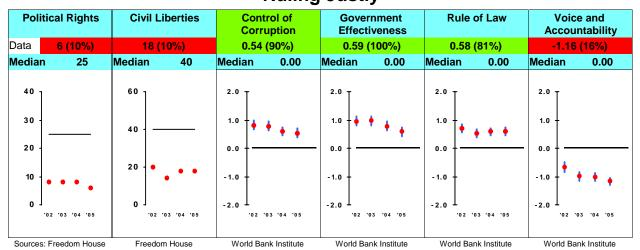
Population:

GNI/Cap: \$2,890

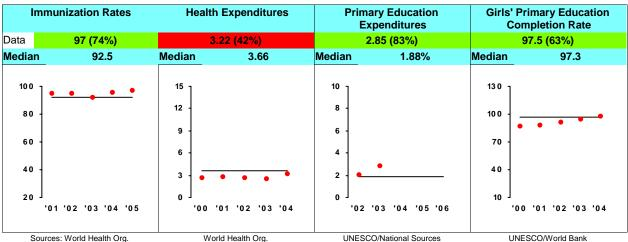
9,932,400

LMIC

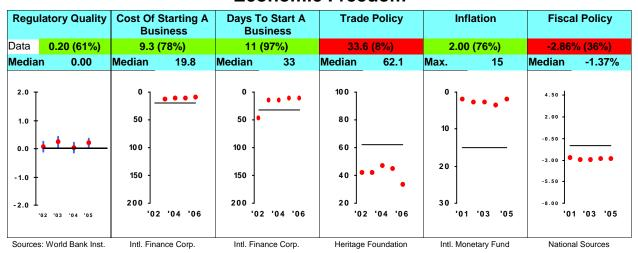
Ruling Justly



Investing In People

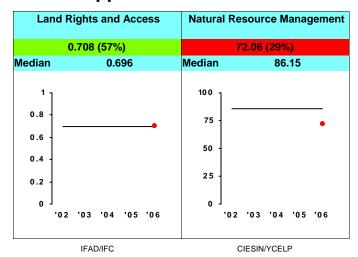


Economic Freedom



Population: 9,932,400 GNI/Cap: \$2,890 LMIC

Supplemental Information



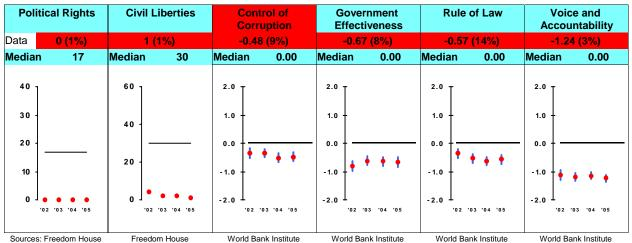
Turkmenistan FY07

GNI/Cap:

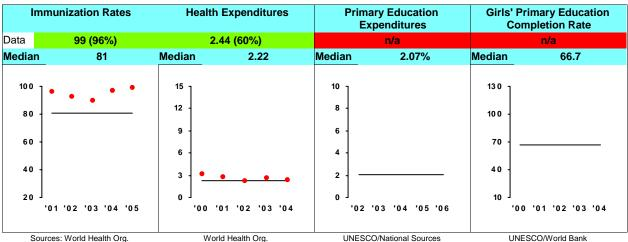
Population:

4,766,009 LIC

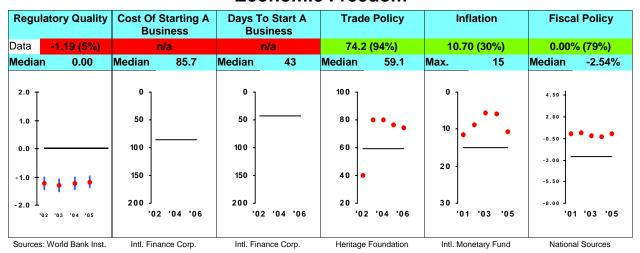
Ruling Justly



Investing In People



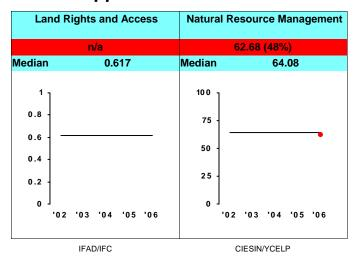
Economic Freedom



Population: 4

4,766,009 LIC

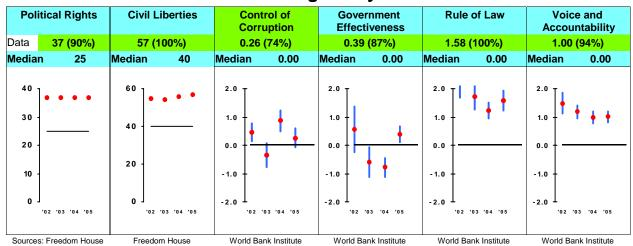
Supplemental Information



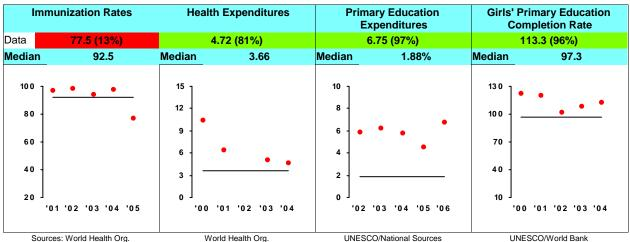
Population: GNI/Cap: \$2,478

LMIC

Ruling Justly



Investing In People



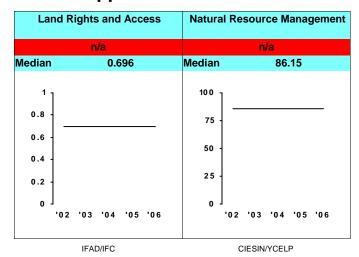
Economic Freedom

Regulatory Quality		Cost Of Starting A Business		Days To Start A Business		Trade Policy		Inflation		Fiscal Policy	
Data	-0.10 (35%)	n/a		n/a		n/a		n/a		n/a	
/ledia	n 0.00	Median	19.8	Median	33	Median	62.1	Max.	15	Median	-1.37%
2.0		° 1_		°]		100		0]		4.50	
1.0	0 +	50 -		50 -		80 -		10 -		2.00 -	
0.0	 	100 -		100 -		60		20 -		-3.00 -	
-1.0		150 -		150 -		40 -				-5.50 -	
-2.0 I	02 '03 '04 '05	200 []] '02	'04 '06	200 J '02	'04 '06	20 J	'04 '06	30 J '01	'03 '05	-8.00 J	1 '03 '05
Sources	: World Bank Inst.	Intl. Fina	nce Corp	Intl Fina	nce Corp.	Heritage	Foundation	Intl Mor	netary Fund	Nationa	al Sources

Population: GNI/Cap: \$2,478

LMIC

Supplemental Information



Uganda FY07

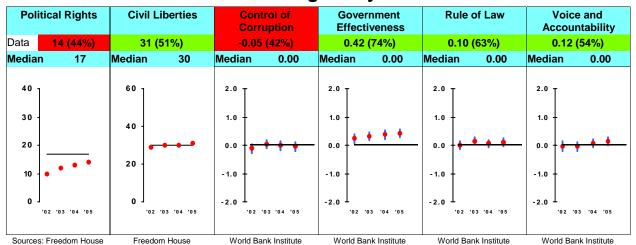
27,820,560

LIC

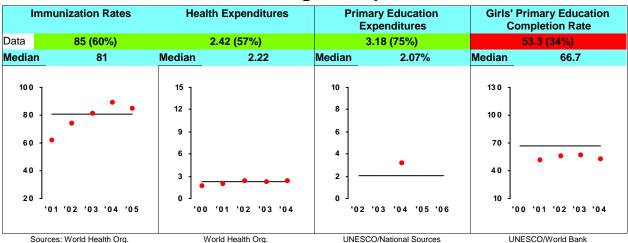
Population:

GNI/Cap: \$280

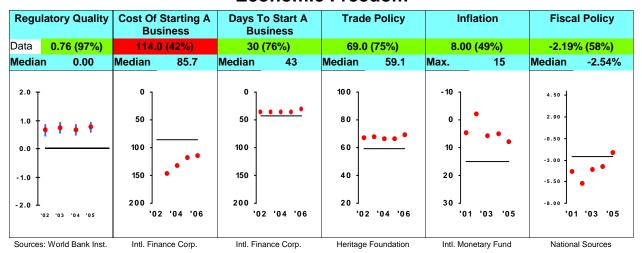
Ruling Justly



Investing In People

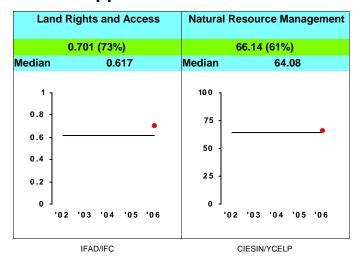


Economic Freedom



Population: 27,820,560 GNI/Cap: \$280 LIC

Supplemental Information



Ukraine FY07

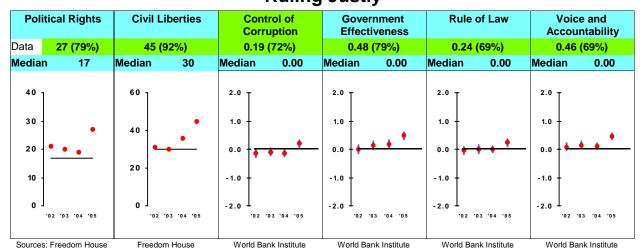
47,451,290

LIC

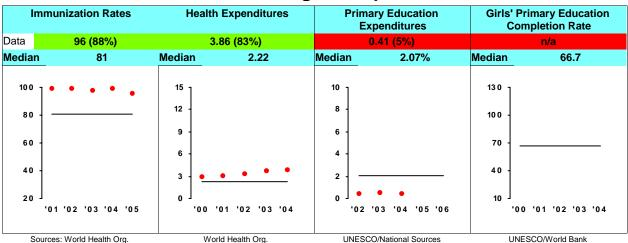
Population:

GNI/Cap: \$1,520

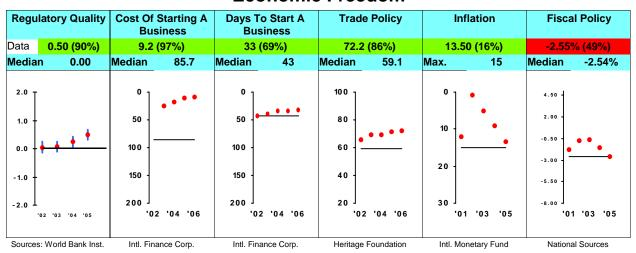
Ruling Justly



Investing In People

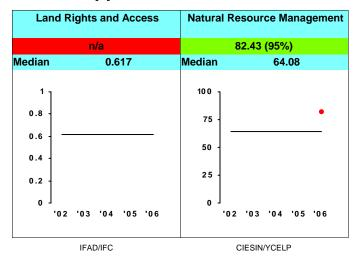


Economic Freedom



Population: 47,451,290 GNI/Cap: \$1,520 LIC

Supplemental Information



Uzbekistan FY07

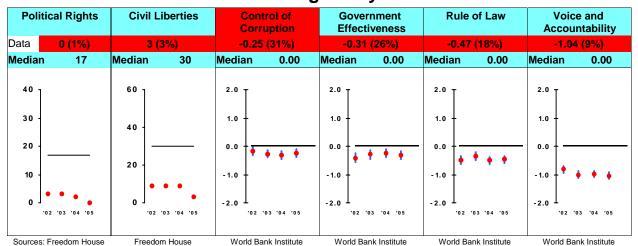
Population:

GNI/Cap: \$510

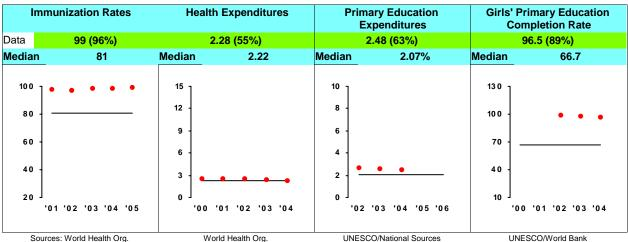
26,209,060

LIC

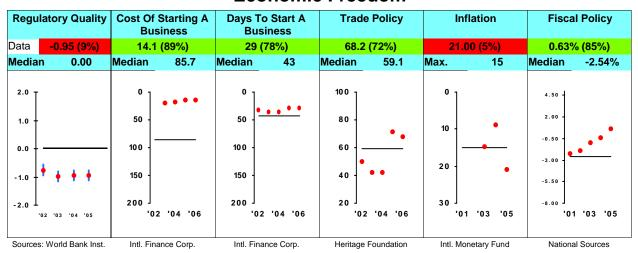
Ruling Justly



Investing In People



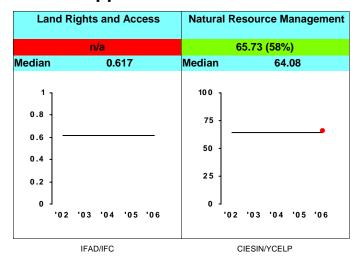
Economic Freedom



Uzbekistan FY07

Population: 26,209,060 GNI/Cap: \$510 LIC

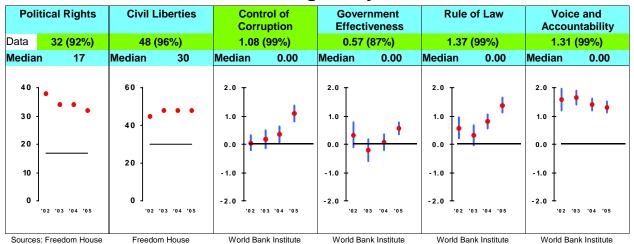
Supplemental Information



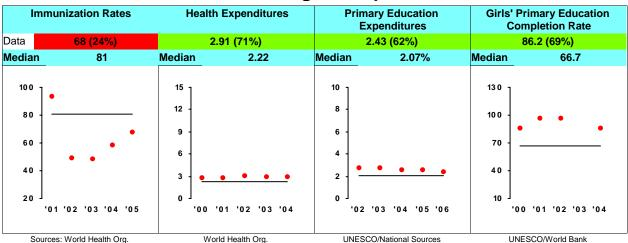
Vanuatu FY07

Population: 207,331 GNI/Cap: \$1,600 LIC

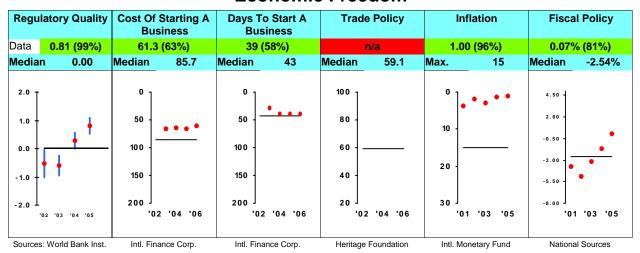
Ruling Justly



Investing In People

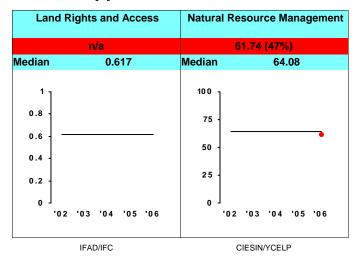


Economic Freedom



Population: 207,331 GNI/Cap: \$1,600 LIC

Supplemental Information



Vietnam FY07

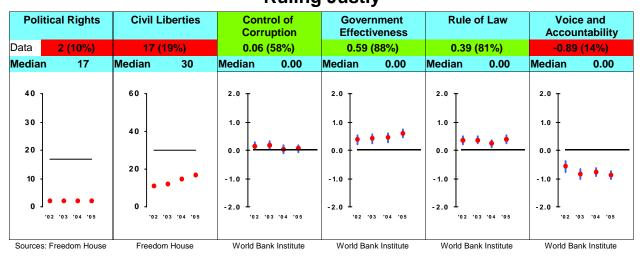
Population:

GNI/Cap: \$620

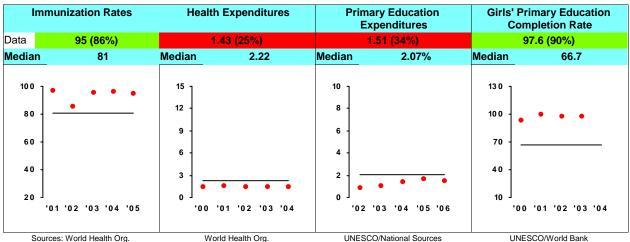
82,162,090

LIC

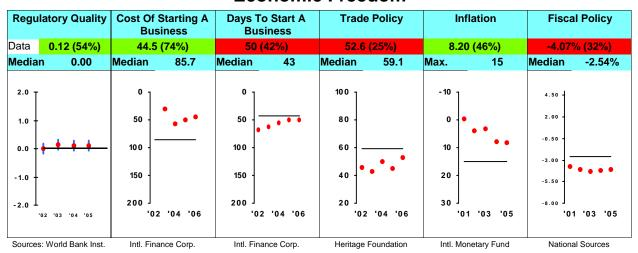
Ruling Justly



Investing In People

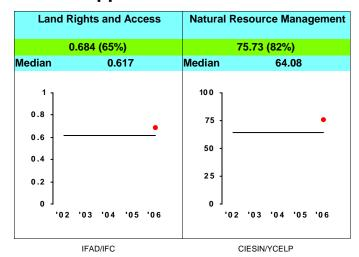


Economic Freedom



Population: 82,162,090 GNI/Cap: \$620 LIC

Supplemental Information



Yemen, Rep. FY07

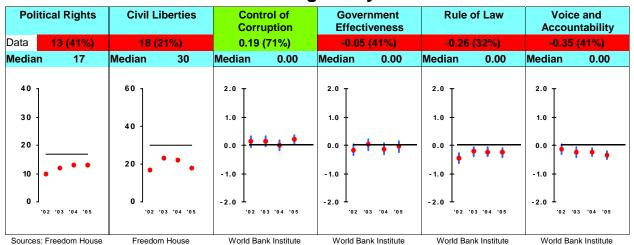
Population:

GNI/Cap: \$600

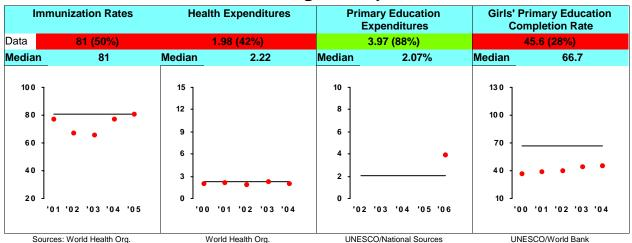
20,329,350

LIC

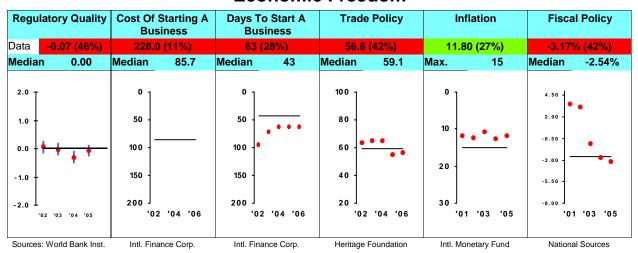
Ruling Justly



Investing In People



Economic Freedom



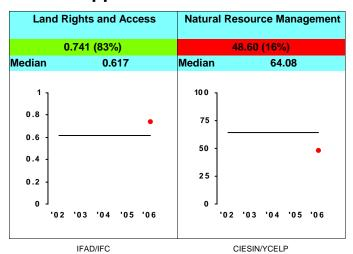
Population:

GNI/Cap: \$600

20,329,350

LIC

Supplemental Information



Zambia FY07

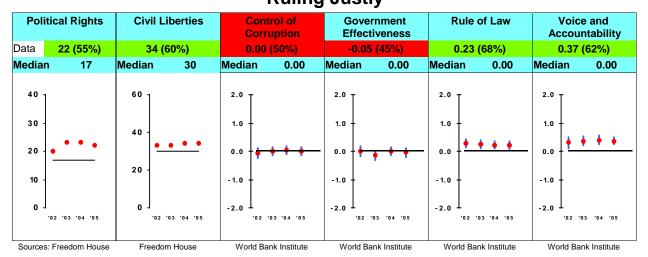
Population:

GNI/Cap: \$490

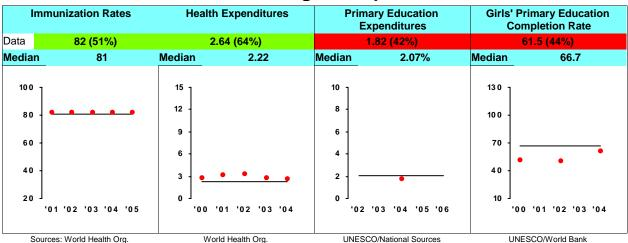
11,478,890

LIC

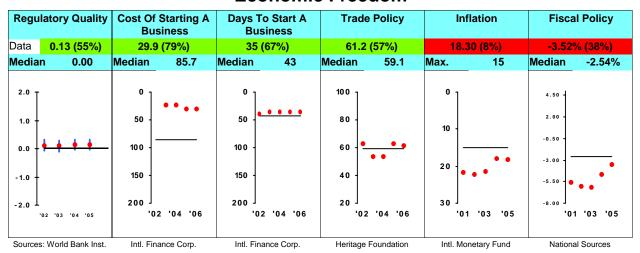
Ruling Justly



Investing In People

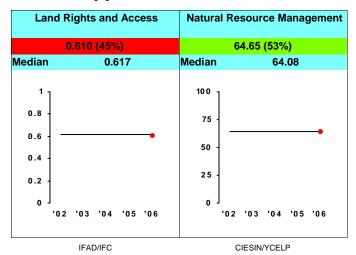


Economic Freedom



Population: 11,478,890 GNI/Cap: \$490 LIC

Supplemental Information



Zimbabwe FY07

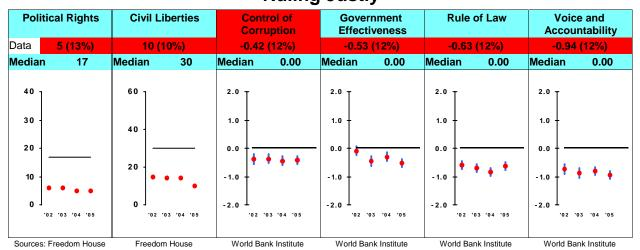
12,936,300

LIC

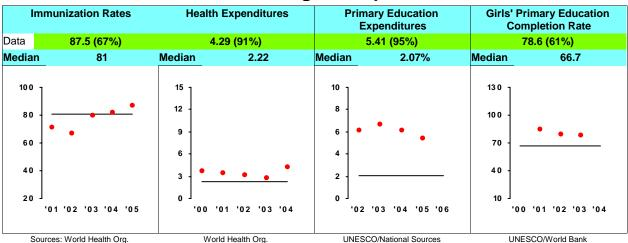
Population:

GNI/Cap: \$340

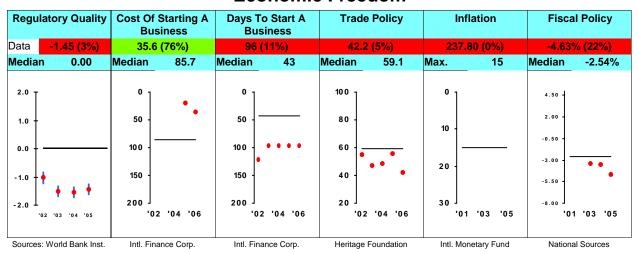
Ruling Justly



Investing In People



Economic Freedom



Population: 12,936,300 GNI/Cap: \$340 LIC

Supplemental Information

