MEDICATION GUIDE

Interferon beta-1a

(Including appendix with instructions for using AVONEX[®] Prefilled Syringe or the AVONEX[®] vials)

Please read this guide carefully before you start to use AVONEX[®] (a-vuh-necks) and each time your prescription is refilled since there may be new information. The information in this guide does not take the place of talking with your doctor or healthcare professional.

What is the most important information I should know about AVONEX®?

AVONEX[®] will not cure multiple sclerosis (MS) but it has been shown to decrease the number of flare-ups and slow the occurrence of some of the physical disability that is common in people with MS. AVONEX[®] can cause serious side effects, so before you start taking AVONEX[®], you should talk with your doctor about the possible benefits of AVONEX[®] and its possible side effects to decide if AVONEX[®] is right for you. Potential serious side effects include:

- **Depression** Some people treated with interferons, including AVONEX[®], have become depressed (feeling sad, feeling low or feeling bad about oneself). Some people have thought about killing themselves and a few have committed suicide. Depression is common in people with MS. If you are noticeably sadder or feeling more hopeless, you should tell a family member or friend right away and call your doctor as soon as possible. You should tell the doctor if you have ever had any mental illness, including depression, and if you take any medicines for depression.
- Liver problems Your liver may be affected by taking AVONEX[®] and a few patients have developed severe liver injury. Your healthcare provider may ask you to have regular blood tests to make sure that your liver is working properly. If your skin or the whites of your eyes become yellow or if you are bruising easily you should call your doctor immediately.
- Risk to pregnancy If you become pregnant while taking AVONEX[®], you should stop using AVONEX[®] immediately and call your doctor. AVONEX[®] may cause you to lose your baby (miscarry) or may cause harm to your unborn child. You and your doctor will need to decide whether the potential benefit of taking AVONEX[®] is greater than the risks are to your unborn child.
- Allergic reactions Some patients taking AVONEX[®] have had severe allergic reactions leading to difficulty breathing. Allergic reactions can happen after your first dose or may not happen until after you have taken AVONEX[®] many times. Less severe allergic reactions such as rash, itching, skin bumps or

swelling of the mouth and tongue can also happen. If you think you are having an allergic reaction, stop using AVONEX[®] immediately and call your doctor.

- **Blood problems** You may have a drop in the levels of infection-fighting blood cells, red blood cells or cells that help to form blood clots. If the drop in levels are severe, they can lessen your ability to fight infections, make you feel tired or sluggish or cause you to bruise or bleed easily.
- Seizures Some patients have had seizures while taking AVONEX[®], including some patients who have never had seizures before. It is not known whether the seizures were related to the effects of their MS, to AVONEX[®], or to a combination of both. If you have a seizure while taking AVONEX[®], you should stop taking AVONEX[®] and call your doctor right away.
- Heart problems While AVONEX[®] is not known to have direct effects on the heart, a few patients who did not have a history of heart problems developed heart muscle problems or congestive heart failure after taking AVONEX[®]. Some of the symptoms of heart problems are swollen ankles, shortness of breath, decreased ability to exercise, fast heartbeat, tightness in chest, increased need to urinate at night, and not being able to lay flat in bed. If you develop these symptoms or any heart problems while taking AVONEX[®], you should call your doctor right away.

For more information on possible side effects with AVONEX[®], please read the section on **"What are the possible side effects of AVONEX[®]?"** in this Medication Guide.

What is AVONEX[®]?

AVONEX[®] is a form of a protein called beta interferon that occurs naturally in the body. It is used to treat relapsing forms of multiple sclerosis. It will not cure your MS but may decrease the number of flare-ups of the disease and slow the occurrence of some of the physical disability that is common in people with MS. MS is a life-long disease that affects your nervous system by destroying the protective covering (myelin) that surrounds your nerve fibers. The way AVONEX[®] works in MS is not known.

Who should not take AVONEX®?

Do not take AVONEX[®] if you have had an allergic reaction (difficulty breathing, itching, flushing or skin bumps spread widely over the body) to interferon beta.

Do not take the vial formulation of AVONEX[®] if you have a history of hypersensitivity to albumin (human).

If you have ever had any of the following conditions or serious medical problems, you should tell your doctor before taking AVONEX[®]:

- Depression (sinking feeling or sadness), anxiety (feeling uneasy or fearful for no reason), or trouble sleeping
- Problems with your thyroid gland
- Blood problems such as bleeding or bruising easily and anemia (low red blood cells) or low white blood cells
- Seizures (for example, epilepsy)
- Heart problems
- Liver disease

• Are planning to become pregnant

You should tell your doctor if you are taking any other prescription or nonprescription medicines. This includes any vitamin or mineral supplements, or herbal products.

How should I take AVONEX[®]?

To get the most benefit from this medicine, it is important that you take AVONEX[®] exactly as your doctor tells you.

AVONEX[®] is given by injection into the muscle (intramuscular injection) once a week, on the same day (for example, every Monday right before bedtime). If you miss a dose, you should take your next dose as soon as you remember. You should continue your regular schedule the following week. **Do not take AVONEX[®] on two consecutive days**. Take only the dose your doctor has prescribed for you. Do not change your dose unless you are told to by your doctor. If you take more than your prescribed dose, call your healthcare provider right away. Your doctor may want to monitor you more closely.

You should always follow your doctor's instructions and advice about how to take this medication. If your doctor feels that you, or a family member or friend, may give you the injections, then you and/or the other person should be instructed by your doctor or other healthcare provider in how to prepare and inject your dose of AVONEX[®]. Do not try to give yourself injections at home until you are sure that you (or the person who will be giving you the injections) fully understands and is comfortable with how to prepare and inject the product. At the end of this guide there are detailed instructions on how to prepare and give yourself an injection of AVONEX[®] that will help remind you of the instructions from your doctor or healthcare provider.

Always use a new, unopened AVONEX[®] vial or prefilled syringe for each injection. Never reuse the vials or syringes.

It is important to keep your work area, your hands, and your injection site clean to minimize risk of infection. You should wash your hands prior to handling the syringe.

It is important that you change your injection site each week.

Do not inject into an area of the body where the skin is irritated, reddened, bruised, infected or scarred in any way. Use the alcohol wipe to **thoroughly** clean the skin at the injection site you have chosen. Using a circular motion, and starting at the injection site and moving outward, clean the injection site with an alcohol wipe. Let the skin area dry before you inject the AVONEX[®].

AVONEX[®] comes in two different forms (a powder in a single-use vial and a liquid in a prefilled syringe). See the attached <u>appendix</u> for detailed instructions for preparing and giving a dose of AVONEX[®]. These instructions are specific to the form of AVONEX[®] chosen for you by your healthcare provider.

What should I avoid while taking AVONEX®?

- Pregnancy You should avoid becoming pregnant while taking AVONEX[®] until you have talked with your doctor. AVONEX[®] can cause you to lose your baby (miscarry). If you become pregnant while taking AVONEX[®], you should stop using AVONEX[®] immediately and tell your doctor. You and your doctor will need to decide whether the potential benefit of taking AVONEX[®] is greater than the risk to your unborn child. If you become pregnant while taking AVONEX[®], consider enrolling in the AVONEX[®] Pregnancy Registry by calling 1-800-456-2255.
- Breast-feeding You should talk to your doctor if you are breast-feeding an infant. It is not known if the interferon in AVONEX[®] gets into the breast milk, or if it could harm your nursing baby.

What are the possible side effects of AVONEX®?

- Flu-like symptoms Most people who take AVONEX[®] have flu-like symptoms (fever, chills, sweating, muscle aches, and tiredness) early during the course of therapy. Usually, these symptoms last for a day after the injection. You may be able to manage these flu-like symptoms by injecting your AVONEX[®] dose at bedtime and taking over-the-counter pain and fever reducers. For many people, these symptoms lessen or go away over time. Talk to your doctor if these symptoms continue longer than the first few months of therapy, or if they are difficult to manage.
- Depression Some patients taking interferons have become severely depressed and/or anxious. If you feel sad or hopeless you should tell a friend or family member right away and call your doctor <u>immediately</u>. Your doctor or healthcare provider may ask that you stop taking AVONEX[®], and/or may recommend that you take a medication to treat your depression. (See "What is the most important information I should know about AVONEX[®]?")
- Liver problems Your liver function may be affected. If you develop symptoms
 of changes in your liver, including yellowing of the skin and whites of the eyes
 and easy bruising, call your doctor immediately. (See "What is the most
 important information I should know about AVONEX®?")
- Blood problems A drop in the levels of white (infection-fighting) blood cells, red blood cells, or a part of your blood that helps to form blood clots (platelets) can happen. If this drop in blood levels is severe, it can lessen your ability to fight infections, make you feel very tired or sluggish, or cause you to bruise or bleed easily. Your doctor may ask you to have periodic blood tests. (See "What is the most important information I should know about AVONEX[®]?")
- **Thyroid problems** Some people taking AVONEX[®] develop changes in the function of their thyroid. Symptoms of these changes include feeling cold or hot all the time, a change in your weight (gain or loss) without a change in your diet or amount of exercise you get, or feeling emotional.
- Seizures Some patients have had seizures while taking AVONEX[®], including patients who have never had seizures before. It is not known whether the seizures were related to the effects of their MS, to AVONEX[®], or to a combination of both. If you have a seizure while taking AVONEX[®], you should

call your doctor right away. (See "What is the most important information I should know about AVONEX[®]?")

Heart problems - While AVONEX[®] is not known to have any direct effects on the heart, a few patients who did not have a history of heart problems developed heart muscle problems or congestive heart failure after taking AVONEX[®]. Some of the symptoms of heart problems are swollen ankles, shortness of breath, decreased ability to exercise, fast heartbeat, tightness in chest, increased need to urinate at night, and not being able to lay flat in bed. If you develop these symptoms or any heart problems while taking AVONEX[®], you should call your doctor right away. (See "What is the most important information I should know about AVONEX[®]?")

If you get any of the symptoms listed in this section or any listed in the section "What is the most important information I should know about AVONEX[®]?", you should call your doctor right away. Whether you experience any side effects or not, you and your doctor should periodically discuss your general health. Your doctor may want to monitor you more closely or may ask you to have blood tests more frequently.

General advice about prescription medicines

Medicines are sometimes prescribed for purposes other than those listed in a Medication Guide. This medication has been prescribed for your particular condition. Do not use it for another condition or give this drug to anyone else. If you have questions you should speak with your doctor or healthcare professional. You may also ask your doctor or pharmacist for a copy of the information provided to them with the product.

Keep this and all drugs out of the reach of children.

This Medication Guide has been approved by the U.S. Food and Drug Administration.

Manufactured by: Biogen Idec Inc. 14 Cambridge Center Cambridge, MA 02142 USA ©2005 Biogen Idec Inc. All rights reserved. 1-800-456-2255

163005-8 (Issue date 03/2005)

Medication Guide Appendix: Instructions for Preparing and Giving a Dose with an AVONEX[®] Prefilled Syringe

Storing AVONEX[®] Prefilled Syringes

AVONEX[®] in prefilled syringes should be refrigerated (36-46°F or 2-8°C). Once removed from the refrigerator, AVONEX[®] in a prefilled syringe should be allowed to warm to room temperature (about 30 minutes). Do not use external heat sources such as hot water to warm AVONEX[®] in a prefilled syringe. Should refrigeration be unavailable, AVONEX[®] in a prefilled syringe can be stored up to 77°F (25°C) for a period up to 7 days. Once the product is removed from the refrigerator, it must not be stored above 77°F (25°C). If the product has been exposed to conditions other than those recommended, **DISCARD THE PRODUCT, DO NOT USE and call your pharmacist.** Do not expose to high temperatures. Do not freeze. Protect from light.

How can I be sure that my AVONEX prefilled syringe is not exposed to temperatures above 77°F (25°C)? If in doubt, DISCARD THE PRODUCT, DO NOT USE and call your pharmacist.

- When traveling, consider packing your AVONEX prefilled syringe in a small cooler or insulated bag to help protect it from extreme temperatures. Be careful not to freeze.
- You should carry your AVONEX prefilled syringe with you when flying, such as in your carry-on bag.
- Do not leave your AVONEX prefilled syringes anywhere in your car when you are not in the car.
- Do not store AVONEX in a location that may become hot, such as on a windowsill.

How do I prepare and inject a dose of AVONEX[®]?

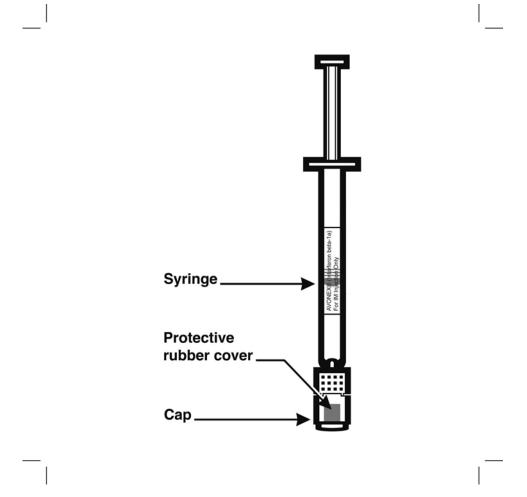
Find a well lit, clean, flat work surface like a table and collect all the supplies you will need to give yourself or receive an injection. Take one AVONEX[®] Administration Dose Pack out of the refrigerator about 30 minutes before you plan on injecting your dose to allow it to reach room temperature. A room temperature solution is more comfortable to inject.

You will need the following supplies:

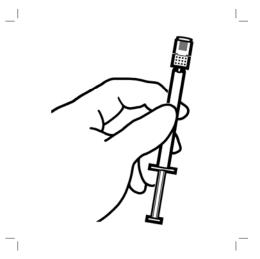
- single-use prefilled syringe
- sterile needle
- alcohol wipe
- gauze pad
- adhesive bandage
- a puncture resistant container for disposal of used syringes and needles

It is important to keep your work area, your hands, and your injection site clean to minimize risk of infection. You should wash your hands prior to handling the syringe.


- 1. Check the expiration date. The expiration date is printed on the AVONEX[®] prefilled syringe, syringe package and the carton. Do not use if the medication is expired.
- Check the contents of the syringe. The solution in the syringe should be clear and colorless. If the solution is colored or cloudy, do not use the syringe. Get a new syringe.
- Check the cap on the end of the syringe to confirm it is attached and has not been opened. If the cap is not securely attached or appears to have been opened, DO NOT USE THAT SYRINGE. Call your pharmacist.



4. Hold the syringe so the cap is facing down and the 0.5 mL mark is at eye level. Check to make sure the amount of liquid in the syringe is the same or very close to the 0.5 mL mark. If the syringe does not have the correct amount of liquid, DO NOT USE THAT SYRINGE. Call your pharmacist. 5. Hold the AVONEX[®] prefilled syringe upright so that the cap is pointing up.

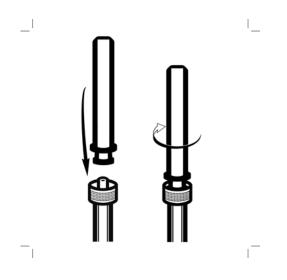


6. Remove the cap by bending it at a 90° angle until it snaps free.



7. Open the package with the 23 gauge 1¹/₄ inch needle. Attach the needle by pressing it onto the syringe and turning it clockwise until it locks in place.

NOTE: If you do not firmly attach the needle to the syringe, it may leak so you may not get your full dose of AVONEX[®]. Be careful not to push the plunger while attaching the needle.



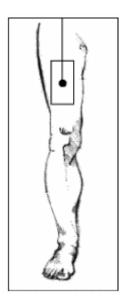
Selecting an injection site

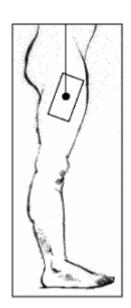
You should use a different site each time you inject. This can be as simple as switching between thighs (if you are always injecting yourself), or if another person is helping you, you can rotate between your upper arms and your thighs. Keeping a record of the date and location of each injection will help you.

Do not inject into an area of the body where the skin is irritated, reddened, bruised, infected or scarred in any way.

The best sites for intramuscular injection are the thigh and upper arm:

• thigh





• upper arm

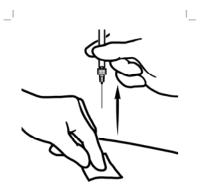


Injecting the AVONEX[®] dose

1. Use the alcohol wipe to clean the skin at the injection site you choose. Then, pull the protective cover **straight** off the needle; do not twist the cover off.

- 2. With one hand, stretch the skin out around the injection site. Hold the syringe like a pencil with the other hand, and using a quick motion insert the needle at a 90° angle, through the skin and into the muscle.
- 3. Once the needle is in, let go of the skin and slowly push the plunger down until the syringe is empty.

4. Take the gauze pad and hold it near the needle at the injection site and pull the needle straight out. Use the gauze pad to apply pressure to the site for a few seconds or rub gently in a circular motion.



- 5. If there is bleeding at the site, wipe it off and, if necessary, apply an adhesive bandage.
- 6. After 2 hours, check the injection site for redness, swelling or tenderness. If you have a skin reaction and it does not clear up in a few days, contact your doctor or nurse.
- 7. Dispose of the used syringe and needle in your puncture resistant container. This is a single-use syringe. DO NOT USE a syringe or needle more than once.

Disposal of syringes and needles

There may be special state and/or local laws for disposing of used needles and syringes. Your doctor, nurse or pharmacist should provide you with instructions on how to dispose of your used needles and syringes.

- Always keep your disposal container out of the reach of children.
- DO NOT throw used needles and syringes into the household trash and DO NOT RECYCLE.

Appendix Revision Date: 09/2006