Woody Biomass Utilization



Marcia Patton-Mallory, PhD
Biomass and Bioenergy Coordinator, US Forest Service
CSU Biomass Short Course
Fort Collins, CO – January 2008



Overview

- Forest Resources, Climate
 Change and Biomass
- Bioenergy
- Biobased Products
- Sustainability

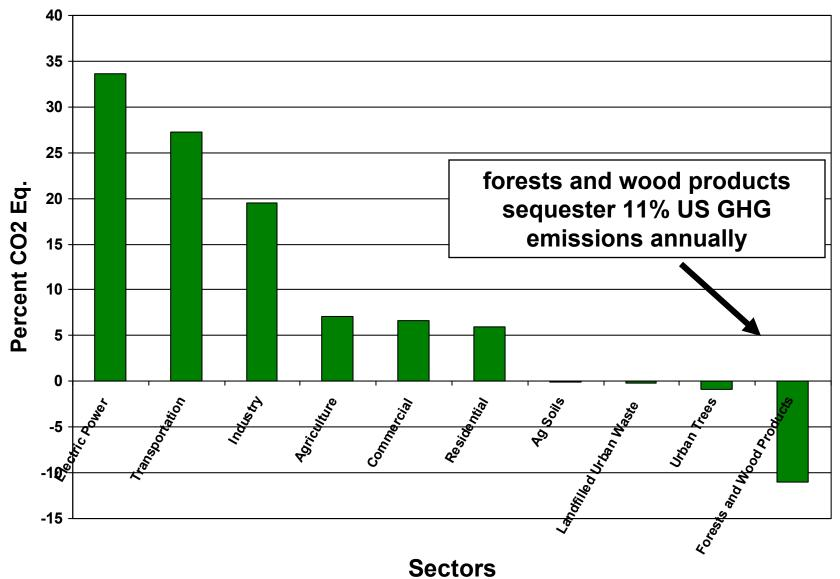


Managing our lands for energy, food and fiber

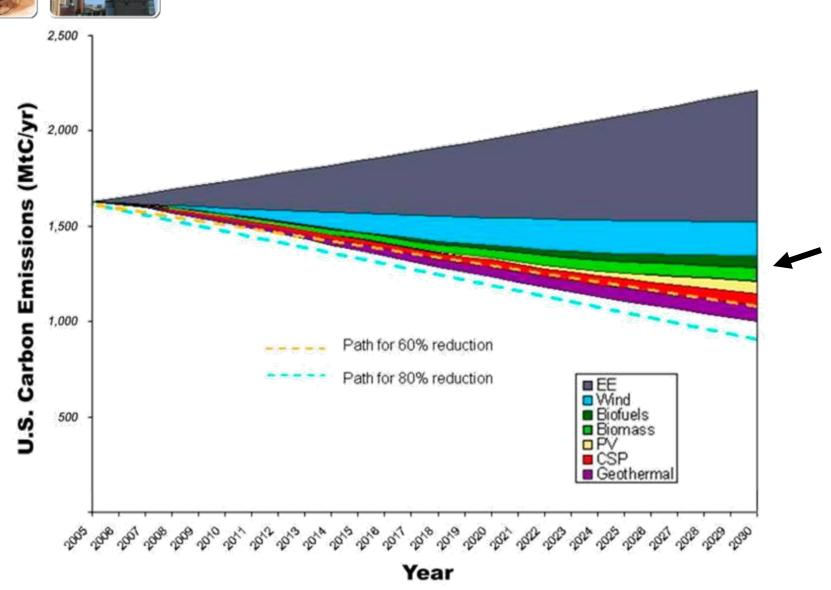




Total US Green House Gas Annual Emissions by Sector (EPA, 2003)





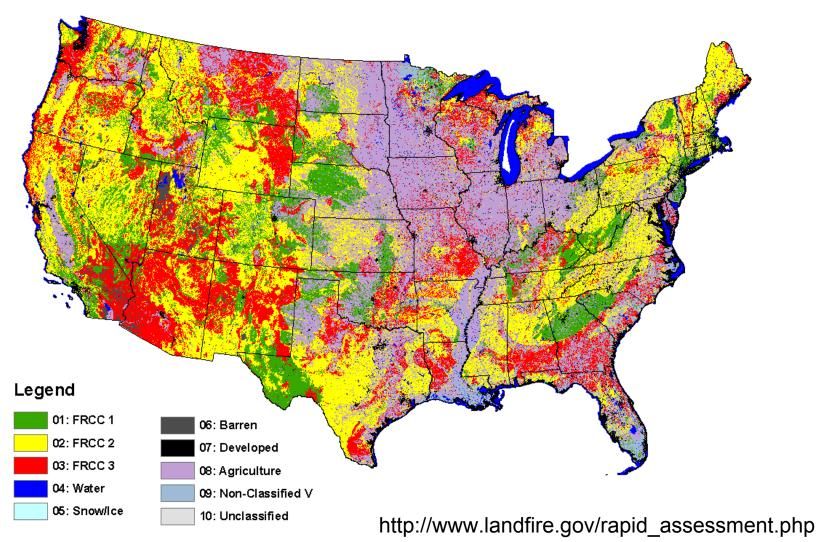


Source: American Solar Energy Society. 2007. http://www.ases.org/climatechange/climate_change.pdf



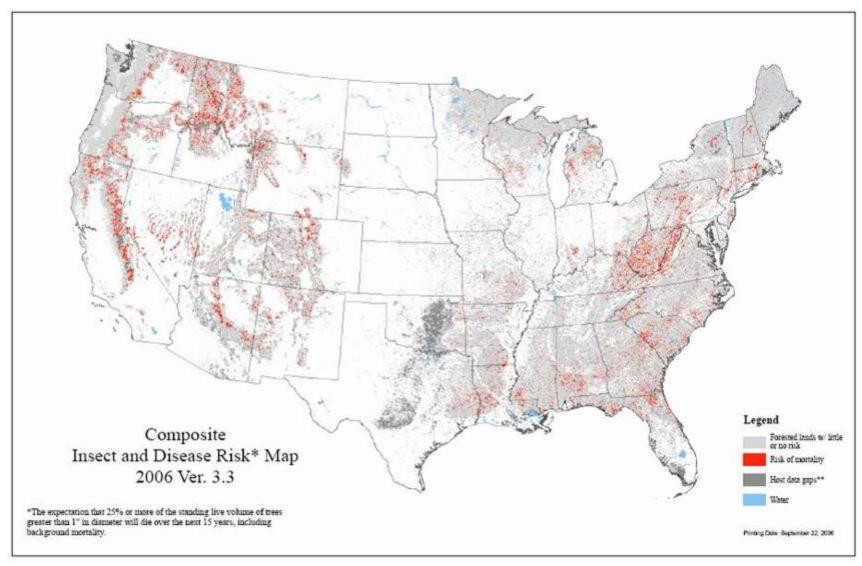
Restoring Fire Adapted Forest Ecosystems

LANDFIRE Rapid Assessment Fire Regime Condition Class

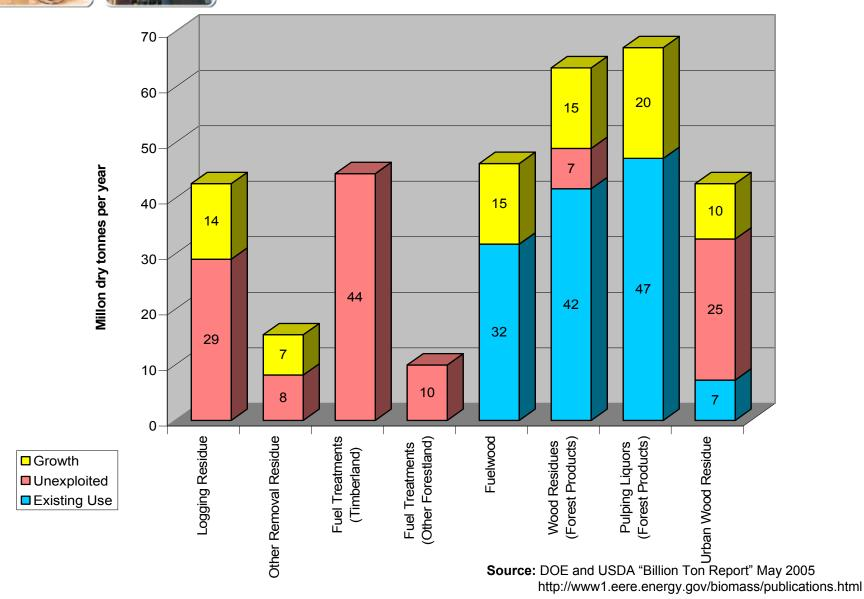




Forest Insect and Disease Risk

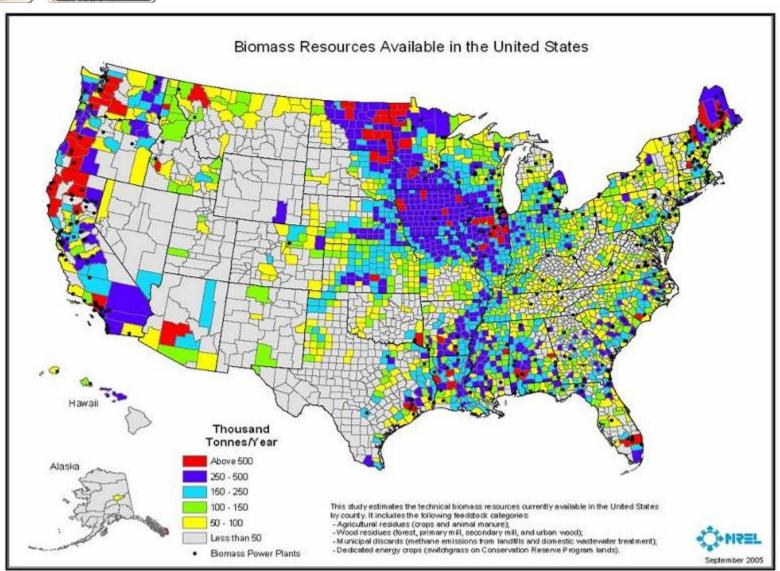


Potentially Available Forest Resource



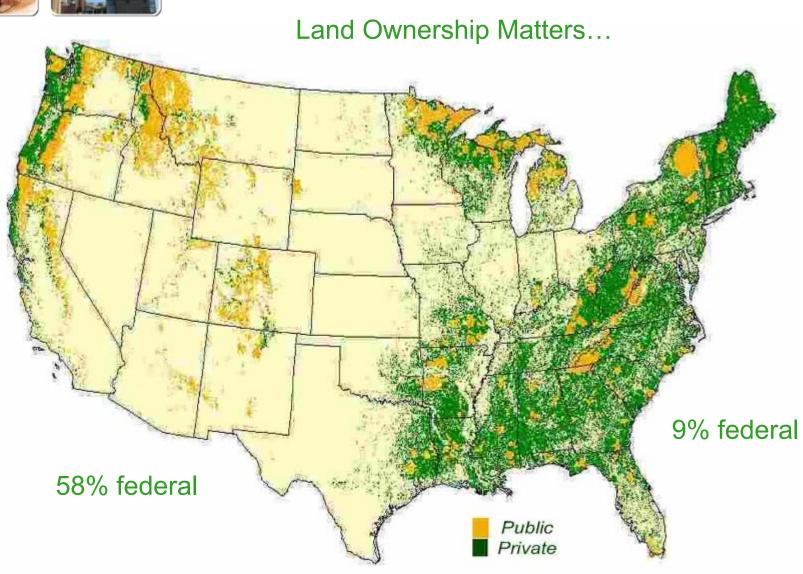


Agricultural and Wood Residues





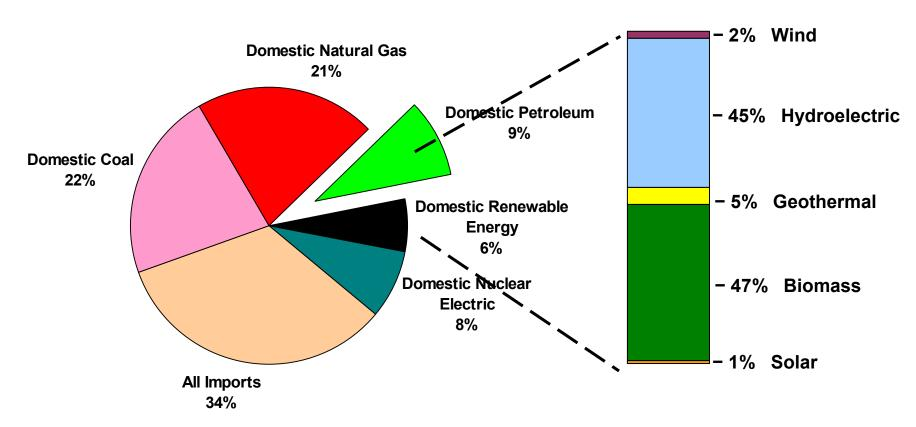
Public vs Private Forests





U.S. Energy Consumption

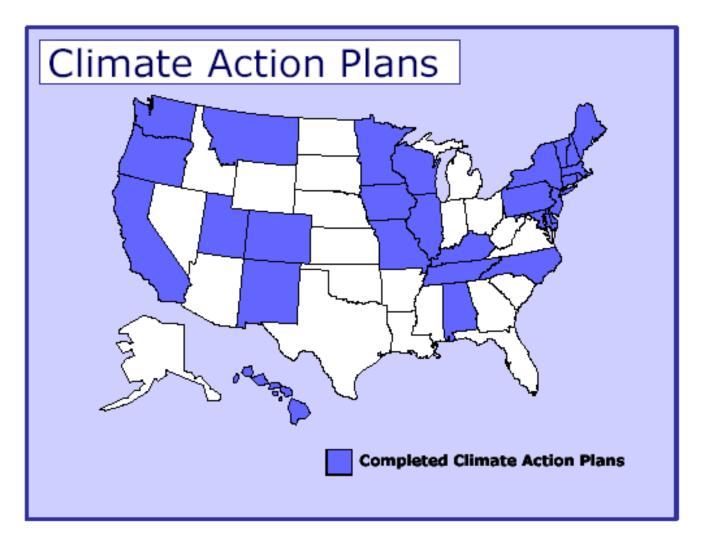
Total = 6.2 Quadrillion Btu



★ 72% of biomass is wood based




Climate Change Mitigation





Bioenergy: What is it?

- Thermal Energy
 - Heat
 - Steam
- Power
 - Electricity
 - Combined heat and power
- Biofuels
 - Liquid transportation fuels
 - Fermentation
 - Gasification
 - Methane (digesters)





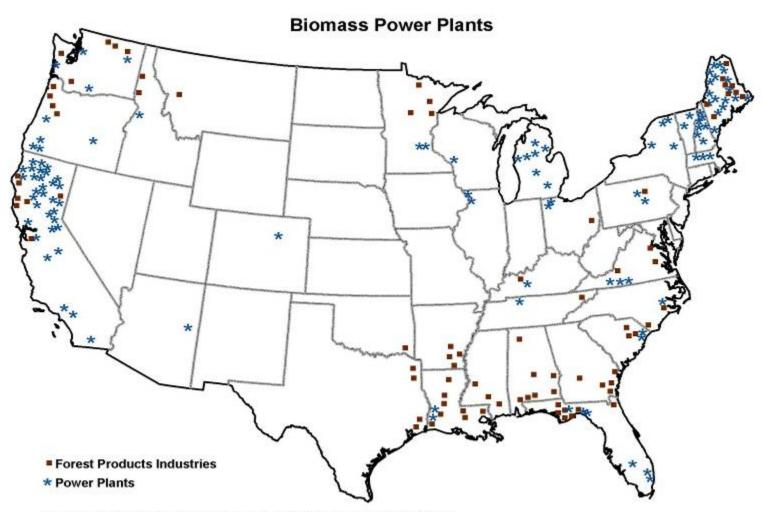
Biomass Heat and Power







Biomass Power Plants

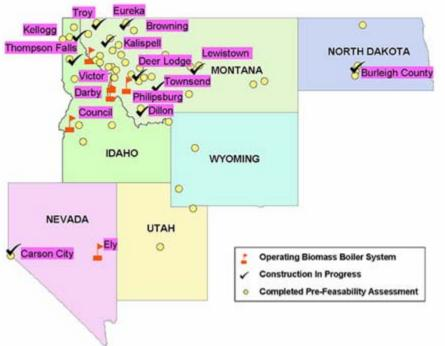


Sources: National Electric Energy System (NEEDS) Database for IPM 2004

U.S. Environmental Protection Agency, Clean Energy eGRID2006 Version 1.0 Plant File (Year 2004 Data)

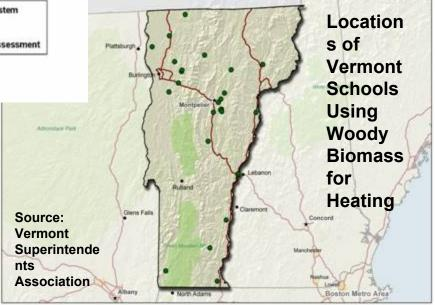
Fuels for Schools and Communities





Northern and Intermountain
Regions have partnered with
states and RC&D coordinators to
promote local community
biomass energy projects

VT- by law funds 30% of school biomass heat projects, the balance is through bonds



Example facility

biomass sources



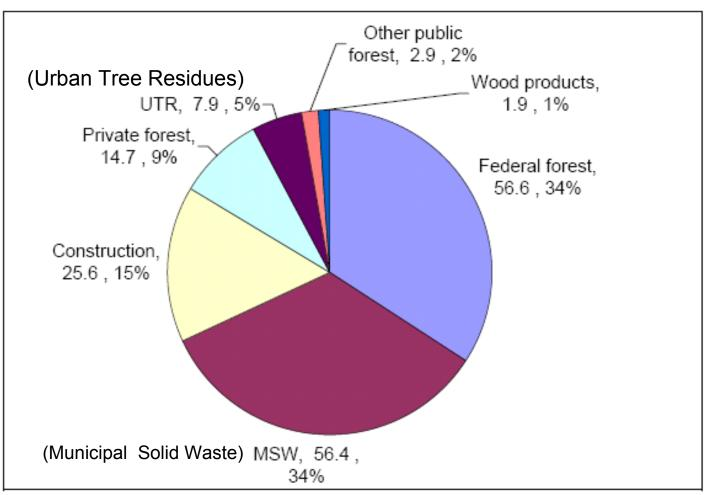
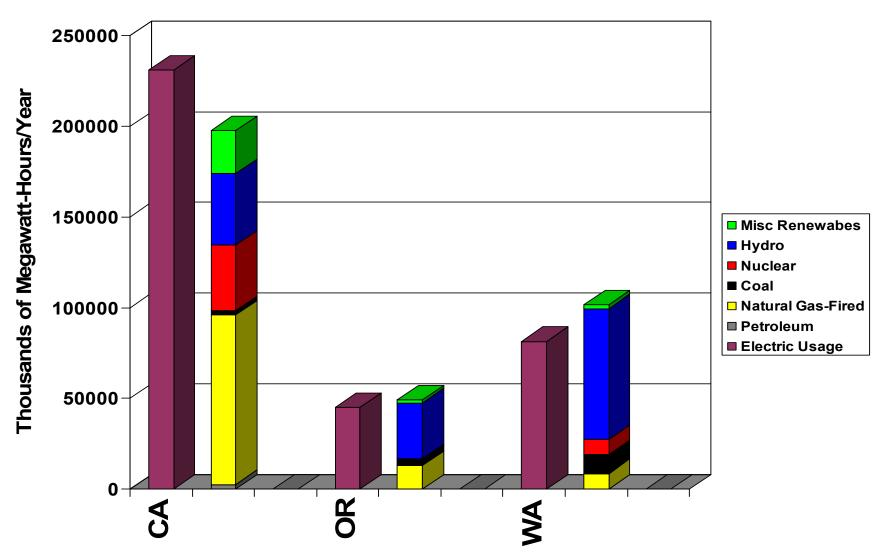


Figure 4-3. Breakdown of Biomass Availability by Source (Thousand bdt/year)

Source: Jefferson County Biomass Facility Feasibility Study McNeil Technologies Inc Jan 2005

Electricity Use and Generation

Coastal States

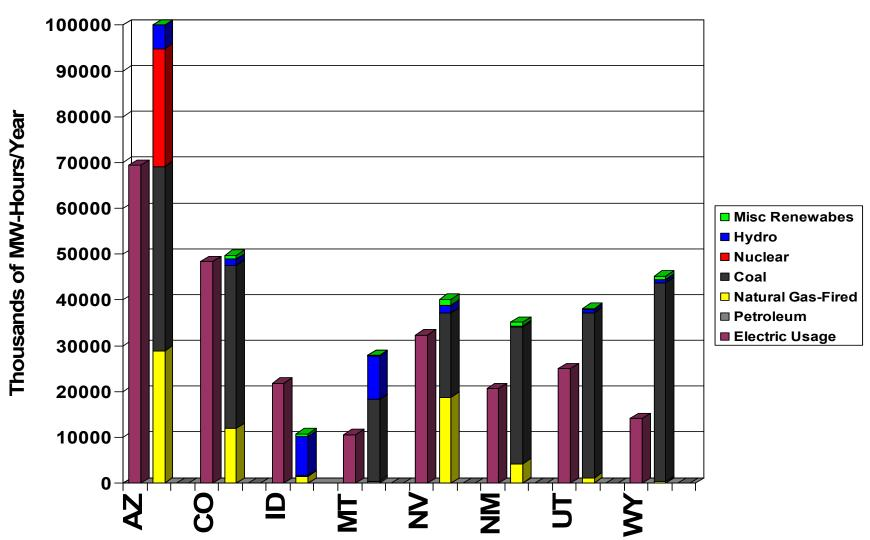


Source: EIA State Electricity Profiles, 2005. March 2007. http://www.eia.doe.gov/cneaf/electricity/st_profiles/sep2005.pdf

Electricity Use and Generation

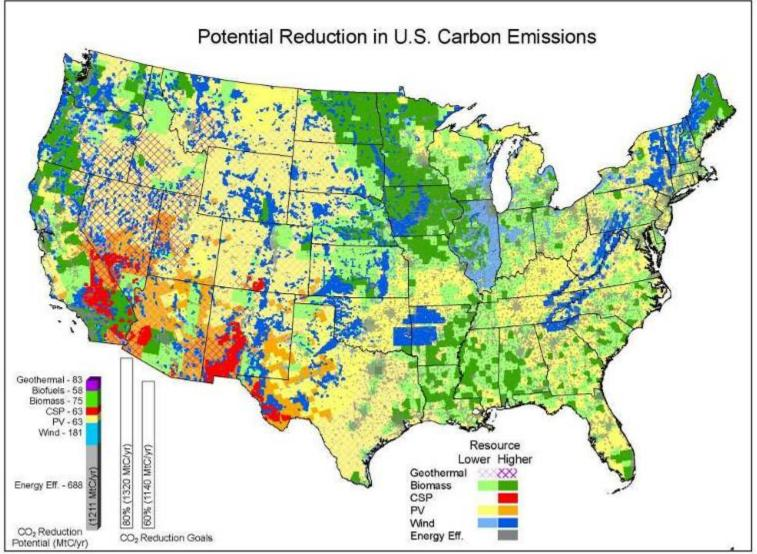


Interior West



Source: EIA State Electricity Profiles, 2005. March 2007. http://www.eia.doe.gov/cneaf/electricity/st_profiles/sep2005.pdf

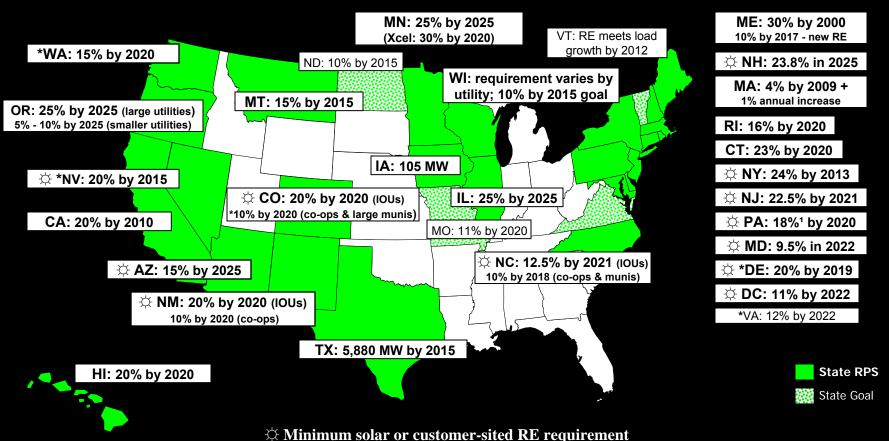




Source: American Solar Energy Society. 2007. http://www.ases.org/climatechange/climate_change.pdf



Renewable Portfolio Standards

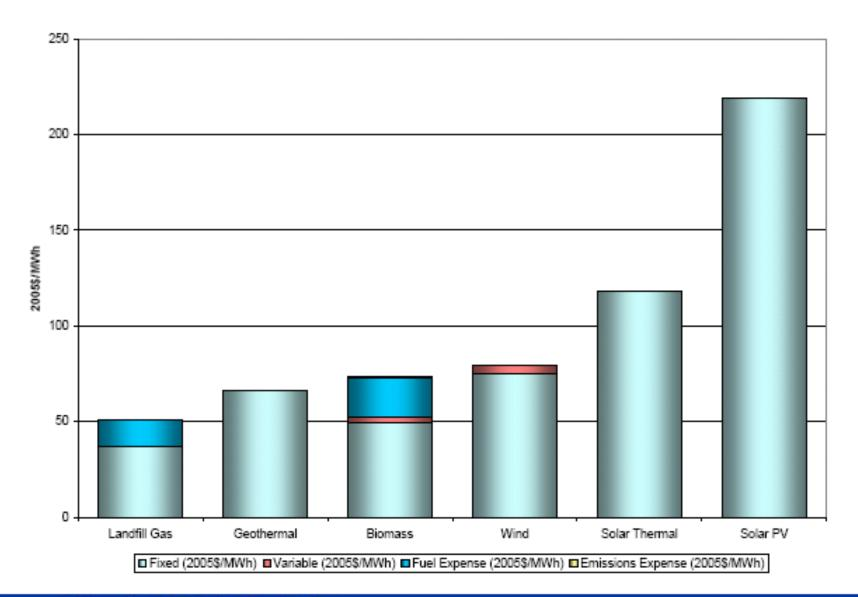


(Source: Database of State Incentives for Renewable Energy. 2007. "Renewables Portfolio Standards." NC State University. NC Solar Center. Available online at: http://www.dsireusa.org/documents/summarymaps/RPS_Map.ppt)

* Increased credit for solar or customer-sited RE ¹PA: 8% Tier I / 10% Tier II (includes non-renewables)



Levelized Cost of Renewables

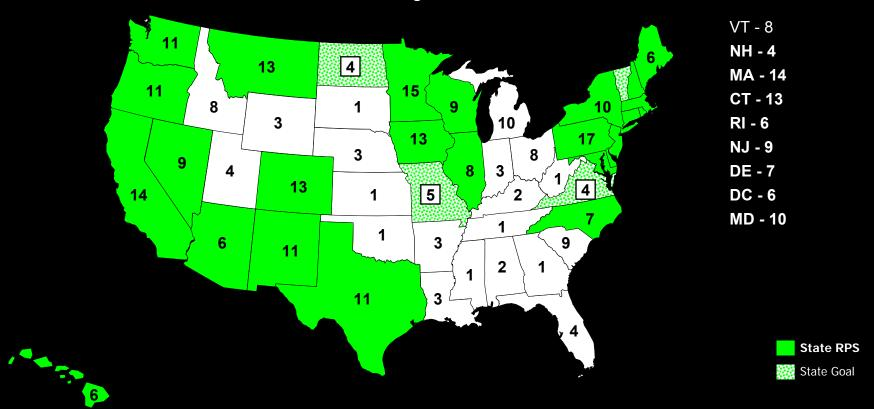




Biomass Incentives



Federal – 8 Programs



Numbers of Incentives (State and Local)



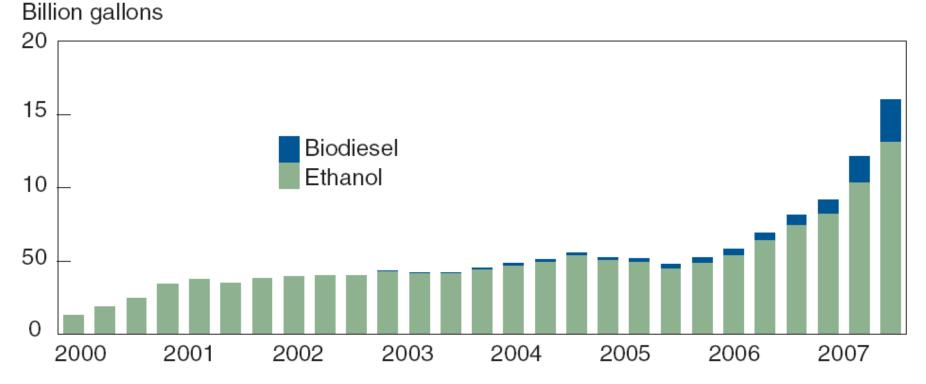
Biofuels





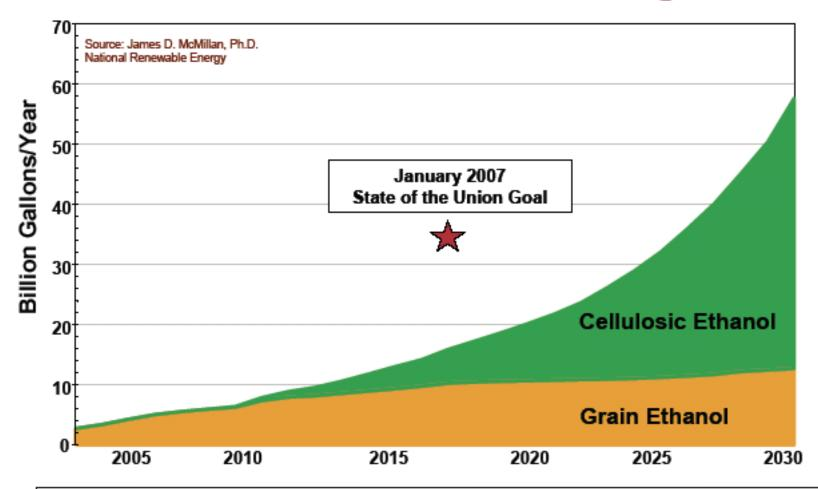
Global biofuel production tripled between 2000 and 2007





Source: International Energy Agency; FO Licht.

U.S. Biofuels Growth Accelerating



2006 DuPont Participation: >\$300 million, growing 20+%/year



Source: NREL Projection



Net Energy and Net GHG Emissions

Units of biofuel produced from 1 unit of fossil fuel	Reduction in GHG emissions to make ethanol compared to gasoline made from fossil fuel
1.3	22%
Corn to ethanol	
8	56%
Sugar Cane to ethanol	
2.5	69%
Soybean to biodiesel	
Up to 36	91%
Wood/Grass to ethanol	

Data Sources (adapted from C.Mater, Mater Engineering)

[•]Corn to ethanol data: US DOE; EPS; Renewable Fuel's Association; Energy Future Coalition; Worldwatch Institute

[•]Cane to ethanol data: USDOE; Worldwatch Institute; Iowa State University

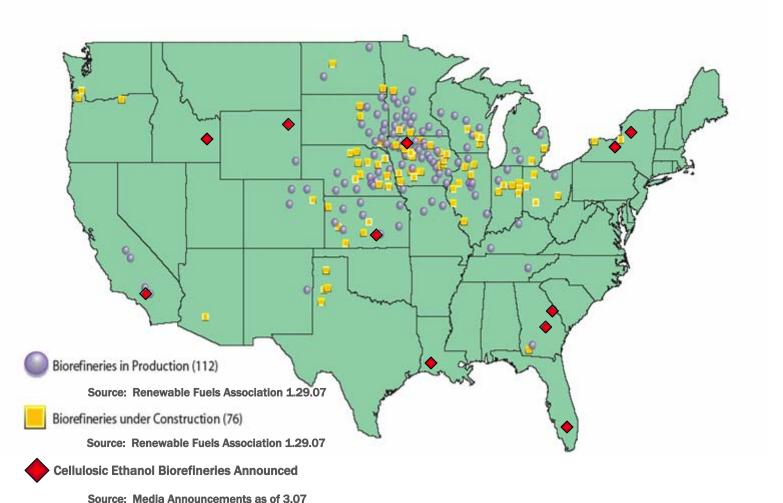
[•]Soy to biodiesel data: USDOE; EPA; Worldwatch Institute;

[•]Woody/grass biomass to ethanol: USDOE; EPA; WorldWatch Institute



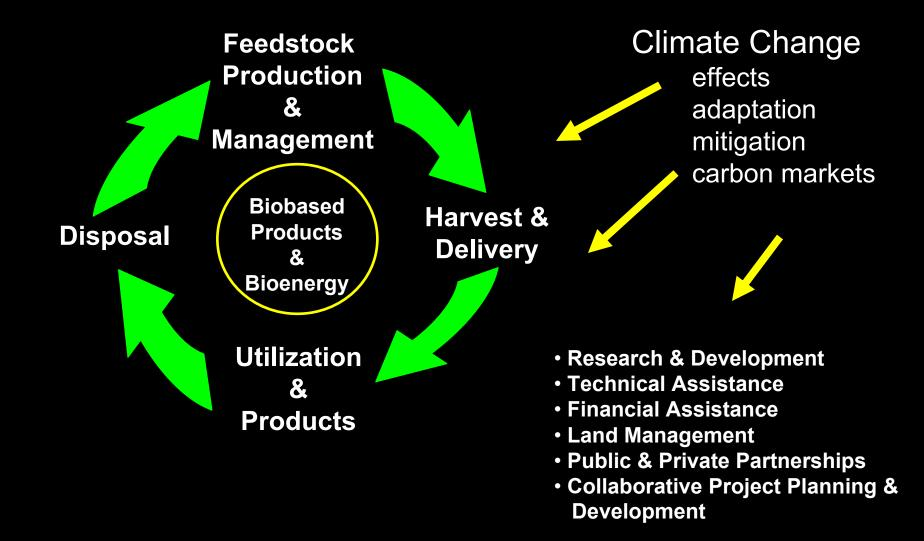
U.S. Biorefinery Locations

U.S. Biorefinery Locations Corn and Cellulosic Feedstocks





Integrated Biobased Products and Bioenergy Approach





Forest Service Woody Biomass Utilization Strategy

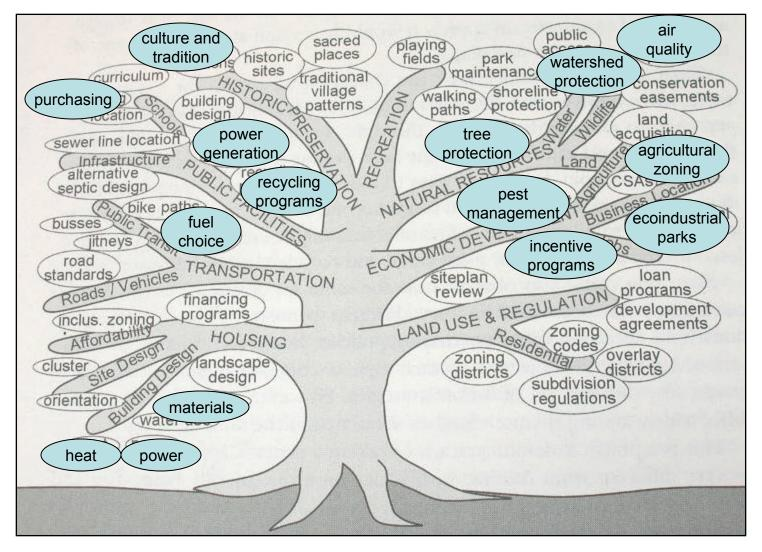
- Identify and build partnerships through collaboration
- Develop and deploy the needed science and technology
- Help develop new and expand markets for bioenergy and biobased products
- Facilitate a reliable and predictable supply of biomass



Draft National Strategy- September 2007



Sustainability and Communities Biobased Products and Bioenergy



Source: James and Lahti, 2004, The Natural Step for Communities



Sustainability and Bioenergy

- Forest Resource
 Issues
- National Policy
- State Policy
- Public Interest



Sustainability- Energy, Environment, Economy

Effective biomass policy is essential to achieving sustainable forests in the United States



Thank you!



Contact Information:

(970) 295-5947

mpattonmallory@fs.fed.us



For more information, please visit: http://www.fs.fed.us/woodybiomass