FINAL FIVE YEAR REVIEW REPORT

THIRD FIVE-YEAR REVIEW
LAAP OU-1 (AREA P LAGOONS)
And
FIRST FIVE-YEAR REVIEW
LAAP OU-8 (Y-LINE CHROMIC ACID ETCHING FACILITY)

LOUISIANA ARMY AMMUNITION PLANT LAD No. 0213820533

Contract No. GS10F-0048J Work Order No. W911S0-04-F-0020

July 2006

Prepared for:



U.S. Army Environmental Center Building E4460 Aberdeen Proving Ground, Maryland 21010-5401

Prepared by:



Shaw Environmental, Inc. 4171 Essen Lane Baton Rouge, Louisiana 70809

Table of Contents_

| List c | of Table: | S | ii | | | |
|--------|---------------------------------------|--|------|--|--|--|
| | | 25 | | | | |
| | 0 | ndices | | | | |
| | | nd Abbreviations | | | | |
| | | ummary | | | | |
| | | eview Summary Form | | | | |
| | | | | | | |
| 1.0 | Introd | Introduction | | | | |
| | 1.1 | Purpose of Review | 1-2 | | | |
| | 1.2 | Site Overview | 1-2 | | | |
| | 1.3 | Description and Status of Operable Units | 1-3 | | | |
| 2.0 | Site I | Background | | | | |
| | 2.1 | Site History | | | | |
| | | 2.1.1 LAAP OU-1, Area P Pink Water Lagoons | 2-2 | | | |
| | | 2.1.2 LAAP OU-2, Burning Ground No. 5 | 2-3 | | | |
| | | 2.1.3 LAAP OU-3, M-4 Wastewater Lagoon | 2-3 | | | |
| | | 2.1.4 LAAP OU-4, Burning Ground No. 8 Landfill and LAAP OU-7, BG-8 Lagoons | | | | |
| | | 2.1.5 LAAP OU-5, Landfill No. 3 | | | | |
| | | 2.1.6 LAAP OU-6, Oily Waste Landfarm | 2-5 | | | |
| | | 2.1.7 LAAP OU-8, Y-Line Chromic Acid Etching Facility | | | | |
| | | 2.1.8 Preliminary Investigations | | | | |
| | 2.2 | Site Characteristics | 2-8 | | | |
| | | 2.2.1 Surface Water and Topography | 2-8 | | | |
| | | 2.2.2 Hydrogeologic Setting | | | | |
| | | 2.2.2.1 Area P Lagoons | 2-10 | | | |
| | | 2.2.2.2 Y-Line Chromic Acid Etching Facility | 2-11 | | | |
| | | 2.2.3 Current and Projected Uses of Former LAAP, Area P, and Y-Line | | | | |
| 3.0 | Prior | Review Protectiveness Statement and Recommendations | 3-1 | | | |
| | 3.1 | Prior Area P FYR Protectiveness Statement | 3-1 | | | |
| | 3.2 | Prior Area P FYR Recommendations | 3-1 | | | |
| | 3.3 | Prior Y-Line Chromic Acid Etching Facility ROD Summary | 3-1 | | | |
| 4.0 | Five-Year Review Process and Findings | | | | | |
| | 4.1 | Administrative Components | 4-1 | | | |
| | 4.2 | Community Notification and Involvement | 4-1 | | | |
| | 4.3 | Documentation and Data Reviews4 | | | | |
| | 4.4 | Site Inspection4 | | | | |
| | 4.5 | Interviews | | | | |
| 5.0 | LAAF | P OU-1 Area P Lagoons | 5-1 | | | |
| | 5.1 | Remedial Objectives | 5-1 | | | |
| | 5.2 | Remedy Selection | | | | |
| | 5.3 | Remedy Implementation | | | | |
| | 5.4 | Follow Up Actions | 5-2 | | | |
| | 5.5 | System Operations / O&M | 5-3 | | | |

| | | 5.5.1 | Cap and Fence Inspection | 5-3 | |
|------|-----------|-------------------------|---|------|--|
| | | 5.5.2 | Land Survey Results | | |
| | | 5.5.3 | Groundwater Sampling Results | | |
| | | 5.5.4 | O&M Costs | | |
| | 5.6 | Techn | ical Assessment | 5-5 | |
| | | 5.6.1 | Question A: Is the remedy functioning as intended by the record of decision? | 5-5 | |
| | | 5.6.2 | Question B: Are the exposure assumptions, toxicity data, cleanup levels, and | | |
| | | | interim remedial action objectives used at the time of the remedy still valid? | 5-7 | |
| | | 5.6.3 | Question C: Has any other information come to light that could call into question | ı | |
| | | | the protectiveness of the remedy? | | |
| | 5.7 | LAAP | OU-1 through OU-7 Protectiveness Statement | 5-7 | |
| 6.0 | LAAP OU-8 | | | | |
| | 6.1 | | dial Objectives | | |
| | 6.2 | Remedy Selection6 | | | |
| | 6.3 | Remedy Implementation6- | | | |
| | 6.4 | Follow – Up Actions6 | | | |
| | 6.5 | System Operations/ O&M | | | |
| | 6.6 | Current Conditions | | | |
| | 6.7 | Technical Assessment | | | |
| | | 6.7.1 | Question A: Is the remedy functioning as intended by the record of decision? | 6-2 | |
| | | 6.7.2 | Question B: Are the exposure assumptions, toxicity data, cleanup levels, and | | |
| | | | remedial action objectives used at the time of the remedy still valid? | | |
| | | 6.7.3 | Question C: Has any other information come to light that could call into question | | |
| | | | the protectiveness of the remedy? | | |
| | 6.8 | | OU-8 Protectiveness Statement | | |
| 7.0 | | Recommendations | | | |
| | 7.1 | | OU-1 through OU-7 Recommendations | | |
| | 7.2 | | OU-8 Recommendations | | |
| 8.0 | | | Protectiveness | | |
| 9.0 | | | | | |
| 10 0 | Refer | rences | | 10-1 | |

| • | ! _ 1 | - C | T-1- | |
|---|-------|------------|------|-----|
| L | IST | OT . | Tab | ies |

| Table 2-1 | Chronology of | f Site Events, | Area P | Lagoons |
|-----------|---------------|----------------|--------|---------|
| | | | | |

Table 2-2 Chronology of Site Events, Y-Line Chromic Acid Etching Facility

Table 5-1 Groundwater Analytical Results (Explosives Only) Area P 3rd Five Year Review

List of Figures _

Figure 1-1 Site Location Map
Figure 1-2 LAAP Facility Layout
Figure 2-1 Area P Lagoon Site Map

Figure 2-2 Y-Line Site Map

Figure 5-1 1990 and 2005 Area P Topographic Contours

List of Appendices_

Appendix A Responsiveness Summary

Appendix B Responses to Reviewer Comments

Appendix C Site Inspection Checklist and Photographs

Appendix D Site Inspection Logbook

Appendix E Interview Records

Appendix F Concentration Trend Graphs

Appendix G Five-Year Review Concurrence Letters from USEPA Region VI and LDEQ

Acronyms and Abbreviations_

AMCCOM U.S. Army Armament, Munitions, and Chemical Command ARAR Applicable or Relevant and Appropriate Requirements

ARMS Armaments Retooling Manufacturing Support

bgs below ground surface

CERCLA Comprehensive Environmental Response, Compensation,

and Liability Act

CFR Code of Federal Regulations
COC Constituents of Concern

DNT Dinitrotoluene

ESE Environmental Science and Engineers ETA Engineering Technologies Associates

FFA Federal Facilities Agreement

FOSET Finding of Suitability for Early Transfer FOST Finding of Suitability for Transfer

FS Feasibility Study
FYR Five Year Review

HMX Octahydro-1,3,5,7-tetranitro-1,3,5,7-tetrazocine or high melting

explosive

IRA Interim remedial action

IT IT Corporation Kg Kilogram

LAAP Louisiana Army Ammunition Plant LAARNG Louisiana Army National Guard LAC Louisiana Administrative Code

LAP Load/Assemble/Pack

LDEQ Louisiana Department of Environmental Quality

mg Milligram

NCP National Contingency Plan

NFA No Further Action
NPL National Priorities List

OU Operable Unit

O&M operations and maintenance

ppm parts per million RA Remedial action

RDX Hexahydro-1,3,5-trinitro-1,3,5-triazine or Research Department

Explosive

RI Remedial Investigation ROD Records of Decision

SAIC Science Applications International Corporation
SARA Superfund Amendments and Reauthorization Act

Shaw Environmental, Inc. SA Sniffen Around, LLC

Acronyms and Abbreviations (continued)_

TNB Trinitrobenzene 2,4,6-Trinitrotoluene **TNT**

U.S. Army Corps of Engineers
U.S. Army Environmental Center **USACE USAEC**

United States Code USC

U.S. Army Toxic and Hazardous Materials Agency U.S. Environmental Protection Agency **USATHAMA**

USEPA

Volatile Organic Compound VOC Waterways Experiment Station WES

Executive Summary

On behalf of the United States Army Environmental Center (USAEC), Shaw Environmental, Inc. (Shaw) conducted the third Five-Year Review (FYR) of Louisiana Army Ammunition Plant (LAAP) operable unit (OU)-1 (Area P Lagoons) and the first FYR of LAAP OU-8 (Y-Line Chromic Acid Etching Facility) located on the former LAAP near Doyline, Louisiana. The purpose of this review is to ensure that the remedial actions are functioning as intended and are protective of human health and the environment. The initial triggering action for LAAP OU-1 was completion the first remedial action in October 1990. The triggering action for this third statutory FYR was the signature date of the previous FYR, September 22, 2000. The LAAP OU-8 trigger date was the signature date of the February 2000 Record of Decision (ROD).

The FYR process consists of the notification and involvement of stakeholders, review of existing and relevant documentation and data, identification and review of recent and new information, and an assessment of site conditions. This report presents the findings, conclusions, and recommendations from the review.

LAAP was a U.S. Army Armament, Munitions, and Chemical Command (AMCCOM) installation that was used to load, assemble, and pack ammunition items. Operations began in 1942 with eight ammunition lines and one ammonium nitrate graining plant. Ammunition production ceased in August 1945 at the close of World War II and the facility was placed in a standby status. It was reactivated in February 1951 to support the Korean conflict and all ammunitions loading lines were operational including a metals forging and machining plant area known as the Y-Line Chromic Acid Etching Facility. The Y-Line was used to manufacture 155-mm projectiles. In February 1958, the installation was again placed in standby status. In September 1962, the plant was reactivated in support of the Vietnam war with four production areas used for classified ammunition items. The LAAP installation continued ammunition production for the U. S. military until 1994. In October 1997, the Y-Line facility was leased to Valentech Corporation for manufacturing of munitions for Israel.

The Area P Lagoons were in active use between 1940 and 1981. During this time, untreated explosives-laden wastewater from industrial operations was collected in concrete sumps at each of the various load line areas, hauled by tanker trucks to Area P, and emptied into the lagoons. After numerous investigations and assessments, it was determined that the nitroaromatic contamination in soils and sediments from the Area P lagoons was a major contributor to the groundwater nitroaromatic contamination.

To protect the shallow groundwater below the Area P Lagoons from leaching through nitroaromatic contaminated soil into the groundwater, an Interim Remedial Action (IRA) was

conducted in 1987 through 1990. Actions at Area P included draining and treating lagoon wastewater, soil excavation, and soil treatment by incineration. Soil in the lagoons and surrounding area was excavated until a total field-determined explosives concentration of octahydro-1,3,5,7-tetranitro-1,3,5,7-tetrazocine or high melting explosive (HMX) and hexahydro-1,3,5-trinitro-1,3,5-triazine or Research Department Explosive (RDX) less than 100 milligrams per kilogram (mg/kg) was reached. This minimum concentration was agreed upon by both the United State Environmental Protection Agency (USEPA) and the Louisiana Department of Environmental Quality (LDEQ). The IRA resulted in the incineration of 101,929 tons of soil and the treatment of 53,604,490 gallons of wastewater and rain water. The Area P Lagoons and surrounding area, were then backfilled with the incinerated soil, covered with a minimum 2-foot thick cap of compacted clay, and re-vegetated with Bermuda grass. A four-strand barbed wire fence, 4-feet in height, was installed around the cap and is posted with warning signs.

In September 1996 following completion of the IRA, a ROD was prepared. Using a baseline and ecological risk assessment prepared for Area P and six other study areas, the ROD determined that no potential human health or ecological risks are associated with the soils and therefore, No Further Action (NFA) was required. The six additional study areas include: LAAP OU-2 Burning Ground No. 5, LAAP OU-3 M-4 Waste Water Lagoon, LAAP OU-4 Burning Ground No. 8 Landfill, LAAP OU-5 Landfill No. 3, LAAP OU-6 Oily Waste Landfarm, and LAAP OU-7 Burning Ground No. 8 Pink Water Lagoons. These study areas were identified by the USEPA as the Soil/Source OU.

The September 1996 ROD for these OUs required that no remedial actions or institutional controls were required to be taken to protect human health and the environment; therefore, a FYR of the remedies for these OUs, excluding LAAP OU-1 (Area P), was not required. A FYR for Area P is necessary to ensure the area remains in the industrial use scenario because nitroaromatic contaminated soil remains on-site and prevents unlimited use and unrestricted exposure. Also, a FYR is necessary for continued verification that precipitation is not migrating through the cap into the shallow groundwater. The BG-5, BG-8, and LF-3 areas must remain under an industrial-use scenario; however, M-4 and OWL have no use restrictions.

A ROD for LAAP OU-8 was prepared in February 2000. The ROD determined that no remedial action is necessary at the Y-Line for protection of human health and the environment. A NFA remedy was selected due to the conclusions of the baseline human and ecological risk assessments determining that unacceptable exposures to hazardous substances in the soils will not occur as long as the facility remains in the industrial use scenario. Because this remedy results in leaving hazardous substances, pollutants, or contaminants on-site above levels that allow for unlimited use and unrestricted exposure, a FYR is required.

These FYRs conclude that the remedies at LAAP OU-1 through LAAP OU-8 are functioning as intended. The NFA remedy remains successful in protection of human health and environment. Although LAAP is currently being leased to the State of Louisiana, land use conditions have not changed and all discussed study areas are still in an industrial use scenario. The clay protective cover at Area P has not subsided since initial construction and the fence and warning signs remain in good condition. Some bare spots on the clay cap have remained since the 2000 FYR but do not appear to have any effect on the function of the cap. The clay cap continues to prevent downward migration of nitroaromatic concentrations from the former lagoons with evidence shown by decreasing analytical concentrations in the Upper Terrace aquifer. Lower Terrace aquifer concentrations were found to be increasing but this is interpreted to be from a downward migration of concentrations from the Upper Terrace.

FYR recommendations for LAAP OU-1 through LAAP OU-8 are a continued review of land conditions to verify that an industrial setting is maintained. To assure the protectiveness of the Area P cap IRA for the long-term, inspection and maintenance of the soil cover, fencing, and protective warning signs is also recommended to continue in association with the long-term, biannual groundwater monitoring and sampling.

The next five-year review for LAAP OU-1 through OU-7 and LAAP OU-8 will be due October 2010, five years from the due date of this report.

Five-Year Review Summary Form

| SITE IDENTIFICATION | | | |
|--|--|--|--|
| Site name (from WasteLAN): LOUISIANA ARMY AMMUNITION PLANT | | | |
| EPA ID (from WasteLAN): LA0213820533 | | | |
| Region: VI State: LA City/County: Webster Parish | | | |
| SITE STATUS | | | |
| NPL status: ⊠ Final ☐ Deleted ☐ Other (specify) | | | |
| Remediation status (choose all that apply): ☐ Under Construction ☐ Operating ☒ Complete | | | |
| Multiple OUs? [⋆] ⊠ YES ☐ NO Construction completion date: | | | |
| Has site been put into reuse? ⊠ YES ☐ NO | | | |
| REVIEW STATUS | | | |
| Lead agency: ⊠ EPA ⊠ State □ Tribe ⊠ Other Federal AgencyArmy | | | |
| Author name: Glen Landry | | | |
| Author title: Project Manager Author affiliation: Shaw Environmental, Inc. | | | |
| Review period:** 10 / 2000 to 2 / 2006 | | | |
| Date(s) of site inspection: _2_ / _16 / _2006 | | | |
| Type of review: ☐ Post-SARA ☐ Pre-SARA ☐ NPL-Removal only ☐ Non-NPL Remedial Action Site ☐ NPL State/Tribe-lead ☐ Regional Discretion | | | |
| Review number: 1 (first) 2 (second) 3 (third) . Other (specify) | | | |
| Triggering action: ☐ Actual RA Onsite Construction at OU # | | | |
| Triggering action date (from WasteLAN): _9/ _22/ _2000 | | | |
| Due date (five years after triggering action date): _9/ _22/ _2005 | | | |

^{* [&}quot;OU" refers to operable unit.]

** [Review period should correspond to the actual start and end dates of the Five-Year Review in WasteLAN.]

Five-Year Review Summary Form, cont'd.

Issues:

This Five Year Review is issued for all Operable Units for which a Record of Decision has been completed as of this date.

Recommendations and Follow-up Actions:

The No Further Action remedy at LAAP OU-1 through OU-8 remains successful because it is functioning as intended. LAAP OU-1 through LAAP OU-8 are still located in industrial use areas. Baseline risk assessments completed for each area noted that because hazardous soils were left in place, each must remain in the industrial risk scenario for contamination to pose no threat to human health or the environment.

Continued sampling of groundwater from monitoring wells located at Area P show a continued decrease of nitroaromatic concentrations in the Upper Terrace aquifer but an increase of concentrations in the Lower Terrace aquifer. This proves that the clay cap covering the Area P lagoons has remained successful in preventing precipitation from migrating into the lagoon area and further leaching contamination into the groundwater.

The next five-year review for LAAP OU-1 through OU-7 and LAAP OU-8 will be due October 2010, five years from the due date of this report, to again verify land use conditions, regulatory processes, and if necessary, remedial follow-up actions,.

Protectiveness Statement(s):

The No Further Action remedy for the LAAP OU-1 through OU-7 continues to be successful in protection of both human health and the environment. The IRA performed at Area P has been successful in protecting the shallow groundwater as RDX, TNT, and HMX nitroaromatic concentrations are decreasing in the Upper Terrace aquifer. Inspection of the cap condition, fence, and associated warning signs continue to be performed on a quarterly basis and any necessary repairs have been made. Usage of the former LAAP property, including the seven study areas, remains identified as an industrial exposure scenario.

The No Further Action remedy for OU-8 continues to be successful in protection of both human health and the environment. The area remains in an industrial use scenario and the human health and ecological risk assessments have determined that there is no unacceptable exposure to risks posed by the soils at the Y-Line.

Other Comments:

The site was transferred from the Army to the State of Louisiana as per a FOSET. Under the terms of the FOSET, the Army will continue its responsibilities of evaluating the remaining operable units, reaching Records of Decision, implementing the necessary remedial activities and continuing future Five Year Reviews in coordination with the State of Louisiana.

1.0 Introduction

This report presents the methods, findings, conclusions, and recommendations for the Third FYR for LAAP OU-1 (Area P Lagoons) and the First FYR for LAAP OU-8 (Y-Line Chromic Acid Etching Facility). The location and layout of the former LAAP facility is shown on Figure 1-1. The site is now the property of the State of Louisiana and called Camp Minden. The purpose of conducting the FYR is to evaluate the implementation and performance of the remedy selected in the Record of Decision (ROD) in order to determine if it is, or will be, protective of human health and the environment.

On behalf of the U. S. Army Environmental Center, Shaw Environmental, Inc. has prepared this FYR report pursuant to the Comprehensive Environmental Response, Compensation, and Liability Act (CERCLA) 121 and the National Contingency Plan (NCP). CERLCA 121 states:

If the President selects a remedial action that results in any hazardous substances, pollutants, or contaminants remaining at the site, the President shall review such remedial action no less often than each five years after the initiation of such remedial action to assure that human health and the environment are being protected by the remedial action being implemented. In addition, if upon such review it is the judgment of the President that action is appropriate at such site in accordance with section {104} or {106}, the President shall take or require such action. The President shall report to the congress a list of facilities for which such review is required, the results of all such reviews, and any actions taken as a result of such review.

The United States Environmental Protection Agency interpreted this requirement further in NCP, 40 CFR 300.430(f) (4) (ii) as:

If a remedial action is selected that results in hazardous substances, pollutants, or contaminants remaining at the site above levels that allow for unlimited use and unrestricted exposure, the lead agency shall review such action no less often than every five years after the initiation of the selected remedial action.

This is the third FYR for Area P and the first FYR for the Y-Line Chromic Acid Etching Facility. The initial triggering action for Area P was completion the first remedial action in October 1990. The triggering action for this third statutory FYR was the signature date of the previous FYR, September 22, 2000. The Y-Line trigger date was the signature date of the ROD in February 2000. A FYR for each area is required since contaminants remain at both sites greater than levels that allow for unlimited use and unrestricted exposure.

The final ROD for the Area P Pink Water Lagoons was completed by Environmental Science & Engineering, Inc. (ESE) in 1996 and accepted by the EPA in 1997. The first FYR was prepared by Science Applications International Corporation (SAIC) in 1995 (SAIC, 1995), and the second report was prepared by Sniffen Around, LLC (SA) in 2000 (SA, 2000). The final ROD for LAAP OU-8 was prepared by Engineering Technologies Associates, Inc (ETA), (ETA, 2000).

This FYR was performed in a manner consistent with the following USEPA guidance document:

 Comprehensive Five-Year Review Guidance, Office of Emergency and Remedial Response (5204G), EPA 540-R-01-007, OWSER No. 9355.7-03B-P, June 2001.

1.1 Purpose of Review

The purpose of this FYR is to evaluate whether the response actions undertaken in LAAP OU-1 and LAAP OU-8 are functioning as intended and remain protective of human health and the environment. An objective is also to identify and provide recommended remedies for any issues of concern associated with implemented response actions. Section 121(c) of the CERCLA of 1980, as amended by the Superfund Amendments and Reauthorization Act (SARA) of 1986, and Section 300.430(f)(4)(ii) of the National Oil and Hazardous Substances Contingency Plan mandate that a post SARA remedial action (RA) be reviewed no less often than every 5 years after initiation of the RA at sites where hazardous substances, pollutants, or contaminants remain at levels above those that allow for unlimited use and unrestricted exposure.

1.2 Site Overview

The former Louisiana Army Ammunition Plant was a military installation comprising approximately 14,949 acres of land near Doyline, Louisiana in Webster and Bossier Parishes. In 1941, the U.S. government acquired ownership of the site. LAAP was subsequently constructed and used by the U.S. Army to load, assemble, and pack (LAP) munitions and manufacture ammunition metal parts. Administrative and residential facilities occupy approximately 74 acres, 2,970 acres are devoted to production lines and mission support facilities, and 11,930 acres are woodlands. The layout of the former LAAP facility is shown on Figure 1-2. The plant is bounded by US Highway 80 to the north, US Highway 164 to the south, Dorcheat Bayou to the east and by Clarke Bayou to the west. The cities of Shreveport and Bossier City are located approximately 22 miles west of the installation and the towns of Dixie Inn and Minden are located just to the northeast. The community of Doyline is located

on the southern boundary and the unincorporated community of Goodwill is located on northern boundary.

1.3 Description and Status of Operable Units

LAAP OU-1 (Area P Pink Water Lagoons) and LAAP OU-8 (Y-Line Chromic Acid Etching Facility) are independently discussed in this FYR report. In the 1996 ROD for Area P, NFA was recommended for Area P and six other study areas (LAAP OU-1 through LAAP OU-7). The USEPA identifies Area P and the six study areas as the Soil/Source OU. Because all seven study areas received a No Further Action remedy, the history of each study area will be briefly discussed in Section 2.0. The LAAP OUs are identified as follows:

- LAAP OU-1 Area P Pink Water Lagoons (Area P)
- LAAP OU-2 Burning Ground No. 5 (BG-5)
- LAAP OU-3 M-4 Waste Water Lagoon (M-4)
- LAAP OU-4 Burning Ground No. 8 Landfill (BG-8 Landfill)
- LAAP OU-5 Landfill No. 3 (LF-3)
- LAAP OU-6 Oily Waste Landfarm (OWL)
- LAAP OU-7 Burning Ground No. 8 Lagoon (BG-8 Lagoon)
- LAAP OU-8 Y-Line Chromic Acid Etching Facility (Y-Line).

LAAP OU-1 – Following completion of the IRA at Area P Lagoons, the treated material was returned to the lagoons and capped. A baseline risk assessment determined that no potential human health or ecological risks are associated with the soils and sediments at Area P or the six other OUs (LAAP OU-2 through 7). As established by the statuary declaration of the final ROD (ESE, 1996), NFA is necessary to ensure protection of human health and the environment, but five-year reviews at Area P are to be implemented for continued remedial confirmation. The NFA condition is dependent upon the industrial-use scenario (except M-4 and OWL) as specified in the ROD.

LAAP OU-8 – As established in the ROD (ETA, 2000), no remedial action is necessary to ensure protection of human health and the environment at Y-Line Chromic Acid Etching Facility soils under an industrial use scenario. The baseline human health and ecological risk assessments concluded that unacceptable exposures to hazardous substances will not occur at the Y-Line facility soils in the industrial use scenario. Because this remedy results in hazardous substances, pollutants, or contaminants remaining on-site above levels that allow for

unlimited use and unrestricted exposure, a FYR is required to demonstrate that the conditions of the ROD are still being met.

As of January 2005, the facility was transferred to the State of Louisiana (now called Camp Minden) and the use of former LAAP areas remain as military/industrial as specified in the RODs, and therefore meet the NFA recommendation.

2.0 Site Background

This section provides brief descriptions of the location, history, characteristics, and past studies pertaining to the areas encompassed by the former LAAP site as a whole and LAAP OU-1 through LAAP OU-8. Detailed and comprehensive background information concerning the site is contained in the previously submitted Feasibility Study (FS) (ESE, 1993) and earlier investigative reports. Tables 2-1 and 2-2 present a chronology of site events at Area P Lagoons and the Y-Line Chromic Acid Etching Facility, respectively.

2.1 Site History

The primary function of LAAP as a U.S. Army Armament, Munitions, and Chemical Command installation was to load, assemble, and pack ammunition items. Under contract with Silas Mason, Co., plant operations began in 1942 with eight ammunition lines and one ammonium nitrate graining plant. Ammunition production ceased in August 1945 at the close of World War II and the facility was placed in standby status. Under contract to Remington Rand Inc, the facility was reactivated in February 1951 to support the Korean war. All ammunitions loading lines were operational as was the metals forging and machining plant. The Y-Line began operation in 1951 and was used to manufacture 155-mm projectiles. The installation was again placed in standby status in February 1958. The plant was reactivated in September 1962 in support of the Vietnam conflict with Sperry Rand Corporation as the operating contactor. Four production areas were reactivated for classified ammunition items. In 1975, Thiokol Corporation assumed the contract from Sperry Rand Corporation and operated the plant until 1996. Ammunition production operations ceased in 1994 (Shaw, 2004). In October 1997, Y-Line was leased to Valentech Corporation for manufacturing of munitions for Israel.

During manufacturing of munitions for the U. S. Army, the primary functions of LAAP as an Industrial Operations Command installation were as follows (ETA, 2000):

- Loading, assembling, and packing (LAP) of ammunition items;
- Manufacture of ammunition metal parts;
- Operation and maintenance of active facilities in support of current production operations;
- Maintenance and/or layaway of standby facilities (including any machinery and package lines and production equipment packages received from industry or other government installations.

Historically, the working population of LAAP exceeded 7,000 people during high production periods. Currently, the Louisiana Army National Guard (LAARNG) staffs approximately 100 people at Camp Minden. Less than 100 workers work at the areas leased to commercial businesses.

2.1.1 LAAP OU-1, Area P Pink Water Lagoons

Area P consisted of 16 unlined lagoons of approximately 25 acres in size and is located in the south-central portion of the plant (Figures 1-2 and 2-1). The Area P Lagoons were in active use between 1940 and 1981. During this time, untreated explosives-laden wastewater from industrial operations was collected in concrete sumps at each of the various load line areas, hauled by tanker trucks to Area P, and emptied into the lagoons. The wastewater is now listed as hazardous waste according to 40 CFR 261.32, Waste from Specific Source, and classified "K047-Pink/Red water from Trinitrotoluene (TNT) Operations" (SAIC, 1995).

After numerous investigations and assessments, it was determined that the nitroaromatic contamination in soils and sediments from the Area P lagoons was a major contributor to the groundwater nitroaromatic contamination. In 1988, IT Corporation (IT) began an IRA of the Area P Lagoons. Remediation was conducted by draining and treating wastewater in the lagoons, excavating the soil from the lagoons and adjacent areas, and treating the soil in an incinerator to destroy the explosives. Soil in the lagoons was excavated until a total field-determined explosives concentration of 100 milligrams per kilogram (mg/kg) or less of HMX and RDX was achieved. The incineration of 101,929 tons of soil and the treatment of 53,604,490 gallons of wastewater and rain water collected within the 16 former pink water lagoons was completed in 1990. Area P was then backfilled with the incinerated soil, capped, and re-vegetated with Bermuda grass (SAIC, 1995).

The lagoons were covered with a minimum 2-foot thick compacted cap of uncontaminated clay soil from Area P and a nearby borrow pit on LAAP. The remediation of the site increased the elevation of the lagoon area above the surrounding topography to promote surface drainage. Drainage is to the west and south, matching the prevailing drainage in that area. After periods of heavy precipitation, most of the runoff from Area P drains to an Unnamed Ditch located south of Area P. This ditch runs west along the plant boundary to Caney Creek before leaving the plant (SAIC, 1995).

The clay cap covers not only the lagoons but all of the original Area P. It is compacted to at least 90 percent of the standard Proctor density for the material used. The cap is covered with 4-inches of topsoil and has a slope of at least 1 percent over the lagoons (SAIC, 1995). A four-strand barbed wire fence, 4-feet in height, is installed around the cap and the area is posted with signs reading "Area P Decontamination Zone".

2.1.2 LAAP OU-2, Burning Ground No. 5

BG-5 is located on the eastern-central side of the former LAAP facility (Figure 1-2). Open burning of explosives was conducted at BG-5 from approximately 1947. By 1955, the burning ground consisted of at least six burning cages and several detonation areas encompassing approximately 4.5 acres. In 1966, this study area consisted of three raised earthen berms sloping toward a concrete basin on the western side of the site. Rain falling on the burn pads flowed to the basin. The rainwater that had collected in the concrete basin was treated in a wastewater treatment system on the installation and discharged. This basin was taken out of service, dismantled, and removed in 1983. Underground detonation of explosive wastes has been conducted since 1986. Because BG-5 is still active, there is only sparse vegetation at the study area. A portion of the study area slopes to a sand pit and some detonation depressions are visible (ESE, 1996).

During three investigative studies conducted between 1982 and 1989, RDX, HMX, tetryl, 2,4,6-trinitrotouleune (TNT), 1,3,5-trinitrobenzene (TNB), 2,4-dinitrotolune (DNT), and 2,6-DNT were detected in surface and subsurface soils at BG-5. A total of 57 soil samples were collected from 20 locations at a maximum depth of 14 feet below ground surface (bgs). Concentrations of nitroaromatics detected in BG-5 soil samples ranged from 0.6 to 100 milligrams per kilogram (mg/kg) with RDX present at the highest concentrations. Soil samples were located in areas most likely to contain the highest concentrations of explosive chemicals and thus, those areas most likely to pose potential unacceptable risks and contribute site-related constituents to the groundwater were characterized (ESE, 1996).

2.1.3 LAAP OU-3, M-4 Wastewater Lagoon

M-4 is located on the western side of the former LAAP facility, immediately north of M-1 the inert storage warehouse (Figure 1-2). M-4 is an approximate 0.2 acre lagoon that received wastewater from an associated manufacturing facility. The facility was in use during the 1960s through the early 1990s for the manufacture of ammunition metal parts including the machining and metal plating of grenade components. The unlined lagoon was used from 1962 to 1964 to receive treated wastewater from the electroplating operation. This wastewater contained cyanide, cadmium, chromium, and zinc. As a result of past industrial activities, subsurface soils around the lagoon contain cyanide in concentrations ranging from non-detect to 1.91 mg/kg. However, cyanide was only detected in two of the eight boring sampled. The lagoon is still present and continually contains water (ESE, 1996).

In 1986, two surface water and five sediment samples were collected from the interior of the M-4 lagoon. These samples were analyzed for the presence of metals. Metals were not detected in the surface water or sediment samples. Additional soil samples were subsequently collected at the M-4 Wastewater Lagoon during an investigation in 1989. During the

investigation, a total of 24 soil samples were collected from eight soil borings from a maximum depth of 15 feet. These sample locations were situated primarily north and east of the M-4 lagoon. Samples were collected from areas most likely to pose potential unacceptable risks and contribute site-related constituents to the groundwater. Samples collected from the lagoon sludge were analyzed for the following inorganic constituents: cyanide, arsenic, barium, cadmium, chromium, lead, and mercury. The only constituent detected in significant concentrations was cyanide (1.82 to 4.85 mg/kg). No metals or cyanide were detected in M-4 Wastewater Lagoon soil samples (ESE, 1996).

2.1.4 LAAP OU-4, Burning Ground No. 8 Landfill and LAAP OU-7, BG-8 Lagoons

BG-8 Landfill and BG-8 Lagoons are located on the southern boundary on the eastern side of the former LAAP facility (Figure 1-2). The BG-8 area is a 60-acre tract that was used as a burning ground for primarily non-explosive material from the 1950s until some time in the 1970s and also for disposal of sanitary wastes (i.e., domestic sewage) and industrial wastes (waste residue from industrial processes such as used oils, wastewater treatment sludges, etc...). Backfilling of the area was conducted from 1970 through December 1987. The landfill was closed in 1988 per closure requirements issued to LAAP by the LDEQ Solid Waste Division. According to the closure requirements, the BG-8 Landfill was covered with "a compacted clay cap to a depth of 24-inches." The closure requirements also specified that the cap should be capable of supporting vegetation. The site supports a well-established grass cover and no evidence of prior activities remain (ESE, 1996).

Investigation activities were conducted at the BG-8 Landfill/BG-8 Lagoon area between 1982 and 1990. A total of 104 soil samples were collected from 33 locations at depths of 0, 5, 10, and 15 feet below ground surface (bgs). These samples were collected at the landfill and lagoon in areas most likely to contain the highest concentrations of RDX, HMX, and volatile organic compounds (VOCs), thus characterizing the areas most likely to pose unacceptable risks and contribute site-related constituents to the groundwater (ESE, 1996).

Concentrations of RDX and HMX in surface soil samples ranged from non-detect to 48.32 mg/kg with RDX (48.32 mg/kg) present at the highest concentration. Lead was also present in soil samples at concentrations ranging from 12.21 to 48.32 mg/kg. Concentrations of constituents dropped significantly with depth. The only explosive compound detected at the 5-foot interval was HMX at 1.3 mg/kg. No explosive chemicals or metals were detected at either the 10-foot or 15-foot bgs intervals (ESE, 1996).

2.1.5 LAAP OU-5, Landfill No. 3

LF-3 is located approximately in the center of the former LAAP facility (Figure 1-2). LF-3 originally consisted on nine former pink water lagoons that covered an area of 7.5 acres. The

lagoons were used for disposal of pink water beginning in the mid 1950s and ending sometime in the late 1960s. The lagoons were then used as landfill for non-explosive material including building debris. The landfill operations were discontinued approximately in the 1970s. The LF-3 study area was then abandoned with no formal closure. Currently, large trees are present in the area of the former lagoons (ESE, 1996).

From 1982 to 1989, three investigations collected soil samples from the LF-3 study area. A total of 44 soil samples were collected from 14 locations from a maximum depth of 40-feet bgs. Twelve of the sample locations were at LF-3 while two of the locations were immediately north of the area. Areas most likely to pose potential unacceptable risks and contribute site-related constituents to the groundwater were characterized. No explosive chemicals were detected in the soil samples from LF-3 (ESE, 1996).

2.1.6 LAAP OU-6, Oily Waste Landfarm

The OWL is located north of LF-3, immediately southeast of the Y-Line area (Figure 1-2). In 1952, metal ammunition parts began production from the Y-Line Chromic Acid Etching Facility. From early 1960 to late 1975, a series of three pits were used for the treatment of oily residues generated from the production process. These pits encompassed an area of approximately 4 acres. These residues were allowed to settle in the oil pits after settling agents had been added. The water resulting from the settling process were allowed to flow over the land surface into Boone Creek. The settled residues (sludge) were collected and worked into the soil in the surrounding area. In 1975, the pits were filled in with clean soil. As stated in the ROD, the OWL was barely discernable from the surrounding area as there is no surface expression of the former pits and the area was overgrown with shrubs and brush (ESE, 1996).

As a result of the use of the three pits and sludge disposal (landfarming) activities, the surface and subsurface soils were suspected to contain metal chemical contaminants. In 1989 and 1990, soil samples were collected at the OWL during two investigations. A total of 76 soil samplers were collected from 21 locations from a maximum depth of 15-feet bgs. Fourteen of these sample locations were situated within the former landfarm area and 10 of these locations were situated directly east of the landfarm area. These areas were suspected to exhibit the highest concentrations of VOCs and metals. These areas were determined to be the most likely to pose potential unacceptable risks and contribute site-related constituents to the groundwater. Concentrations of arsenic and lead in OWL soil samples ranged from 1.2 to 18 mg/kg with lead being present at the highest concentrations. No VOCs were detected in OWL soil samples (ESE, 1996).

2.1.7 LAAP OU-8, Y-Line Chromic Acid Etching Facility

The Y-Line Chromic Acid Etching Facility is located in the north-central portion of the former LAAP facility approximately 1.5 miles east of the Administration Area (Figure 1-2). The Y-

Line was a former metal parts manufacturing facility and consists of Building 2600. The facility was constructed during the Korean War (1952-1953) and houses the assembly line for forging, machining, and painting 155 mm shells. Shell forging operations occurred at the east end of the building; shell machining and welding in the central portion; and paint preparation, painting, and chromic acid etching in the west end of the building (Figure 2-2).

The chromic acid etching facility, located in the west end of Building 2600, used a chromic acid bath to etch metal bands that had been welded onto the ends of 155 mm shells. This etching served as a quality assurance function to determine if the metal bands were properly adhered to the shell. Also located in the west-end of the building were two Jack Miller machines that phosphatized the shells in preparation for painting. The Jack Miller machines consist of elongated tanks that enclose a moving mechanical rack. A weak chromic acid solution was used as a rinse in the process, and excess solution was cycled into floor sumps at the west end of each machine. These chromic acid etching and rinse operations bean in the early 1960s and continued until production ceased in 1994. Two spills of chromic acid are reported to have occurred; one October 28, 1986 and one November 23, 1987 (ETA, 2000).

The reported spill in October 1986 involved a release of chromic acid in the northwest corner of Building 2600. The release consisted of seepage of approximately 50-gallons of chromic acid from cracks in the dock retainer wall along the north side of the Y-Line facility. It was believed that chromic acid leaked or spilled from the etch bath and entered the foundation soils beneath the building floor. The solutions then seeped through the cracks in the dock retainer wall to affect surrounding soils (ETA, 2000).

The second release from the Y-Line facility was discovered on November 23, 1987 and consisted of seepage of chromium-bearing liquid again apparently from cracks in the dock retainer wall located north of the Y-Line facility. The chromium-bearing liquid entered the foundation soils beneath the floor as the result of spills, washdown of parts, and chromium mist associated with the Etch Facility. Once the seepage was noticed, PVC piping was installed through the retainer wall to collect water and/or liquids in the foundation soils and route the fluids into a catchment tank. Approximately 300 gallons of fluid were reported to have been collected. The fluid was analyzed and found to contain a concentration of 13.2 parts per million (ppm) of hexavalent chromium. All fluids were subsequently treated by an on-site wastewater treatment system (ETA, 2000).

As stated in the February 2000 ROD, there was also evidence that chromium was released into foundation soils beneath other parts of Building 2600. Green staining was apparent along many cracks and seams in the foundation wall along the north, south, and west sides of the building. The green stains were thought to be from precipitated chromium and/or copper. The staining suggested that foundations soils beneath the building contained metal bearing waters

that may have subsequently leaked into the surface soils surrounding the building by way of cracks in the foundation floor/walls (ETA, 2000).

The high velocity exhaust fans on the roof of Building 2600 were used to vent mists and fumes from the Jack Miller machines. The rack passes the shells through several enclosed spray stations that clean or prepare the 155-mm shells prior to painting. A weak chromic acid solution was used as a rinse in the process, and excess solution was cycled into floor sumps at the west end of each machine (Figure 2-2). These chromic acid etching operations began in the early 1960s. The metal parts of the exhaust fans were stained with a green residue. This staining was thought to be due to the presence of chromium and/or copper precipitants. While conducting the RI soils investigation (ESE, 1987), it was assumed that if metal-bearing fumes were emitted from the exhaust fans on the roof of the building, dispersion along prevailing wind directions would have spread metal contamination to the surface soils surrounding the west end of the Y-Line Facility (ETA, 2000).

2.1.8 Preliminary Investigations

A series of investigations and studies have taken place at the former LAAP facility to evaluate the potential for, and extent of, contamination from waste management activities at the installation. An Installation Assessment Study was conducted by United States Army Toxic and Hazardous Materials Agency (USATHAMA) in 1978 that presented findings which indicated potential contamination derived from explosive wastes at several locations. These locations included explosive loading areas, unlined waste ponds, pink water leaching ponds, abandoned landfills, and burning grounds (USATHAMA, 1978).

On February 10, 1989, a Federal Facilities Agreement (FFA) was signed for LAAP which established objectives, responsibilities, procedural framework, and schedules for remediation. Thus, remediation at LAAP is being conducted pursuant to the CERCLA, as amended by the SARA and NCP requirements, with regulatory coordination by LDEQ and the USEPA (Shaw, 2004).

On March 31, 1989, due to nitroaromatic groundwater contamination from the Area P Pink Water Lagoons, LAAP was placed on the NPL with a Hazard Ranking Score of 30.60.

A Remedial Investigation/Feasibility Study (RI/FS) was conducted at seven identified study areas: Area P, BG-5, LF-3, OWL, BG-8 Landfill, BG-8 Lagoon, and M-4. Area P was determined sufficiently contaminated to require an IRA due to nitroaromatic contaminated soil, sediment, and water. Over 100,000 cubic yards of explosives-contaminated soil and over 50,000,000 gallons of wastewater were treated in 1989 and 1990. With the completion of the IRA at Area P, the Army negotiated a no further action ROD for the seven study areas in the Soil/Source OU. A ROD was approved and signed in March 1997 supporting no further action

for the anticipated land uses except for completion of a FYR for Area P only. It was determined that contamination in site-wide groundwater would be dealt with as a separate operable unit (LAAP OU-10) (ETA, 2000).

Field work for a separate remedial investigation at the Y-Line was completed in November 1996. The report concluded that no further action is required for the soils/sources at the Y-Line. Other related investigations of the Y-Line Facility included (ETA, 2000):

- Remedial Investigation, (ESE, 1987)
- Updated Remedial Investigation, (Weston, 1989)
- Geohydrologic Study No. 38-26-K968-91, (USAEHA, 1991a,b)
- LAAP Feasibility Study, Final Comprehensive Remedial Investigation, (ESE, 1992)
- Final Remedial Investigation, Y-Line Chromium Etching Facility, LAAP, (Woodward-Clyde Federal Services, 1996)
- Follow-on Investigation of the Y-Line at the LAAP, (ETA, 1997).

In February 2000, ETA prepared a ROD for the soils of Y-Line (ETA, 2000). The selected remedy of NFA was determined appropriate for Y-Line facility soil. No further remedial action is necessary under the industrial use scenario to ensure protection of human health and the environment but, because hazardous substances, pollutants, or contaminants remain on-site that do require restricted use and restricted exposure, a FYR shall be completed to assess scenario conditions.

2.2 Site Characteristics

2.2.1 Surface Water and Topography

All surface water runoff from the installation exits along the southern boundary by four natural streams that originate north of the plant (Figure 1-2). Bayou Dorcheat forms the eastern boundary of the site, while Clarke Bayou forms the western boundary. Boone Creek and its tributaries drain the eastern and central portions and flow into Bayou Dorcheat. Caney Branch and the man-made Unnamed Ditch drain the western portions then flow into Clarke Bayou.

Both Clarke Bayou and Bayou Dorcheat flow into Lake Bistineau south of the facility (Shaw, 2004).

Area P is located in the center of a broad topographic high that forms a drainage divide between Clarke Bayou, 2.5 miles to the west, and Boone Creek, 2.5 miles to the east. Surface drainage predominantly flows radially to the west-southwest and to the east. Most of the

surface water runoff from Area P has been directed via man-made levees and ditches to tributaries of Clarke Bayou to the southwest; however, some of the runoff to the southeast of Area P can flow toward Boone Creek. Surface drainage to the north and northwest is poor and standing water has been observed (Weston, 1989).

The Y-Line is located on a broad ridge that is bounded to the north and south by two unnamed tributaries that drain to the east/southeast into Boone Creek. Boone Creek is approximately 3000 feet east of the Y-Line. Surface water runoff on the north side of Building 2600 is routed into man-made ditches to the unnamed tributary approximately 1000 feet north. Surface water runoff on the south side of the Building is routed into man-made ditches to the unnamed tributary approximately 2000 feet south.

Water treated in Building 2628 is discharged into the northern ditch system via a permitted waste water outfall. The water is tested and discharged under a Louisiana Department of Environmental Quality (LDEQ) Waste Water Discharge Permit and a USEPA National Pollutant Discharge Elimination System (NPDES) permit.

2.2.2 Hydrogeologic Setting

The hydrogeologic model at the installation consists of three water-bearing units (Upper Terrace aquifer, Lower Terrace/Sparta Sand aquifer, and the Wilcox-Carrizo aquifer) and one confining unit (Cane River Formation). The shallow groundwater system includes the Upper Terrace aquifer and the Lower Terrace/Sparta Sand aquifer while the deep groundwater system is made of the Wilcox-Carrizo aquifer. The deep groundwater within the Wilcox-Carrizo is separated by confining beds of the Cane River Formation. On the west side of LAAP, the Cane River Formation is not present and the Lower Terrace sands rest unconformably on the Wilcox-Carrizo sands (Shaw, 2004).

The streams at the base drain not only the surface runoff but also groundwater from both the Upper and Lower Terrace aquifers. The stream erosional valleys truncate the Lower Terrace/Sparta Sand aquifers. Clarke Bayou on the west and Bayou Dorcheat on the east form effective flow boundaries for the Upper Terrace aquifer, and to some extent the Lower Terrace/Sparta Sand aquifer (Shaw, 2004).

Shallow Water-Bearing Units. The Terrace aquifers, or Prairie Complex, consist of Pleistocene fluvial sediments deposited by the ancestral Red River. Holocene alluvium is found along the valleys of the streams and bayous that drain the facility. The Terrace is divided into the Upper Terrace and Lower Terrace aquifers that are hydraulically interconnected in some areas. Recharge to these aquifers occurs directly from precipitation. Terrace aquifer production wells are not present at the site, but some homeowner wells in the area are screened in the alluvium. The flow of the Terrace

aquifer generally follows the topography and surface water drainage features. Caney Branch, Boone Creek, and the other creeks on the property receive groundwater discharge, as well as precipitation runoff, from the Terrace aquifers (Shaw, 2004).

The Sparta Sand aquifer is directly below the Terrace aquifer, but is limited to the eastern portion of the plant. The Sparta Sand Formation origin is fluvial-deltaic, deposited by the ancestral Mississippi River, and consists of non-marine massive sands, silty sands, and occasional lignite shale. The town of Minden, northeast of the plant, uses the Sparta Sand as a principal source of drinking water. The Sparta Sand aquifer exists in both unconfined and semi-confined conditions. The Sparta Sand is in hydraulic communication with the overlying Terrace aquifer. Recharge to the Sparta Sand occurs from precipitation at outcrop areas and infiltration from the overlying Terrace aquifer (Shaw, 2004).

Confining Unit. The Cane River Formation is a low permeability marine clay unit confining the underlying Wilcox-Carrizo sand. A sandy unit of thinly-bedded fine-grained sand and silt is present near the middle of the Cane River Formation. The Cane River Formation varies in thickness from 200 to 300 feet. The Cane River is also a lower hydrogeologic boundary to the Terrace and Sparta Sand aquifers (Shaw, 2004).

Deep Water-Bearing Unit. The Wilcox-Carrizo aquifer includes the Wilcox Group and Carrizo Sand. The Upper Wilcox Group consists of massive continuous sand beds and subcrops beneath the western quarter of the site up to thicknesses as great as 550 feet. The Wilcox-Carrizo aquifer is an important drinking water and industrial use aquifer in northwest Louisiana (as well as a large portion of eastern and central Texas). The aquifer is recharged from rainfall in the outcrop areas and from the overlying alluvial sediments. The base itself, Doyline, Goodwill, Dixie Inn, and other nearby communities use this aquifer for potable water supply. The former LAAP facility also uses surface water from the Dorcheat Bayou for potable water (Shaw, 2004).

2.2.2.1 Area P Lagoons

Unconsolidated sedimentary deposits that include the Upper Terrace aquifer, Lower Terrace aquifer, and the Cane River Formation underlie Area P. The Sparta Sand has been described at Area P in earlier reports but later examination concluded that the Sparta Sand was not present (ESE, 1996). A total of 66 monitoring wells, 34 screened in the Upper Terrace aquifer and 32 screened in the Lower Terrace aquifer, are present at Area P. Based on site-wide groundwater contour maps, a groundwater flow divide is present through the middle of Area P, with groundwater flow generally in a west-southwest direction with some groundwater flow toward the east.

2.2.2.2 Y-Line Chromic Acid Etching Facility

Similar to Area P, unconsolidated sedimentary deposits are present but at the Y-Line, data from boring logs interpret the Upper Terrace and Lower Terrace aquifers as a single hydrologic unit. A total of 22 monitoring wells are associated with the Y-Line. Based on site-wide groundwater contour maps, groundwater flow at the Y-Line is from west-northwest to east-southeast. The downgradient flow to the east-southeast of the Y-Line is toward Boone Creek and an unnamed tributary to Boone Creek.

2.2.3 Current and Projected Uses of Former LAAP, Area P, and Y-Line

Former LAAP. The area surrounding former LAAP is primarily rural with several small towns located in the near vicinity. Based on 2004 U.S. Census Bureau population estimates, 198,675 people reside in Shreveport and 59,611 in Bossier City. Both cities are located approximately 20 miles to the west. The town of Minden (estimated population 13, 281) is approximately 2 miles northeast of the installation while the closest town, south and immediately adjacent to the facility, is the village of Doyline with a population of approximately 832 people.

The LAAP installation was transferred to the Military Department of the State of Louisiana in January 2005, and is now call Camp Minden. Proposed legislation requires the State to "maintain at least 13,500 acres . . . for the purpose of military training, unless the [Army] Secretary determines that fewer acres are required for such purpose." In addition, legislation requires the State of Louisiana to "assume the rights and responsibilities of the Army under the ARMS agreement between the Army and the facility use contractor . . . in accordance with the terms of such agreement in effect at the time of conveyance." Based on the legislation, it is expected that the State will continue to use the majority of the LAAP property for military training and the remaining LAAP property for commercial/industrial activities (LAAP, 2004a and 2004b).

The Armaments Retooling Manufacturing Support (ARMS) program allowed the federal government to market its industrial sites as commercial entities to private contractors. The areas of the former LAAP involved in the ARMS program included the following:

| • (1) Administration area | 54 acres | 33 buildings |
|--|-----------|---------------|
| • (2) B Maintenance area | 58 acres | 43 building |
| • (3) Lines C, D, E, G, H, J, K, and S | 565 acres | 312 buildings |
| • (4) Storage facilities L and M | 238 acres | 246 buildings |
| • (5) Part operation areas Y and N | 110 acres | 43 buildings |

(6) Misc. Areas O, P, W, and STP 122 acres 13 buildings
(7) Test Areas CPG, T-7, and EWI 28 acres 6 buildings
(8) Burning grounds BG-5, -8, and DA-9102 acres 7 buildings
(9) 3 Landfills 7 acres 0 buildings

These properties have been transferred to the State of Louisiana under a Finding of Suitability for Transfer (FOST) (LAAP, 2004a). The remaining areas of LAAP were also transferred to the State of Louisiana under a separate Finding of Suitability for Early Transfer (FOSET) (LAAP, 2004b).

Area P. A four-strand barbed wire fence is present to demarcate Area P. The area is posted with signs reading "Area P Decontamination Zone." Access to the cap area is restricted to authorized personnel only. Besides routine maintenance of the land (grass mowing and fence repair), no industrial, commercial, private, or public activities at the former Area P Lagoons are taking place.

Y-Line Chromic Acid Etching Facility. All US military LAP and manufacturing operations at the LAAP facility were discontinued in 1994. In October 1997, the Y-Line was leased to Valentech Corporation for manufacturing of munitions for Israel. The site remains under an industrial-use scenario.

3.0 Prior Review Protectiveness Statement and Recommendations

The second FYR report of Area P was finalized in September 2000 (SA, 2000). This section provides a brief overview of the statements regarding remedial actions' protectiveness and recommendations that were presented in the second FYR for Area P. Also provided is a brief overview of the responsiveness summary from the February 2000 ROD for the Y-Line Facility Soils. Detailed discussions concerning the status of recommendations, any follow-up actions, and implemented follow-up actions are contained in subsequent sections of this report.

3.1 Prior Area P FYR Protectiveness Statement

With regard to remedial actions' protectiveness, the second FYR for Area P (SA, 2000) concluded that, "The Remedy is protective because the remedial action at Area P (operable unit) protects human health and the environment. The Interim Remedial Action removed 97% of the source material. Continued monitoring of the groundwater shows an overall reduction in contaminants."

3.2 Prior Area P FYR Recommendations

No major recommendations or follow-up actions for the cap maintenance of Area P were identified but a recommendation for continued monitoring of groundwater for verification of contaminants migration was made. Groundwater issues are currently being addressed in the site-wide groundwater investigation, but analytical results from 16 selected wells are presented in Section 5.5.3 to characterize the contaminant plume status. Minor recommendations from the second FYR include the following (SA, 2000):

- Better records of site inspections and maintenance activities should be kept.
- Grass should be planted on the bare areas, and topsoil or mulch should be used if needed.
- Topsoil should be added around monitoring wells GO109 and GO110 to fill in small eroded areas.
- The fence around Area P should be cleared of brush and mended where needed.

3.3 Prior Y-Line Chromic Acid Etching Facility ROD Summary

The baseline human health and ecological risk assessments both indicated that unacceptable exposures to hazardous substances will not occur from the Y-Line Facility soils as long as the area remains in the industrial-use scenario. The ROD recommended No Further Action (ETA,

| 2000). Because no further action was selected as the remedial alternative and hazardous soils do remain on-site above levels that allow for unlimited use and unrestricted exposure in the industrial use scenario, a FYR assessing use of the land is required. | | | |
|--|--|--|--|
| | | | |
| | | | |
| | | | |
| | | | |
| | | | |
| | | | |
| | | | |
| | | | |
| | | | |

4.0 Five-Year Review Process and Findings

This FYR consisted of the following activities: notification and involvement of stakeholders, review of existing and relevant documentation and data, identification and review of recent and new information, assessment of site conditions, and preparation of this report.

4.1 Administrative Components

This FYR was prepared by Shaw under contract for the USAEC. The following individuals from Shaw conducted technical tasks and report preparation:

David Kessler, PG Geologist

Kyle Kirschenmann, PG Geologist

Glen Landry, PE Engineer, Manager

4.2 Community Notification and Involvement

A notice regarding the forthcoming FYR was placed in the Minden Press Herald newspaper in February 2006. No public input was received. The draft and final versions of this FYR report will be available in the public repository located at Administration Area on the former LAAP. Hard copies of documents and correspondence from previous years are physically located at the repository, along with the entire administration record. Hard copies of the administration record are also located and maintained by the USAEC at the Aberdeen Proving Ground in Maryland. In addition, the LAAP repository is maintained with electronic copies of the administrative record at two local libraries; Webster Parish Library in Minden and the Doyline Branch Library in Doyline.

After the FYR report becomes final and includes site inspection results, public comments and suggestions, and the report is signed by lead agency personnel, the community will again be notified that the FYR process has finished and is available for review. A final notice will be published in the Minden Press Herald newspaper. Public comments received on this report and actions taken to address any such comments, titled Responsiveness Summary, will be included in Appendix A. Responses to reviewer comments are enclosed in Appendix B.

4.3 Documentation and Data Reviews

Area P. Reviews of relevant documents including the ROD, previous FYR reports, the 1992 Maintenance Plan, and monitoring data reports were conducted as part of this FYR. As mentioned in the ROD and previous FYR reports, as agreed upon by both the USEPA and

LDEQ, an IRA was conducted at Area P to protect the shallow groundwater. Soil and sediment with HMX and RDX concentrations greater than 100 mg/kg were removed and water in the lagoons was treated and properly disposed, either on-site or off-site depending on the media. Groundwater at the former LAAP installation has been designated a separate OU for investigation, assessment, and if needed, remediation efforts. No changes in local, state, or federal regulations were found that would prohibit the cap on Area P from protecting the environment.

Y-Line. Reviews of relevant documents including the FS, ROD, and monitoring data reports were conducted as part of this FYR. Remediation levels identified in the ROD were also reviewed, and Applicable or Relevant and Appropriate Requirements (ARARs) and toxicity factors were checked for updates.

4.4 Site Inspection

The last site inspection of Area P that this report will present was conducted on November 18, 2005. Continued operation and maintenance (O&M) and corrective action contracts to maintain the remedy in accordance with the approved O&M Plan for Area P is administered by USAEC. The Site Inspection Checklist and photographs of each area are located in Appendix C.

Area P. During quarterly groundwater level gauging, the remedy at Area P is inspected (e.g. soil cap, protective soil cover, protective warning signs, and drainage structures) in accordance with the approved maintenance plan (USATHAMA, 1992). During the last 2005 O&M inspection (November 18, 2005), the remedy was reported to be functioning as intended, with only minor deficiencies noted. The site inspection log book for Area P from 2000 through 2005 is included in Appendix D.

Y-Line. The ROD for the Y-Line only requires that the facility be used for industrial purposes to meet the No Further Action remedy. The Site Inspection Checklist and photographs of the area are also located in Appendix C.

4.5 Interviews

Interviews were conducted with the following people as part of this FYR to obtain additional information and public insight concerning the site. The interviewees raised no major issues, and all agreed the Area P IRA was successful. Interview records are contained in Appendix E.

- Mr. Bartolome J. Cañellas, EPA Region 6, Project Manager for LAAP site.
- Mr. Steve Flowers, Environmental Program Manager/IT Systems Manager for Valentech Systems, Inc., former LAAP Environmental Affairs Manager.

- Mr. Dallas Garner, Retired LAAP employee, former LAAP planning department employee for 30 years.
- Mr. John Halk, Louisiana Department of Environmental Quality, Environmental Scientist Manger.
- Mr. Danny Harrelson, USACE, Co-author of natural attenuation study conducted at LAAP.
- Mr. Brad King, Louisiana Army National Guard, LAAP Environmental Projects Oversight Manager.
- Colonel Ron Stuckey, Camp Minden Louisiana Army National Guard, Commander
- Mr. Doyle Williams, consultant at Engineering Environment, Inc., Army Environmental Center LAAP technical lead for 35 years.

Comments received included:

- Mr. Harrelson believed that continuity of subcontractors would have resulted in a more efficient cleanup and could have saved effort and time.
- Mr. Flowers believes that there is enough historical data collected from the remediation program that it can now be reasonably concluded within the year.

 Long-term groundwater monitoring should be sufficient to allay anyone's concerns regarding potential contamination.
- Mr. Halk added that it was his desire to work with the new owner of the LAAP facility to continue to address the environmental issues at the site and continue the cooperation of all parties in the future. It is important that all parties understand their respective roles so that environmental issues are dealt with in a sound manner.
- Col. Stuckey indicated he had some concerns about some house keeping issues in the Area N scrap yard and in a drainage ditch in Area F.

5.1 Remedial Objectives

The objective of the IRA was complete removal of all contaminated soils and sediment containing HMX and RDX with concentrations greater than 100 mg/kg from the Area P lagoons. The 100 mg/kg limit was established and approved by the EPA and LDEQ. The purpose of the IRA was to prevent further leaching of nitroaromatic compounds from the lagoon soil and sediment into the shallow groundwater. No cleanup of groundwater was required by the IRA. Groundwater contaminant issues for the LAAP OU-1 through OU-8 and the entire site will be addressed in the Groundwater OU.

5.2 Remedy Selection

To further characterize the potential current and future threats to human health and the environment posed by remaining nitroaromatic compounds, a baseline risk assessment and an expanded risk assessment were conducted. Results of the risk assessment concluded that no potential human health or ecological risks are associated with the soils at Area P as long as the site remains in an industrial type scenario. Since the risks assessments determined that remaining soils did not pose an unacceptable risk to human health and environment and was a cost effective remedial alternative, the FS considered only No Further Action as the clean-up alternative (ESE, 1993).

In September 1996, the Soil/Source OU ROD (LAAP OU-1 through LAAP OU-7) was signed by the USEPA and LDEQ. The remedy for Area P included placement of the cap/soil cover to satisfy the remedial objective, periodic operation and maintenance (O&M) inspection, maintenance, and repair of the cover to assure that exposure to remaining contaminated soil and contaminant migration to groundwater would not take place.

5.3 Remedy Implementation

The initial remedial action at Area P began in 1987. Activities began with the collection of 24 soil and sediment samples from 19 locations followed by excavation and treatment of lagoon soil and sediment by incineration, and treatment of lagoon water and wastewater generated during IRA activities prior to discharge. During and after excavation activities, a total of 345 soil samples were collected from the areas to confirm that all soil with HMX and RDX concentrations greater than 100 mg/kg had been removed. The IRA was determined to be a success as 267 samples from the total of 345 samples showed non-detectable levels of explosives compounds. The remaining 78 samples revealed HMX and RDX analytical concentrations of 91 mg/kg or less (ESE, 1996).

After the excavated soil and sediment was incinerated, the treated ashes were returned to the excavated lagoons to fill in the excavations. The filled lagoons and surrounding area (area noted as Area P), were then covered with a minimum 2-foot thick clay cap, followed by 4-inches of topsoil, and seeded with native grass. A four-strand barbed wire fence four feet in height was installed to demarcate the capped area and was posted with signs reading "Area P Decontamination Area" (ESE, 1996).

5.4 Follow Up Actions

Interim remedial actions for Area P were completed in 1990 followed by a close-out plan in August 1990 (U. S. Army Corps of Engineers [USACE], 1990), a maintenance plan in 1992 (USATHAMA, 1992), and a final report of the decontaminations operations (IT, 1992). As required by the ROD, the first FYR was completed in December 1995 (SAIC, 1995). Four deficiencies requiring responsive action were noted in the report along with a recommendation to test the infiltration rate effectiveness of the cap material. The deficiencies noted were:

- Repair of damaged fence due to fallen pine tree
- Re-seeding of bare areas on cap greater than 1-foot in area
- Filling-in, grading, re-seeding of ponded water on cap near wells GO068, GO109, and GO110, and
- Replacement of damaged monitoring wells GO010 and GO011.

The damaged fence, bare areas, and ponded water area were addressed and corrected but replacement of the monitoring wells was not conducted.

A second FYR for Area P was prepared and submitted September 2000 (SA, 2000), five-years after acceptance of the first FYR. The EPA conclusions of the report were that the No Further Action remedy was still protective of human health and the environment. The conclusion was based on interviews with persons familiar with the interim remedial action, two site inspections, and review of groundwater analytical data and currently applicable regulatory requirements. Groundwater analytical results from surrounding monitoring wells indicated that there was a lack of movement of the contaminants, an overall decrease in concentration levels, and a decrease in the total mass of the nitroaromatic compounds. The report also noted that the clay cap material had been tested for its infiltration rate effectiveness and been found to retard downward water movement as designed. The EPA had no major recommendations or follow-up actions for the Area P cap but several minor recommendations were noted:

- Keeping of better site inspection and maintenance activity records.
- Seeding of bare areas on the cap.

- Addition of topsoil around monitoring wells GO109 and GO110.
- Clearing of brush around the fence and repair where needed.
- Posting of additional identification signs on the fence.

For this 2005 FYR report; from September 2000 to December 2005, no major failures of the Area P cap have been recorded. Follow-up actions of minor recommendations made for better record keeping and additional maintenance items for continued cap efficiency have been conducted. The bare areas on the cap have been seeded and fertilized several times, but a lack of precipitation keeps the grass from growing well, hence the inspections often find bare patches in the same locations.

5.5 System Operations / O&M

As required by procedures and guidelines identified in the 1992 maintenance plan (USATHAMA, 1992), Area P cap and perimeter fence inspections, in conjunction with gauging of monitoring well water levels, have continued on a quarterly basis. Groundwater sampling from 2000 through 2004 was continued on a biannual basis. Copies of the Area P site inspection logbook entries, from 2000 through 2004, are included in Appendix D.**5.5.1**

5.5.1 Cap and Fence Inspection

A cap and fence inspection was last conducted on November 18, 2005. Notes from this final 2005 site inspection documented that grass on the cap was in good shape, but that the 10-foot strip of grass outside the perimeter fence needed mowing. Notes also included several bare areas greater than 1-square foot present on the cap, but that erosion was not occurring in these areas. Ponding of water was not noted in any areas. A previous inspection (April 27, 2005) noted that the fence needed mending in several places. Acknowledging previous recommendations made for the 2000 FYR, additional warning signs were posted on the fence in February 22, 2002. The overall conclusion from field notes in 2005 was that Area P was in satisfactory condition.

5.5.2 Land Survey Results

Following requirements of the maintenance plan, a survey was conducted of the Area P cap. The purpose of the survey is to compare current cap elevations with 1990 cap elevations and determine if any subsidence has occurred. The survey was conducted in November 2004 by BALAR Engineers and Surveyors, a registered surveying firm in the State of Louisiana. The survey was conducted on a 100-foot grid and translated to the Louisiana State Plane Coordinate system. Survey results indicate that no major subsidence or erosion (greater than 1-foot difference from 1990 to 2005) has occurred since 1990 cap installation. Figure 5-1 shows 2005 topographic contours compared with the original 1990 contours. Surface drainage from the cap is to the southwest and has remained unchanged since 1990.

5.5.3 Groundwater Sampling Results

Primary constituents of concern (COC) at Area P in the soil and groundwater are the following nitroaromatic compounds:

| • | RDX | Hexahydro-1,3,5-trinitro-1,3,5-triazine |
|---|-------|---|
| - | ILDII | 110/101/010 1,5,5 0111100 1,5,5 0102110 |

• HMX Octahydro-1,3,5,7-tetranitro-1,3,5,7-tetrazocine

• 2,4,6-TNT 2,4,5-Trinirotoluene

• 1,3-DNB 1,3-Dinitrobenzene

• 2,4-DNT 2,4-Dinitrotoleune

• 2,6-DNT 2,6-Dinitrotoleune

• 1,3,5-TNB 1,3,5-Trnintrobenzene

• NB Nitrobenzene

• Tetryl Trinitrophenylmethylnitramine

Groundwater data collected since completion of the IRA in 1990 has been evaluated and compared to historical results. Groundwater samples have been collected by a variety of environmental subcontracting firms (SAIC, Weston, USACE Waterways Experiment Station (WES), Program Management Company (PMC), ESE, and IT/Shaw) by several different methodologies; with bailers or by pumping using the low-flow minimal drawdown method. WES has collected groundwater samples from Area P, beginning in February 1996. Groundwater samples were collected for use in a natural attenuation research project with nitroaromatic compounds. Regardless of the method used for sample collection, the end result of collecting shallow groundwater indicative of the native Upper or Lower Terrace was obtained. Groundwater from these sampling events, at a minimum, was analyzed for nitroaromatic compounds by EPA Method 8330.

To demonstrate the effectiveness the Area P cap, contaminant trend graphs for TNT, RDX, and HMX from 16 monitoring wells (Figure 2-1) at Area P are presented in Appendix F. The trend graphs include data from post-IRA (1990) through 2004. Groundwater samples were collected by various USACE subcontractors as well as WES. Ten of the presented monitoring wells are screened in the Upper Terrace aquifer (GO009, GO012, GO013, GO083, GO084, GO085, GO104, GO109, GO111, and GO140) and six are screened in the Lower Terrace (GO105, GO108, GO110, GO112, GO141, and GO168). As stated in Section 2.2, both aquifers are part of the shallow groundwater. Groundwater analytical results for explosives only are presented in Table 5-1.

Upper Terrace. A distinct decreasing trend in TNT, RDX, and HMX concentrations is evident in the groundwater of the Upper Terrace aquifer (Appendix F). Concentrations of TNT, RDX, are decreasing in all wells. Concentrations of HMX have decreased in 7 of 10 Upper Terrace wells, with slight increases seen in wells GO104, GO109, and GO111. This decreasing trend in the Upper Terrace aquifer indicates that the clay cap is protecting the upper shallow groundwater from further explosives contamination.

Lower Terrace. Groundwater nitroaromatic concentrations of RDX, TNT, and HMX in 6 wells screened in the Lower Terrace aquifer are also presented in Appendix F. Only monitoring well GO168 exhibited a decreasing trend of all 3 nitroaromatic compounds since 1990. Monitoring well GO108 shows a decreasing trend of RDX and TNT, while well GO105 exhibited only a decreasing HMX trend. The remaining 3 wells, GO110, GO112, and GO141 show increasing trends of RDX, TNT, and HMX since 1990. These Lower Terrace wells are paired with wells installed into the Upper Terrace (GO109[Upper] and GO110[Lower], GO111[Upper] and GO112[Lower], GO140[Upper] and GO141[Lower]). Well pair GO109/GO110 are located near the center of the former pit, well pair GO111/GO112 are located northeast of the perimeter, and well pair GO140/GO141 are located northwest of the perimeter. The concentration trend graphs in Appendix F show that for the constituents RDX, HMX, and TNT, the initial concentrations were higher in the Upper Terrace wells (GO109, GO141) than in the Lower Terrace wells (GO110, GO141). Additionally, as the Upper Terrace wells show decreasing concentration trends, the Lower Terrace wells are showing increasing concentration trends. This was predicted in the fate and transport groundwater modeling performed in the "Follow-On Remedial Investigation for Soils and the Sited-Wide Groundwater Operable Units" (Shaw, 2005) Volume 1, Appendix I, which showed migration (not infiltration) downward from the Upper Terrace into the Lower Terrace as a result of hydraulic connection between these two units, which in this area are separated by silty clays and sometimes are directly connected. The increasing trends seen in the Lower Terrace aquifer are a result of contaminant migration from the Upper Terrace aquifer, although the source of contaminants in soil above 100 mg/kg has been removed.

5.5.4 *O&M Costs*

Total O&M costs at Area P since that last FYR in February 2000 are estimated to be \$24,000 per year for an estimated total of \$120,000. Costs have included quarterly site inspections, maintenance, groundwater sampling, and analytical charges.

5.6 Technical Assessment

5.6.1 Question A: Is the remedy functioning as intended by the record of decision? In order to answer this question, the objective listed in Section 5.1 must be addressed to determine if it is being met by the IRA and subsequent actions taken.

Soil/Source OU Remedy Purpose established by ROD for Area P: To protect the shallow groundwater, all soil and sediment at Area P containing more than 100 mg/kg of RDX and HMX should be removed and area capped with clay.

Yes. This remedial action was performed and completed in 1990. Excavation and incineration of all soil and sediment with nitroaromatic concentrations greater than 100 mg/kg has been accomplished. Confirmation of the absence of nitroaromatic contaminated soil and sediment was confirmed by the collection and analysis of 345 soil samples. Results concluded that no RDX or HMX soil samples with concentrations greater than 100 mg/kg remained in the former lagoon area. A 2-foot thick clay cap was placed over Area P to prohibit precipitation from leaching remaining nitroaromatic contaminated soil, further impacting the shallow groundwater.

A fence with identification signs has been installed around Area P to demarcate the area and prevent personnel from entering the capped area. The soil cover and area is maintained, mowed, and inspected as described previously. Institutional controls consist of a deed restriction that prohibit the use of Area P. Quarterly inspections of the area are performed that allow sufficient time to detect and repair the cover prior to any type of catastrophic failure of the protective measure.

The remedy appears to be functioning as intended in the ROD (ESE, 1996). As concluded in the first (SAIC, 1995) and the second (SA, 2000) FYR, the integrity of the soil cap protecting the untreated soil from the environment has remained effective. Although all groundwater measures at the Soil/Source OU are included as part of the Groundwater OU, in order to determine the effectiveness of the IRA at Area P in protecting the shallow groundwater, sampling of groundwater in monitoring wells in and around the area has been performed. Analytical results of RDX, TNT, and HMX nitroaromatic compounds detected in the groundwater from selected Area P wells, beginning with the first sampling event after completion of the IRA to present, has been reviewed (Table 5-1 and Appendix F). Data shows that there is a significant decrease in analytical concentrations in the Upper Terrace shallow groundwater but an increase in levels in the Lower Terrace shallow groundwater. This distinctly shows that no additional nitroaromatic contamination is leaching from the former lagoons at Area P into the shallow groundwater. The increase in the nitroaromatic concentration levels in the Lower Terrace is interpreted to be downward migration from the Upper Terrace (refer also to section 5.5.3, Lower Terrace). With the source removed (cap placed on former leaching Area P lagoons), Lower Terrace contaminant levels should become static or decrease with time. However, migration of contaminants from the Upper Terrace into the Lower Terrace is the scope of the site-wide groundwater investigation, LAAP-010. Therefore, the IRA and ROD objectives continue to function as intended.

5.6.2 Question B: Are the exposure assumptions, toxicity data, cleanup levels, and interim remedial action objectives used at the time of the remedy still valid?

During this review, it was necessary to consider the exposure assumption made in the September 1996 Soil/Source OU ROD (ESE, 1996) and how this assumption may differ at the present time. The only assumption that would affect the human health and ecological risk determinations was the exposure pathway:

Exposure pathway. The exposure pathway assumptions included in the Soil/Source OU (LAAP OU-1 through OU-7) ROD is still accurate and valid. Area P is currently controlled by the State of Louisiana. No land use activities, besides quarterly site inspections and groundwater well sampling, are taking place. No new human health or ecological routes of exposure to soil have been determined at Area P. The industrial exposure scenario assumptions remain valid. However, the ROD did not evaluate additional exposure scenarios involving exposure of ecological receptors to soil. The ecological risk results will be discussed in the ROD for the Groundwater OU.

5.6.3 Question C: Has any other information come to light that could call into question the protectiveness of the remedy?

No. No other information has come to light that calls into question the protectiveness of the remedy.

5.7 LAAP OU-1 through OU-7 Protectiveness Statement

The No Further Action remedy for the LAAP OU-1 through OU-7 continues to be successful in protection of both human health and the environment. The IRA performed at Area P has been successful in protecting the shallow groundwater as RDX, TNT, and HMX nitroaromatic concentrations are decreasing in the Upper Terrace aquifer. Inspection of the cap condition, fence, and associated warning signs continue to be performed on a quarterly basis and any necessary repairs have been made. Usage of the former LAAP property, including the seven study areas, remains identified as an industrial exposure scenario.

Long-term protectiveness of the IRA at Area P will be further verified by obtaining additional groundwater samples to further evaluate the downward migration of the nitroaromatic compounds in the Lower Terrace aquifer.

6.1 Remedial Objectives

The remedial objective at LAAP OU-8 (Y-Line Chromic Acid Etching Facility) is to conduct an action that will protect both human health and the environment from the contaminated soils. Cleanup objectives of any groundwater contamination issues specifically at the Y-Line Chromic Acid Etching Facility is not part of this FYR but will be addressed under the upcoming site-wide Groundwater OU.

6.2 Remedy Selection

To further characterize the potential current and future threats to human health and the environment posed by hazardous compounds in the soil, a baseline risk assessment was prepared in accordance with USEPA guidance documents. Results of the risk assessment concluded that no potential human health or ecological risks are associated with the soils at Y-Line, as long as the site remains in an industrial use scenario. Since the risk assessment determined that the soils did not pose an unacceptable risk to human health and environment and was a cost effective remedial alternative, No Further Action was chosen as the clean-up alternative (ETA, 2000).

In March and May 2000, the ROD for Y-Line facility soils was signed by the USEPA and LDEQ (ETA, 2000). Because the Y-Line facility remedy leaves hazardous substances, pollutants, and contaminants on-site above levels that allow unlimited use and unrestricted exposure, a statutory FYR is required.

6.3 Remedy Implementation

No Further Action remedy was selected as the remedial alternative for the Y-Line soils and as documented in the baseline human and ecological risk assessment, unacceptable exposures to hazardous substances will not occur from the Y-Line Facility soils as long as they remain in the industrial use scenario. Therefore, implementation of the remedy is to evaluate the current land use conditions at the Y-Line Chromic Acid Etching Facility.

Land use conditions at the Y-Line have not changed since preparation of the human and ecological risk assessment report. The Y-Line area is currently being leased to Valentech Corporation for industrial manufacturing purposes, the former LAAP facility remains under control by the State of Louisiana, and access is restricted to authorized personnel only.

6.4 Follow – Up Actions

No follow-up actions for this first FYR report is required except for continued verification of land use conditions. If the State of Louisiana gives up control or ceases to restrict access to the area or the Y-Line is no longer classified as an industrial type facility, re-evaluation of the remedy selection will be warranted.

6.5 System Operations/ O&M

Because a No Further Action remedy was selected, no cap or prohibitive cover is present above contaminated soils, and land use conditions have not changed, no system operation and maintenance is necessary. Therefore, no O&M costs have been accrued.

6.6 Current Conditions

As noted in Section 2.1, the Y-Line Chromic Acid Etching Facility was leased to Valentech Corporation for manufacturing of munitions in October 1997. To date, the Y-Line area continues to be used by Valentech Corporation for industrial manufacturing purposes.

6.7 Technical Assessment

6.7.1 Question A: Is the remedy functioning as intended by the record of decision?

Yes, the remedy is functioning as intended. As listed in Section 6.3, the ROD selected a No Further Action remedy to protect human health and the environment because as long as the contaminated soil at the Y-Line remained in an industrial type of setting, no unacceptable exposures will occur. From review of site conditions, the Y-Line has continued to remain in an industrial setting, therefore protection of human health and the environment still exists.

6.7.2 Question B: Are the exposure assumptions, toxicity data, cleanup levels, and remedial action objectives used at the time of the remedy still valid?

Yes, the exposure assumptions, toxicity data, cleanup levels, and remedial action objectives reviewed for the ROD are still accurate and valid at the Y-Line today. The land use remains in an industrial scenario, former LAAP property is controlled by the State of Louisiana, no new human health or ecological routes of exposure to soil have been determined, and access to former LAAP property is restricted to authorized personnel only. Although, no risks associated with groundwater have yet been identified at the Y-Line, all groundwater issues will be addressed in the upcoming site-wide groundwater feasibility study.

6.7.3 Question C: Has any other information come to light that could call into question the protectiveness of the remedy?

No. No other information has come to light that calls into question the protectiveness of the remedy.

6.8 LAAP OU-8 Protectiveness Statement

The No Further Action remedy for OU-8 continues to be successful in protection of both human health and the environment. The area remains in an industrial use scenario and the human health and ecological risk assessments have determined that there is no unacceptable exposure to risks posed by the soils at the Y-Line.

7.0 Recommendations

Recommendations provided in this section are based upon the results obtained and the conclusions drawn from the FYR process. Recommendations made in this section are summarized in the FYR Summary Form following the Executive Summary; the FYR Summary form also contains information concerning the party responsible to implement the recommendation, the oversight agency, milestone date, and whether the follow-up action affects either current or future protectiveness.

7.1 LAAP OU-1 through OU-7 Recommendations

NFA remedies were selected for LAAP OU-1 through LAAP OU-7 because contamination associated with the soils was determined to pose no current or potential threat to human health or the environment as long as soil of each area remains in an industrial use scenario. To assure protectiveness of this remedy, continued review of the land use is recommended to be conducted to verify that an industrial setting is maintained.

To assure the protectiveness of the Area P cap for the long-term, inspection and maintenance of the soil cover, fencing, and protective warning signs is also recommended to continue in association with the long-term, biannual groundwater monitoring and sampling. To address and track nitroaromatic contamination in the Upper and Lower Terrace aquifers, the site-wide groundwater feasibility study will be completed. With the site-wide groundwater investigation, human health and ecological remedial objective clean-up levels should be developed. These cleanup levels will assist in determining what former LAAP areas may require groundwater remedial measures. All investigations and reporting currently being performed for groundwater in the Upper and Lower Terraces is being conducted as part of the site-wide groundwater area, LAAP-010. No other recommendations are necessary besides continued review of the land use to verify that an industrial setting is maintained at the referenced LAAP OUs.

7.2 LAAP OU-8 Recommendations

A NFA remedy was selected for the Y-Line Facility soils because contamination associated with the soils was determined to pose no current or potential threat to human health or the environment as long as the facility remains in an industrial use scenario. To assure protectiveness of the Y-Line Facility remedy, continued review of the land use should be conducted to verify that an industrial setting is maintained at LAAP OU-8.

The No Further Action remedy at LAAP OU-1 through OU-8 remains successful because it is still protective of human health and the environment and is therefore functioning as intended. LAAP OU-1 through LAAP OU-8 are still located in industrial use areas. Baseline risk assessments completed for each area noted that because hazardous soils were left in place, each must remain in the industrial risk scenario for contamination to pose no threat to human health or the environment.

Continued sampling of groundwater from monitoring wells located at Area P show a continued decrease of nitroaromatic concentrations in the Upper Terrace aquifer with an increase of concentrations in the Lower Terrace aquifer. The remedial action at the Area P lagoons allowed up to 100 mg/kg of RDX and HMX to be left in soils; no leaching of these constituents as a result of precipitation and infiltration through the clay cap is occurring, or there would be increasing contaminant concentration in the Upper Terrace wells; the decreasing concentrations in the Upper Terrace wells demonstrate the effectiveness of the clay cap. This proves that the clay cap covering the Area P lagoons has remained successful in preventing precipitation from migrating into the lagoon area and further leaching contamination into the shallow groundwater of the Upper and Lower Terrace. However, migration of contaminants from the Upper Terrace into the Lower Terrace is the scope of the site-wide groundwater investigation, LAAP-010. The site-wide groundwater feasibility study will address the contamination in the Lower Terrace aquifer and recommend any remedial alternatives, if needed.

9.0 Next Review

To again verify land use conditions, regulatory processes, and if necessary, remedial follow-up actions, the next five-year review for LAAP OU-1 through OU-7 and LAAP OU-8 will be due October 2010, five years from the due date of this report.

Engineering Technologies Associates, Inc., (ETA), 1997, Draft - Follow-on Investigation of the Y-Line at the Louisiana Army Ammunition Plant, Shreveport, Louisiana, USAEC Contract DACA31-92-D-0045/0014.

Engineering Technologies Associates, Inc., (ETA), 2000, *Final – Record of Decision for the Y-Line Facility Soils*, Louisiana Army Ammunition Plant, Doyline, LA, February.

Environmental Science & Engineering, Inc. (ESE), 1987, *Louisiana Army Ammunition Plant Remedial Investigation Report*, USATHAMA Contract DAAA15-85-D-0017.

Environmental Science & Engineering, Inc. (ESE), 1992, *Feasibility Study, Final Comprehensive Risk Assessment*, Volumes 1 and 2, February.

Environmental Science & Engineering, Inc. (ESE), 1993, Revised Feasibility Study Report for Louisiana Army Ammunition Plant (LAAP), Shreveport, Louisiana, September.

Environmental Science & Engineering, Inc. (ESE), 1996, Final – Record of Decision (ROD) for Louisiana Army of Ammunition Plant, Soil/Source Operable Unit (OU), Shreveport, Louisiana, September.

IT Corporation (IT), 1992, *Final Report of Decontamination Operations (Area P)*, Louisiana Army Ammunition Plant, Doyline, Louisiana, September.

Louisiana Army Ammunition Plant, 2004a, *Finding of Suitability to Transfer, for the Former Louisiana Army Ammunition Plant (LAAAP)*, Environmental Management Office, LAAAP, Doyline, Louisiana, September.

Louisiana Army Ammunition Plant, 2004b, *Finding of Suitability for Early Transfer (FOSET)*, *Louisiana Army Ammunition Plant (LAAAP)*, Environmental Management Office, LAAAP, Doyline, Louisiana, September.

Science Applications International Corporation (SAIC), 1995, Final - Five-Year Review of Interim Remedial Action at Former Area P Lagoons, Louisiana Army Ammunition Plant, Shreveport, Louisiana, December.

Shaw Environmental, Inc. (Shaw), 2004, *Draft, Feasibility Study, LAAP-010 Installation –wide Groundwater*, Louisiana Army Ammunition Plant, October.

Sniffen Around, LLC (SA), 2000, Final, Five-Year Review of Interim Remedial Action at Former Area P Lagoons, Louisiana Army Ammunition Plant, Doyline, Louisiana, 22 September

- U.S. Army Corps of Engineers (USACE), 1990, Closure Plan for the Interim Response Action at the Area P Lagoons, Louisiana Army Ammunition Plant, Shreveport, Louisiana, 2 August.U.S. Army Environmental Hygiene Agency (USAEHA), 1991a, Geohydrologic Study No. 38-26-K968-91, Louisiana Army Ammunition Plant, Shreveport, Louisiana.
- U.S. Army Environmental Hygiene Agency (USAEHA), 1991b, Follow-up Soil Sampling, Geohydrologic Study No. 38-26-K968-91, Louisiana Army Ammunition Plant, Shreveport, Louisiana.
- U.S. Department of Commerce, Bureau of the Census, Population Division. "July 1, 2004 Estimates."
- U.S. Environmental Protection Agency (USEPA), 2001, Comprehensive Five-Year Review Guidance, EPA 540-R-01-007, June.
- U.S. Army Toxic and Hazardous Materials Agency, (USATHAMA), 1978, *Installation Assessment of Louisiana Army Ammunition Plant*, Aberdeen Proving Ground, Maryland.
- U.S. Army Toxic and Hazardous Materials Agency, (USATHAMA), 1992, *Maintenance Plan*, *Louisiana Army Ammunition Plant, Former Area P Lagoons*.

Weston, R.F., 1989, Louisiana Army Ammunition Plant, Update Remedial Investigation, Prepared for USATHAMA under Contract DAAA15-85-D-0017.

Woodward-Clyde Federal Services (WCFS), 1996, *Final Remedial Investigation, Y-Line Chromium Etching Facility*, Louisiana Army Ammunition Plant, Shreveport, Louisiana, June.




Table 2-1 Chronology of Site Events LAAP OU-1 Area P Lagoons Louisiana Army Ammunition Plant

| Event | Date |
|--|---|
| Initial discovery of problem or contamination | Phase I Investigation, May 1978 |
| Pre-NPL responses | Remedial Investigation/Feasibility Study for Area P, August 1987 |
| NPL listing | Proposed 7/22/1987, Final 3/13/1989 |
| Superfund State Contract, Cooperative Agreement, or Federal Facility Agreement signature | FFA signed January 1989 |
| Removal actions | Interim Remedial Action (IRA) at Area P, excavation and incineration of soil with capping of lagoons, 1987-1990 |
| Remedial design start | IRA signed 1/31/1989 |
| Remedial design complete | Revised cleanup criteria, 12/21/1989 |
| Construction dates (start, finish) | 1989-1990 |
| Construction completion date | October 1990 |
| Final Close-out Report | Closure Plan, August 1990 Maintenance Plan, 1992 Decontamination Operations Report, 1992 |
| | Proposed Plan, November 1995 |
| ROD signature | Submitted September 1996 Signed March 4, 1997, No Further Action for the seven soil/source areas (LAAP OU-1 thru OU-7). |
| ROD Amendments or ESDs | NA |
| Enforcement documents (CD, AOC, Unilateral Administrative Order) | NA |
| Deletion from NPL | NA |
| Previous five-year reviews | 1 st - SAIC, December 1995 2 nd - Sniffen Around LLC, September 2000 |

Table 2-2 Chronology of Site Events Y-Line Chromic Acid Etching Facility Louisiana Army Ammunition Plant

| Event | Date |
|--|--|
| NPL listing | Proposed 7/22/1987, Final 3/13/1989 (due to Area P lagoons) |
| Superfund State Contract, Cooperative Agreement, or Federal Facility Agreement signature | FFA signed January 1989 |
| Initial discovery of problem or contamination | Draft Remedial Investigation, November 1994 |
| Final Close-out Report | Final RI, May 1998 |
| | Proposed Plan, June 1998 |
| ROD signature | Submitted February 2000 |
| | Signed May 19, 2000, No Further Action for Y-Line facility soils |
| ROD Amendments or ESDs | NA |
| Enforcement documents (CD, AOC, Unilateral Administrative Order) | NA |
| Deletion from NPL | NA |
| Previous five-year reviews | NA |

(Page 1 of 81)

| | Sample ID | GO | 009 | | GO | 009 | | GC | 0009 | |
|----------------------------|-----------------|----------|-------------|-------------|----------|-------------|-------------|---------|-------------|-------------|
| | Collection Date | 10/26 | /1990 | | 2/25/ | 1994 | | 7/10 |)/2003 | |
| Sa | ample Purpose | RI | EG | | RE | G | | R | EG | |
| | Units | m | g/L | | mg | J/L | | m | ıg/L | |
| ANALYTE | CAS Number | Result | Lab Flag | Data Val | Result | Lab Flag | Data Val | Result | Lab Flag | Data Val |
| 1,3,5-Trinitrobenzene | 99354 | 0.0311 | | | 0.029 | | | 0.00328 | | U |
| 1,3-Dinitrobenzene | 99650 | 0.000678 | | | 0.000458 | | U | 0.0002 | | U |
| 4,4AZOXY | 4,4AZOXY | | | | | | | 0.001 | | U |
| 2,4,6-Trinitrotoluene | 118967 | 0.056 | | | 0.0283 | | | 0.00166 | | |
| 2,4-Diamino-6-nitrotoluene | 6629294 | | | | | | | 0.002 | | U |
| 2,4-Dinitrotoluene | 121142 | 0.00236 | | | 0.037 | | | 0.0002 | | U |
| 2,6-Diamino-4-nitrotoluene | 59229753 | | | | | | | 0.001 | | U |
| 2,6-Dinitrotoluene | 606202 | 0.00115 | | U | 0.0006 | | U | 0.0002 | | U |
| 2-Amino-4,6-dinitrotoluene | 35572782 | | | | | | | 0.0131 | | |
| 2,2AZOXY | 2,2AZOXY | | | | | | | 0.001 | | U |
| 4-Amino-2,6-dinitrotoluene | 19406510 | | | | | | | 0.00668 | | |
| TNX | 13980046 | | | | | | | 0.0002 | | U |
| DNX | DNX | | | | | | | 0.0002 | | U |
| MNX | MNX | | | | | | | 0.0002 | | U |
| HMX | 2691410 | 0.048 | | | 0.026 | | | 0.0221 | | U |
| m-Nitrotoluene | 99081 | | | | | | | 0.0002 | | U |
| MNHMX | MNHMX | | | | | | | 0.001 | | U |
| Nitrobenzene | 98953 | 0.00107 | | U | 0.000682 | | U | 0.0002 | | U |
| o-Nitrotoluene | 88722 | | | | | | | 0.0002 | | U |
| p-Nitrotoluene | 99990 | | | | | | | 0.0002 | | U |
| RDX | 121824 | 0.56 | | | 0.43 | | | 0.132 | | |
| Tetryl | 479458 | 0.00148 | | | 0.000631 | | U | 0.0005 | | U |

(Page 2 of 81)

| | Sample ID | G | 2012 | | G | iO012 | | G | O12 | | GC | 2012 | | G | O012 | |
|----------------------------|-----------------|----------|-------------|-------------|--------|-------------|-------------|---------|-------------|-------------|---------|-------------|-------------|---------|-------------|-------------|
| | Collection Date | 10/2 | 2/1990 | | 2/2 | 4/1994 | ļ. | 11/5 | 5/1996 | | 2/24 | 1/1997 | | 6/1 | /1997 | |
| Sa | ample Purpose | F | REG | | | REG | | F | REG | | R | REG | | F | REG | |
| | Units | n | ng/L | | ı | mg/L | | n | ng/L | | rr | ng/L | | r | ng/L | |
| ANALYTE | CAS Number | Result | Lab Flag | Data Val | Result | Lab Flag | Data Val | Result | Lab Flag | Data Val | Result | Lab Flag | Data Val | Result | Lab Flag | Data Val |
| 1,3,5-Trinitrobenzene | 99354 | 0.067 | | | 0.95 | | | 0.96 | | | 0.895 | | | 1.14 | | |
| 1,3-Dinitrobenzene | 99650 | 0.042 | | | 0.035 | | | 0.0252 | | | 0.0182 | | | 0.0192 | | |
| 4,4AZOXY | 4,4AZOXY | | | | | | | 0.005 | | U | 0.005 | | U | 0.005 | | U |
| 2,4,6-Trinitrotoluene | 118967 | 0.76 | | | 3.7 | | | 2.61 | | | 2.54 | | | 2.46 | | |
| 2,4-Diamino-6-nitrotoluene | 6629294 | | | | | | | 0.00661 | | | 0.002 | | U | 0.002 | | U |
| 2,4-Dinitrotoluene | 121142 | 0.0402 | | | 0.12 | | | 0.0908 | | | 0.062 | | | 0.077 | | |
| 2,6-Diamino-4-nitrotoluene | 59229753 | | | | | | | 0.001 | | U | 0.001 | | U | 0.001 | | U |
| 2,6-Dinitrotoluene | 606202 | 0.0114 | | | 0.0323 | | U | 0.0002 | | U | 0.0002 | | U | 0.0002 | | U |
| 2-Amino-4,6-dinitrotoluene | 35572782 | | | | | | | 0.00081 | | | 0.00763 | | | 0.00802 | | |
| 3,5-dinitroaniline | 618871 | | | | | | | 0.00331 | | | 0.00594 | | | 0.0002 | | U |
| 2,2AZOXY | 2,2AZOXY | | | | | | | | | | | | | | | |
| 4-Amino-2,6-dinitrotoluene | 19406510 | | | | | | | 0.0002 | | U | 0.0002 | | U | 0.0002 | | U |
| Ammonium picrate | 131748 | | | | | | | | | | | | | | | |
| TNX | 13980046 | | | | | | | 0.0002 | | U | 0.0002 | | U | 0.0002 | | U |
| DNX | DNX | | | | | | | | | | | | | 0.0005 | | U |
| MNX | MNX | | | | | | | 0.0002 | | U | 0.0002 | | U | 0.0002 | | U |
| HMX | 2691410 | 0.083 | | U | 0.11 | | | 0.235 | | | 0.227 | | | 0.2 | | |
| m-Nitrotoluene | 99081 | | | | | | | | | | | | | | | |
| MNHMX | MNHMX | | | | | | | | | | | | | | | |
| Nitrobenzene | 98953 | 0.00107 | | U | 0.0123 | | U | 0.0002 | | U | 0.0002 | | U | 0.0002 | | U |
| o-Nitrotoluene | 88722 | | | | | | | | | | | | | | | |
| Picric acid | 88891 | | | | | | | | | | | | | | | |
| p-Nitrotoluene | 99990 | | | | | | | | | | | | | | | |
| RDX | 121824 | 2.7 | | | 3.1 | | U | 2.18 | | | 2.64 | | | 2.59 | | |
| Tetryl | 479458 | 0.000556 | | U | 0.0063 | | U | 0.0005 | | U | 0.0005 | | U | 0.0005 | | U |

(Page 3 of 81)

| | Sample ID | | | | GC | 012 | | G(| O12 | | GO | 012 | | G | 012 | |
|----------------------------|-----------------|---------|-------------|-------------|---------|-------------|-------------|---------|-------------|-------------|---------|-------------|-------------|---------|-------------|-------------|
| | Collection Date | 8/18 | 8/1997 | | 2/23 | /1998 | | 5/18 | 3/1998 | | 8/10 | /1998 | | 2/16 | 5/1999 | |
| S | ample Purpose | F | REG | | R | EG | | B | REG | | R | EG | | F | REG | |
| | Units | n | ng/L | | m | g/L | | r | ng/L | | rr | ıg/L | | n | ng/L | |
| ANALYTE | CAS Number | Result | Lab Flag | Data Val |
| 1,3,5-Trinitrobenzene | 99354 | 0.505 | | | 1.34 | | | 0.705 | | | 1.22 | | | 0.832 | | |
| 1,3-Dinitrobenzene | 99650 | 0.00669 | | | 0.0154 | | | 0.0956 | | | 0.0114 | | | 0.00915 | | |
| 4,4AZOXY | 4,4AZOXY | 0.005 | | U |
| 2,4,6-Trinitrotoluene | 118967 | 0.989 | | | 2.11 | | | 1.17 | | | 1.42 | | | 1.74 | | |
| 2,4-Diamino-6-nitrotoluene | 6629294 | 0.002 | | U | 0.00298 | | | 0.0074 | | | 0.00182 | | J | 0.00391 | | |
| 2,4-Dinitrotoluene | 121142 | 0.0296 | | | 0.065 | | | 0.037 | | | 0.0436 | | | 0.0405 | | |
| 2,6-Diamino-4-nitrotoluene | 59229753 | 0.001 | | U |
| 2,6-Dinitrotoluene | 606202 | 0.0002 | | U |
| 2-Amino-4,6-dinitrotoluene | 35572782 | 0.00573 | | | 0.0045 | | | 0.00762 | | | 0.00867 | | | 0.00774 | | |
| 3,5-dinitroaniline | 618871 | 0.0056 | | | 0.0043 | | | 0.00637 | | | 0.00494 | | | 0.0002 | | U |
| 2,2AZOXY | 2,2AZOXY | | | | | | | | | | | | | | | |
| 4-Amino-2,6-dinitrotoluene | 19406510 | 0.00643 | | | 0.0002 | | U | 0.0002 | | U | 0.0131 | | | 0.0002 | | U |
| Ammonium picrate | 131748 | | | | | | | 0.154 | | | | | | | | |
| TNX | 13980046 | 0.0002 | | U | 0.00203 | | | | | | 0.0057 | | | 0.0002 | | U |
| DNX | DNX | 0.0005 | | U | 0.0005 | | U | | | | 0.0005 | | U | 0.0005 | | U |
| MNX | MNX | 0.0002 | | U | 0.00014 | | J | | | | 0.0002 | | U | 0.0002 | | U |
| HMX | 2691410 | 0.1 | | | 0.175 | | | 0.128 | | | 0.159 | | | 0.13 | | |
| m-Nitrotoluene | 99081 | | | | | | | | | | 0.0002 | | U | 0.0002 | | U |
| MNHMX | MNHMX | | | | 0.005 | | | | | | 0.0025 | | U | 0.0025 | | U |
| Nitrobenzene | 98953 | 0.0002 | | U |
| o-Nitrotoluene | 88722 | | | | | | | | | | 0.0002 | | U | 0.0002 | | U |
| Picric acid | 88891 | | | | | | | | | | | | | | | |
| p-Nitrotoluene | 99990 | | | | | | | | | | 0.0002 | | U | 0.0002 | | U |
| RDX | 121824 | 1.24 | | | 2.3 | | | 1.92 | | | 1.66 | | | 1.94 | | |
| Tetryl | 479458 | 0.0005 | | U |

Table 5-1
Groundwater Analytical Results (Explosives Only)
Area P 3rd Five-Year Review
Louisiana Army Ammunition Plant
Doyline, Louisiana

(Page 4 of 81)

| | Sample ID | GC | 012 | | G | 2012 | | GO | 012 | | GC | 012 | | GC | 012 | |
|----------------------------|-----------------|---------|-------------|-------------|---------|-------------|-------------|---------|-------------|-------------|---------|-------------|-------------|---------|-------------|-------------|
| | Collection Date | 5/24 | /1999 | | 8/16 | 5/1999 | | 2/7/: | 2000 | | 12/7 | 7/2000 | | 5/15 | /2000 | |
| Sa | ample Purpose | R | EG | | F | REG | | RI | EG | | R | EG | | R | EG | |
| | Units | rr | ıg/L | | n | ng/L | | m | g/L | | m | ng/L | | m | g/L | |
| ANALYTE | CAS Number | Result | Lab Flag | Data Val |
| 1,3,5-Trinitrobenzene | 99354 | 0.762 | | | 0.989 | | | 1.03 | | | 0.804 | | | 1.21 | | |
| 1,3-Dinitrobenzene | 99650 | 0.0107 | | | 0.00818 | | | 0.00606 | | | 0.00848 | | | 0.00304 | | |
| 4,4AZOXY | 4,4AZOXY | 0.005 | | U |
| 2,4,6-Trinitrotoluene | 118967 | 1.12 | | | 1.03 | | | 1.02 | | | 0.851 | | | 1.54 | | |
| 2,4-Diamino-6-nitrotoluene | 6629294 | 0.00233 | | | 0.00529 | | | 0.00266 | | | 0.002 | | U | 0.00281 | | |
| 2,4-Dinitrotoluene | 121142 | 0.035 | | | 0.0311 | | | 0.0298 | | | 0.00503 | | | 0.0437 | | |
| 2,6-Diamino-4-nitrotoluene | 59229753 | 0.00284 | | | 0.001 | | U | 0.001 | | U | 0.001 | | U | 0.00228 | | |
| 2,6-Dinitrotoluene | 606202 | 0.0002 | | U |
| 2-Amino-4,6-dinitrotoluene | 35572782 | 0.00746 | | | 0.00773 | | | 0.00831 | | | 0.0122 | | | 0.00848 | | |
| 3,5-dinitroaniline | 618871 | 0.00925 | | | 0.00899 | | | 0.0221 | | | 0.0109 | | | 0.00768 | | |
| 2,2AZOXY | 2,2AZOXY | | | | | | | | | | 0.005 | | U | | | |
| 4-Amino-2,6-dinitrotoluene | 19406510 | 0.0002 | | U | 0.0078 | | | 0.0136 | | | 0.0084 | | | 0.0002 | | U |
| Ammonium picrate | 131748 | | | | | | | | | | | | | | | |
| TNX | 13980046 | 0.0002 | | U |
| DNX | DNX | 0.0005 | | U |
| MNX | MNX | 0.00015 | | J | 0.0002 | | U |
| HMX | 2691410 | 0.118 | | | 0.121 | | | 0.148 | | | 0.108 | | | 0.162 | | |
| m-Nitrotoluene | 99081 | 0.0002 | | U |
| MNHMX | MNHMX | 0.0025 | | U | 0.0025 | | U | 0.0025 | | U | | | | 0.0025 | | U |
| Nitrobenzene | 98953 | 0.0002 | | U |
| o-Nitrotoluene | 88722 | 0.0002 | | U |
| Picric acid | 88891 | | | | | | | | | | | | | | | |
| p-Nitrotoluene | 99990 | 0.0002 | | U |
| RDX | 121824 | 1.37 | | | 1.84 | | | 1.2 | | | 0.993 | | | 1.7 | | |
| Tetryl | 479458 | 0.0005 | | U |

(Page 5 of 81)

| | Sample ID | | | G | O012 | | GC | 0012 | | G(| 0012 | | GC | 012 | | |
|----------------------------|-----------------|---------|-------------|-------------|---------|-------------|-------------|---------|-------------|-------------|---------|-------------|-------------|---------|-------------|-------------|
| | Collection Date | 8/3 | /2000 | | 3/5 | /2001 | | 5/25 | /2001 | | 9/7 | 7/2001 | | 3/14 | /2002 | |
| Sa | ample Purpose | F | ≀EG | | F | REG | | R | EG | | F | REG | | RI | ΞG | |
| | Units | n | ng/L | | n | ng/L | | m | ıg/L | | n | ng/L | | m | g/L | |
| ANALYTE | CAS Number | Result | Lab Flag | Data Val |
| 1,3,5-Trinitrobenzene | 99354 | 1.59 | | | 0.94 | | | 0.86 | | | 0.553 | | | 0.953 | | |
| 1,3-Dinitrobenzene | 99650 | 0.014 | | | 0.00801 | | | 0.00699 | | | 0.00379 | | | 0.00786 | | |
| 4,4AZOXY | 4,4AZOXY | 0.005 | | U |
| 2,4,6-Trinitrotoluene | 118967 | 1.64 | | | 1.38 | | | 0.983 | | | 0.47 | | | 0.899 | | |
| 2,4-Diamino-6-nitrotoluene | 6629294 | 0.0366 | | | 0.00214 | | | 0.002 | | U | 0.002 | | U | 0.002 | | U |
| 2,4-Dinitrotoluene | 121142 | 0.0469 | | | 0.0369 | | | 0.0297 | | | 0.0002 | | U | 0.051 | | |
| 2,6-Diamino-4-nitrotoluene | 59229753 | 0.00278 | | | 0.001 | | U |
| 2,6-Dinitrotoluene | 606202 | 0.0002 | | U |
| 2-Amino-4,6-dinitrotoluene | 35572782 | 0.0085 | | | 0.0121 | | | 0.00808 | | | 0.0099 | | | 0.00835 | | |
| 3,5-dinitroaniline | 618871 | 0.0106 | | | 0.0099 | | | 0.00736 | | | 0.00874 | | | 0.005 | | U |
| 2,2AZOXY | 2,2AZOXY | 0.005 | | U | | | | | | | | | | | | |
| 4-Amino-2,6-dinitrotoluene | 19406510 | 0.0002 | | U | 0.0002 | | U | 0.0109 | | | 0.0133 | | | 0.0002 | | U |
| Ammonium picrate | 131748 | | | | | | | | | | | | | | | |
| TNX | 13980046 | 0.0002 | | U |
| DNX | DNX | 0.0005 | | U |
| MNX | MNX | 0.0002 | | U |
| HMX | 2691410 | 0.164 | | | 0.132 | | | 0.145 | | | 0.096 | | | 0.134 | | |
| m-Nitrotoluene | 99081 | 0.0002 | | U |
| MNHMX | MNHMX | | | | | | | | | | | | | | | |
| Nitrobenzene | 98953 | 0.0002 | | U |
| o-Nitrotoluene | 88722 | 0.0002 | | U |
| Picric acid | 88891 | 0.00455 | | | | | | | | | | | | | | |
| p-Nitrotoluene | 99990 | 0.0002 | | U |
| RDX | 121824 | 1.8 | | | 1.06 | | | 1.13 | | | 0.869 | | | 1 | | |
| Tetryl | 479458 | 0.0005 | | U |

(Page 6 of 81)

| | Cample ID | _ | O012 | |
|---|------------------------------|--------|---------------|-------------|
| | Sample ID Collection Date | | 3/2004 | |
| | mple Purpose | | 3/2004 REG | |
| Sa | Units | | | |
| | | I | ng/L | D-1- |
| ANALYTE | CAS Number | Result | Lab Flag | Data Val |
| 1,3,5-Trinitrobenzene | 99354 | 1.5 | riay | Vai |
| 1,3-Dinitrobenzene | 99650 | 0.013 | | J |
| 4,4AZOXY | 4,4AZOXY | 0.013 | | J |
| * | 118967 | 0.7 | | |
| 2,4,6-Trinitrotoluene 2,4-Diamino-6-nitrotoluene | 6629294 | 0.7 | | |
| | 121142 | 0.00 | | |
| 2,4-Dinitrotoluene | 59229753 | 0.02 | | J |
| 2,6-Diamino-4-nitrotoluene | | 0.05 | | |
| 2,6-Dinitrotoluene | 606202 | 0.05 | | U U |
| 2-Amino-4,6-dinitrotoluene | 35572782 | 0.03 | | U |
| 3,5-dinitroaniline | 618871 | | | |
| 2,2AZOXY | 2,2AZOXY | | | |
| 4-Amino-2,6-dinitrotoluene | 19406510 | 0.05 | | U |
| Ammonium picrate | 131748 | | | |
| TNX | 13980046 | | | |
| DNX | DNX | | | |
| MNX | MNX | | | |
| HMX | 2691410 | 0.18 | | |
| m-Nitrotoluene | 99081 | 0.05 | | U |
| MNHMX | MNHMX | | | |
| Nitrobenzene | 98953 | 0.03 | | U |
| o-Nitrotoluene | 88722 | 0.05 | | U |
| Picric acid | 88891 | | | |
| p-Nitrotoluene | 99990 | 0.05 | | U |
| RDX | 121824 | 0.79 | | Р |
| Tetryl | 479458 | 0.05 | | U |

(Page 7 of 81)

| | Sample ID | GO | 013 | | GO | 013 | | GC | 013 | |
|----------------------------|-----------------|----------|-------------|-------------|---------|-------------|-------------|---------|-------------|-------------|
| (| Collection Date | 9/28/ | /1990 | | 7/10/ | 2003 | | 12/1 | /2004 | |
| Sa | ample Purpose | RI | EG | | RE | EG | | RI | EG | |
| | Units | m | g/L | | mç | g/L | | m | g/L | |
| ANALYTE | CAS Number | Result | Lab Flag | Data Val | Result | Lab Flag | Data Val | Result | Lab Flag | Data Val |
| 1,3,5-Trinitrobenzene | 99354 | 0.00113 | | | 0.0002 | | U | 0.0003 | | U |
| 1,3-Dinitrobenzene | 99650 | 0.000519 | | U | 0.0002 | | U | 0.0003 | | U |
| 4,4AZOXY | 4,4AZOXY | | | | 0.001 | | U | | | |
| 2,4,6-Trinitrotoluene | 118967 | 0.000588 | | U | 0.0002 | | U | 0.0003 | | U |
| 2,4-Diamino-6-nitrotoluene | 6629294 | | | | 0.002 | | U | | | |
| 2,4-Dinitrotoluene | 121142 | 0.000612 | | U | 0.0002 | | U | 0.0003 | | U |
| 2,6-Diamino-4-nitrotoluene | 59229753 | | | | 0.001 | | U | | | |
| 2,6-Dinitrotoluene | 606202 | 0.00115 | | U | 0.0002 | | U | 0.0005 | | U |
| 2-Amino-4,6-dinitrotoluene | 35572782 | | | | 0.00117 | | | 0.0003 | | U |
| 2,2AZOXY | 2,2AZOXY | | | | 0.001 | | U | | | |
| 4-Amino-2,6-dinitrotoluene | 19406510 | | | | 0.00131 | | | 0.0005 | | U |
| TNX | 13980046 | | | | 0.0002 | | U | | | |
| DNX | DNX | | | | 0.0002 | | U | | | |
| MNX | MNX | | | | 0.0002 | | U | | | |
| HMX | 2691410 | 0.00165 | | U | 0.0002 | | U | 0.00051 | | JP |
| m-Nitrotoluene | 99081 | | | | 0.0002 | | U | 0.0005 | | U |
| MNHMX | MNHMX | | | | 0.001 | | U | | | |
| Nitrobenzene | 98953 | 0.00107 | | U | 0.0002 | | U | 0.0003 | | U |
| o-Nitrotoluene | 88722 | | | | 0.0002 | | U | 0.0005 | | U |
| p-Nitrotoluene | 99990 | | | | 0.0002 | | U | 0.0005 | | U |
| RDX | 121824 | 0.00211 | | U | 0.0392 | | | 0.0016 | | |
| Tetryl | 479458 | 0.000556 | | U | 0.0005 | | U | 0.0005 | | U |

(Page 8 of 81)

| | Sample ID | GC | 0083 | | GC | 083 | | GC | 0083 | | GO | 083 | | GO | 083 | |
|----------------------------|-----------------|----------|-------------|-------------|---------|-------------|-------------|---------|-------------|-------------|---------|-------------|-------------|---------|-------------|-------------|
| | Collection Date | 10/26 | 5/1990 | | 2/25 | /1994 | | 2/28 | /1996 | | 3/26/ | 1996 | | 4/30/ | /1996 | |
| Sa | ample Purpose | R | EG | | R | EG | | R | EG | | RE | G | | RI | EG | |
| | Units | m | g/L | | m | g/L | | m | g/L | | mç | g/L | | m | g/L | |
| ANALYTE | CAS Number | Result | Lab Flag | Data Val | Result | Lab Flag | Data Val | Result | Lab Flag | Data Val | Result | Lab Flag | Data Val | Result | Lab Flag | Data Val |
| 1,3,5-Trinitrobenzene | 99354 | 0.73 | | | 0.8 | | | 0.742 | | | 0.661 | | | 0.599 | | |
| 1,3-Dinitrobenzene | 99650 | 0.000519 | | U | 0.00563 | | | 0.00381 | | | 0.00246 | | | 0.00259 | | |
| 4,4AZOXY | 4,4AZOXY | | | | | | | 0.005 | | U | 0.005 | | U | 0.005 | | U |
| 2,4,6-Trinitrotoluene | 118967 | 5.3 | | | 3.1 | | | 2.89 | | | 2.53 | | | 2.62 | | |
| 2,4-Diamino-6-nitrotoluene | 6629294 | | | | | | | 0.002 | | U | 0.002 | | U | 0.0114 | | |
| 2,4-Dinitrotoluene | 121142 | 0.029 | | | 0.095 | | | 0.0616 | | | 0.0138 | | | 0.0148 | | |
| 2,6-Diamino-4-nitrotoluene | 59229753 | | | | | | | 0.001 | | U | 0.001 | | U | 0.001 | | U |
| 2,6-Dinitrotoluene | 606202 | 0.057 | | U | 0.012 | | U | 0.0002 | | U | 0.0787 | | | 0.0002 | | U |
| 2-Amino-4,6-dinitrotoluene | 35572782 | | | | | | | 0.146 | | | 0.107 | | | 0.126 | | |
| 3,5-dinitroaniline | 618871 | | | | | | | 0.0505 | | | 0.0366 | | | 0.0347 | | |
| 2,2AZOXY | 2,2AZOXY | | | | | | | | | | | | | 0.005 | | U |
| 4-Amino-2,6-dinitrotoluene | 19406510 | | | | | | | 0.0438 | | | 0.0323 | | | 0.0376 | | |
| Ammonium picrate | 131748 | | | | | | | 0.005 | | U | | | | | | |
| TNX | 13980046 | | | | | | | | | | | | | | | |
| DNX | DNX | | | | | | | | | | | | | | | |
| MNX | MNX | | | | | | | | | | | | | | | |
| HMX | 2691410 | 0.35 | | | 0.099 | | | 0.216 | | | 0.197 | | | 0.17 | | |
| m-Nitrotoluene | 99081 | | | | | | | | | | | | | | | |
| MNHMX | MNHMX | | | | | | | | | | | | | | | |
| Nitrobenzene | 98953 | 0.00107 | | U | 0.014 | | U | 0.0002 | | U | 0.0002 | | U | 0.0002 | | U |
| o-Nitrotoluene | 88722 | | | | | | | | | | | | | | | |
| p-Nitrotoluene | 99990 | | | | | | | | | | | | | | | |
| RDX | 121824 | 2.9 | | | 1.2 | | | 2.06 | | | 1.72 | | | 1.78 | | |
| Tetryl | 479458 | 0.028 | | U | 0.095 | | | 0.0005 | | U | 0.0005 | | U | 0.0005 | | U |

(Page 9 of 81)

| | Sample ID | GO | 083 | | GO | 083 | | GC | 0083 | | GO | 083 | | GO | 083 | |
|----------------------------|-----------------|---------|-------------|-------------|---------|-------------|-------------|---------|-------------|-------------|---------|-------------|-------------|---------|-------------|-------------|
| | Collection Date | 5/29/ | 1996 | | 6/24/ | 1996 | | 7/29 | /1996 | | 11/5/ | /1996 | | 2/24 | /1997 | |
| Sa | imple Purpose | RE | ΞG | | RI | ΞG | | RI | EG | | RI | ΞG | | RI | ΞG | |
| | Units | mç | g/L | | mç | g/L | | m | g/L | | m | g/L | | m | g/L | |
| ANALYTE | CAS Number | Result | Lab Flag | Data Val |
| 1,3,5-Trinitrobenzene | 99354 | 0.624 | | | 0.678 | | | 0.701 | | | 0.58 | | | 0.418 | | |
| 1,3-Dinitrobenzene | 99650 | 0.00263 | | | 0.00247 | | | 0.00264 | | | 0.00175 | | | 0.00083 | | |
| 4,4AZOXY | 4,4AZOXY | 0.005 | | U |
| 2,4,6-Trinitrotoluene | 118967 | 2.52 | | | 2.84 | | | 2.33 | | | 2.19 | | | 1.78 | | |
| 2,4-Diamino-6-nitrotoluene | 6629294 | 0.002 | | U | 0.002 | | U | 0.00305 | | | 0.002 | | U | 0.002 | | U |
| 2,4-Dinitrotoluene | 121142 | 0.0525 | | | 0.0586 | | | 0.043 | | | 0.0133 | | | 0.0005 | | U |
| 2,6-Diamino-4-nitrotoluene | 59229753 | 0.001 | | U |
| 2,6-Dinitrotoluene | 606202 | 0.0002 | | U |
| 2-Amino-4,6-dinitrotoluene | 35572782 | 0.15 | | | 0.164 | | | 0.182 | | | 0.138 | | | 0.111 | | |
| 3,5-dinitroaniline | 618871 | 0.0394 | | | 0.0462 | | | 0.0467 | | | 0.0352 | | | 0.0214 | | |
| 2,2AZOXY | 2,2AZOXY | 0.005 | | U | 0.005 | | U | | | | | | | | | |
| 4-Amino-2,6-dinitrotoluene | 19406510 | 0.0413 | | | 0.0467 | | | 0.0625 | | | 0.037 | | | 0.0261 | | |
| Ammonium picrate | 131748 | | | | | | | | | | | | | | | |
| TNX | 13980046 | | | | | | | | | | 0.0002 | | U | 0.0002 | | U |
| DNX | DNX | | | | | | | | | | | | | | | |
| MNX | MNX | | | | | | | | | | 0.0002 | | U | 0.0002 | | U |
| HMX | 2691410 | 0.175 | | | 0.19 | | | 0.212 | | | 0.152 | | | 0.102 | | |
| m-Nitrotoluene | 99081 | | | | | | | | | | | | | | | |
| MNHMX | MNHMX | | | | | | | | | | | | | | | |
| Nitrobenzene | 98953 | 0.0002 | | U |
| o-Nitrotoluene | 88722 | | | | | | | | | | | | | | | |
| p-Nitrotoluene | 99990 | | | | | | | | | | | | | | | |
| RDX | 121824 | 1.62 | | | 1.95 | | | 1.68 | | | 1.4 | | | 0.84 | | |
| Tetryl | 479458 | 0.0005 | | U |

(Page 10 of 81)

| | Sample ID | GO | 083 | | GO | 083 | | GC | 0083 | | GO | 083 | | GO | 083 | |
|----------------------------|-----------------|---------|-------------|-------------|---------|-------------|-------------|---------|-------------|-------------|---------|-------------|-------------|---------|-------------|-------------|
| (| Collection Date | 6/1/ | 1997 | | 8/18/ | 1997 | | 11/1 | 7/1997 | | 2/23/ | 1998 | | 5/18/ | 1998 | |
| Sa | ample Purpose | RI | ΞG | | RE | ΞG | | R | EG | | RE | ∃G | | RI | ΞG | |
| | Units | m | g/L | | mį | g/L | | m | ıg/L | | mç | g/L | | m | g/L | |
| ANALYTE | CAS Number | Result | Lab Flag | Data Val |
| 1,3,5-Trinitrobenzene | 99354 | 0.514 | | | 0.602 | | | 0.574 | | | 0.483 | | | 0.494 | | |
| 1,3-Dinitrobenzene | 99650 | 0.00161 | | | 0.00136 | | | 0.00155 | | | 0.00146 | | | 0.00242 | | |
| 4,4AZOXY | 4,4AZOXY | 0.005 | | U |
| 2,4,6-Trinitrotoluene | 118967 | 2 | | | 2.18 | | | 1.999 | | | 1.71 | | | 1.78 | | |
| 2,4-Diamino-6-nitrotoluene | 6629294 | 0.002 | | U | 0.002 | | U | 0.002 | | U | 0.00084 | | J | 0.002 | | U |
| 2,4-Dinitrotoluene | 121142 | 0.00983 | | | 0.0759 | | | 0.0711 | | | 0.0119 | | | 0.00619 | | |
| 2,6-Diamino-4-nitrotoluene | 59229753 | 0.001 | | U |
| 2,6-Dinitrotoluene | 606202 | 0.0002 | | U |
| 2-Amino-4,6-dinitrotoluene | 35572782 | 0.105 | | | 0.115 | | | 0.093 | | | 0.0822 | | | 0.00807 | | |
| 3,5-dinitroaniline | 618871 | 0.024 | | | 0.025 | | | 0.0211 | | | 0.0206 | | | 0.0217 | | |
| 2,2AZOXY | 2,2AZOXY | | | | | | | | | | | | | | | |
| 4-Amino-2,6-dinitrotoluene | 19406510 | 0.0235 | | | 0.0199 | | | 0.021 | | | 0.0186 | | | 0.0222 | | |
| Ammonium picrate | 131748 | | | | | | | | | | | | | | | |
| TNX | 13980046 | 0.0002 | | U | 0.0002 | | U | 0.0002 | | U | 0.00313 | | | | | |
| DNX | DNX | 0.0005 | | U | | | |
| MNX | MNX | 0.0002 | | U | 0.0002 | | U | 0.0002 | | U | 0.00161 | | | | | |
| HMX | 2691410 | 0.105 | | | 0.142 | | | 0.121 | | | 0.0895 | | | 0.0999 | | |
| m-Nitrotoluene | 99081 | | | | | | | | | | | | | | | |
| MNHMX | MNHMX | | | | | | | | | | 0.00276 | | | | | |
| Nitrobenzene | 98953 | 0.0002 | | U | 0.0002 | | U | 0.0002 | | U | 0.00655 | | | 0.0002 | | U |
| o-Nitrotoluene | 88722 | | | | | | | | | | | | | | | |
| p-Nitrotoluene | 99990 | | | | | | | | | | | | | | | |
| RDX | 121824 | 0.757 | | | 0.938 | | | 0.573 | | | 0.344 | | | 0.382 | | |
| Tetryl | 479458 | 0.0005 | | U |

(Page 11 of 81)

| | Sample ID | GO | 083 | | GO | 083 | |
|----------------------------|-----------------|---------|-------------|-------------|---------|-------------|-------------|---------|-------------|-------------|---------|-------------|-------------|--------|-------------|-------------|
| C | Collection Date | 8/10/ | 1998 | | 2/16/ | /1999 | | 5/24/ | /1999 | | 8/16/ | 1999 | | 2/7/2 | 2000 | |
| Sa | mple Purpose | RE | EG | | RI | ΞG | | RI | EG | | RE | EG | | RE | EG | |
| | Units | mç | g/L | | m | g/L | | m | g/L | | mç | g/L | | mç | g/L | |
| ANALYTE | CAS Number | Result | Lab Flag | Data Val | Result | Lab Flag | Data Val |
| 1,3,5-Trinitrobenzene | 99354 | 0.478 | | | 0.331 | | | 0.457 | | | 0.435 | | | 0.377 | | |
| 1,3-Dinitrobenzene | 99650 | 0.00137 | | | 0.00089 | | | 0.00108 | | | 0.00082 | | | 0.0002 | | U |
| 4,4AZOXY | 4,4AZOXY | 0.005 | | U | 0.005 | | U |
| 2,4,6-Trinitrotoluene | 118967 | 1.8 | | | 1.438 | | | 1.43 | | | 1.31 | | | 1.08 | | |
| 2,4-Diamino-6-nitrotoluene | 6629294 | 0.00083 | | J | 0.00333 | | | 0.00147 | | | 0.00752 | | | 0.0038 | | |
| 2,4-Dinitrotoluene | 121142 | 0.0426 | | | 0.0301 | | | 0.0002 | | U | 0.0358 | | | 0.0332 | | |
| 2,6-Diamino-4-nitrotoluene | 59229753 | 0.001 | | U | 0.001 | | U | 0.00226 | | | 0.001 | | U | 0.001 | | U |
| 2,6-Dinitrotoluene | 606202 | 0.0002 | | U | 0.0002 | | U |
| 2-Amino-4,6-dinitrotoluene | 35572782 | 0.0795 | | | 0.0682 | | | 0.0002 | | U | 0.0614 | | | 0.0002 | | U |
| 3,5-dinitroaniline | 618871 | 0.00876 | | | 0.00823 | | | 0.0113 | | | 0.0115 | | | 0.0186 | | |
| 2,2AZOXY | 2,2AZOXY | | | | | | | | | | | | | | | |
| 4-Amino-2,6-dinitrotoluene | 19406510 | 0.0205 | | | 0.0182 | | | 0.0678 | | | 0.0235 | | | 0.0283 | | |
| Ammonium picrate | 131748 | | | | | | | | | | | | | | | |
| TNX | 13980046 | 0.00379 | | | 0.0002 | | U | 0.0002 | | U | 0.0002 | | U | 0.0002 | | U |
| DNX | DNX | 0.0005 | | U | 0.0005 | | U |
| MNX | MNX | 0.00065 | | | 0.0002 | | U | 0.00093 | | | 0.0002 | | U | 0.0002 | | U |
| HMX | 2691410 | 0.0878 | | | 0.0419 | | | 0.0662 | | | 0.0546 | | | 0.0468 | | |
| m-Nitrotoluene | 99081 | 0.0002 | | U | 0.0002 | | U |
| MNHMX | MNHMX | 0.0025 | | U | 0.0025 | | U |
| Nitrobenzene | 98953 | 0.0002 | | U | 0.0002 | | U |
| o-Nitrotoluene | 88722 | 0.0002 | | U | 0.0002 | | U |
| p-Nitrotoluene | 99990 | 0.0002 | | U | 0.0002 | | U |
| RDX | 121824 | 0.336 | | | 0.281 | | | 0.375 | | | 0.366 | | | 0.371 | | |
| Tetryl | 479458 | 0.0005 | | U | 0.0005 | | U |

(Page 12 of 81)

| | Sample ID | GO | 083 | | GC | 083 | | GC | 0083 | | GO | 083 | | GO | 083 | |
|----------------------------|-----------------|---------|-------------|-------------|---------|-------------|-------------|---------|-------------|-------------|---------|-------------|-------------|---------|-------------|-------------|
| (| Collection Date | 5/15/ | 2000 | | 8/3/ | 2000 | | 12/7 | /2000 | | 3/5/2 | 2001 | | 5/25/ | /2001 | |
| Sa | ample Purpose | RI | EG | | RI | EG | | RI | EG | | RE | G | | RI | ΞG | |
| | Units | m | g/L | | m | g/L | | m | g/L | | mç | g/L | | m | g/L | |
| ANALYTE | CAS Number | Result | Lab Flag | Data Val |
| 1,3,5-Trinitrobenzene | 99354 | 0.356 | | | 0.353 | | | 0.329 | | | 0.304 | | | 0.337 | | |
| 1,3-Dinitrobenzene | 99650 | 0.0002 | | U | 0.00018 | | J | 0.0002 | | U | 0.0002 | | U | 0.00042 | | |
| 4,4AZOXY | 4,4AZOXY | 0.005 | | U |
| 2,4,6-Trinitrotoluene | 118967 | 1.08 | | | 1.05 | | | 0.859 | | | 0.688 | | | 0.818 | | |
| 2,4-Diamino-6-nitrotoluene | 6629294 | 0.00104 | | J | 0.0126 | | | 0.00099 | | J | 0.002 | | U | 0.002 | | U |
| 2,4-Dinitrotoluene | 121142 | 0.0348 | | | 0.00423 | | | 0.00465 | | | 0.00394 | | | 0.0002 | | U |
| 2,6-Diamino-4-nitrotoluene | 59229753 | 0.00269 | | | 0.00308 | | | 0.00454 | | | 0.001 | | U | 0.001 | | U |
| 2,6-Dinitrotoluene | 606202 | 0.0002 | | U |
| 2-Amino-4,6-dinitrotoluene | 35572782 | 0.0689 | | | 0.0547 | | | 0.0773 | | | 0.0673 | | | 0.0428 | | |
| 3,5-dinitroaniline | 618871 | 0.00689 | | | 0.00336 | | | 0.00741 | | | 0.00622 | | | 0.00583 | | |
| 2,2AZOXY | 2,2AZOXY | | | | 0.005 | | U | 0.005 | | U | | | | | | |
| 4-Amino-2,6-dinitrotoluene | 19406510 | 0.03 | | | 0.036 | | | 0.0554 | | | 0.0446 | | | 0.0377 | | |
| Ammonium picrate | 131748 | | | | | | | | | | | | | | | |
| TNX | 13980046 | 0.0002 | | U |
| DNX | DNX | 0.0005 | | U |
| MNX | MNX | 0.0002 | | U | 0.00081 | | | 0.0002 | | U | 0.0002 | | U | 0.0002 | | U |
| HMX | 2691410 | 0.0495 | | | 0.0413 | | | 0.0491 | | | 0.0447 | | | 0.053 | | |
| m-Nitrotoluene | 99081 | 0.0002 | | U |
| MNHMX | MNHMX | 0.0025 | | U | | | | | | | | | | | | |
| Nitrobenzene | 98953 | 0.0002 | | U |
| o-Nitrotoluene | 88722 | 0.0002 | | U |
| p-Nitrotoluene | 99990 | 0.0002 | | U |
| RDX | 121824 | 0.404 | | | 0.427 | | | 0.379 | | | 0.325 | | | 0.404 | | |
| Tetryl | 479458 | 0.0005 | | U |

(Page 13 of 81)

| | Sample ID | GO | 083 | | GO | 083 | | GO | 083 | |
|----------------------------|-----------------|---------|-------------|-------------|--------|-------------|-------------|---------|-------------|-------------|
| (| Collection Date | 9/7/2 | 2001 | | 3/14/ | 2002 | | 6/11/ | /2002 | |
| Sa | ample Purpose | RE | EG | | RE | G | | RI | ΞG | |
| | Units | m | g/L | | mg | g/L | | m | g/L | |
| ANALYTE | CAS Number | Result | Lab Flag | Data Val | Result | Lab Flag | Data Val | Result | Lab Flag | Data Val |
| 1,3,5-Trinitrobenzene | 99354 | 0.0297 | | | 0.365 | | | 0.339 | | |
| 1,3-Dinitrobenzene | 99650 | 0.0002 | | U | 0.0002 | | U | 0.0002 | | U |
| 4,4AZOXY | 4,4AZOXY | 0.005 | | U | 0.005 | | U | 0.005 | | U |
| 2,4,6-Trinitrotoluene | 118967 | 0.829 | | | 0.794 | | | 0.725 | | |
| 2,4-Diamino-6-nitrotoluene | 6629294 | 0.002 | | U | 0.002 | | U | 0.002 | | U |
| 2,4-Dinitrotoluene | 121142 | 0.0002 | | U | 0.0002 | | U | 0.0002 | | U |
| 2,6-Diamino-4-nitrotoluene | 59229753 | 0.001 | | U | 0.001 | | U | 0.001 | | U |
| 2,6-Dinitrotoluene | 606202 | 0.0002 | | U | 0.0002 | | U | 0.0002 | | U |
| 2-Amino-4,6-dinitrotoluene | 35572782 | 0.053 | | | 0.05 | | | 0.0601 | | |
| 3,5-dinitroaniline | 618871 | 0.00568 | | | 0.005 | | U | 0.00574 | | |
| 2,2AZOXY | 2,2AZOXY | | | | | | | 0.005 | | U |
| 4-Amino-2,6-dinitrotoluene | 19406510 | 0.037 | | | 0.041 | | | 0.0655 | | |
| Ammonium picrate | 131748 | | | | | | | | | |
| TNX | 13980046 | 0.0002 | | U | 0.0002 | | U | 0.0002 | | U |
| DNX | DNX | 0.0005 | | U | 0.0005 | | U | 0.0005 | | U |
| MNX | MNX | 0.0002 | | U | 0.0002 | | U | 0.0002 | | U |
| HMX | 2691410 | 0.0656 | | | 0.066 | | | 0.0767 | | |
| m-Nitrotoluene | 99081 | 0.0002 | | U | 0.0002 | | U | 0.0002 | | U |
| MNHMX | MNHMX | | | | | | | | | |
| Nitrobenzene | 98953 | 0.0002 | | U | 0.0002 | | U | 0.0002 | | U |
| o-Nitrotoluene | 88722 | 0.0002 | | U | 0.0002 | | U | 0.0002 | | U |
| p-Nitrotoluene | 99990 | 0.0002 | | U | 0.0002 | | U | 0.0002 | | U |
| RDX | 121824 | 0.328 | | | 0.405 | | | 0.38 | | |
| Tetryl | 479458 | 0.0005 | | U | 0.0005 | | U | 0.0005 | | U |

(Page 14 of 81)

| | Sample ID | GO | 084 | | GO | 084 | | GO | 084 | | GO | 084 | |
|----------------------------|-----------------|----------|-------------|-------------|----------|-------------|-------------|----------|-------------|-------------|---------|-------------|-------------|
| | Collection Date | 10/26 | /1990 | | 2/25/ | 1994 | | 2/25/ | 1994 | | 7/11/ | /2003 | |
| | Sample Purpose | RE | EG | | FD | UP | | RI | ∃G | | RI | EG | |
| | Units | mç | g/L | | mç | g/L | | m | g/L | | m | g/L | |
| ANALYTE | CAS Number | Result | Lab Flag | Data Val | Result | Lab Flag | Data Val | Result | Lab Flag | Data Val | Result | Lab Flag | Data Val |
| 1,3,5-Trinitrobenzene | 99354 | 0.55 | | | 0.31 | | | 0.32 | | | 0.0815 | | |
| 1,3-Dinitrobenzene | 99650 | 0.000519 | | U | 0.000458 | | U | 0.000458 | | U | 0.0002 | | U |
| 4,4AZOXY | 4,4AZOXY | | | | | | | | | | 0.001 | | U |
| 2,4,6-Trinitrotoluene | 118967 | 0.56 | | | | | | 0.25 | | | 0.0455 | | |
| 2,4-Diamino-6-nitrotoluene | 6629294 | | | | | | | | | | 0.002 | | U |
| 2,4-Dinitrotoluene | 121142 | 0.00307 | | | 0.0112 | | | 0.0121 | | | 0.0002 | | U |
| 2,6-Diamino-4-nitrotoluene | 59229753 | | | | | | | | | | 0.001 | | U |
| 2,6-Dinitrotoluene | 606202 | 0.057 | | U | 0.012 | | U | 0.0006 | | U | 0.0002 | | U |
| 2-Amino-4,6-dinitrotoluene | 35572782 | | | | | | | | | | 0.00597 | | |
| 2,2AZOXY | 2,2AZOXY | | | | | | | | | | 0.001 | | U |
| 4-Amino-2,6-dinitrotoluene | 19406510 | | | | | | | | | | 0.00931 | | |
| TNX | 13980046 | | | | | | | | | | 0.0002 | | U |
| DNX | DNX | | | | | | | | | | 0.0002 | | U |
| MNX | MNX | | | | | | | | | | 0.0002 | | U |
| HMX | 2691410 | 0.0118 | | | 0.014 | | | 0.0133 | | | 0.00039 | | |
| m-Nitrotoluene | 99081 | | | | | | | | | | 0.0002 | | U |
| MNHMX | MNHMX | | | | | | | | | | 0.001 | | U |
| Nitrobenzene | 98953 | 0.00107 | | U | 0.000682 | | U | 0.000682 | | U | 0.0002 | | U |
| o-Nitrotoluene | 88722 | | | | | | | | | | 0.0002 | | U |
| p-Nitrotoluene | 99990 | | | | | | | | | | 0.0002 | | U |
| RDX | 121824 | 0.29 | | | | | | 0.12 | | | 0.0215 | | |
| Tetryl | 479458 | 0.028 | | U | 0.00503 | | | 0.00566 | | | 0.0005 | | U |

(Page 15 of 81)

| | Sample ID | GO | 085 | | GO | 085 | | GO | 085 | | GO | 085 | | GO | 085 | |
|----------------------------|-----------------|---------|-------------|-------------|--------|-------------|-------------|--------|-------------|-------------|--------|-------------|-------------|--------|-------------|-------------|
| C | Collection Date | 10/26 | /1990 | | 3/3/ | 1994 | | 2/28/ | /1996 | | 3/26/ | 1996 | | 4/30/ | /1996 | |
| Sa | mple Purpose | RE | EG | | RE | G | | RI | EG | | RE | EG | | RI | ΞG | |
| | Units | m | g/L | | mç | g/L | | m | g/L | | mç | g/L | | m | g/L | |
| ANALYTE | CAS Number | Result | Lab Flag | Data Val | Result | Lab Flag | Data Val | Result | Lab Flag | Data Val | Result | Lab Flag | Data Val | Result | Lab Flag | Data Val |
| 1,3,5-Trinitrobenzene | 99354 | 7.3 | | | 3.8 | | | 9.15 | | | 9.3 | | | 10.1 | | |
| 1,3-Dinitrobenzene | 99650 | 0.12 | | | 0.032 | | | 0.0428 | | | 0.04 | | | 0.0457 | | |
| 4,4AZOXY | 4,4AZOXY | | | | | | | 0.005 | | U | 0.005 | | U | 0.005 | | U |
| 2,4,6-Trinitrotoluene | 118967 | 16 | | | 4.2 | | | 7.5 | | | 7.85 | | | 9.19 | | |
| 2,4-Diamino-6-nitrotoluene | 6629294 | | | | | | | 0.002 | | U | 0.002 | | U | 0.002 | | U |
| 2,4-Dinitrotoluene | 121142 | 0.13 | | | 0.079 | | | 0.101 | | | 0.0738 | | | 0.0902 | | |
| 2,6-Diamino-4-nitrotoluene | 59229753 | | | | | | | 0.001 | | U | 0.001 | | U | 0.001 | | U |
| 2,6-Dinitrotoluene | 606202 | 0.057 | | U | 0.059 | | U | 0.0002 | | U | 0.0306 | | | 0.0002 | | U |
| 2-Amino-4,6-dinitrotoluene | 35572782 | | | | | | | 0.291 | | | 0.252 | | | 0.266 | | |
| 3,5-dinitroaniline | 618871 | | | | | | | 0.281 | | | 0.198 | | | 0.194 | | |
| 2,2AZOXY | 2,2AZOXY | | | | | | | | | | | | | 0.005 | | U |
| 4-Amino-2,6-dinitrotoluene | 19406510 | | | | | | | 0.05 | | | 0.0199 | | | 0.0002 | | U |
| Ammonium picrate | 131748 | | | | | | | 0.507 | | | | | | | | |
| TNX | 13980046 | | | | | | | | | | | | | | | |
| DNX | DNX | | | | | | | | | | | | | | | |
| MNX | MNX | | | | | | | | | | | | | | | |
| HMX | 2691410 | 1 | | | 0.31 | | U | 1.3 | | | 1.64 | | | 1.77 | | |
| m-Nitrotoluene | 99081 | | | | | | | | | | | | | | | |
| MNHMX | MNHMX | | | | | | | | | | | | | | | |
| Nitrobenzene | 98953 | 0.00107 | | U | 0.067 | | U | 0.0002 | | U | 0.0002 | | U | 0.0002 | | U |
| o-Nitrotoluene | 88722 | | | | | | | | | | | | | | | |
| Picric acid | 88891 | | | | | | | | | | | | | | | |
| p-Nitrotoluene | 99990 | | | | | | | | | | | | | | | |
| RDX | 121824 | 7.6 | | | 3.8 | | | 11.8 | | | 11 | | | 13 | | |
| Tetryl | 479458 | 0.028 | | U | 0.31 | | | 0.0005 | | U | 0.0005 | | U | 0.0005 | | U |

(Page 16 of 81)

| | Sample ID | GO | 085 | | GO | 085 | | GO | 085 | | GO | 085 | | GO | 085 | |
|----------------------------|-----------------|--------|-------------|-------------|--------|-------------|-------------|--------|-------------|-------------|---------|-------------|-------------|--------|-------------|-------------|
| C | Collection Date | 5/29/ | 1996 | | 6/24/ | /1996 | | 7/29/ | /1996 | | 11/5/ | 1996 | | 2/24/ | 1997 | |
| Sa | mple Purpose | RE | EG | | RI | ΞG | | RI | EG | | RE | EG | | RE | EG | |
| | Units | m | g/L | | m | g/L | | m | g/L | | mç | g/L | | m | g/L | |
| ANALYTE | CAS Number | Result | Lab Flag | Data Val | Result | Lab Flag | Data Val | Result | Lab Flag | Data Val | Result | Lab Flag | Data Val | Result | Lab Flag | Data Val |
| 1,3,5-Trinitrobenzene | 99354 | 9.1 | | | 10.6 | | | 9.99 | | | 9.71 | | | 8.82 | | |
| 1,3-Dinitrobenzene | 99650 | 0.0386 | | | 0.038 | | | 0.0359 | | | 0.039 | | | 0.026 | | |
| 4,4AZOXY | 4,4AZOXY | 0.005 | | U | 0.005 | | U | 0.005 | | U | 0.005 | | U | 0.005 | | U |
| 2,4,6-Trinitrotoluene | 118967 | 7.47 | | | 8.07 | | | 7.2 | | | 7.35 | | | 6.37 | | |
| 2,4-Diamino-6-nitrotoluene | 6629294 | 0.002 | | U | 0.002 | | U | 0.002 | | U | 0.00696 | | | 0.002 | | U |
| 2,4-Dinitrotoluene | 121142 | 0.0916 | | | 0.0908 | | | 0.0757 | | | 0.0907 | | | 0.0546 | | |
| 2,6-Diamino-4-nitrotoluene | 59229753 | 0.001 | | U | 0.001 | | U | 0.001 | | U | 0.001 | | U | 0.001 | | U |
| 2,6-Dinitrotoluene | 606202 | 0.0002 | | U | 0.0002 | | U | 0.0002 | | U | 0.0002 | | U | 0.0002 | | U |
| 2-Amino-4,6-dinitrotoluene | 35572782 | 0.276 | | | 0.299 | | | 0.344 | | | 0.275 | | | 0.294 | | |
| 3,5-dinitroaniline | 618871 | 0.29 | | | 0.306 | | | 0.242 | | | 0.187 | | | 0.136 | | |
| 2,2AZOXY | 2,2AZOXY | 0.005 | | U | 0.005 | | U | | | | | | | | | |
| 4-Amino-2,6-dinitrotoluene | 19406510 | 0.0002 | | U | 0.0002 | | U | 0.0002 | | U | 0.0002 | | U | 0.0002 | | U |
| Ammonium picrate | 131748 | | | | | | | | | | | | | | | |
| TNX | 13980046 | | | | | | | | | | 0.0002 | | U | 0.0002 | | U |
| DNX | DNX | | | | | | | | | | | | | | | |
| MNX | MNX | | | | | | | | | | 0.0002 | | U | 0.0002 | | U |
| HMX | 2691410 | 1.63 | | | 1.82 | | | 1.7 | | | 1.45 | | | 1.4 | | |
| m-Nitrotoluene | 99081 | | | | | | | | | | | | | | | |
| MNHMX | MNHMX | | | | | | | | | | | | | | | |
| Nitrobenzene | 98953 | 0.0002 | | U | 0.0002 | | U | 0.0002 | | U | 0.0002 | | U | 0.0002 | | U |
| o-Nitrotoluene | 88722 | | | | | | | | | | | | | | | |
| Picric acid | 88891 | | | | | | | | | | | | | | | |
| p-Nitrotoluene | 99990 | | | | | | | | | | | | | | | |
| RDX | 121824 | 10.5 | | | 9.05 | | | 8.63 | | | 8.52 | | | 7.39 | | |
| Tetryl | 479458 | 0.0005 | | U | 0.0005 | | U | 0.0005 | | U | 0.0005 | | U | 0.0005 | | U |

(Page 17 of 81)

| | Sample ID | GO | 085 | GC | 0085 | | GC | 085 | | GO | 085 | | GO | 085 | |
|----------------------------|-----------------|--------|----------------------|--------|-------------|-------------|--------|-------------|-------------|---------|-------------|-------------|--------|-------------|-------------|
| C | Collection Date | 6/1/ | 1997 | 8/18 | /1997 | | 11/17 | 7/1997 | | 2/23/ | 1998 | | 5/18 | /1998 | |
| Sa | imple Purpose | RI | EG | R | EG | | RI | EG | | RI | ∃G | | RI | EG | |
| | Units | m | g/L | m | g/L | | m | g/L | | m | g/L | | m | g/L | |
| ANALYTE | CAS Number | Result | Lab Data Flag Val | Result | Lab Flag | Data Val | Result | Lab Flag | Data Val | Result | Lab Flag | Data Val | Result | Lab Flag | Data Val |
| 1,3,5-Trinitrobenzene | 99354 | 8.98 | | 7.54 | | | 9.124 | | | 8.33 | | | 7.79 | | |
| 1,3-Dinitrobenzene | 99650 | 0.0247 | | 0.0233 | | | 0.0254 | | | 0.0258 | | | 0.0002 | | U |
| 4,4AZOXY | 4,4AZOXY | 0.005 | U | 0.005 | | U | 0.005 | | U | 0.005 | | U | 0.005 | | U |
| 2,4,6-Trinitrotoluene | 118967 | 5.79 | | 4.86 | | | 6.149 | | | 5.32 | | | 5.06 | | |
| 2,4-Diamino-6-nitrotoluene | 6629294 | 0.002 | U | 0.002 | | U | 0.002 | | U | 0.00364 | | | 0.002 | | U |
| 2,4-Dinitrotoluene | 121142 | 0.0573 | | 0.0531 | | | 0.0585 | | | 0.0583 | | | 0.0569 | | |
| 2,6-Diamino-4-nitrotoluene | 59229753 | 0.001 | U | 0.001 | | U | 0.001 | | U | 0.001 | | U | 0.001 | | U |
| 2,6-Dinitrotoluene | 606202 | 0.0002 | U | 0.0002 | | U | 0.0002 | | U | 0.0002 | | U | 0.0002 | | U |
| 2-Amino-4,6-dinitrotoluene | 35572782 | 0.253 | | 0.228 | | | 0.0002 | | U | 0.214 | | | 0.233 | | |
| 3,5-dinitroaniline | 618871 | 0.155 | | 0.142 | | | 0.144 | | | 0.151 | | | 0.146 | | |
| 2,2AZOXY | 2,2AZOXY | | | | | | | | | | | | | | |
| 4-Amino-2,6-dinitrotoluene | 19406510 | 0.0002 | U | 0.0002 | | U | 0.0002 | | U | 0.0002 | | U | 0.0002 | | U |
| Ammonium picrate | 131748 | | | | | | | | | | | | | | |
| TNX | 13980046 | 0.0002 | U | 0.0002 | | U | 0.0002 | | U | 0.0002 | | U | | | |
| DNX | DNX | 0.0005 | U | 0.0005 | | U | 0.0005 | | U | 0.0005 | | U | | | |
| MNX | MNX | 0.0002 | U | 0.0002 | | U | 0.0002 | | U | 0.00948 | | | | | |
| HMX | 2691410 | 1.36 | | 0.943 | | | 1.343 | | | 1.12 | | | 1.03 | | |
| m-Nitrotoluene | 99081 | | | | | | | | | | | | | | |
| MNHMX | MNHMX | | | | | | | | | 0.0375 | | | | | |
| Nitrobenzene | 98953 | 0.0002 | U | 0.0002 | | U | 0.0002 | | U | 0.0002 | | U | 0.0002 | | U |
| o-Nitrotoluene | 88722 | | | | | | | | | | | | | | |
| Picric acid | 88891 | | | | | | | | | | | | | | |
| p-Nitrotoluene | 99990 | | | | | | | | | | | | | | |
| RDX | 121824 | 6.69 | | 7.31 | | | 8.283 | | | 6.81 | | | 7.62 | | |
| Tetryl | 479458 | 0.0005 | U | 0.0005 | | U | 0.0005 | | U | 0.0005 | | U | 0.0005 | | U |

Table 5-1
Groundwater Analytical Results (Explosives Only)
Area P 3rd Five-Year Review
Louisiana Army Ammunition Plant
Doyline, Louisiana

(Page 18 of 81)

| | Sample ID | GO | 085 | | GC | 085 | | GC | 085 | | GO | 085 | | GO | 085 | |
|----------------------------|-----------------|---------|-------------|-------------|--------|-------------|-------------|---------|-------------|-------------|--------|-------------|-------------|--------|-------------|-------------|
| C | Collection Date | 8/10/ | /1998 | | 2/16 | /1999 | | 5/24 | /1999 | | 8/16/ | 1999 | | 2/7/2 | 2000 | |
| Sa | ımple Purpose | RI | EG | | RI | EG | | R | EG | | RE | ĒG | | RE | EG | |
| | Units | m | g/L | | m | g/L | | m | g/L | | mç | g/L | | m | g/L | |
| ANALYTE | CAS Number | Result | Lab Flag | Data Val | Result | Lab Flag | Data Val | Result | Lab Flag | Data Val | Result | Lab Flag | Data Val | Result | Lab Flag | Data Val |
| 1,3,5-Trinitrobenzene | 99354 | 8.15 | | | 9.64 | | | 7.85 | | | 6.95 | | | 9.12 | | |
| 1,3-Dinitrobenzene | 99650 | 0.0243 | | | 0.0229 | | | 0.0226 | | | 0.0177 | | | 0.0209 | | |
| 4,4AZOXY | 4,4AZOXY | 0.005 | | U | 0.005 | | U | 0.005 | | U | 0.005 | | U | 0.005 | | U |
| 2,4,6-Trinitrotoluene | 118967 | 5 | | | 5.6 | | | 4.78 | | | 4.16 | | | 5.13 | | |
| 2,4-Diamino-6-nitrotoluene | 6629294 | 0.00099 | | J | 0.002 | | U | 0.0033 | | | 0.002 | | U | 0.002 | | U |
| 2,4-Dinitrotoluene | 121142 | 0.0563 | | | 0.0594 | | | 0.0552 | | | 0.0567 | | | 0.325 | | |
| 2,6-Diamino-4-nitrotoluene | 59229753 | 0.001 | | U | 0.001 | | U | 0.00435 | | | 0.001 | | U | 0.001 | | U |
| 2,6-Dinitrotoluene | 606202 | 0.0002 | | U | 0.0002 | | U | 0.0002 | | U | 0.0002 | | U | 0.0002 | | U |
| 2-Amino-4,6-dinitrotoluene | 35572782 | 0.215 | | | 0.184 | | | 0.19 | | | 0.177 | | | 0.209 | | |
| 3,5-dinitroaniline | 618871 | 0.104 | | | 0.227 | | | 0.186 | | | 0.168 | | | 0.104 | | |
| 2,2AZOXY | 2,2AZOXY | | | | | | | | | | | | | | | |
| 4-Amino-2,6-dinitrotoluene | 19406510 | 0.0002 | | U | 0.0002 | | U | 0.0002 | | U | 0.0002 | | U | 0.106 | | |
| Ammonium picrate | 131748 | | | | 0.241 | | | | | | | | | | | |
| TNX | 13980046 | 0.0002 | | U | 0.0002 | | U | 0.0002 | | U | 0.0002 | | U | 0.0002 | | U |
| DNX | DNX | 0.0005 | | U | 0.0005 | | U | 0.0005 | | U | 0.0005 | | U | 0.0005 | | U |
| MNX | MNX | 0.00784 | | | 0.0002 | | U | 0.00699 | | | 0.0002 | | U | 0.0002 | | U |
| HMX | 2691410 | 1.03 | | | 1.2 | | | 1.02 | | | 0.865 | | | 0.993 | | |
| m-Nitrotoluene | 99081 | 0.0002 | | U | 0.0002 | | U | 0.0002 | | U | 0.0002 | | U | 0.0002 | | U |
| MNHMX | MNHMX | 0.0025 | | U | 0.0025 | | U | 0.0205 | | | 0.0025 | | U | 0.0025 | | U |
| Nitrobenzene | 98953 | 0.0002 | | U | 0.0002 | | U | 0.0002 | | U | 0.0002 | | U | 0.0002 | | U |
| o-Nitrotoluene | 88722 | 0.0002 | | U | 0.0002 | | U | 0.0002 | | U | 0.0002 | | U | 0.0002 | | U |
| Picric acid | 88891 | | | | | | | | | | | | | | | |
| p-Nitrotoluene | 99990 | 0.0002 | | U | 0.0002 | | U | 0.0002 | | U | 0.0002 | | U | 0.0002 | | U |
| RDX | 121824 | 6.13 | | | 7.98 | | | 6.33 | | | 5.53 | | | 7.85 | | |
| Tetryl | 479458 | 0.0005 | | U | 0.0005 | | U | 0.0005 | | U | 0.0005 | | U | 0.0005 | | U |

(Page 19 of 81)

| | Sample ID | GO | 085 | | GC | 085 | | GC | 085 | | GO | 085 | | GC | 085 | |
|----------------------------|-----------------|---------|------|-------------|---------|-------------|-------------|---------|-------------|-------------|--------|-------------|-------------|--------|-------------|-------------|
| C | Collection Date | 5/15/ | 2000 | | 8/3/ | 2000 | | 12/7 | /2000 | | 3/5/2 | 2001 | | 5/25 | /2001 | |
| Sa | ample Purpose | RI | EG | | RI | EG | | R | EG | | RE | ∃G | | R | EG | |
| | Units | m | g/L | | m | g/L | | m | g/L | | mç | g/L | | m | g/L | |
| ANALYTE | CAS Number | Result | | Data Val | Result | Lab Flag | Data Val | Result | Lab Flag | Data Val | Result | Lab Flag | Data Val | Result | Lab Flag | Data Val |
| 1,3,5-Trinitrobenzene | 99354 | 6.47 | | | 5.74 | | | 5.74 | | | 5.17 | | | 7.39 | | |
| 1,3-Dinitrobenzene | 99650 | 0.0152 | | | 0.0271 | | | 0.0239 | | | 0.0176 | | | 0.0171 | | |
| 4,4AZOXY | 4,4AZOXY | 0.005 | U | | 0.005 | | U | 0.005 | | U | 0.005 | | U | 0.005 | | U |
| 2,4,6-Trinitrotoluene | 118967 | 3.78 | | | 2.97 | | | 2.91 | | | 2.81 | | | 3.38 | | |
| 2,4-Diamino-6-nitrotoluene | 6629294 | 0.00283 | | | 0.0208 | | | 0.002 | | U | 0.002 | | U | 0.002 | | U |
| 2,4-Dinitrotoluene | 121142 | 0.0394 | | | 0.04 | | | 0.0559 | | | 0.0442 | | | 0.0439 | | |
| 2,6-Diamino-4-nitrotoluene | 59229753 | 0.00466 | | | 0.00581 | | | 0.001 | | U | 0.001 | | U | 0.001 | | U |
| 2,6-Dinitrotoluene | 606202 | 0.0002 | U | | 0.0002 | | U | 0.0002 | | U | 0.0002 | | U | 0.0002 | | U |
| 2-Amino-4,6-dinitrotoluene | 35572782 | 0.172 | | | 0.168 | | | 0.181 | | | 0.175 | | | 0.174 | | |
| 3,5-dinitroaniline | 618871 | 0.141 | | | 0.14 | | | 0.00942 | | | 0.189 | | | 0.0585 | | |
| 2,2AZOXY | 2,2AZOXY | | | | 0.005 | | U | 0.005 | | U | | | | | | |
| 4-Amino-2,6-dinitrotoluene | 19406510 | 0.0002 | U | | 0.0882 | | | 0.0002 | | U | 0.0002 | | U | 0.0336 | | |
| Ammonium picrate | 131748 | | | | | | | | | | | | | | | |
| TNX | 13980046 | 0.0002 | U | | 0.0002 | | U | 0.0002 | | U | 0.0002 | | U | 0.0002 | | U |
| DNX | DNX | 0.0005 | U | | 0.0005 | | U | 0.0005 | | U | 0.0005 | | U | 0.0005 | | U |
| MNX | MNX | 0.00384 | | | 0.00418 | | | 0.0002 | | U | 0.0002 | | U | 0.0002 | | U |
| HMX | 2691410 | 0.517 | | | 0.397 | | | 0.553 | | | 0.485 | | | 0.556 | | |
| m-Nitrotoluene | 99081 | 0.0002 | U | | 0.0002 | | U | 0.0002 | | U | 0.0002 | | U | 0.0002 | | U |
| MNHMX | MNHMX | 0.0025 | U | | | | | | | | | | | | | |
| Nitrobenzene | 98953 | 0.0002 | U | | 0.0002 | | U | 0.0002 | | U | 0.0002 | | U | 0.0002 | | U |
| o-Nitrotoluene | 88722 | 0.0002 | U | | 0.0002 | | U | 0.0002 | | U | 0.0002 | | U | 0.0002 | | U |
| Picric acid | 88891 | | | | 0.112 | | | | | | | | | | | |
| p-Nitrotoluene | 99990 | 0.0002 | U | | 0.0002 | | U | 0.0002 | | U | 0.0002 | | U | 0.0002 | | U |
| RDX | 121824 | 5.45 | | | 3.73 | | | 5.08 | | | 4.12 | | | 4.04 | | |
| Tetryl | 479458 | 0.0005 | U | | 0.0005 | | U | 0.0005 | | U | 0.0005 | | U | 0.138 | | |

(Page 20 of 81)

| | Sample ID | GO | 085 | | GO | 085 | | GO | 085 | | GO | 085 | |
|----------------------------|-----------------|--------|-------------|-------------|---------|-------------|-------------|--------|-------------|-------------|--------|-------------|-------------|
| C | Collection Date | 3/14/ | 2002 | | 9/7/2 | 2001 | | 6/11/ | 2002 | | 12/3/ | 2004 | |
| Sa | mple Purpose | RE | EG | | RE | EG | | RE | EG | | RE | EG | |
| | Units | mç | g/L | | mç | g/L | | mç | g/L | | m | g/L | |
| ANALYTE | CAS Number | Result | Lab Flag | Data Val | Result | Lab Flag | Data Val | Result | Lab Flag | Data Val | Result | Lab Flag | Data Val |
| 1,3,5-Trinitrobenzene | 99354 | 5.43 | | | 7.08 | | | 7.51 | | | 6.6 | | |
| 1,3-Dinitrobenzene | 99650 | 0.0159 | | | 0.00214 | | | 0.016 | | | 0.3 | | U |
| 4,4AZOXY | 4,4AZOXY | 0.005 | | U | 0.005 | | U | 0.005 | | U | | | |
| 2,4,6-Trinitrotoluene | 118967 | 2.37 | | | 3.27 | | | 3 | | | 3 | | |
| 2,4-Diamino-6-nitrotoluene | 6629294 | 0.002 | | U | 0.002 | | U | 0.002 | | U | | | |
| 2,4-Dinitrotoluene | 121142 | 0.0002 | | U | 0.0002 | | U | 0.0002 | | U | 0.1 | | J |
| 2,6-Diamino-4-nitrotoluene | 59229753 | 0.001 | | U | 0.001 | | U | 0.001 | | U | | | |
| 2,6-Dinitrotoluene | 606202 | 0.0002 | | U | 0.0002 | | U | 0.0002 | | U | 0.5 | | U |
| 2-Amino-4,6-dinitrotoluene | 35572782 | 0.0002 | | U | 0.202 | | | 0.135 | | | 0.3 | | U |
| 3,5-dinitroaniline | 618871 | 0.005 | | U | 0.068 | | | 0.005 | | U | | | |
| 2,2AZOXY | 2,2AZOXY | | | | | | | 0.005 | | U | | | |
| 4-Amino-2,6-dinitrotoluene | 19406510 | 0.0002 | | U | 0.0002 | | U | 0.0002 | | U | 0.5 | | U |
| Ammonium picrate | 131748 | | | | | | | | | | | | |
| TNX | 13980046 | 0.0002 | | U | 0.0002 | | U | 0.0002 | | U | | | |
| DNX | DNX | 0.0005 | | U | 0.0005 | | U | 0.0005 | | U | | | |
| MNX | MNX | 0.0002 | | U | 0.0002 | | U | 0.0002 | | U | | | |
| HMX | 2691410 | 0.447 | | | 0.779 | | | 0.533 | | | 0.89 | | J |
| m-Nitrotoluene | 99081 | 0.0002 | | U | 0.0002 | | U | 0.0002 | | U | 0.5 | | U |
| MNHMX | MNHMX | | | | | | | | | | | | |
| Nitrobenzene | 98953 | 0.0002 | | U | 0.0002 | | U | 0.0002 | | U | 0.3 | | U |
| o-Nitrotoluene | 88722 | 0.0002 | | U | 0.0002 | | U | 0.0002 | | U | 0.5 | | U |
| Picric acid | 88891 | 0.0024 | | U | 0.155 | | | | | | | | |
| p-Nitrotoluene | 99990 | 0.0002 | | U | 0.0002 | | U | 0.0002 | | U | 0.5 | | U |
| RDX | 121824 | 3.98 | | | 6.75 | | | 5.3 | | | 5.3 | | |
| Tetryl | 479458 | 0.109 | | | 0.121 | | | 0.133 | | | 0.5 | | U |

(Page 21 of 81)

| | Sample ID | GO | 104 | | GO | 104 | | GC | 104 | | GO | 104 | | GO | 104 | |
|----------------------------|-----------------|---------|-------|------|---------|------|------|---------|------|------|---------|-------|------|---------|------|------|
| | Collection Date | 10/27 | /1990 | | 3/2/ | 1994 | | 3/2/ | 1994 | | 2/28/ | /1996 | | 3/26/ | 1996 | |
| Sa | imple Purpose | RE | EG | | FD | UP | | RI | EG | | RE | ∃G | | RE | G | |
| | Units | mį | g/L | | m | g/L | | m | g/L | | m | g/L | | mg | J/L | |
| ANALYTE | CAS | Result | Lab | Data | Result | Lab | Data | Result | Lab | Data | Result | Lab | Data | Result | Lab | Data |
| ANALITE | Number | riesuit | Flag | Val | riesuit | Flag | Val | riesuit | Flag | Val | riesuit | Flag | Val | | Flag | Val |
| 1,3,5-Trinitrobenzene | 99354 | 6.7 | | | | | | 6.3 | | | 9.11 | | | 9.84 | | |
| 1,3-Dinitrobenzene | 99650 | 0.66 | | | | | | 0.58 | | | 0.519 | | | 0.537 | | |
| 4,4AZOXY | 4,4AZOXY | | | | | | | | | | 0.005 | | U | 0.005 | | U |
| 2,4,6-Trinitrotoluene | 118967 | 15 | | | | | | 11 | | | 10.5 | | | 11.3 | | |
| 2,4-Diamino-6-nitrotoluene | 6629294 | | | | | | | | | | 0.002 | | U | 0.002 | | U |
| 2,4-Dinitrotoluene | 121142 | 0.72 | | | | | | 0.57 | | | 0.442 | | | 0.345 | | |
| 2,6-Diamino-4-nitrotoluene | 59229753 | | | | | | | | | | 0.001 | | U | 0.001 | | U |
| 2,6-Dinitrotoluene | 606202 | 0.057 | | U | 0.06 | | U | 0.06 | | U | 0.0002 | | U | 0.0863 | | |
| 2-Amino-4,6-dinitrotoluene | 35572782 | | | | | | | | | | 0.165 | | | 0.108 | | |
| 2-Nitrotoluene | 88722 | | | | | | | | | | | | | | | |
| 3,5-dinitroaniline | 618871 | | | | | | | | | | 0.0002 | | U | 0.0168 | | |
| 3-Nitrotoluene | 99081 | | | | | | | | | | | | | | | |
| 2,2AZOXY | 2,2AZOXY | | | | | | | | | | | | | | | |
| 4-Amino-2,6-dinitrotoluene | 19406510 | | | | | | | | | | 0.0002 | | U | 0.0002 | | U |
| 4-Amino-2,6-dinitrotoluene | 9146510 | | | | | | | | | | | | | | | |
| 4-Nitrotoluene | 99990 | | | | | | | | | | | | | | | |
| Ammonium picrate | 131748 | | | | | | | | | | 0.005 | | U | | | |
| TNX | 13980046 | | | | | | | | | | | | | | | |
| DNX | DNX | | | | | | | | | | | | | | | |
| MNX | MNX | | | | | | | | | | | | | | | |
| HMX | 2691410 | 0.75 | | | 0.31 | | U | 0.37 | | U | 1.53 | | | 1.83 | | |
| m-Nitrotoluene | 99081 | | | | | | | | | | | | | | | |
| MNHMX | MNHMX | | | | | | | | | | | | | | | |
| Nitrobenzene | 98953 | 4 | | | | | | 0.068 | | U | 0.0002 | | U | 0.00403 | | |
| o-Nitrotoluene | 88722 | | | | | | | | | | | | | | | |
| p-Nitrotoluene | 99990 | | | | | | | | | | | | | | | |
| RDX | 121824 | 12 | | | | | | 7.1 | | | 23.4 | | | 24.2 | | |
| Tetryl | 479458 | 0.028 | | U | | | | 0.12 | | | 0.0005 | | U | 0.0005 | | U |

(Page 22 of 81)

| | Sample ID | GO | 104 | | GO | 104 | | GC | 104 | | GO | 104 | | GO | 104 | |
|----------------------------|-----------------|--------|-------|------|--------|------|------|--------|-------|------|--------|-------|------|--------|------|------|
| | Collection Date | 4/30/ | /1996 | | 5/29/ | 1996 | | 6/24 | /1996 | | 7/29/ | /1996 | | 11/5/ | 1996 | |
| Sa | ample Purpose | RI | ΞG | | RE | EG | | RI | EG | | RI | EG | | RE | EG | |
| | Units | m | g/L | | mç | g/L | | m | g/L | | m | g/L | | mç | g/L | |
| ANALYTE | CAS | Result | Lab | Data | Result | Lab | Data | Result | Lab | Data | Result | Lab | Data | Result | Lab | Data |
| | Number | | Flag | Val | | Flag | Val | | Flag | Val | | Flag | Val | | Flag | Val |
| 1,3,5-Trinitrobenzene | 99354 | 9.54 | | | 8.72 | | | 9.85 | | | 9.57 | | | 9.28 | | |
| 1,3-Dinitrobenzene | 99650 | 0.45 | | | 0.527 | | | 0.497 | | | 0.559 | | | 0.526 | | |
| 4,4AZOXY | 4,4AZOXY | 0.005 | | U | 0.005 | | U | 0.005 | | U | 0.005 | | U | 0.005 | | U |
| 2,4,6-Trinitrotoluene | 118967 | 13.9 | | | 15.1 | | | 11.5 | | | 11.3 | | | 10.9 | | |
| 2,4-Diamino-6-nitrotoluene | 6629294 | 0.002 | | U | 0.002 | | U | 0.002 | | U | 0.002 | | U | 0.002 | | U |
| 2,4-Dinitrotoluene | 121142 | 0.374 | | | 0.512 | | | 0.453 | | | 0.442 | | | 0.392 | | |
| 2,6-Diamino-4-nitrotoluene | 59229753 | 0.001 | | U | 0.001 | | U | 0.001 | | U | 0.001 | | U | 0.001 | | U |
| 2,6-Dinitrotoluene | 606202 | 0.0002 | | U | 0.0002 | | U | 0.0002 | | U | 0.0002 | | U | 0.0002 | | U |
| 2-Amino-4,6-dinitrotoluene | 35572782 | 0.116 | | | 0.108 | | | 0.133 | | | 0.132 | | | 0.125 | | |
| 2-Nitrotoluene | 88722 | | | | | | | | | | | | | | | |
| 3,5-dinitroaniline | 618871 | 0.0002 | | U | 0.0002 | | U | 0.0002 | | U | 0.017 | | | 0.0002 | | U |
| 3-Nitrotoluene | 99081 | | | | | | | | | | | | | | | |
| 2,2AZOXY | 2,2AZOXY | 0.005 | | U | 0.005 | | U | 0.005 | | U | | | | | | |
| 4-Amino-2,6-dinitrotoluene | 19406510 | 0.0002 | | U | 0.0002 | | U | 0.0002 | | U | 0.0002 | | U | 0.0002 | | U |
| 4-Amino-2,6-dinitrotoluene | 9146510 | | | | | | | | | | | | | | | |
| 4-Nitrotoluene | 99990 | | | | | | | | | | | | | | | |
| Ammonium picrate | 131748 | | | | | | | | | | | | | | | |
| TNX | 13980046 | | | | | | | | | | | | | 0.0002 | | U |
| DNX | DNX | | | | | | | | | | | | | | | |
| MNX | MNX | | | | | | | | | | | | | 0.0002 | | U |
| HMX | 2691410 | 1.84 | | | 1.78 | | | 1.86 | | | 1.89 | | | 1.69 | | |
| m-Nitrotoluene | 99081 | | | | | | | | | | | | | | | |
| MNHMX | MNHMX | | | | | | | | | | | | | | | |
| Nitrobenzene | 98953 | 0.0002 | | U | 0.0002 | | U | 0.0002 | | U | 0.0002 | | U | 0.0002 | | U |
| o-Nitrotoluene | 88722 | | | | | | | | | | | | | | | |
| p-Nitrotoluene | 99990 | | | | | | | | | | | | | | | |
| RDX | 121824 | 24 | | | 22.61 | | | 25.3 | | | 21.7 | | | 22.3 | | |
| Tetryl | 479458 | 0.0005 | | U | 0.0005 | | U | 0.0005 | | U | 0.0005 | | U | 0.0005 | | U |

(Page 23 of 81)

| | Sample ID | GO | 104 | | GO | 104 | | GC | 104 | | GO | 104 | | GO | 104 | |
|----------------------------|-----------------|---------|-------|------|---------|------|------|--------|-------|------|---------|--------|------|---------|------|------|
| | Collection Date | 2/24/ | /1997 | | 6/1/ | 1997 | | 8/18 | /1997 | | 11/17 | 7/1997 | | 2/23/ | 1998 | |
| Sa | imple Purpose | RE | ΞG | | RE | EG | | RI | EG | | RE | ΞG | | RE | G | |
| | Units | mç | g/L | | mç | g/L | | m | g/L | | mç | g/L | | mç | g/L | |
| ANALYTE | CAS | Result | Lab | Data | Result | Lab | Data | Result | Lab | Data | Result | Lab | Data | Result | Lab | Data |
| ANALITE | Number | ricsuit | Flag | Val | riosuit | Flag | Val | | Flag | Val | ricsuit | Flag | Val | ricsuit | Flag | Val |
| 1,3,5-Trinitrobenzene | 99354 | 9.1 | | | 9.5 | | | 9.2 | | | 9.81 | | | 9.13 | | |
| 1,3-Dinitrobenzene | 99650 | 0.403 | | | 0.435 | | | 0.461 | | | 0.42 | | | 0.453 | | |
| 4,4AZOXY | 4,4AZOXY | 0.005 | | U | 0.005 | | U | 0.005 | | U | 0.005 | | U | 0.005 | | U |
| 2,4,6-Trinitrotoluene | 118967 | 10.8 | | | 13.8 | | | 10.1 | | | 10.5 | | | 10.3 | | |
| 2,4-Diamino-6-nitrotoluene | 6629294 | 0.002 | | U | 0.002 | | U | 0.002 | | U | 0.002 | | U | 0.0221 | | |
| 2,4-Dinitrotoluene | 121142 | 0.332 | | | 0.376 | | | 0.389 | | | 0.363 | | | 0.398 | | |
| 2,6-Diamino-4-nitrotoluene | 59229753 | 0.001 | | U | 0.001 | | U | 0.001 | | U | 0.001 | | U | 0.001 | | U |
| 2,6-Dinitrotoluene | 606202 | 0.0002 | | U | 0.0002 | | U | 0.0002 | | U | 0.0002 | | U | 0.0002 | | U |
| 2-Amino-4,6-dinitrotoluene | 35572782 | 0.131 | | | 0.125 | | | 0.109 | | | 0.126 | | | 0.119 | | |
| 2-Nitrotoluene | 88722 | | | | | | | | | | | | | | | |
| 3,5-dinitroaniline | 618871 | 0.0002 | | U | 0.0281 | | | 0.0109 | | | 0.00935 | | | 0.0122 | | |
| 3-Nitrotoluene | 99081 | | | | | | | | | | | | | | | |
| 2,2AZOXY | 2,2AZOXY | | | | | | | | | | | | | | | |
| 4-Amino-2,6-dinitrotoluene | 19406510 | 0.0002 | | U | 0.0002 | | U | 0.0002 | | U | 0.0002 | | U | 0.0002 | | U |
| 4-Amino-2,6-dinitrotoluene | 9146510 | | | | | | | | | | | | | | | |
| 4-Nitrotoluene | 99990 | | | | | | | | | | | | | | | |
| Ammonium picrate | 131748 | | | | | | | | | | | | | | | |
| TNX | 13980046 | 0.0002 | | U | 0.0002 | | U | 0.0002 | | U | 0.0002 | | U | 0.0002 | | U |
| DNX | DNX | | | | 0.0005 | | U | 0.0005 | | U | 0.0005 | | U | 0.0005 | | U |
| MNX | MNX | 0.0002 | | U | 0.0002 | | U | 0.0002 | | U | 0.0002 | | U | 0.0204 | | |
| HMX | 2691410 | 1.79 | | | 1.77 | | | 1.84 | | | 1.923 | | | 1.8 | | |
| m-Nitrotoluene | 99081 | | | | | | | | | | | | | | | |
| MNHMX | MNHMX | | | | | | | | | | | | | 0.0332 | | |
| Nitrobenzene | 98953 | 0.0002 | | U | 0.0002 | | U | 0.0002 | | U | 0.0002 | | U | 0.0002 | | U |
| o-Nitrotoluene | 88722 | | | | | | | | | | | | | | | |
| p-Nitrotoluene | 99990 | | | | | | | | | | | | | | | |
| RDX | 121824 | 21.8 | | | 21.4 | | | 25.5 | | | 22.7 | | | 20.9 | | |
| Tetryl | 479458 | 0.0005 | | U | 0.0005 | | U | 0.0005 | | U | 0.0005 | | U | 0.0005 | | U |

(Page 24 of 81)

| | Sample ID | GC | 104 | | GO | 104 | | GO | 104 | | GO | 104 | | GO | 104 | |
|----------------------------|-----------------|--------|-------------|-------------|---------|-------------|-------------|--------|-------------|-------------|--------|-------------|-------------|--------|-------------|-------------|
| | Collection Date | 5/18 | /1998 | | 8/10/ | /1998 | | 11/10 |)/1998 | | 2/16/ | /1999 | | 5/24/ | 1999 | |
| S | ample Purpose | RI | EG | | RI | ΞG | | RI | EG | | RI | EG | | RI | EG | |
| | Units | m | g/L | | m | g/L | | m | g/L | | m | g/L | | m | g/L | |
| ANALYTE | CAS Number | Result | Lab Flag | Data Val | Result | Lab Flag | Data Val | Result | Lab Flag | Data Val | Result | Lab Flag | Data Val | Result | Lab Flag | Data Val |
| 1.3.5-Trinitrobenzene | 99354 | 9.53 | | vai | 9.67 | i iag | vai | 6.95 | _ | vai | 10.43 | i iag | Vai | 10.3 | i iag | vai |
| 1,3-Dinitrobenzene | 99650 | 0.436 | | | 0.461 | | | 0.482 | | | 0.313 | | | 0.399 | | |
| 4,4AZOXY | 4,4AZOXY | 0.005 | | U | 0.005 | | U | 0.102 | | | 0.005 | | U | 0.005 | | U |
| 2,4,6-Trinitrotoluene | 118967 | 10.8 | | Ŭ | 9.8 | | | 10.3 | | | 12.99 | | Ŭ | 9.83 | | ľ |
| 2,4-Diamino-6-nitrotoluene | 6629294 | 0.002 | | U | 0.0138 | | | . 0.0 | | | 0.002 | | U | 0.0227 | | |
| 2.4-Dinitrotoluene | 121142 | 0.371 | | • | 0.386 | | | 0.503 | | | 0.288 | | | 0.338 | | |
| 2,6-Diamino-4-nitrotoluene | 59229753 | 0.001 | | П | 0.001 | | U | 0.000 | | | 0.001 | | U | 0.001 | | U |
| 2,6-Dinitrotoluene | 606202 | 0.0002 | | Ü | 0.0002 | | Ü | 0.013 | .11 | UJ | 0.0002 | | U | 0.0002 | | ŭ |
| 2-Amino-4,6-dinitrotoluene | 35572782 | 0.142 | | • | 0.135 | | | 0.013 | - | UJ | 0.116 | | | 0.151 | | |
| 2-Nitrotoluene | 88722 | J | | | 000 | | | 0.026 | | UJ | 00 | | | 0 | | |
| 3.5-dinitroaniline | 618871 | 0.0113 | | | 0.00987 | | | 0.020 | | | 0.0002 | | U | 0.0164 | | |
| 3-Nitrotoluene | 99081 | | | | | | | 0.026 | JI | UJ | 5.555= | | | | | |
| 2.2AZOXY | 2,2AZOXY | | | | | | | | | | | | | | | |
| 4-Amino-2,6-dinitrotoluene | 19406510 | 0.0002 | | U | 0.0002 | | U | | | | 0.0002 | | U | 0.0002 | | U |
| 4-Amino-2,6-dinitrotoluene | 9146510 | | | | | | | 0.013 | JI | UJ | | | | | | |
| 4-Nitrotoluene | 99990 | | | | | | | 0.026 | JI | UJ | | | | | | |
| Ammonium picrate | 131748 | | | | | | | | | | | | | | | |
| TNX | 13980046 | | | | 0.0002 | | U | | | | 0.0002 | | U | 0.0002 | | U |
| DNX | DNX | | | | 0.0005 | | U | | | | 0.0005 | | U | 0.0005 | | U |
| MNX | MNX | | | | 0.0153 | | | | | | 0.0002 | | U | 0.0103 | | |
| HMX | 2691410 | 1.88 | | | 1.86 | | | 1.35 | | | 2 | | | 2.14 | | |
| m-Nitrotoluene | 99081 | | | | 0.0002 | | U | | | | 0.0002 | | U | 0.0002 | | U |
| MNHMX | MNHMX | | | | 0.0025 | | U | | | | 0.0025 | | U | 0.0293 | | |
| Nitrobenzene | 98953 | 0.0002 | | U | 0.0002 | | U | 0.03 | | U | 0.0002 | | U | 0.0002 | | U |
| o-Nitrotoluene | 88722 | | | | 0.0002 | | U | | | | 0.0002 | | U | 0.0002 | | U |
| p-Nitrotoluene | 99990 | | | | 0.0002 | | U | | | | 0.0002 | | U | 0.0002 | | U |
| RDX | 121824 | 21.7 | | | 20.63 | | | 19.8 | | | 21.42 | | | 21.3 | | |
| Tetryl | 479458 | 0.0005 | | U | 0.0005 | | U | 0.01 | JI | UJ | 0.0005 | | U | 0.0005 | | U |

(Page 25 of 81)

| | Sample ID | GO | 104 | | GO104 2/7/2000 | | | GO | 104 | | GO | 104 | | GO | 104 | |
|----------------------------|-----------------|--------|-------|------|-------------------|------|------|--------|-------|------|---------|------|------|--------|------|------|
| | Collection Date | 8/16/ | /1999 | | 2/7/2 | 2000 | | 5/15/ | /2000 | | 8/3/2 | 2000 | | 12/7/ | 2000 | |
| Sa | ample Purpose | RI | ΞG | | RE | ΞG | | RI | EG | | RI | EG | | RE | G | |
| | Units | m | g/L | | mç | g/L | | m | g/L | | m | g/L | | mç | g/L | |
| ANALYTE | CAS | Result | Lab | Data | Result | Lab | Data | Result | Lab | Data | Result | Lab | Data | Result | Lab | Data |
| | Number | | Flag | Val | | Flag | Val | | Flag | Val | | Flag | Val | | Flag | Val |
| 1,3,5-Trinitrobenzene | 99354 | 9.8 | | | 10.2 | | | 10.2 | | | 9.8 | | | 6.68 | | |
| 1,3-Dinitrobenzene | 99650 | 0.394 | | | 0.0209 | | | 0.346 | | | 0.448 | | | 0.45 | | |
| 4,4AZOXY | 4,4AZOXY | 0.005 | | U | 0.005 | | U | 0.005 | | U | 0.005 | | U | 0.005 | | U |
| 2,4,6-Trinitrotoluene | 118967 | 9.58 | | | 10.7 | | | 8.9 | | | 8.41 | | | 9.32 | | |
| 2,4-Diamino-6-nitrotoluene | 6629294 | 0.002 | | U | 0.002 | | U | 0.0109 | | | 0.16 | | | 0.002 | | U |
| 2,4-Dinitrotoluene | 121142 | 0.383 | | | 0.0587 | | | 0.303 | | | 0.356 | | | 0.38 | | |
| 2,6-Diamino-4-nitrotoluene | 59229753 | 0.001 | | U | 0.00642 | | | 0.001 | | U | 0.001 | | U | 0.001 | | U |
| 2,6-Dinitrotoluene | 606202 | 0.0002 | | U | 0.0002 | | U | 0.0002 | | U | 0.0002 | | U | 0.0002 | | U |
| 2-Amino-4,6-dinitrotoluene | 35572782 | 0.144 | | | 0.209 | | | 0.145 | | | 0.154 | | | 0.162 | | |
| 2-Nitrotoluene | 88722 | | | | | | | | | | | | | | | |
| 3,5-dinitroaniline | 618871 | 0.0133 | | | 0.0002 | | U | 0.0123 | | | 0.00771 | | | 0.0134 | | |
| 3-Nitrotoluene | 99081 | | | | | | | | | | | | | | | |
| 2,2AZOXY | 2,2AZOXY | | | | | | | | | | 0.005 | | U | 0.005 | | U |
| 4-Amino-2,6-dinitrotoluene | 19406510 | 0.0002 | | U | 0.0604 | | | 0.0002 | | U | 0.0002 | | U | 0.0002 | | U |
| 4-Amino-2,6-dinitrotoluene | 9146510 | | | | | | | | | | | | | | | |
| 4-Nitrotoluene | 99990 | | | | | | | | | | | | | | | |
| Ammonium picrate | 131748 | | | | | | | | | | | | | | | |
| TNX | 13980046 | 0.0002 | | U | 0.0002 | | U | 0.0002 | | U | 0.0002 | | U | 0.0002 | | U |
| DNX | DNX | 0.0005 | | U | 0.0005 | | U | 0.0164 | | | 0.0005 | | U | 0.0005 | | U |
| MNX | MNX | 0.0002 | | U | 0.0002 | | U | 0.0002 | | U | 0.0117 | | | 0.0002 | | U |
| HMX | 2691410 | 2.01 | | | 2.18 | | | 2.19 | | | 1.63 | | | 1.26 | | |
| m-Nitrotoluene | 99081 | 0.0002 | | U | 0.0002 | | U | 0.0002 | | U | 0.0002 | | U | 0.0002 | | U |
| MNHMX | MNHMX | 0.0025 | | U | 0.0025 | | U | 0.0025 | | U | | | | | | |
| Nitrobenzene | 98953 | 0.0002 | | U | 0.0002 | | U | 0.0002 | | U | 0.0002 | | U | 0.0002 | | U |
| o-Nitrotoluene | 88722 | 0.0002 | | U | 0.0002 | | U | 0.0002 | | U | 0.0002 | | U | 0.0002 | | U |
| p-Nitrotoluene | 99990 | 0.0002 | | U | 0.0002 | | U | 0.0002 | | U | 0.0002 | | U | 0.0002 | | U |
| RDX | 121824 | 20.4 | | | 22 | | | 20.6 | | | 18.1 | | | 11.4 | | |
| Tetryl | 479458 | 0.0005 | | U | 0.0005 | | U | 0.0005 | | U | 0.0005 | | U | 0.0005 | | U |

(Page 26 of 81)

| | Sample ID | GC | 104 | | GO | 104 | | GO | 104 | | GO | 104 | | GO | 104 | |
|----------------------------|-----------------|--------|-------------|-------------|--------|-------------|-------------|---------|-------------|-------------|--------|-------------|-------------|--------|-------------|-------------|
| | Collection Date | 3/5/ | 2001 | | 5/25/ | 2001 | | 9/7/ | 2001 | | 3/14/ | /2002 | | 6/11/ | /2002 | |
| Sa | ample Purpose | RI | EG | | RI | ΞG | | RI | ΞG | | RE | EG | | RI | EG | |
| | Units | m | g/L | | m | g/L | | m | g/L | | m | g/L | | m | g/L | |
| ANALYTE | CAS Number | Result | Lab Flag | Data Val | Result | Lab Flag | Data Val | Result | Lab Flag | Data Val | Result | Lab Flag | Data Val | Result | Lab Flag | Data Val |
| 1.3.5-Trinitrobenzene | 99354 | 6.38 | | vai | 10.3 | i iag | vai | 8.94 | riag | vai | 12 | i iag | vai | 11.1 | i iag | vai |
| 1,3-Dinitrobenzene | 99650 | 0.36 | | | 0.51 | | | 0.389 | | | 0.518 | | | 0.433 | | |
| 4,4AZOXY | 4,4AZOXY | 0.005 | | U | 0.005 | | U | 0.005 | | U | 0.005 | | U | 0.005 | | U |
| 2,4,6-Trinitrotoluene | 118967 | 7.03 | | | 9.04 | | | 6.46 | | | 11.7 | | | 7.74 | | |
| 2,4-Diamino-6-nitrotoluene | 6629294 | 0.002 | | U | 0.002 | | U | 0.002 | | U | 0.002 | | U | 0.002 | | U |
| 2.4-Dinitrotoluene | 121142 | 0.299 | | | 0.377 | | | 0.0002 | | Ü | 0.0002 | | Ü | 0.0002 | | Ū |
| 2,6-Diamino-4-nitrotoluene | 59229753 | 0.001 | | U | 0.001 | | U | 0.001 | | Ü | 0.001 | | Ü | 0.001 | | Ü |
| 2.6-Dinitrotoluene | 606202 | 0.0002 | | U | 0.0002 | | Ü | 0.0002 | | Ü | 0.0002 | | Ü | 0.0002 | | Ü |
| 2-Amino-4,6-dinitrotoluene | 35572782 | 0.144 | | • | 0.181 | | | 0.194 | | | 0.0002 | | Ü | 0.0002 | | U |
| 2-Nitrotoluene | 88722 | 0 | | | 0 | | | 0 | | | 0.0002 | | | 0.000 | | |
| 3.5-dinitroaniline | 618871 | 0.018 | | | 0.0109 | | | 0.00271 | | | 0.005 | | U | 0.005 | | U |
| 3-Nitrotoluene | 99081 | 0.0.0 | | | 0.0.00 | | | 0.0027 | | | 0.000 | | | 0.000 | | |
| 2.2AZOXY | 2.2AZOXY | | | | | | | | | | | | | 0.005 | | U |
| 4-Amino-2.6-dinitrotoluene | 19406510 | 0.0002 | | U | 0.0002 | | U | 0.0002 | | u | 0.0002 | | U | 0.0002 | | Ü |
| 4-Amino-2,6-dinitrotoluene | 9146510 | | | | 5.555= | | | 0.000 | | | | | | | | |
| 4-Nitrotoluene | 99990 | | | | | | | | | | | | | | | |
| Ammonium picrate | 131748 | | | | | | | | | | | | | | | |
| TNX | 13980046 | 0.0002 | | U | 0.0002 | | U | 0.0002 | | U | 0.0002 | | U | 0.0002 | | U |
| DNX | DNX | 0.0005 | | U | 0.0005 | | U | 0.0005 | | U | 0.0005 | | U | 0.0005 | | U |
| MNX | MNX | 0.0002 | | U | 0.0002 | | U | 0.0002 | | U | 0.0002 | | U | 0.0002 | | U |
| HMX | 2691410 | 1.33 | | | 2.02 | | | 2.14 | | | 2.45 | | | 2.26 | | |
| m-Nitrotoluene | 99081 | 0.0002 | | U | 0.0002 | | U | 0.0002 | | U | 0.0002 | | U | 0.0002 | | U |
| MNHMX | MNHMX | | | | | | | | | | | | | | | |
| Nitrobenzene | 98953 | 0.0002 | | U | 0.0002 | | U | 0.0002 | | U | 0.0002 | | U | 0.0002 | | U |
| o-Nitrotoluene | 88722 | 0.0002 | | U | 0.0002 | | U | 0.0002 | | U | 0.0002 | | U | 0.0002 | | U |
| p-Nitrotoluene | 99990 | 0.0002 | | U | 0.0002 | | U | 0.0002 | | U | 0.0002 | | U | 0.0002 | | U |
| RDX | 121824 | 11.3 | | | 19.6 | | | 17.8 | | | 21.4 | | | 18.4 | | |
| Tetryl | 479458 | 0.0005 | | U | 0.0197 | | | 0.0115 | | | 0.0005 | | U | 0.0005 | | U |

(Page 27 of 81)

| | Sample ID | GO | 104 | |
|----------------------------|-----------------|--------|-------|------|
| (| Collection Date | | /2004 | |
| | ample Purpose | | =G | |
| | Units | | g/L | |
| | CAS | | Lab | Data |
| ANALYTE | Number | Result | Flag | Val |
| 1,3,5-Trinitrobenzene | 99354 | 15 | riag | vai |
| 1,3-Dinitrobenzene | 99650 | 0.55 | | |
| 4,4AZOXY | 4,4AZOXY | 0.00 | | |
| 2,4,6-Trinitrotoluene | 118967 | 11 | | |
| 2,4-Diamino-6-nitrotoluene | 6629294 | | | |
| 2,4-Dinitrotoluene | 121142 | 0.46 | | В |
| 2.6-Diamino-4-nitrotoluene | 59229753 | 0.10 | | |
| 2,6-Dinitrotoluene | 606202 | 0.5 | | U |
| 2-Amino-4.6-dinitrotoluene | 35572782 | 0.3 | | Ü |
| 2-Nitrotoluene | 88722 | 5.10 | | |
| 3.5-dinitroaniline | 618871 | | | |
| 3-Nitrotoluene | 99081 | | | |
| 2,2AZOXY | 2,2AZOXY | | | |
| 4-Amino-2,6-dinitrotoluene | 19406510 | 0.5 | | U |
| 4-Amino-2,6-dinitrotoluene | 9146510 | | | |
| 4-Nitrotoluene | 99990 | | | |
| Ammonium picrate | 131748 | | | |
| TNX | 13980046 | | | |
| DNX | DNX | | | |
| MNX | MNX | | | |
| HMX | 2691410 | 3.3 | | |
| m-Nitrotoluene | 99081 | 0.5 | | U |
| MNHMX | MNHMX | | | |
| Nitrobenzene | 98953 | 0.3 | | U |
| o-Nitrotoluene | 88722 | 0.5 | | U |
| p-Nitrotoluene | 99990 | 0.5 | | U |
| RDX | 121824 | 24 | | |
| Tetryl | 479458 | 0.5 | | U |

(Page 28 of 81)

| | Sample ID | GO | 105 | | GC | 105 | | GO | 105 | | GO | 105 | | GO | 105 | |
|----------------------------|-----------------|----------|-------------|-------------|---------|-------------|-------------|---------|-------------|-------------|---------|-------------|-------------|---------|-------------|-------------|
| C | Collection Date | 9/29/ | /1990 | | 2/28 | /1994 | | 2/28/ | /1996 | | 3/26/ | /1996 | | 4/30/ | 1996 | |
| Sa | ample Purpose | RI | EG | | RI | EG | | RI | EG | | RI | EG | | RE | EG | |
| | Units | m, | g/L | | m | g/L | | m | g/L | | m | g/L | | mį | g/L | |
| ANALYTE | CAS Number | Result | Lab Flag | Data Val | Result | Lab Flag | Data Val | Result | Lab Flag | Data Val | Result | Lab Flag | Data Val | Result | Lab Flag | Data Val |
| 1,3,5-Trinitrobenzene | 99354 | 1.2 | | | 3.9 | | | 0.649 | | | 0.535 | | | 0.434 | | |
| 1,3-Dinitrobenzene | 99650 | 0.09 | | | 0.32 | | | 0.0495 | | | 0.044 | | | 0.0358 | | |
| 4,4AZOXY | 4,4AZOXY | | | | | | | 0.005 | | U | 0.005 | | U | 0.005 | | U |
| 2,4,6-Trinitrotoluene | 118967 | 0.094 | | | 0.0165 | | | 0.39 | | | 0.444 | | | 0.242 | | |
| 2,4-Diamino-6-nitrotoluene | 6629294 | | | | | | | 0.002 | | U | 0.002 | | U | 0.002 | | U |
| 2,4-Dinitrotoluene | 121142 | 0.033 | | | 0.054 | | | 0.027 | | | 0.0174 | | | 0.016 | | |
| 2,6-Diamino-4-nitrotoluene | 59229753 | | | | | | | 0.001 | | U | 0.001 | | U | 0.001 | | U |
| 2,6-Dinitrotoluene | 606202 | 0.00632 | | | 0.06 | | U | 0.0002 | | U | 0.0002 | | U | 0.00533 | | |
| 2-Amino-4,6-dinitrotoluene | 35572782 | | | | | | | 0.00669 | | | 0.00525 | | | 0.0051 | | |
| 2-Nitrotoluene | 88722 | | | | | | | | | | | | | | | |
| 3,5-dinitroaniline | 618871 | | | | | | | 0.0119 | | | 0.0002 | | U | 0.0002 | | U |
| 3-Nitrotoluene | 99081 | | | | | | | | | | | | | | | |
| 2,2AZOXY | 2,2AZOXY | | | | | | | | | | | | | 0.005 | | U |
| 4-Amino-2,6-dinitrotoluene | 19406510 | | | | | | | 0.00225 | | | 0.0002 | | U | 0.00153 | | |
| 4-Amino-2,6-dinitrotoluene | 9146510 | | | | | | | | | | | | | | | |
| 4-Nitrotoluene | 99990 | | | | | | | | | | | | | | | |
| Ammonium picrate | 131748 | | | | | | | 0.005 | | U | | | | | | |
| TNX | 13980046 | | | | | | | | | | | | | | | |
| DNX | DNX | | | | | | | | | | | | | | | |
| MNX | MNX | | | | | | | | | | | | | | | |
| HMX | 2691410 | 0.21 | | | 0.36 | | | 0.116 | | | 0.107 | | | 0.0807 | | |
| m-Nitrotoluene | 99081 | | | | | | | | | | | | | | | |
| MNHMX | MNHMX | | | | | | | | | | | | | | | |
| Nitrobenzene | 98953 | 0.6 | | | 0.068 | | U | 0.0002 | | U | 0.0002 | | U | 0.0002 | | U |
| o-Nitrotoluene | 88722 | | | | | | | | | | | | | | | |
| p-Nitrotoluene | 99990 | | | | | | | | | | | | | | | |
| RDX | 121824 | 1.3 | | | 0.33 | | | 1.43 | | | 1.12 | | | 0.882 | | |
| Tetryl | 479458 | 0.000556 | | U | 0.00371 | | | 0.0005 | | U | 0.0005 | | U | 0.0005 | | U |

(Page 29 of 81)

| | Sample ID | GO | 105 | |
|----------------------------|-----------------|---------|-------------|-------------|---------|-------------|-------------|---------|-------------|-------------|---------|-------------|-------------|---------|-------------|-------------|
| C | Collection Date | 5/29/ | 1996 | | 6/24/ | /1996 | | 7/29/ | /1996 | | 11/5/ | /1996 | | 2/24/ | 1997 | |
| Sa | ımple Purpose | RE | EG | | RI | ΞG | | RI | EG | | RI | EG | | RE | EG | |
| | Units | m | g/L | | mç | g/L | |
| ANALYTE | CAS Number | Result | Lab Flag | Data Val |
| 1,3,5-Trinitrobenzene | 99354 | 0.407 | | | 0.254 | | | 0.199 | | | 0.192 | | | 0.137 | | |
| 1,3-Dinitrobenzene | 99650 | 0.0241 | | | 0.00245 | | | 0.0222 | | | 0.0227 | | | 0.0177 | | |
| 4,4AZOXY | 4,4AZOXY | 0.005 | | U |
| 2,4,6-Trinitrotoluene | 118967 | 0.178 | | | 0.129 | | | 0.111 | | | 0.132 | | | 0.0842 | | |
| 2,4-Diamino-6-nitrotoluene | 6629294 | 0.002 | | U | 0.002 | | U | 0.002 | | U | 0.00563 | | | 0.002 | | U |
| 2,4-Dinitrotoluene | 121142 | 0.00298 | | | 0.0131 | | | 0.0116 | | | 0.0141 | | | 0.00973 | | |
| 2,6-Diamino-4-nitrotoluene | 59229753 | 0.001 | | U |
| 2,6-Dinitrotoluene | 606202 | 0.0002 | | U |
| 2-Amino-4,6-dinitrotoluene | 35572782 | 0.0051 | | | 0.00319 | | | 0.00287 | | | 0.00321 | | | 0.0019 | | |
| 2-Nitrotoluene | 88722 | | | | | | | | | | | | | | | |
| 3,5-dinitroaniline | 618871 | 0.0002 | | U | 0.0002 | | U | 0.0002 | | U | 0.00225 | | | 0.00081 | | |
| 3-Nitrotoluene | 99081 | | | | | | | | | | | | | | | |
| 2,2AZOXY | 2,2AZOXY | 0.005 | | U | 0.005 | | U | | | | | | | | | |
| 4-Amino-2,6-dinitrotoluene | 19406510 | 0.00154 | | | 0.00119 | | | 0.00193 | | | 0.0002 | | U | 0.0002 | | U |
| 4-Amino-2,6-dinitrotoluene | 9146510 | | | | | | | | | | | | | | | |
| 4-Nitrotoluene | 99990 | | | | | | | | | | | | | | | |
| Ammonium picrate | 131748 | | | | | | | | | | | | | | | |
| TNX | 13980046 | | | | | | | | | | 0.0002 | | U | 0.0002 | | U |
| DNX | DNX | | | | | | | | | | | | | | | |
| MNX | MNX | | | | | | | | | | 0.0002 | | U | 0.0002 | | U |
| HMX | 2691410 | 0.0637 | | | 0.0486 | | | 0.0284 | | | 0.0368 | | | 0.0223 | | |
| m-Nitrotoluene | 99081 | | | | | | | | | | | | | | | |
| MNHMX | MNHMX | | | | | | | | | | | | | | | |
| Nitrobenzene | 98953 | 0.0002 | | U |
| o-Nitrotoluene | 88722 | | | | | | | | | | | | | | | |
| p-Nitrotoluene | 99990 | | | | | | | | | | | | | | | |
| RDX | 121824 | 0.683 | | | 0.532 | | | 0.471 | | | 0.554 | | | 0.388 | | |
| Tetryl | 479458 | 0.0005 | | U |

(Page 30 of 81)

| | Sample ID | GO | 105 | |
|----------------------------|-----------------|---------|-------------|-------------|---------|-------------|-------------|---------|-------------|-------------|---------|-------------|-------------|---------|-------------|-------------|
| C | Collection Date | 6/1/ | 1997 | | 8/18/ | /1997 | | 11/17 | 7/1997 | | 2/23/ | /1998 | | 5/18/ | 1998 | |
| Sa | ample Purpose | RE | G | | RI | ΞG | | RI | EG | | RI | ΞG | | RE | ĒG | |
| | Units | mç | g/L | | m | g/L | | m | g/L | | m | g/L | | mç | g/L | |
| ANALYTE | CAS Number | Result | Lab Flag | Data Val |
| 1,3,5-Trinitrobenzene | 99354 | 0.176 | | | 0.158 | | | 0.181 | | | 0.096 | | | 0.141 | | |
| 1,3-Dinitrobenzene | 99650 | 0.0195 | | | 0.0097 | | | 0.0302 | | | 0.0144 | | | 0.00794 | | |
| 4,4AZOXY | 4,4AZOXY | 0.005 | | U |
| 2,4,6-Trinitrotoluene | 118967 | 0.124 | | | 0.177 | | | 0.176 | | | 0.0873 | | | 0.12 | | |
| 2,4-Diamino-6-nitrotoluene | 6629294 | 0.002 | | U | 0.002 | | U | 0.002 | | U | 0.00418 | | | 0.002 | | U |
| 2,4-Dinitrotoluene | 121142 | 0.0144 | | | 0.00759 | | | 0.0147 | | | 0.00805 | | | 0.00673 | | |
| 2,6-Diamino-4-nitrotoluene | 59229753 | 0.001 | | U |
| 2,6-Dinitrotoluene | 606202 | 0.0002 | | U |
| 2-Amino-4,6-dinitrotoluene | 35572782 | 0.00439 | | | 0.00226 | | | 0.0002 | | U | 0.00096 | | | 0.00213 | | |
| 2-Nitrotoluene | 88722 | | | | | | | | | | | | | | | |
| 3,5-dinitroaniline | 618871 | 0.00101 | | | 0.00164 | | | 0.00091 | | | 0.0012 | | | 0.00095 | | |
| 3-Nitrotoluene | 99081 | | | | | | | | | | | | | | | |
| 2,2AZOXY | 2,2AZOXY | | | | | | | | | | | | | | | |
| 4-Amino-2,6-dinitrotoluene | 19406510 | 0.0002 | | U |
| 4-Amino-2,6-dinitrotoluene | 9146510 | | | | | | | | | | | | | | | |
| 4-Nitrotoluene | 99990 | | | | | | | | | | | | | | | |
| Ammonium picrate | 131748 | | | | | | | | | | | | | | | |
| TNX | 13980046 | 0.0002 | | U | | | |
| DNX | DNX | 0.0005 | | U | | | |
| MNX | MNX | 0.0002 | | U | 0.0002 | | U | 0.0002 | | U | 0.00238 | | | | | |
| HMX | 2691410 | 0.0299 | | | 0.0104 | | | 0.0373 | | | 0.0157 | | | 0.0304 | | |
| m-Nitrotoluene | 99081 | | | | | | | | | | | | | | | |
| MNHMX | MNHMX | | | | | | | | | | 0.00471 | | | | | |
| Nitrobenzene | 98953 | 0.0002 | | U |
| o-Nitrotoluene | 88722 | | | | | | | | | | | | | | | |
| p-Nitrotoluene | 99990 | | | | | | | | | | | | | | | |
| RDX | 121824 | 0.47 | | | 0.654 | | | 0.707 | | | 0.356 | | | 0.525 | | |
| Tetryl | 479458 | 0.0005 | | U |

(Page 31 of 81)

| | Sample ID | GO | 105 | | GC | 105 | | GO | 105 | | GO | 105 | | GO | 105 | |
|----------------------------|-----------------|---------|-------------|-------------|---------|-------------|-------------|---------|-------------|-------------|---------|-------------|-------------|---------|-------------|-------------|
| C | Collection Date | 8/10/ | /1998 | | 11/10 | /1998 | | 2/16/ | /1999 | | 5/24/ | /1999 | | 8/16/ | 1999 | |
| Sa | mple Purpose | RI | ΞG | | RI | ΞG | | RI | EG | | RI | ΞG | | RE | EG . | |
| | Units | m | g/L | | mį | g/L | |
| ANALYTE | CAS Number | Result | Lab Flag | Data Val |
| 1,3,5-Trinitrobenzene | 99354 | 0.283 | | | 0.216 | | | 0.144 | | | 0.334 | | | 0.597 | | |
| 1,3-Dinitrobenzene | 99650 | 0.0155 | | | 0.0154 | | | 0.0206 | | | 0.0123 | | | 0.0396 | | |
| 4,4AZOXY | 4,4AZOXY | 0.005 | | U | | | | 0.005 | | U | 0.005 | | U | 0.005 | | U |
| 2,4,6-Trinitrotoluene | 118967 | 0.235 | | | 0.135 | G | U | 0.133 | | | 0.317 | | | 0.326 | | |
| 2,4-Diamino-6-nitrotoluene | 6629294 | 0.00244 | | | | | | 0.00211 | | | 0.00523 | | | 0.002 | | U |
| 2,4-Dinitrotoluene | 121142 | 0.00856 | | | 0.00366 | JP | J | 0.00962 | | | 0.00865 | | | 0.0186 | | |
| 2,6-Diamino-4-nitrotoluene | 59229753 | 0.001 | | U | | | | 0.001 | | U | 0.001 | | U | 0.001 | | U |
| 2,6-Dinitrotoluene | 606202 | 0.0002 | | U | 0.013 | JI | UJ | 0.0002 | | U | 0.0002 | | U | 0.0002 | | U |
| 2-Amino-4,6-dinitrotoluene | 35572782 | 0.00445 | | | 0.013 | JI | UJ | 0.00242 | | | 0.00493 | | | 0.00723 | | |
| 2-Nitrotoluene | 88722 | | | | 0.026 | JI | UJ | | | | | | | | | |
| 3,5-dinitroaniline | 618871 | 0.00067 | | | | | | 0.0002 | | U | 0.0013 | | | 0.00346 | | |
| 3-Nitrotoluene | 99081 | | | | 0.026 | JI | UJ | | | | | | | | | |
| 2,2AZOXY | 2,2AZOXY | | | | | | | | | | | | | | | |
| 4-Amino-2,6-dinitrotoluene | 19406510 | 0.00139 | | | | | | 0.0002 | | U | 0.0002 | | U | 0.0002 | | U |
| 4-Amino-2,6-dinitrotoluene | 9146510 | | | | 0.00661 | | | | | | | | | | | |
| 4-Nitrotoluene | 99990 | | | | 0.026 | JI | UJ | | | | | | | | | |
| Ammonium picrate | 131748 | | | | | | | | | | | | | | | |
| TNX | 13980046 | 0.0002 | | U | | | | 0.0002 | | U | 0.0002 | | U | 0.0002 | | U |
| DNX | DNX | 0.0005 | | U | | | | 0.0005 | | U | 0.0005 | | U | 0.0005 | | U |
| MNX | MNX | 0.00218 | | | | | | 0.0002 | | U | 0.00105 | | | 0.0002 | | U |
| HMX | 2691410 | 0.0587 | | | 0.0565 | | | 0.0295 | | | 0.0714 | | | 0.118 | | |
| m-Nitrotoluene | 99081 | 0.0002 | | U | | | | 0.0002 | | U | 0.0002 | | U | 0.0002 | | U |
| MNHMX | MNHMX | 0.0025 | | U | | | | 0.0025 | | U | 0.00606 | | | 0.0025 | | U |
| Nitrobenzene | 98953 | 0.0002 | | U | 0.01 | | U | 0.0002 | | U | 0.0002 | | U | 0.0002 | | U |
| o-Nitrotoluene | 88722 | 0.0002 | | U | | | | 0.0002 | | U | 0.0002 | | U | 0.0002 | | U |
| p-Nitrotoluene | 99990 | 0.0002 | | U | | | | 0.0002 | | U | 0.0002 | | U | 0.0002 | | U |
| RDX | 121824 | 1.01 | | | 0.625 | | | 0.535 | | | 1.14 | | | 1.71 | | |
| Tetryl | 479458 | 0.0005 | | U | 0.00026 | | U | 0.0005 | | U | 0.0005 | | U | 0.0005 | | U |

(Page 32 of 81)

| | Sample ID | GO | 105 | |
|----------------------------|-----------------|---------|-------------|-------------|---------|-------------|-------------|---------|-------------|-------------|---------|-------------|-------------|---------|-------------|-------------|
| C | Collection Date | 2/7/2 | 2000 | | 5/15/ | /2000 | | 8/3/2 | 2000 | | 12/7/ | /2000 | | 3/5/2 | 2001 | |
| Sa | imple Purpose | RE | EG . | | RI | ΞG | | RI | EG | | RI | EG | | RE | EG . | |
| | Units | m | g/L | | mç | g/L | |
| ANALYTE | CAS Number | Result | Lab Flag | Data Val |
| 1,3,5-Trinitrobenzene | 99354 | 0.608 | | | 0.555 | | | 0.559 | | | 0.594 | | | 0.39 | | |
| 1,3-Dinitrobenzene | 99650 | 0.0568 | | | 0.0213 | | | 0.0227 | | | 0.0601 | | | 0.0257 | | |
| 4,4AZOXY | 4,4AZOXY | 0.005 | | U |
| 2,4,6-Trinitrotoluene | 118967 | 0.398 | | | 0.335 | | | 0.393 | | | 0.487 | | | 0.298 | | |
| 2,4-Diamino-6-nitrotoluene | 6629294 | 0.002 | | U | 0.00398 | | | 0.0586 | | | 0.002 | | U | 0.002 | | U |
| 2,4-Dinitrotoluene | 121142 | 0.025 | | | 0.00855 | | U | 0.00714 | | | 0.00582 | | | 0.0074 | | |
| 2,6-Diamino-4-nitrotoluene | 59229753 | 0.001 | | U |
| 2,6-Dinitrotoluene | 606202 | 0.0002 | | U |
| 2-Amino-4,6-dinitrotoluene | 35572782 | 0.0002 | | U | 0.00817 | | U | 0.00731 | | | 0.0101 | | | 0.00934 | | |
| 2-Nitrotoluene | 88722 | | | | | | | | | | | | | | | |
| 3,5-dinitroaniline | 618871 | 0.00657 | | | 0.00102 | | | 0.0002 | | U | 0.0002 | | U | 0.0002 | | U |
| 3-Nitrotoluene | 99081 | | | | | | | | | | | | | | | |
| 2,2AZOXY | 2,2AZOXY | | | | | | | 0.005 | | U | 0.005 | | U | | | |
| 4-Amino-2,6-dinitrotoluene | 19406510 | 0.0002 | | U |
| 4-Amino-2,6-dinitrotoluene | 9146510 | | | | | | | | | | | | | | | |
| 4-Nitrotoluene | 99990 | | | | | | | | | | | | | | | |
| Ammonium picrate | 131748 | | | | | | | | | | | | | | | |
| TNX | 13980046 | 0.0002 | | U |
| DNX | DNX | 0.0005 | | U | 0.0002 | | |
| MNX | MNX | 0.0002 | | U | 0.0002 | | U | 0.00279 | | | 0.0002 | | U | 0.0002 | | U |
| HMX | 2691410 | 0.124 | | | 0.115 | | | 0.0966 | | | 0.11 | | | 0.073 | | |
| m-Nitrotoluene | 99081 | 0.0002 | | U |
| MNHMX | MNHMX | 0.0025 | | U | 0.0025 | | U | | | | | | | | | |
| Nitrobenzene | 98953 | 0.0002 | | U |
| o-Nitrotoluene | 88722 | 0.0002 | | U |
| p-Nitrotoluene | 99990 | 0.0002 | | U |
| RDX | 121824 | 1.82 | | | 1.76 | | | 0.655 | | | 1.36 | | | 0.95 | | |
| Tetryl | 479458 | 0.0005 | | U |

(Page 33 of 81)

| | Sample ID | GO | 105 | | GO | 105 | | GO | 105 | | GO | 105 | |
|----------------------------|-----------------|---------|-------------|-------------|---------|-------------|-------------|--------|-------------|-------------|--------|-------------|-------------|
| (| Collection Date | 5/25/ | 2001 | | 9/7/2 | 2001 | | 3/14/ | 2002 | | 6/11/ | 2002 | |
| Sa | ample Purpose | RE | EG | | RE | EG | | RI | EG | | RI | EG | |
| | Units | mç | g/L | | mç | g/L | | m | g/L | | m | g/L | |
| ANALYTE | CAS Number | Result | Lab Flag | Data Val | Result | Lab Flag | Data Val | Result | Lab Flag | Data Val | Result | Lab Flag | Data Val |
| 1,3,5-Trinitrobenzene | 99354 | 0.442 | | | 0.741 | | | 0.78 | | | 0.617 | | |
| 1,3-Dinitrobenzene | 99650 | 0.0172 | | | 0.0457 | | | 0.04 | | | 0.02 | | |
| 4,4AZOXY | 4,4AZOXY | 0.005 | | U | 0.005 | | U | 0.005 | | U | 0.005 | | U |
| 2,4,6-Trinitrotoluene | 118967 | 0.184 | | | 0.492 | | | 0.561 | | | 0.228 | | |
| 2,4-Diamino-6-nitrotoluene | 6629294 | 0.002 | | U | 0.002 | | U | 0.002 | | U | 0.002 | | U |
| 2,4-Dinitrotoluene | 121142 | 0.00859 | | | 0.0002 | | U | 0.0002 | | U | 0.0002 | | U |
| 2,6-Diamino-4-nitrotoluene | 59229753 | 0.001 | | U | 0.001 | | U | 0.001 | | U | 0.001 | | U |
| 2,6-Dinitrotoluene | 606202 | 0.0002 | | U | 0.0002 | | U | 0.0002 | | U | 0.0002 | | U |
| 2-Amino-4,6-dinitrotoluene | 35572782 | 0.00164 | | | 0.0002 | | U | 0.0002 | | U | 0.0002 | | U |
| 2-Nitrotoluene | 88722 | | | | | | | | | | | | |
| 3,5-dinitroaniline | 618871 | 0.0002 | | U | 0.00161 | | | 0.005 | | U | 0.005 | | U |
| 3-Nitrotoluene | 99081 | | | | | | | | | | | | |
| 2,2AZOXY | 2,2AZOXY | | | | | | | | | | 0.005 | | U |
| 4-Amino-2,6-dinitrotoluene | 19406510 | 0.0002 | | U | 0.0002 | | U | 0.0002 | | U | 0.0002 | | U |
| 4-Amino-2,6-dinitrotoluene | 9146510 | | | | | | | | | | | | |
| 4-Nitrotoluene | 99990 | | | | | | | | | | | | |
| Ammonium picrate | 131748 | | | | | | | | | | | | |
| TNX | 13980046 | 0.0002 | | U | 0.0002 | | U | 0.0002 | | U | 0.0002 | | U |
| DNX | DNX | 0.0005 | | U | 0.0005 | | U | 0.0005 | | U | 0.0005 | | U |
| MNX | MNX | 0.0002 | | U | 0.0002 | | U | 0.0002 | | U | 0.0002 | | U |
| HMX | 2691410 | 0.0722 | | | 0.148 | | | 0.145 | | | 0.124 | | |
| m-Nitrotoluene | 99081 | 0.0002 | | U | 0.0002 | | U | 0.0002 | | U | 0.0002 | | U |
| MNHMX | MNHMX | | | | | | | | | | | | |
| Nitrobenzene | 98953 | 0.0002 | | U | 0.0002 | | U | 0.0002 | | U | 0.0002 | | U |
| o-Nitrotoluene | 88722 | 0.0002 | | U | 0.0002 | | U | 0.0002 | | U | 0.0002 | | U |
| p-Nitrotoluene | 99990 | 0.0002 | | U | 0.0002 | | U | 0.0002 | | U | 0.0002 | | U |
| RDX | 121824 | 1.04 | | | 1.89 | | | 2 | | | 1.42 | | |
| Tetryl | 479458 | 0.0005 | | U | 0.0005 | | U | 0.0005 | | U | 0.0005 | | U |

(Page 34 of 81)

| | Sample ID | GO | 108 | | GC | 108 | | GO | 108 | | GO | 108 | | GO | 108 | |
|----------------------------|-----------------|---------|-------------|-------------|---------|-------------|-------------|---------|-------------|-------------|---------|-------------|-------------|---------|-------------|-------------|
| | Collection Date | 10/27 | 7/1990 | | 11/5 | /1996 | | 2/24 | /1997 | | 6/1/ | 1997 | | 8/18/ | 1997 | |
| S | ample Purpose | RI | EG | | RI | EG | | RI | EG | | RI | ΞG | | RI | ΞG | |
| | Units | m | g/L | |
| ANALYTE | CAS Number | Result | Lab Flag | Data Val |
| 1,3,5-Trinitrobenzene | 99354 | 0.73 | | | 0.912 | | | 0.846 | | | 0.93 | | | 0.87 | | |
| 1,3-Dinitrobenzene | 99650 | 0.026 | | U | 0.0144 | | | 0.00994 | | | 0.00939 | | | 0.00905 | | |
| 4,4AZOXY | 4,4AZOXY | | | | 0.005 | | U |
| 2,4,6-Trinitrotoluene | 118967 | 1.8 | | | 0.706 | | | 0.578 | | | 0.642 | | | 0.564 | | |
| 2,4-Diamino-6-nitrotoluene | 6629294 | | | | 0.002 | | U |
| 2,4-Dinitrotoluene | 121142 | 0.23 | | | 0.09 | | | 0.0732 | | | 0.0778 | | | 0.0714 | | |
| 2,6-Diamino-4-nitrotoluene | 59229753 | | | | 0.001 | | U |
| 2,6-Dinitrotoluene | 606202 | 0.057 | | U | 0.0002 | | U |
| 2-Amino-4,6-dinitrotoluene | 35572782 | | | | 0.00063 | | | 0.001 | | | 0.00122 | | | 0.0002 | | U |
| 3,5-dinitroaniline | 618871 | | | | 0.0002 | | U | 0.0002 | | U | 0.0002 | | U | 0.00069 | | |
| 2,2AZOXY | 2,2AZOXY | | | | | | | | | | | | | | | |
| 4-Amino-2,6-dinitrotoluene | 19406510 | | | | 0.0002 | | U |
| TNX | 13980046 | | | | 0.0002 | | U |
| DNX | DNX | | | | | | | | | | 0.0005 | | U | 0.0005 | | U |
| MNX | MNX | | | | 0.0002 | | U |
| HMX | 2691410 | 0.00374 | | | 0.0002 | | U | 0.0002 | | U | 0.00116 | | | 0.0002 | | U |
| m-Nitrotoluene | 99081 | | | | | | | | | | | | | | | |
| MNHMX | MNHMX | | | | | | | | | | | | | | | |
| Nitrobenzene | 98953 | 0.2 | | | 0.0002 | | U |
| o-Nitrotoluene | 88722 | | | | | | | | | | | | | | | |
| p-Nitrotoluene | 99990 | | | | | | | | | | | | | | | |
| RDX | 121824 | 0.39 | | | 0.0122 | | | 0.0108 | | | 0.0094 | | | 0.00797 | | |
| Tetryl | 479458 | 0.028 | | U | 0.0005 | | U |

(Page 35 of 81)

| | Sample ID | GO | 108 | |
|----------------------------|-----------------|---------|-------------|-------------|---------|-------------|-------------|---------|-------------|-------------|---------|-------------|-------------|---------|-------------|-------------|
| | Collection Date | 11/17 | 7/1997 | | 2/23/ | /1998 | | 5/18 | /1998 | | 8/10/ | 1998 | | 2/16/ | 1999 | |
| S | ample Purpose | RI | EG | | RI | EG | | RI | EG | | RI | ΞG | | RE | ΞG | |
| | Units | m | g/L | | mç | g/L | |
| ANALYTE | CAS Number | Result | Lab Flag | Data Val |
| 1,3,5-Trinitrobenzene | 99354 | 0.899 | | | 0.844 | | | 0.784 | | | 0.8 | | | 0.68 | | |
| 1,3-Dinitrobenzene | 99650 | 0.0105 | | | 0.00952 | | | 0.00091 | | | 0.00943 | | | 0.00903 | | |
| 4,4AZOXY | 4,4AZOXY | 0.005 | | U |
| 2,4,6-Trinitrotoluene | 118967 | 0.543 | | | 0.477 | | | 0.4 | | | 0.476 | | | 0.497 | | |
| 2,4-Diamino-6-nitrotoluene | 6629294 | 0.002 | | U | 0.00143 | | J | 0.002 | | U | 0.00044 | | J | 0.002 | | U |
| 2,4-Dinitrotoluene | 121142 | 0.0733 | | | 0.0672 | | | 0.0556 | | | 0.0676 | | | 0.0642 | | |
| 2,6-Diamino-4-nitrotoluene | 59229753 | 0.001 | | U |
| 2,6-Dinitrotoluene | 606202 | 0.0002 | | U |
| 2-Amino-4,6-dinitrotoluene | 35572782 | 0.00083 | | | 0.00018 | | J | 0.00087 | | | 0.00179 | | | 0.0002 | | U |
| 3,5-dinitroaniline | 618871 | 0.0004 | | | 0.00036 | | | 0.00034 | | | 0.0011 | | | 0.0002 | | U |
| 2,2AZOXY | 2,2AZOXY | | | | | | | | | | | | | | | |
| 4-Amino-2,6-dinitrotoluene | 19406510 | 0.0002 | | U |
| TNX | 13980046 | 0.0002 | | U | 0.0002 | | U | | | | 0.00023 | | | 0.0002 | | U |
| DNX | DNX | 0.0005 | | U | 0.0005 | | U | | | | 0.0005 | | U | 0.0005 | | U |
| MNX | MNX | 0.0002 | | U | 0.0003 | | | | | | 0.0002 | | U | 0.0002 | | U |
| HMX | 2691410 | 0.0002 | | U | 0.00105 | | | 0.0002 | | U | 0.00083 | | | 0.0002 | | U |
| m-Nitrotoluene | 99081 | | | | | | | | | | 0.0002 | | U | 0.0002 | | U |
| MNHMX | MNHMX | | | | 0.0025 | | U | | | | 0.0025 | | U | 0.0025 | | U |
| Nitrobenzene | 98953 | 0.0002 | | U |
| o-Nitrotoluene | 88722 | | | | | | | | | | 0.0002 | | U | 0.0002 | | U |
| p-Nitrotoluene | 99990 | | | | | | | | | | 0.0002 | | U | 0.0002 | | U |
| RDX | 121824 | 0.00869 | | | 0.00826 | | | 0.00731 | | | 0.00975 | | | 0.00888 | | |
| Tetryl | 479458 | 0.0005 | | U |

(Page 36 of 81)

| | Sample ID | GO | 108 | | GO | 108 | |
|----------------------------|-----------------|---------|-------------|-------------|---------|-------------|-------------|---------|-------------|-------------|---------|-------------|-------------|--------|-------------|-------------|
| | Collection Date | 5/24/ | /1999 | | 8/16/ | /1999 | | 2/7/: | 2000 | | 5/15/ | /2000 | | 8/3/2 | 2000 | |
| S | ample Purpose | RI | ΞG | | RI | ΞG | | RI | EG | | RI | EG | | RI | ΞG | |
| | Units | m | g/L | | m | g/L | |
| ANALYTE | CAS Number | Result | Lab Flag | Data Val | Result | Lab Flag | Data Val |
| 1,3,5-Trinitrobenzene | 99354 | 0.797 | | | 0.785 | | | 0.997 | | | 0.784 | | | 0.895 | | |
| 1,3-Dinitrobenzene | 99650 | 0.0114 | | | 0.0106 | | | 0.0105 | | | 0.0103 | | | 0.0122 | | |
| 4,4AZOXY | 4,4AZOXY | 0.005 | | U | 0.005 | | U |
| 2,4,6-Trinitrotoluene | 118967 | 0.571 | | | 0.551 | | | 0.65 | | | 0.639 | | | 0.563 | | |
| 2,4-Diamino-6-nitrotoluene | 6629294 | 0.00181 | | | 0.002 | | U | 0.002 | | U | 0.00232 | | | 0.0194 | | |
| 2,4-Dinitrotoluene | 121142 | 0.0793 | | | 0.0775 | | | 0.0915 | | | 0.0854 | | | 0.0775 | | |
| 2,6-Diamino-4-nitrotoluene | 59229753 | 0.001 | | U | 0.001 | | U | 0.0003 | | J | 0.001 | | U | 0.001 | | U |
| 2,6-Dinitrotoluene | 606202 | 0.0002 | | U | 0.0002 | | U |
| 2-Amino-4,6-dinitrotoluene | 35572782 | 0.0009 | | | 0.00068 | | | 0.0002 | | U | 0.00186 | | | 0.0002 | | U |
| 3,5-dinitroaniline | 618871 | 0.0019 | | | 0.00059 | | | 0.00157 | | | 0.00139 | | | 0.0002 | | U |
| 2,2AZOXY | 2,2AZOXY | | | | | | | | | | | | | 0.005 | | U |
| 4-Amino-2,6-dinitrotoluene | 19406510 | 0.0002 | | U | 0.0002 | | U |
| TNX | 13980046 | 0.0002 | | U | 0.0002 | | U |
| DNX | DNX | 0.0005 | | U | 0.0005 | | U |
| MNX | MNX | 0.0002 | | U | 0.0002 | | U |
| HMX | 2691410 | 0.00162 | | | 0.00108 | | | 0.00308 | | | 0.0002 | | U | 0.0002 | | U |
| m-Nitrotoluene | 99081 | 0.0002 | | U | 0.0002 | | U |
| MNHMX | MNHMX | 0.0025 | | U | | | |
| Nitrobenzene | 98953 | 0.0002 | | U | 0.0002 | | U |
| o-Nitrotoluene | 88722 | 0.0002 | | U | 0.0002 | | U |
| p-Nitrotoluene | 99990 | 0.0002 | | U | 0.0002 | | U |
| RDX | 121824 | 0.0002 | | U | 0.0115 | | | 0.0098 | | | 0.0104 | | | 0.0104 | | |
| Tetryl | 479458 | 0.0005 | | U | 0.0005 | | U |

(Page 37 of 81)

| | Sample ID | GO | 108 | | GC | 108 | | GO | 108 | | GO | 108 | | GO | 108 | |
|----------------------------|-----------------|--------|-------------|-------------|---------|-------------|-------------|---------|-------------|-------------|---------|-------------|-------------|---------|-------------|-------------|
| | Collection Date | 12/7/ | /2000 | | 3/5/ | 2001 | | 5/25 | /2001 | | 9/7/2 | 2001 | | 3/14/ | 2002 | |
| S | ample Purpose | RI | EG | | RI | EG | | RI | EG | | RI | EG | | RI | ΞG | |
| | Units | m | g/L | | m | g/L | | m | g/L | | m | g/L | | m | g/L | |
| ANALYTE | CAS Number | Result | Lab Flag | Data Val | Result | Lab Flag | Data Val | Result | Lab Flag | Data Val | Result | Lab Flag | Data Val | Result | Lab Flag | Data Val |
| 1,3,5-Trinitrobenzene | 99354 | 0.953 | | | 0.764 | | | 1.11 | | | 0.269 | | | 1.04 | | |
| 1,3-Dinitrobenzene | 99650 | 0.0122 | | | 0.00887 | | | 0.0115 | | | 0.00843 | | | 0.00786 | | |
| 4,4AZOXY | 4,4AZOXY | 0.005 | | U | 0.005 | | U | 0.005 | | U | 0.005 | | U | 0.005 | | U |
| 2,4,6-Trinitrotoluene | 118967 | 0.605 | | | 0.546 | | | 0.614 | | | 1.78 | | | 0.53 | | |
| 2,4-Diamino-6-nitrotoluene | 6629294 | 0.002 | | U | 0.002 | | U | 0.002 | | U | 0.002 | | U | 0.002 | | U |
| 2,4-Dinitrotoluene | 121142 | 0.101 | | | 0.0799 | | | 0.133 | | | 0.142 | | | | | |
| 2,6-Diamino-4-nitrotoluene | 59229753 | 0.001 | | U | 0.001 | | U | 0.001 | | U | 0.001 | | U | 0.001 | | U |
| 2,6-Dinitrotoluene | 606202 | 0.0002 | | U | 0.0002 | | U | 0.0002 | | U | 0.0002 | | U | | | |
| 2-Amino-4,6-dinitrotoluene | 35572782 | 0.0002 | | U | 0.0002 | | U | 0.00079 | | | 0.0002 | | U | | | |
| 3,5-dinitroaniline | 618871 | 0.0002 | | U | 0.00162 | | | 0.00153 | | | 0.0002 | | U | 0.005 | | U |
| 2,2AZOXY | 2,2AZOXY | 0.005 | | U | | | | | | | | | | | | |
| 4-Amino-2,6-dinitrotoluene | 19406510 | 0.0002 | | U | 0.0002 | | U | 0.0002 | | U | 0.0002 | | U | | | |
| TNX | 13980046 | 0.0002 | | U | 0.0002 | | U | 0.0002 | | U | 0.0002 | | U | 0.0002 | | U |
| DNX | DNX | 0.0005 | | U | 0.0005 | | U | 0.0005 | | U | 0.0005 | | U | 0.0005 | | U |
| MNX | MNX | 0.0002 | | U | 0.0002 | | U | 0.0002 | | U | 0.0002 | | U | 0.0002 | | U |
| HMX | 2691410 | 0.0002 | | U | 0.0002 | | U | 0.0002 | | U | 0.0002 | | U | 0.0161 | | |
| m-Nitrotoluene | 99081 | 0.0002 | | U | 0.0002 | | U | 0.0002 | | U | 0.0002 | | U | 0.0002 | | U |
| MNHMX | MNHMX | | | | | | | | | | | | | | | |
| Nitrobenzene | 98953 | 0.0002 | | U | 0.0002 | | U | 0.0002 | | U | 0.0002 | | U | | | |
| o-Nitrotoluene | 88722 | 0.0002 | | U | 0.0002 | | U | 0.0002 | | U | 0.0002 | | U | | | |
| p-Nitrotoluene | 99990 | 0.0002 | | U | 0.0002 | | U | 0.0002 | | U | 0.0002 | | U | 0.0002 | | U |
| RDX | 121824 | 0.0117 | | | 0.00982 | | | 0.0123 | | | 0.0158 | | | 0.0002 | | U |
| Tetryl | 479458 | 0.0005 | | U | 0.0005 | | U | 0.0005 | | U | 0.0005 | | U | 0.0005 | | U |

(Page 38 of 81)

| | Sample ID | GO | 108 | | GC | 108 | |
|----------------------------|-----------------|---------|-------------|-------------|--------|-------------|-------------|
| | Collection Date | 6/11/ | /2002 | | 12/2 | /2004 | |
| Sa | ample Purpose | RE | ΞG | | RI | EG | |
| | Units | mç | g/L | | m | g/L | |
| ANALYTE | CAS Number | Result | Lab Flag | Data Val | Result | Lab Flag | Data Val |
| 1,3,5-Trinitrobenzene | 99354 | 1.04 | | | 1 | | |
| 1,3-Dinitrobenzene | 99650 | 0.00993 | | | 0.014 | | J |
| 4,4AZOXY | 4,4AZOXY | 0.005 | | U | | | |
| 2,4,6-Trinitrotoluene | 118967 | 0.545 | | | 1.1 | | |
| 2,4-Diamino-6-nitrotoluene | 6629294 | 0.002 | | U | | | |
| 2,4-Dinitrotoluene | 121142 | 0.144 | | | 0.088 | | |
| 2,6-Diamino-4-nitrotoluene | 59229753 | 0.001 | | U | | | |
| 2,6-Dinitrotoluene | 606202 | 0.0002 | | U | 0.025 | | U |
| 2-Amino-4,6-dinitrotoluene | 35572782 | 0.0002 | | U | 0.015 | | |
| 3,5-dinitroaniline | 618871 | 0.005 | | U | | | |
| 2,2AZOXY | 2,2AZOXY | 0.005 | | U | | | |
| 4-Amino-2,6-dinitrotoluene | 19406510 | 0.0002 | | U | 0.025 | | U |
| TNX | 13980046 | 0.0002 | | U | | | |
| DNX | DNX | 0.0005 | | U | | | |
| MNX | MNX | 0.0002 | | U | | | |
| HMX | 2691410 | 0.0002 | | U | 0.05 | | U |
| m-Nitrotoluene | 99081 | 0.0002 | | U | 0.025 | | U |
| MNHMX | MNHMX | | | | | | |
| Nitrobenzene | 98953 | 0.0002 | | U | 0.015 | | U |
| o-Nitrotoluene | 88722 | 0.0002 | | U | 0.025 | | U |
| p-Nitrotoluene | 99990 | 0.0002 | | U | 0.025 | | U |
| RDX | 121824 | 0.041 | | | 0.25 | | Р |
| Tetryl | 479458 | 0.0005 | | U | 0.025 | | U |

(Page 39 of 81)

| | Sample ID | GO | 109 | | GO109 2/28/1994 | | | GO | 109 | | GO | 109 | | GO | 109 | |
|----------------------------|-----------------|---------|-------------|-------------|--------------------|-------------|-------------|---------|-------------|-------------|---------|-------------|-------------|---------|-------------|-------------|
| C | Collection Date | 10/26 | /1990 | | 2/28 | /1994 | | 2/28/ | /1996 | | 3/26/ | /1996 | | 4/30 | /1996 | |
| Sa | mple Purpose | RI | EG | | RI | EG | | RI | EG | | RI | ΞG | | RI | ΞG | |
| | Units | m | g/L | | m | g/L | | m | g/L | | m | g/L | | m | g/L | |
| ANALYTE | CAS Number | Result | Lab Flag | Data Val | Result | Lab Flag | Data Val | Result | Lab Flag | Data Val | Result | Lab Flag | Data Val | Result | Lab Flag | Data Val |
| 1,3,5-Trinitrobenzene | 99354 | 0.073 | | | 0.095 | | | 0.0949 | | | 0.08 | | | 0.0746 | | |
| 1,3-Dinitrobenzene | 99650 | 0.023 | | | 0.00821 | | | 0.00835 | | | 0.00457 | | | 0.00499 | | |
| 4,4AZOXY | 4,4AZOXY | | | | | | | 0.005 | | U | 0.005 | | U | 0.005 | | U |
| 2,4,6-Trinitrotoluene | 118967 | 1.8 | | | 3.6 | | | 2.94 | | | 3.05 | | | 3.23 | | |
| 2,4-Diamino-6-nitrotoluene | 6629294 | | | | | | | 0.0223 | | | 0.0188 | | | 0.0511 | | |
| 2,4-Dinitrotoluene | 121142 | 0.0363 | | | 0.33 | | | 0.114 | | | 0.073 | | | 0.0842 | | |
| 2,6-Diamino-4-nitrotoluene | 59229753 | | | | | | | 0.001 | | U | 0.001 | | U | 0.001 | | U |
| 2,6-Dinitrotoluene | 606202 | 0.057 | | U | 0.06 | | U | 0.0002 | | U | 0.0445 | | | 0.0002 | | U |
| 2-Amino-4,6-dinitrotoluene | 35572782 | | | | | | | 0.195 | | | 0.184 | | | 0.198 | | |
| 2-Nitrotoluene | 88722 | | | | | | | | | | | | | | | |
| 3,5-dinitroaniline | 618871 | | | | | | | 0.34 | | | 0.249 | | | 0.227 | | |
| 3-Nitrotoluene | 99081 | | | | | | | | | | | | | | | |
| 2,2AZOXY | 2,2AZOXY | | | | | | | | | | | | | 0.005 | | U |
| 4-Amino-2,6-dinitrotoluene | 19406510 | | | | | | | 0.116 | | | 0.117 | | | 0.138 | | |
| 4-Amino-2,6-dinitrotoluene | 9146510 | | | | | | | | | | | | | | | |
| 4-Nitrotoluene | 99990 | | | | | | | | | | | | | | | |
| Ammonium picrate | 131748 | | | | | | | 0.005 | | U | | | | | | |
| TNX | 13980046 | | | | | | | | | | | | | | | |
| DNX | DNX | | | | | | | | | | | | | | | |
| MNX | MNX | | | | | | | | | | | | | | | |
| HMX | 2691410 | 0.75 | | | 0.3 | | | 0.674 | | | 0.692 | | | 0.556 | | |
| m-Nitrotoluene | 99081 | | | | | | | | | | | | | | | |
| MNHMX | MNHMX | | | | | | | | | | | | | | | |
| Nitrobenzene | 98953 | 0.00107 | | U | 0.0068 | | U | 0.0002 | | U | 0.0002 | | U | 0.0002 | | U |
| o-Nitrotoluene | 88722 | | | | | | | | | | | | | | | |
| p-Nitrotoluene | 99990 | | | | | | | | | | | | | | | |
| RDX | 121824 | 4.2 | | | 3.1 | | | 3.95 | | | 4.33 | | | 4.56 | | |
| Tetryl | 479458 | 0.028 | | U | 0.0399 | | | 0.0005 | | U | 0.0005 | | U | 0.0005 | | U |

(Page 40 of 81)

| | Sample ID | GO | 109 | | GO | 109 | | GO | 109 | | GO | 109 | | GO | 109 | |
|----------------------------|----------------|---------|-------------|-------------|--------|-------------|-------------|---------|-------------|-------------|---------|-------------|-------------|---------|-------------|-------------|
| C | ollection Date | 5/29/ | 1996 | | 6/24/ | 1996 | | 7/29/ | /1996 | | 11/5/ | 1996 | | 2/24/ | /1997 | |
| Sa | mple Purpose | RE | ΞG | | RI | EG | | RI | EG | | RE | ∃G | | RI | ΞG | |
| | Units | mç | g/L | | m | g/L | | m | g/L | | mç | g/L | | m | g/L | |
| ANALYTE | CAS Number | Result | Lab Flag | Data Val | Result | Lab Flag | Data Val | Result | Lab Flag | Data Val | Result | Lab Flag | Data Val | Result | Lab Flag | Data Val |
| 1,3,5-Trinitrobenzene | 99354 | 0.0768 | | | 0.0877 | | | 0.0856 | | | 0.0988 | | | 0.0694 | | |
| 1,3-Dinitrobenzene | 99650 | 0.00458 | | | 0.005 | | | 0.00536 | | | 0.00689 | | | 0.00592 | | |
| 4,4AZOXY | 4,4AZOXY | 0.005 | | U | 0.005 | | U | 0.005 | | U | 0.005 | | U | 0.005 | | U |
| 2,4,6-Trinitrotoluene | 118967 | 2.78 | | | 3.36 | | | 2.82 | | | 2.96 | | | 2.82 | | |
| 2,4-Diamino-6-nitrotoluene | 6629294 | 0.0487 | | | 0.0244 | | | 0.0132 | | | 0.0408 | | | 0.002 | | U |
| 2,4-Dinitrotoluene | 121142 | 0.0914 | | | 0.0965 | | | 0.0904 | | | 0.092 | | | 0.0592 | | |
| 2,6-Diamino-4-nitrotoluene | 59229753 | 0.001 | | U | 0.001 | | U | 0.001 | | U | 0.001 | | U | 0.001 | | U |
| 2,6-Dinitrotoluene | 606202 | 0.0002 | | U | 0.0002 | | U | 0.0002 | | U | 0.0002 | | U | 0.0002 | | U |
| 2-Amino-4,6-dinitrotoluene | 35572782 | 0.169 | | | 0.195 | | | 0.217 | | | 0.19 | | | 0.188 | | |
| 2-Nitrotoluene | 88722 | | | | | | | | | | | | | | | |
| 3,5-dinitroaniline | 618871 | 0.263 | | | 0.311 | | | 0.296 | | | 0.292 | | | 0.206 | | |
| 3-Nitrotoluene | 99081 | | | | | | | | | | | | | | | |
| 2,2AZOXY | 2,2AZOXY | 0.005 | | U | 0.005 | | U | | | | | | | | | |
| 4-Amino-2,6-dinitrotoluene | 19406510 | 0.115 | | | 0.133 | | | 0.187 | | | 0.357 | | | 0.132 | | |
| 4-Amino-2,6-dinitrotoluene | 9146510 | | | | | | | | | | | | | | | |
| 4-Nitrotoluene | 99990 | | | | | | | | | | | | | | | |
| Ammonium picrate | 131748 | | | | | | | | | | | | | | | |
| TNX | 13980046 | | | | | | | | | | 0.0292 | | | 0.0002 | | U |
| DNX | DNX | | | | | | | | | | | | | | | |
| MNX | MNX | | | | | | | | | | 0.0002 | | U | 0.0002 | | U |
| HMX | 2691410 | 0.527 | | | 0.583 | | | 0.622 | | | 0.655 | | | 0.65 | | |
| m-Nitrotoluene | 99081 | | | | | | | | | | | | | | | |
| MNHMX | MNHMX | | | | | | | | | | | | | | | |
| Nitrobenzene | 98953 | 0.0002 | | U | 0.0002 | | U | 0.0002 | | U | 0.0002 | | U | 0.0002 | | U |
| o-Nitrotoluene | 88722 | | | | | | | | | | | | | | | |
| p-Nitrotoluene | 99990 | | | | | | | | | | | | | | | |
| RDX | 121824 | 3.96 | | | 4.7 | | | 4.65 | | | 4.34 | | | 4.09 | | |
| Tetryl | 479458 | 0.0005 | | U | 0.0005 | | U | 0.0005 | | U | 0.0005 | | U | 0.0005 | | U |

(Page 41 of 81)

| | Sample ID | GO | 109 | | GO | 109 | | GO | 109 | | GO | 109 | | GO | 109 | |
|----------------------------|----------------|---------|-------------|-------------|--------|-------------|-------------|---------|-------------|-------------|--------|-------------|-------------|--------|-------------|-------------|
| C | ollection Date | 8/18/ | 1997 | | 11/17 | 7/1997 | | 2/23/ | /1998 | | 5/18/ | /1998 | | 8/10/ | 1998 | |
| Sa | mple Purpose | RE | EG | | RI | ΞG | | RI | EG | | RI | ΞG | | RE | G | |
| | Units | m(| g/L | | m | g/L | | m | g/L | | m | g/L | | mç | g/L | |
| ANALYTE | CAS Number | Result | Lab Flag | Data Val | Result | Lab Flag | Data Val | Result | Lab Flag | Data Val | Result | Lab Flag | Data Val | Result | Lab Flag | Data Val |
| 1,3,5-Trinitrobenzene | 99354 | 0.0471 | | | 0.0543 | | | 0.0467 | | | 0.0435 | | | 0.0477 | | |
| 1,3-Dinitrobenzene | 99650 | 0.00747 | | | 0.0114 | | | 0.00678 | | | 0.013 | | | 0.0188 | | |
| 4,4AZOXY | 4,4AZOXY | 0.005 | | U | 0.005 | | U | 0.005 | | U | 0.005 | | U | 0.005 | | U |
| 2,4,6-Trinitrotoluene | 118967 | 1.44 | | | 1.987 | | | 1.7 | | | 1.29 | | | 1.69 | | |
| 2,4-Diamino-6-nitrotoluene | 6629294 | 0.002 | | U | 0.002 | | U | 0.0171 | | | 0.0306 | | | 0.0185 | | |
| 2,4-Dinitrotoluene | 121142 | 0.0386 | | | 0.0578 | | | 0.0449 | | | 0.0309 | | | 0.051 | | |
| 2,6-Diamino-4-nitrotoluene | 59229753 | 0.001 | | U | 0.001 | | U | 0.001 | | U | 0.001 | | U | 0.001 | | U |
| 2,6-Dinitrotoluene | 606202 | 0.0002 | | U | 0.0002 | | U | 0.0002 | | U | 0.0002 | | U | 0.0002 | | U |
| 2-Amino-4,6-dinitrotoluene | 35572782 | 0.189 | | | 0.173 | | | 0.189 | | | 0.196 | | | 0.161 | | |
| 2-Nitrotoluene | 88722 | | | | | | | | | | | | | | | |
| 3,5-dinitroaniline | 618871 | 0.097 | | | 0.134 | | | 0.0934 | | | 0.0841 | | | 0.0514 | | |
| 3-Nitrotoluene | 99081 | | | | | | | | | | | | | | | |
| 2,2AZOXY | 2,2AZOXY | | | | | | | | | | | | | | | |
| 4-Amino-2,6-dinitrotoluene | 19406510 | 0.152 | | | 0.168 | | | 0.146 | | | 0.135 | | | 0.121 | | |
| 4-Amino-2,6-dinitrotoluene | 9146510 | | | | | | | | | | | | | | | |
| 4-Nitrotoluene | 99990 | | | | | | | | | | | | | | | |
| Ammonium picrate | 131748 | | | | | | | | | | | | | | | |
| TNX | 13980046 | 0.0002 | | U | 0.0002 | | U | 0.0224 | | | | | | 0.0244 | | |
| DNX | DNX | 0.0005 | | U | 0.0005 | | U | 0.0005 | | U | | | | 0.0005 | | U |
| MNX | MNX | 0.0002 | | U | 0.0002 | | U | 0.00174 | | | | | | 0.0002 | | U |
| HMX | 2691410 | 0.703 | | | 0.642 | | | 0.631 | | | 0.799 | | | 0.732 | | |
| m-Nitrotoluene | 99081 | | | | | | | | | | | | | 0.0002 | | U |
| MNHMX | MNHMX | | | | | | | 0.0161 | | | | | | 0.0025 | | U |
| Nitrobenzene | 98953 | 0.0002 | | U | 0.0002 | | U | 0.0002 | | U | 0.0002 | | U | 0.0002 | | U |
| o-Nitrotoluene | 88722 | | | | | | | | | | | | | 0.0002 | | U |
| p-Nitrotoluene | 99990 | | | | | | | | | | | | | 0.0002 | | U |
| RDX | 121824 | 4.27 | | | 4.619 | | | 4.72 | | | 4.24 | | | 4.61 | | |
| Tetryl | 479458 | 0.0005 | | U | 0.0005 | | U | 0.0005 | | U | 0.0005 | | U | 0.0005 | | U |

(Page 42 of 81)

| | Sample ID | GO | 109 | | GO109 2/16/1999 | | | GO | 109 | | GO | 109 | | GO | 109 | |
|----------------------------|----------------|--------|-------------|-------------|--------------------|-------------|-------------|---------|-------------|-------------|--------|-------------|-------------|--------|-------------|-------------|
| C | ollection Date | 11/13 | 3/1998 | | 2/16/ | /1999 | | 5/24/ | /1999 | | 8/16/ | /1999 | | 2/7/2 | 2000 | |
| Sa | mple Purpose | RI | EG | | RI | ΞG | | RI | EG | | RI | ΞG | | RE | G | |
| | Units | m | g/L | | m | g/L | | m | g/L | | m | g/L | | m | g/L | |
| ANALYTE | CAS Number | Result | Lab Flag | Data Val | Result | Lab Flag | Data Val | Result | Lab Flag | Data Val | Result | Lab Flag | Data Val | Result | Lab Flag | Data Val |
| 1,3,5-Trinitrobenzene | 99354 | 0.0684 | | | 0.0461 | | | 0.042 | | | 0.0511 | | | 0.258 | | |
| 1,3-Dinitrobenzene | 99650 | 0.0374 | JP | J | 0.0205 | | | 0.0395 | | | 0.0373 | | | 0.0902 | | |
| 4,4AZOXY | 4,4AZOXY | | | | 0.005 | | U | 0.005 | | U | 0.005 | | U | 0.005 | | U |
| 2,4,6-Trinitrotoluene | 118967 | 1.92 | | | 2.42 | | | 1.58 | | | 1.64 | | | 2.4 | | |
| 2,4-Diamino-6-nitrotoluene | 6629294 | | | | 0.002 | | U | 0.0186 | | | 0.0275 | | | 0.0204 | | |
| 2,4-Dinitrotoluene | 121142 | 0.098 | | | 0.058 | | | 0.0395 | | | 0.0415 | | | 0.0677 | | |
| 2,6-Diamino-4-nitrotoluene | 59229753 | | | | 0.001 | | U | 0.00912 | | | 0.001 | | U | 0.001 | | U |
| 2,6-Dinitrotoluene | 606202 | 0.015 | JP | J | 0.0002 | | U | 0.0002 | | U | 0.0002 | | U | 0.0002 | | U |
| 2-Amino-4,6-dinitrotoluene | 35572782 | 0.14 | | | 0.173 | | | 0.152 | | | 0.15 | | | 0.13 | | |
| 2-Nitrotoluene | 88722 | 0.052 | | U | | | | | | | | | | | | |
| 3,5-dinitroaniline | 618871 | | | | 0.0855 | | | 0.0671 | | | 0.0751 | | | 0.0134 | | |
| 3-Nitrotoluene | 99081 | 0.052 | | U | | | | | | | | | | | | |
| 2,2AZOXY | 2,2AZOXY | | | | | | | | | | | | | | | |
| 4-Amino-2,6-dinitrotoluene | 19406510 | | | | 0.124 | | | 0.126 | | | 0.128 | | | 0.294 | | |
| 4-Amino-2,6-dinitrotoluene | 9146510 | 0.11 | | | | | | | | | | | | | | |
| 4-Nitrotoluene | 99990 | 0.052 | | U | | | | | | | | | | | | |
| Ammonium picrate | 131748 | | | | | | | | | | | | | | | |
| TNX | 13980046 | | | | 0.0002 | | U | 0.0002 | | U | 0.0002 | | U | 0.0002 | | U |
| DNX | DNX | | | | 0.0005 | | U | 0.0005 | | U | 0.0005 | | U | 0.0005 | | U |
| MNX | MNX | | | | 0.0002 | | U | 0.00117 | | | 0.0002 | | U | 0.0002 | | U |
| HMX | 2691410 | 0.659 | | | 0.652 | | | 0.66 | | | 0.774 | | | 0.771 | | |
| m-Nitrotoluene | 99081 | | | | 0.0002 | | U | 0.0002 | | U | 0.0002 | | U | 0.0002 | | U |
| MNHMX | MNHMX | | | | 0.0025 | | U | 0.0188 | | | 0.0025 | | U | 0.0025 | | U |
| Nitrobenzene | 98953 | 0.026 | | U | 0.0002 | | U | 0.0002 | | U | 0.0002 | | U | 0.0002 | | U |
| o-Nitrotoluene | 88722 | | | | 0.0002 | | U | 0.0002 | | U | 0.0002 | | U | 0.0002 | | U |
| p-Nitrotoluene | 99990 | | | | 0.0002 | | U | 0.0002 | | U | 0.0002 | | U | 0.0002 | | U |
| RDX | 121824 | 3.79 | | | 5.51 | | | 3.44 | | | 3.41 | | | 4 | | |
| Tetryl | 479458 | 0.026 | | U | 0.0005 | | U | 0.0005 | | U | 0.0005 | | U | 0.0005 | | U |

(Page 43 of 81)

| | Sample ID | GO | 109 | | GC | 109 | | GO | 109 | | GO | 109 | | GO | 109 | |
|----------------------------|----------------|--------|-------------|-------------|--------|-------------|-------------|--------|-------------|-------------|--------|-------------|-------------|---------|-------------|-------------|
| C | ollection Date | 5/15/ | 2000 | | 8/3/ | 2000 | | 12/7/ | /2000 | | 3/5/ | 2001 | | 5/25/ | 2001 | |
| Sa | mple Purpose | RE | ΞG | | RI | ΞG | | RI | EG | | RI | ΞG | | RI | ∃G | |
| | Units | m(| g/L | | m | g/L | |
| ANALYTE | CAS Number | Result | Lab Flag | Data Val | Result | Lab Flag | Data Val |
| 1,3,5-Trinitrobenzene | 99354 | 0.307 | | | 0.545 | | | 0.582 | | | 0.443 | | | | | |
| 1,3-Dinitrobenzene | 99650 | 0.0759 | | | 0.0814 | | | 0.124 | | | 0.0784 | | | | | |
| 4,4AZOXY | 4,4AZOXY | 0.005 | | U | 0.005 | | U |
| 2,4,6-Trinitrotoluene | 118967 | 0.964 | | | 2.24 | | | 1.89 | | | 0.846 | | | | | |
| 2,4-Diamino-6-nitrotoluene | 6629294 | 0.0266 | | | 0.201 | | | 0.0216 | | | 0.0308 | | | 0.00922 | | |
| 2,4-Dinitrotoluene | 121142 | 0.0615 | | | 0.0605 | | | 0.015 | | | 0.0551 | | | 0.0002 | | U |
| 2,6-Diamino-4-nitrotoluene | 59229753 | 0.0114 | | | 0.012 | | | 0.0137 | | | 0.001 | | U | 0.001 | | U |
| 2,6-Dinitrotoluene | 606202 | 0.0002 | | U | 0.0002 | | U |
| 2-Amino-4,6-dinitrotoluene | 35572782 | 0.127 | | | 0.114 | | | 0.123 | | | 0.118 | | | 0.131 | | |
| 2-Nitrotoluene | 88722 | | | | | | | | | | | | | | | |
| 3,5-dinitroaniline | 618871 | 0.171 | | | 0.155 | | | 0.213 | | | 0.134 | | | 0.0584 | | |
| 3-Nitrotoluene | 99081 | | | | | | | | | | | | | | | |
| 2,2AZOXY | 2,2AZOXY | | | | 0.005 | | U | 0.005 | | U | | | | | | |
| 4-Amino-2,6-dinitrotoluene | 19406510 | 0.21 | | | 0.232 | | | 0.103 | | | 0.0002 | | U | 0.133 | | |
| 4-Amino-2,6-dinitrotoluene | 9146510 | | | | | | | | | | | | | | | |
| 4-Nitrotoluene | 99990 | | | | | | | | | | | | | | | |
| Ammonium picrate | 131748 | | | | | | | | | | | | | | | |
| TNX | 13980046 | 0.0002 | | U | 0.0002 | | U |
| DNX | DNX | 0.0005 | | U | 0.0005 | | U |
| MNX | MNX | 0.0002 | | U | | | |
| HMX | 2691410 | 0.624 | | | 0.58 | | | 0.544 | | | 0.625 | | | | | |
| m-Nitrotoluene | 99081 | 0.0002 | | U | 0.0002 | | U |
| MNHMX | MNHMX | 0.0025 | | U | | | | | | | | | | | | |
| Nitrobenzene | 98953 | 0.0002 | | U | 0.0002 | | U |
| o-Nitrotoluene | 88722 | 0.0002 | | U | 0.0002 | | U |
| p-Nitrotoluene | 99990 | 0.0002 | | U | 0.0002 | | U |
| RDX | 121824 | 3.84 | | | 3.82 | | | 2.67 | | | 1.76 | | | | | |
| Tetryl | 479458 | 0.0005 | | U | | | |

(Page 44 of 81)

| | Sample ID | GO | 109 | |
|----------------------------|-----------------|--------|-------------|-------------|--------|-------------|-------------|--------|-------------|-------------|--------|-------------|-------------|
| C | Collection Date | 9/7/2 | 2001 | | 3/14/ | 2002 | | 6/11/ | /2002 | | 12/3/ | 2004 | |
| Sa | ample Purpose | RI | EG | | RI | ΞG | | RE | EG | | RI | EG | |
| | Units | m | g/L | | m | g/L | | mç | g/L | | m; | g/L | |
| ANALYTE | CAS Number | Result | Lab Flag | Data Val |
| 1,3,5-Trinitrobenzene | 99354 | 0.454 | | | 0.97 | | | 0.957 | | | 0.58 | | |
| 1,3-Dinitrobenzene | 99650 | 0.069 | | | 0.086 | | | 0.069 | | | 0.03 | | U |
| 4,4AZOXY | 4,4AZOXY | 0.005 | | U | 0.005 | | U | 0.005 | | U | | | |
| 2,4,6-Trinitrotoluene | 118967 | 1.39 | | | 1.69 | | | 1.43 | | | 0.8 | | |
| 2,4-Diamino-6-nitrotoluene | 6629294 | 0.002 | | U | 0.002 | | U | 0.002 | | U | | | |
| 2,4-Dinitrotoluene | 121142 | 0.0002 | | U | 0.16 | | | 0.0532 | | | 0.019 | | JP |
| 2,6-Diamino-4-nitrotoluene | 59229753 | 0.001 | | U | 0.001 | | U | 0.001 | | U | | | |
| 2,6-Dinitrotoluene | 606202 | 0.0002 | | U | 0.0002 | | U | 0.0002 | | U | 0.05 | | U |
| 2-Amino-4,6-dinitrotoluene | 35572782 | 0.0971 | | | 0.063 | | | 0.082 | | | 0.03 | | U |
| 2-Nitrotoluene | 88722 | | | | | | | | | | | | |
| 3,5-dinitroaniline | 618871 | 0.0983 | | | 0.005 | | U | 0.0836 | | | | | |
| 3-Nitrotoluene | 99081 | | | | | | | | | | | | |
| 2,2AZOXY | 2,2AZOXY | | | | | | | 0.005 | | U | | | |
| 4-Amino-2,6-dinitrotoluene | 19406510 | 0.0804 | | | 0.123 | | | 0.094 | | | 0.05 | | U |
| 4-Amino-2,6-dinitrotoluene | 9146510 | | | | | | | | | | | | |
| 4-Nitrotoluene | 99990 | | | | | | | | | | | | |
| Ammonium picrate | 131748 | | | | | | | | | | | | |
| TNX | 13980046 | 0.0002 | | U | 0.0002 | | U | 0.0002 | | U | | | |
| DNX | DNX | 0.0005 | | U | 0.0005 | | U | 0.0005 | | U | | | |
| MNX | MNX | 0.0002 | | U | 0.0002 | | U | 0.0002 | | U | | | |
| HMX | 2691410 | 0.597 | | | 0.658 | | | 0.663 | | | 0.35 | | |
| m-Nitrotoluene | 99081 | 0.0002 | | U | 0.0002 | | U | 0.0002 | | U | 0.05 | | U |
| MNHMX | MNHMX | | | | | | | | | | | | |
| Nitrobenzene | 98953 | 0.0002 | | U | 0.0002 | | U | 0.0002 | | U | 0.03 | | U |
| o-Nitrotoluene | 88722 | 0.0002 | | U | 0.0002 | | U | 0.0002 | | U | 0.05 | | U |
| p-Nitrotoluene | 99990 | 0.0002 | | U | 0.0002 | | U | 0.0002 | | U | 0.05 | | U |
| RDX | 121824 | 3.57 | | | 4.67 | | | 3.86 | | | 1.4 | | |
| Tetryl | 479458 | 0.0005 | | U | 0.0005 | | U | 0.0005 | | U | 0.05 | | U |

(Page 45 of 81)

| | Sample ID | GO | 110 | | GO | 110 | | GO | 110 | | GO | 110 | | GO | 110 | |
|----------------------------|-----------------|---------|-------------|-------------|----------|-------------|-------------|--------|-------------|-------------|--------|-------------|-------------|--------|-------------|-------------|
| | Collection Date | 10/26 | /1990 | | 2/28/ | 1994 | | 2/28/ | /1996 | | 3/26/ | /1996 | | 4/30/ | /1996 | |
| S | ample Purpose | RE | ΞG | | RE | ∃G | | RI | EG | | RI | ΞG | | RI | ΞG | |
| | Units | mç | g/L | | mç | g/L | | m | g/L | | m | g/L | | mç | g/L | |
| ANALYTE | CAS Number | Result | Lab Flag | Data Val | Result | Lab Flag | Data Val | Result | Lab Flag | Data Val | Result | Lab Flag | Data Val | Result | Lab Flag | Data Val |
| 1,3,5-Trinitrobenzene | 99354 | 0.42 | | | 0.46 | | | 0.471 | | | 0.444 | | | 0.499 | | |
| 1,3-Dinitrobenzene | 99650 | 0.026 | | U | 0.024 | | | 0.0236 | | | 0.0228 | | | 0.0245 | | |
| 4,4AZOXY | 4,4AZOXY | | | | | | | 0.005 | | U | 0.005 | | U | 0.005 | | U |
| 2,4,6-Trinitrotoluene | 118967 | 0.76 | | | 0.57 | | | 0.664 | | | 0.694 | | | 0.715 | | |
| 2,4-Diamino-6-nitrotoluene | 6629294 | | | | | | | 0.0577 | | | 0.0002 | | U | 0.133 | | |
| 2,4-Dinitrotoluene | 121142 | 0.084 | | | 0.12 | | | 0.0622 | | | 0.0534 | | | 0.0581 | | |
| 2,6-Diamino-4-nitrotoluene | 59229753 | | | | | | | 0.001 | | U | 0.001 | | U | 0.001 | | U |
| 2,6-Dinitrotoluene | 606202 | 0.057 | | U | 0.06 | | U | 0.0002 | | U | 0.0002 | | U | 0.0002 | | U |
| 2-Amino-4,6-dinitrotoluene | 35572782 | | | | | | | 0.107 | | | 0.0906 | | | 0.0704 | | |
| 3,5-dinitroaniline | 618871 | | | | | | | 0.125 | | | 0.1 | | | 0.0646 | | |
| 2,2AZOXY | 2,2AZOXY | | | | | | | | | | | | | 0.005 | | U |
| 4-Amino-2,6-dinitrotoluene | 19406510 | | | | | | | 0.0745 | | | 0.069 | | | 0.0677 | | |
| Ammonium picrate | 131748 | | | | | | | 0.005 | | U | | | | | | |
| TNX | 13980046 | | | | | | | | | | | | | | | |
| DNX | DNX | | | | | | | | | | | | | | | |
| MNX | MNX | | | | | | | | | | | | | | | |
| HMX | 2691410 | 0.14 | | | 0.13 | | | 0.217 | | | 0.247 | | | 0.222 | | |
| m-Nitrotoluene | 99081 | | | | | | | | | | | | | | | |
| MNHMX | MNHMX | | | | | | | | | | | | | | | |
| Nitrobenzene | 98953 | 0.00107 | | U | 0.0068 | | U | 0.0002 | | U | 0.0002 | | U | 0.0002 | | U |
| o-Nitrotoluene | 88722 | | | | | | | | | | | | | | | |
| p-Nitrotoluene | 99990 | | | | | | | | | | | | | | | |
| RDX | 121824 | 3.2 | | | 2.8 | | | 3.65 | | | 4.2 | | | 4.24 | | |
| Tetryl | 479458 | 0.028 | | U | 0.000631 | | U | 0.0005 | | U | 0.0005 | | U | 0.0005 | | U |

(Page 46 of 81)

| | Sample ID | GO | 110 | |
|----------------------------|-----------------|--------|-------------|-------------|--------|-------------|-------------|--------|-------------|-------------|--------|-------------|-------------|--------|-------------|-------------|
| | Collection Date | 5/29/ | 1996 | | 6/24/ | /1996 | | 7/29/ | /1996 | | 11/5/ | /1996 | | 2/24/ | /1997 | |
| S | ample Purpose | RE | EG | | RI | EG | |
| | Units | mį | g/L | | m | g/L | |
| ANALYTE | CAS Number | Result | Lab Flag | Data Val |
| 1,3,5-Trinitrobenzene | 99354 | 0.603 | | | 0.658 | | | 0.626 | | | 0.571 | | | 0.46 | | |
| 1,3-Dinitrobenzene | 99650 | 0.0252 | | | 0.028 | | | 0.0271 | | | 0.0248 | | | 0.0202 | | |
| 4,4AZOXY | 4,4AZOXY | 0.005 | | U |
| 2,4,6-Trinitrotoluene | 118967 | 0.729 | | | 0.853 | | | 0.787 | | | 0.782 | | | 0.624 | | |
| 2,4-Diamino-6-nitrotoluene | 6629294 | 0.151 | | | 0.0772 | | | 0.0386 | | | 0.033 | | | 0.002 | | U |
| 2,4-Dinitrotoluene | 121142 | 0.0649 | | | 0.0685 | | | 0.0655 | | | 0.065 | | | 0.0504 | | |
| 2,6-Diamino-4-nitrotoluene | 59229753 | 0.001 | | U |
| 2,6-Dinitrotoluene | 606202 | 0.0002 | | U |
| 2-Amino-4,6-dinitrotoluene | 35572782 | 0.0588 | | | 0.0623 | | | 0.07 | | | 0.0598 | | | 0.0654 | | |
| 3,5-dinitroaniline | 618871 | 0.0688 | | | 0.0718 | | | 0.086 | | | 0.068 | | | 0.0591 | | |
| 2,2AZOXY | 2,2AZOXY | 0.005 | | U | 0.005 | | U | | | | | | | | | |
| 4-Amino-2,6-dinitrotoluene | 19406510 | 0.063 | | | 0.0704 | | | 0.0837 | | | 0.0694 | | | 0.0694 | | |
| Ammonium picrate | 131748 | | | | | | | | | | | | | | | |
| TNX | 13980046 | | | | | | | | | | 0.0796 | | | 0.0002 | | U |
| DNX | DNX | | | | | | | | | | | | | | | |
| MNX | MNX | | | | | | | | | | 0.0002 | | U | 0.0002 | | U |
| HMX | 2691410 | 0.224 | | | 0.291 | | | 0.285 | | | 0.272 | | | 0.243 | | |
| m-Nitrotoluene | 99081 | | | | | | | | | | | | | | | |
| MNHMX | MNHMX | | | | | | | | | | | | | | | |
| Nitrobenzene | 98953 | 0.0002 | | U |
| o-Nitrotoluene | 88722 | | | | | | | | | | | | | | | |
| p-Nitrotoluene | 99990 | | | | | | | | | | | | | | | |
| RDX | 121824 | 4.06 | | | 4.9 | | | 4.26 | | | 3.87 | | | 4.03 | | |
| Tetryl | 479458 | 0.0005 | | U |

(Page 47 of 81)

| | Sample ID | GO | 110 | | GO | 110 | | GO | 110 | | GO | 110 | | GO | 110 | |
|----------------------------|-----------------|--------|-------------|-------------|--------|-------------|-------------|--------|-------------|-------------|---------|-------------|-------------|--------|-------------|-------------|
| | Collection Date | 6/1/ | 1997 | | 8/18/ | 1997 | | 11/17 | 7/1997 | | 2/23/ | /1998 | | 5/18/ | /1998 | |
| S | ample Purpose | RE | ΞG | | RI | ΞG | | RE | EG | | RE | ΞG | | RI | ΞG | |
| | Units | mç | g/L | | m | g/L | | mç | g/L | | mç | g/L | | m | g/L | |
| ANALYTE | CAS Number | Result | Lab Flag | Data Val | Result | Lab Flag | Data Val | Result | Lab Flag | Data Val | Result | Lab Flag | Data Val | Result | Lab Flag | Data Val |
| 1,3,5-Trinitrobenzene | 99354 | 0.518 | | | 0.566 | | | 0.507 | | | 0.491 | | | 0.466 | | |
| 1,3-Dinitrobenzene | 99650 | 0.0229 | | | 0.0226 | | | 0.0213 | | | 0.0213 | | | 0.0218 | | |
| 4,4AZOXY | 4,4AZOXY | 0.005 | | U | 0.005 | | U | 0.005 | | U | 0.005 | | U | 0.005 | | U |
| 2,4,6-Trinitrotoluene | 118967 | 0.881 | | | 0.775 | | | 0.753 | | | 0.71 | | | 0.861 | | |
| 2,4-Diamino-6-nitrotoluene | 6629294 | 0.002 | | U | 0.002 | | U | 0.002 | | U | 0.0123 | | | 0.137 | | |
| 2,4-Dinitrotoluene | 121142 | 0.0585 | | | 0.0588 | | | 0.0562 | | | 0.0546 | | | 0.0571 | | |
| 2,6-Diamino-4-nitrotoluene | 59229753 | 0.001 | | U | 0.001 | | U | 0.001 | | U | 0.001 | | U | 0.001 | | U |
| 2,6-Dinitrotoluene | 606202 | 0.0002 | | U | 0.0002 | | U | 0.0002 | | U | 0.0002 | | U | 0.0002 | | U |
| 2-Amino-4,6-dinitrotoluene | 35572782 | 0.0559 | | | 0.0572 | | | 0.0623 | | | 0.0632 | | | 0.0572 | | |
| 3,5-dinitroaniline | 618871 | 0.0606 | | | 0.0746 | | | 0.0665 | | | 0.0903 | | | 0.0713 | | |
| 2,2AZOXY | 2,2AZOXY | | | | | | | | | | | | | | | |
| 4-Amino-2,6-dinitrotoluene | 19406510 | 0.0613 | | | 0.0561 | | | 0.0629 | | | 0.057 | | | 0.065 | | |
| Ammonium picrate | 131748 | | | | | | | | | | | | | | | |
| TNX | 13980046 | 0.0002 | | U | 0.0002 | | U | 0.0002 | | U | 0.0768 | | | | | |
| DNX | DNX | 0.0005 | | U | 0.0005 | | U | 0.0005 | | U | 0.0005 | | U | | | |
| MNX | MNX | 0.0002 | | U | 0.0002 | | U | 0.0002 | | U | 0.0122 | | | | | |
| HMX | 2691410 | 0.212 | | | 0.264 | | | 0.226 | | | 0.24 | | | 0.266 | | |
| m-Nitrotoluene | 99081 | | | | | | | | | | | | | | | |
| MNHMX | MNHMX | | | | | | | | | | 0.00519 | | | | | |
| Nitrobenzene | 98953 | 0.0002 | | U | 0.0002 | | U | 0.0002 | | U | 0.0002 | | U | 0.0002 | | U |
| o-Nitrotoluene | 88722 | | | | | | | | | | | | | | | |
| p-Nitrotoluene | 99990 | | | | | | | | | | | | | | | |
| RDX | 121824 | 3.76 | | | 4.4 | | | 3.956 | | | 3.86 | | | 3.83 | | |
| Tetryl | 479458 | 0.0005 | | U | 0.0005 | | U | 0.0005 | | U | 0.0005 | | U | 0.0005 | | U |

(Page 48 of 81)

| | Sample ID | GO | 110 | | GO | 110 | | GO | 110 | | GO | 110 | | GO | 110 | |
|----------------------------|-----------------|--------|-------------|-------------|--------|-------------|-------------|---------|-------------|-------------|--------|-------------|-------------|--------|-------------|-------------|
| | Collection Date | 8/10/ | 1998 | | 2/16/ | 1999 | | 5/24/ | /1999 | | 8/16/ | /1999 | | 2/7/2 | 2000 | |
| Sa | ample Purpose | RE | G | | RI | ∃G | | RE | EG | | RE | EG | | RE | G | |
| | Units | m | g/L | | m | g/L | | mç | g/L | | mç | g/L | | mç | g/L | |
| ANALYTE | CAS Number | Result | Lab Flag | Data Val | Result | Lab Flag | Data Val | Result | Lab Flag | Data Val | Result | Lab Flag | Data Val | Result | Lab Flag | Data Val |
| 1,3,5-Trinitrobenzene | 99354 | 0.51 | | | 0.424 | | | 0.506 | | | 0.503 | | | 0.481 | | |
| 1,3-Dinitrobenzene | 99650 | 0.0222 | | | 0.0205 | | | 0.0269 | | | 0.0236 | | | 0.0227 | | |
| 4,4AZOXY | 4,4AZOXY | 0.005 | | U | 0.005 | | U | 0.005 | | U | 0.005 | | U | 0.005 | | U |
| 2,4,6-Trinitrotoluene | 118967 | 0.832 | | | 0.775 | | | 0.994 | | | 1.04 | | | 1.02 | | |
| 2,4-Diamino-6-nitrotoluene | 6629294 | 0.0141 | | | 0.0697 | | | 0.0118 | | | 0.125 | | | 0.0614 | | |
| 2,4-Dinitrotoluene | 121142 | 0.0552 | | | 0.0514 | | | 0.0561 | | | 0.0559 | | | 0.0542 | | |
| 2,6-Diamino-4-nitrotoluene | 59229753 | 0.001 | | U | 0.001 | | U | 0.0445 | | | 0.001 | | U | 0.001 | | U |
| 2,6-Dinitrotoluene | 606202 | 0.0002 | | U | 0.0002 | | U | 0.0002 | | U | 0.0002 | | U | 0.0002 | | U |
| 2-Amino-4,6-dinitrotoluene | 35572782 | 0.0528 | | | 0.0578 | | | 0.0573 | | | 0.0536 | | | 0.0564 | | |
| 3,5-dinitroaniline | 618871 | 0.0293 | | | 0.0648 | | | 0.0552 | | | 0.0614 | | | 0.136 | | |
| 2,2AZOXY | 2,2AZOXY | | | | | | | | | | | | | | | |
| 4-Amino-2,6-dinitrotoluene | 19406510 | 0.0532 | | | 0.0614 | | | 0.0599 | | | 0.0554 | | | 0.0574 | | |
| Ammonium picrate | 131748 | | | | | | | | | | | | | | | |
| TNX | 13980046 | 0.0832 | | | 0.0002 | | U | 0.0002 | | U | 0.0002 | | U | 0.0002 | | U |
| DNX | DNX | 0.0005 | | U | 0.0005 | | U | 0.0005 | | U | 0.0005 | | U | 0.0005 | | U |
| MNX | MNX | 0.0104 | | | 0.0002 | | U | 0.00636 | | | 0.0002 | | U | 0.0002 | | U |
| HMX | 2691410 | 0.259 | | | 0.262 | | | 0.296 | | | 0.292 | | | 0.302 | | |
| m-Nitrotoluene | 99081 | 0.0002 | | U | 0.0002 | | U | 0.0002 | | U | 0.0002 | | U | 0.0002 | | U |
| MNHMX | MNHMX | 0.0025 | | U | 0.0025 | | U | 0.0025 | | U | 0.0025 | | U | 0.0025 | | U |
| Nitrobenzene | 98953 | 0.0002 | | U | 0.0002 | | U | 0.0002 | | U | 0.0002 | | U | 0.0002 | | U |
| o-Nitrotoluene | 88722 | 0.0002 | | U | 0.0002 | | U | 0.0002 | | U | 0.0002 | | U | 0.0002 | | U |
| p-Nitrotoluene | 99990 | 0.0002 | | U | 0.0002 | | U | 0.0002 | | U | 0.0002 | | U | 0.0002 | | U |
| RDX | 121824 | 3.67 | | | 3.99 | | | 3.9 | | | 3.84 | | | 3.92 | | |
| Tetryl | 479458 | 0.0005 | | U | 0.0005 | | U | 0.0005 | | U | 0.0005 | | U | 0.0005 | | U |

(Page 49 of 81)

| | Sample ID | | 110 | | GO | 110 | | | 110 | | | 110 | | GO | 110 | |
|----------------------------|-----------------|--------|-------------|-------------|---------|-------------|-------------|--------|-------------|-------------|--------|-------------|-------------|--------|-------------|-------------|
| | Collection Date | | 2000 | | 8/3/2 | 2000 | | 12/7/ | /2000 | | 3/5/2 | 2001 | | 5/25/ | /2001 | |
| S | ample Purpose | RE | EG | | RI | EG | | RI | EG | | RE | EG | | RI | EG | |
| | Units | mį | g/L | | m | g/L | | m | g/L | | mį | g/L | | m | g/L | |
| ANALYTE | CAS Number | Result | Lab Flag | Data Val | Result | Lab Flag | Data Val | Result | Lab Flag | Data Val | Result | Lab Flag | Data Val | Result | Lab Flag | Data Val |
| 1,3,5-Trinitrobenzene | 99354 | 0.454 | | | 0.471 | | | 0.442 | | | 0.439 | | | 0.523 | | |
| 1,3-Dinitrobenzene | 99650 | 0.0222 | | | 0.0258 | | | 0.0242 | | | 0.0239 | | | 0.0245 | | |
| 4,4AZOXY | 4,4AZOXY | 0.005 | | U | 0.005 | | U | 0.005 | | U | 0.005 | | U | 0.005 | | U |
| 2,4,6-Trinitrotoluene | 118967 | 1.11 | | | 0.888 | | | 0.821 | | | 0.883 | | | 0.876 | | |
| 2,4-Diamino-6-nitrotoluene | 6629294 | 0.0224 | | | 0.205 | | | 0.0192 | | | 0.0736 | | | 0.0151 | | |
| 2,4-Dinitrotoluene | 121142 | 0.0514 | | | 0.0459 | | | 0.0104 | | | 0.048 | | | 0.0525 | | |
| 2,6-Diamino-4-nitrotoluene | 59229753 | 0.0432 | | | 0.037 | | | 0.0421 | | | 0.001 | | U | 0.001 | | U |
| 2,6-Dinitrotoluene | 606202 | 0.0002 | | U | 0.0002 | | U | 0.0002 | | U | 0.0002 | | U | 0.0002 | | U |
| 2-Amino-4,6-dinitrotoluene | 35572782 | 0.0513 | | | 0.0544 | | | 0.05 | | | 0.0516 | | | 0.0472 | | |
| 3,5-dinitroaniline | 618871 | 0.0545 | | | 0.0539 | | | 0.0571 | | | 0.055 | | | 0.0469 | | |
| 2,2AZOXY | 2,2AZOXY | | | | 0.005 | | U | 0.005 | | U | | | | | | |
| 4-Amino-2,6-dinitrotoluene | 19406510 | 0.056 | | | 0.083 | | | 0.0407 | | | 0.0777 | | | 0.0533 | | |
| Ammonium picrate | 131748 | | | | | | | | | | | | | | | |
| TNX | 13980046 | 0.0002 | | U | 0.0002 | | U | 0.0002 | | U | 0.0002 | | U | 0.0002 | | U |
| DNX | DNX | 0.0005 | | U | 0.0005 | | U | 0.0005 | | U | 0.0005 | | U | 0.0005 | | U |
| MNX | MNX | 0.0002 | | U | 0.00603 | | | 0.0002 | | U | 0.0002 | | U | 0.0002 | | U |
| HMX | 2691410 | 0.266 | | | 0.225 | | | 0.246 | | | 0.26 | | | 0.331 | | |
| m-Nitrotoluene | 99081 | 0.0002 | | U | 0.0002 | | U | 0.0002 | | U | 0.0002 | | U | 0.0002 | | U |
| MNHMX | MNHMX | 0.0025 | | U | | | | | | | | | | | | |
| Nitrobenzene | 98953 | 0.0002 | | U | 0.0002 | | U | 0.0002 | | U | 0.0002 | | U | 0.0002 | | U |
| o-Nitrotoluene | 88722 | 0.0002 | | U | 0.0002 | | U | 0.0002 | | U | 0.0002 | | U | 0.0002 | | U |
| p-Nitrotoluene | 99990 | 0.0002 | | U | 0.0002 | | U | 0.0002 | | U | 0.0002 | | U | 0.0002 | | U |
| RDX | 121824 | 4.2 | | | 3.4 | | | 2.65 | | | 3.16 | | | 4.09 | | |
| Tetryl | 479458 | 0.0005 | | U | 0.0005 | | U | 0.0005 | | U | 0.0005 | | U | 0.0005 | | U |

(Page 50 of 81)

| | Sample ID | GO | 110 | |
|----------------------------|-----------------|--------|-------------|-------------|--------|-------------|-------------|--------|-------------|-------------|--------|-------------|-------------|
| | Collection Date | 9/7/2 | 2001 | | 3/14/ | 2002 | | 6/11/ | 2002 | | 12/3/ | 2004 | |
| S | ample Purpose | RE | EG | | RI | EG | | RE | EG | | RI | EG | |
| | Units | mç | g/L | | m | g/L | | mç | g/L | | m | g/L | |
| ANALYTE | CAS Number | Result | Lab Flag | Data Val |
| 1,3,5-Trinitrobenzene | 99354 | 0.447 | | | 0.496 | | | 0.526 | | | 0.56 | | |
| 1,3-Dinitrobenzene | 99650 | 0.022 | | | 0.022 | | | 0.0272 | | | 0.3 | | U |
| 4,4AZOXY | 4,4AZOXY | 0.005 | | U | 0.005 | | U | 0.005 | | U | | | |
| 2,4,6-Trinitrotoluene | 118967 | 0.669 | | | 0.772 | | | 0.772 | | | 1 | | |
| 2,4-Diamino-6-nitrotoluene | 6629294 | 0.002 | | U | 0.002 | | U | 0.002 | | U | | | |
| 2,4-Dinitrotoluene | 121142 | 0.0002 | | U | 0.0002 | | U | 0.0715 | | | 0.3 | | U |
| 2,6-Diamino-4-nitrotoluene | 59229753 | 0.001 | | U | 0.001 | | U | 0.001 | | U | | | |
| 2,6-Dinitrotoluene | 606202 | 0.0002 | | U | 0.0002 | | U | 0.0002 | | U | 0.5 | | U |
| 2-Amino-4,6-dinitrotoluene | 35572782 | 0.0603 | | | 0.034 | | | 0.0547 | | | 0.3 | | U |
| 3,5-dinitroaniline | 618871 | 0.0558 | | | 0.005 | | U | 0.0514 | | | | | |
| 2,2AZOXY | 2,2AZOXY | | | | | | | 0.005 | | U | | | |
| 4-Amino-2,6-dinitrotoluene | 19406510 | 0.0591 | | | 0.075 | | | 0.0656 | | | 0.5 | | U |
| Ammonium picrate | 131748 | | | | | | | | | | | | |
| TNX | 13980046 | 0.0002 | | U | 0.0002 | | U | 0.0002 | | U | | | |
| DNX | DNX | 0.0005 | | U | 0.0005 | | U | 0.0005 | | U | | | |
| MNX | MNX | 0.0002 | | U | 0.0002 | | U | 0.0002 | | U | | | |
| HMX | 2691410 | 0.282 | | | 0.329 | | | 0.319 | | | 0.61 | | J |
| m-Nitrotoluene | 99081 | 0.0002 | | U | 0.0002 | | U | 0.0002 | | U | 0.5 | | U |
| MNHMX | MNHMX | | | | | | | | | | | | |
| Nitrobenzene | 98953 | 0.0002 | | U | 0.0002 | | U | 0.0002 | | U | 0.3 | | U |
| o-Nitrotoluene | 88722 | 0.0002 | | U | 0.0002 | | U | 0.0002 | | U | 0.5 | | U |
| p-Nitrotoluene | 99990 | 0.0002 | | U | 0.0002 | | U | 0.0002 | | U | 0.5 | | U |
| RDX | 121824 | 3.45 | | | 3.94 | | | 3.96 | | | 4.9 | | |
| Tetryl | 479458 | 0.0005 | | U | 0.0005 | | U | 0.0005 | | U | 0.5 | | U |

(Page 51 of 81)

| | Sample ID | GO |)111 | | GO | 111 | | GO |)111 | | GO |)111 | | GO | 111 | |
|----------------------------|-----------------|----------|-------------|-------------|---------|-------------|-------------|---------|-------------|-------------|---------|-------------|-------------|---------|-------------|-------------|
| | Collection Date | 9/28/ | /1990 | | 2/28/ | 1996 | | 3/26/ | /1996 | | 4/30/ | /1996 | | 5/29/ | 1996 | |
| S | ample Purpose | RI | EG | | RE | EG | | RI | EG | | RI | EG | | RI | EG | |
| | Units | m | g/L | | mç | g/L | | m | g/L | | m | g/L | | m | g/L | |
| ANALYTE | CAS Number | Result | Lab Flag | Data Val | Result | Lab Flag | Data Val | Result | Lab Flag | Data Val | Result | Lab Flag | Data Val | Result | Lab Flag | Data Val |
| 1,3,5-Trinitrobenzene | 99354 | 0.000626 | | U | 0.0002 | | U |
| 1,3-Dinitrobenzene | 99650 | 0.000519 | | U | 0.0002 | | U |
| 4,4AZOXY | 4,4AZOXY | | | | 0.005 | | U |
| 2,4,6-Trinitrotoluene | 118967 | 0.000588 | | U | 0.00046 | | | 0.00024 | | | 0.0002 | | U | 0.0002 | | U |
| 2,4-Diamino-6-nitrotoluene | 6629294 | | | | 0.002 | | U |
| 2,4-Dinitrotoluene | 121142 | 0.000612 | | U | 0.0002 | | U |
| 2,6-Diamino-4-nitrotoluene | 59229753 | | | | 0.001 | | U |
| 2,6-Dinitrotoluene | 606202 | 0.00115 | | U | 0.0002 | | U |
| 2-Amino-4,6-dinitrotoluene | 35572782 | | | | 0.00018 | | J | 0.0002 | | U | 0.0002 | | U | 0.00014 | | J |
| 2-Nitrotoluene | 88722 | | | | | | | | | | | | | | | |
| 3,5-dinitroaniline | 618871 | | | | 0.0002 | | U |
| 3-Nitrotoluene | 99081 | | | | | | | | | | | | | | | |
| 2,2AZOXY | 2,2AZOXY | | | | | | | | | | 0.005 | | U | 0.005 | | U |
| 4-Amino-2,6-dinitrotoluene | 19406510 | | | | 0.0002 | | U |
| 4-Amino-2,6-dinitrotoluene | 9146510 | | | | | | | | | | | | | | | |
| 4-Nitrotoluene | 99990 | | | | | | | | | | | | | | | |
| Ammonium picrate | 131748 | | | | 0.005 | | U | | | | | | | | | |
| TNX | 13980046 | | | | | | | | | | | | | | | |
| DNX | DNX | | | | | | | | | | | | | | | |
| MNX | MNX | | | | | | | | | | | | | | | |
| HMX | 2691410 | 0.00165 | | U | 0.00031 | | | 0.00039 | | | 0.00044 | | | 0.00042 | | |
| m-Nitrotoluene | 99081 | | | | | | | | | | | | | | | |
| MNHMX | MNHMX | | | | | | | | | | | | | | | |
| Nitrobenzene | 98953 | 0.00107 | | U | 0.0002 | | U |
| o-Nitrotoluene | 88722 | | | | | | | | | | | | | | | |
| p-Nitrotoluene | 99990 | | | | | | | | | | | | | | | |
| RDX | 121824 | 0.00211 | | U | 0.00359 | | | 0.00387 | | | 0.0033 | | | 0.00434 | | |
| Tetryl | 479458 | 0.000556 | | U | 0.0005 | | U |

(Page 52 of 81)

| | Sample ID | GO | 111 | | GO | 111 | | GC |)111 | | GO |)111 | | GO | 111 | |
|----------------------------|-----------------|---------|-------------|-------------|---------|-------------|-------------|---------|-------------|-------------|---------|-------------|-------------|---------|-------------|-------------|
| | Collection Date | 6/24/ | /1996 | | 7/29/ | 1996 | | 11/5 | /1996 | | 2/24/ | /1997 | | 6/1/ | 1997 | |
| S | ample Purpose | RI | EG | | RE | EG | | RI | EG | | RI | EG | | RI | EG | |
| | Units | m | g/L | | mç | g/L | | m | g/L | | m | g/L | | m | g/L | |
| ANALYTE | CAS Number | Result | Lab Flag | Data Val |
| 1,3,5-Trinitrobenzene | 99354 | 0.0002 | | U |
| 1,3-Dinitrobenzene | 99650 | 0.0002 | | U |
| 4,4AZOXY | 4,4AZOXY | 0.005 | | U |
| 2,4,6-Trinitrotoluene | 118967 | 0.0002 | | U |
| 2,4-Diamino-6-nitrotoluene | 6629294 | 0.002 | | U |
| 2,4-Dinitrotoluene | 121142 | 0.0002 | | U |
| 2,6-Diamino-4-nitrotoluene | 59229753 | 0.001 | | U |
| 2,6-Dinitrotoluene | 606202 | 0.0002 | | U |
| 2-Amino-4,6-dinitrotoluene | 35572782 | 0.0002 | | U |
| 2-Nitrotoluene | 88722 | | | | | | | | | | | | | | | |
| 3,5-dinitroaniline | 618871 | 0.0002 | | U |
| 3-Nitrotoluene | 99081 | | | | | | | | | | | | | | | |
| 2,2AZOXY | 2,2AZOXY | 0.005 | | U | | | | | | | | | | | | |
| 4-Amino-2,6-dinitrotoluene | 19406510 | 0.0002 | | U |
| 4-Amino-2,6-dinitrotoluene | 9146510 | | | | | | | | | | | | | | | |
| 4-Nitrotoluene | 99990 | | | | | | | | | | | | | | | |
| Ammonium picrate | 131748 | | | | | | | | | | | | | | | |
| TNX | 13980046 | | | | | | | 0.0002 | | U | 0.0002 | | U | 0.0002 | | U |
| DNX | DNX | | | | | | | | | | | | | 0.0005 | | U |
| MNX | MNX | | | | | | | 0.0002 | | U | 0.0002 | | U | 0.0002 | | U |
| HMX | 2691410 | 0.0004 | | | 0.0005 | | | 0.00038 | | | 0.0002 | | U | 0.00029 | | |
| m-Nitrotoluene | 99081 | | | | | | | | | | | | | | | |
| MNHMX | MNHMX | | | | | | | | | | | | | | | |
| Nitrobenzene | 98953 | 0.0002 | | U |
| o-Nitrotoluene | 88722 | | | | | | | | | | | | | | | |
| p-Nitrotoluene | 99990 | | | | | | | | | | | | | | | |
| RDX | 121824 | 0.00397 | | | 0.00409 | | | 0.00359 | | | 0.00073 | | | 0.00193 | | |
| Tetryl | 479458 | 0.0005 | | U |

(Page 53 of 81)

| | Sample ID | GO | 111 | | GO | 111 | | GO | 111 | | GO | 111 | | GO | 111 | |
|----------------------------|-----------------|---------|-------------|-------------|---------|-------------|-------------|--------|-------------|-------------|---------|-------------|-------------|---------|-------------|-------------|
| | Collection Date | 8/18/ | /1997 | | 11/17 | 7/1997 | | 2/23/ | /1998 | | 5/18/ | 1998 | | 8/10/ | 1998 | |
| S | ample Purpose | RI | ΞG | | RE | EG | | RI | EG | | RE | EG | | RE | EG | |
| | Units | m | g/L | | mç | g/L | | m | g/L | | m | g/L | | mç | g/L | |
| ANALYTE | CAS Number | Result | Lab Flag | Data Val | Result | Lab Flag | Data Val | Result | Lab Flag | Data Val | Result | Lab Flag | Data Val | Result | Lab Flag | Data Val |
| 1,3,5-Trinitrobenzene | 99354 | 0.0002 | | U | 0.0002 | | U | 0.0002 | | U | 0.0002 | | U | 0.0002 | | U |
| 1,3-Dinitrobenzene | 99650 | 0.0002 | | U | 0.0002 | | U | 0.0002 | | U | 0.0002 | | U | 0.0002 | | U |
| 4,4AZOXY | 4,4AZOXY | 0.005 | | U | 0.005 | | U | 0.005 | | U | 0.005 | | U | 0.005 | | U |
| 2,4,6-Trinitrotoluene | 118967 | 0.0002 | | U | 0.0002 | | U | 0.0002 | | U | 0.0002 | | U | 0.0002 | | U |
| 2,4-Diamino-6-nitrotoluene | 6629294 | 0.002 | | U | 0.002 | | U | 0.002 | | U | 0.002 | | U | 0.002 | | U |
| 2,4-Dinitrotoluene | 121142 | 0.0002 | | U | 0.0002 | | U | 0.0002 | | U | 0.0002 | | U | 0.0002 | | U |
| 2,6-Diamino-4-nitrotoluene | 59229753 | 0.001 | | U | 0.001 | | U | 0.001 | | U | 0.001 | | U | 0.001 | | U |
| 2,6-Dinitrotoluene | 606202 | 0.0002 | | U | 0.0002 | | U | 0.0002 | | U | 0.0002 | | U | 0.0002 | | U |
| 2-Amino-4,6-dinitrotoluene | 35572782 | 0.0002 | | U | 0.0002 | | U | 0.0002 | | U | 0.0002 | | U | 0.0002 | | U |
| 2-Nitrotoluene | 88722 | | | | | | | | | | | | | | | |
| 3,5-dinitroaniline | 618871 | 0.0002 | | U | 0.0002 | | U | 0.0002 | | U | 0.0002 | | U | 0.0002 | | U |
| 3-Nitrotoluene | 99081 | | | | | | | | | | | | | | | |
| 2,2AZOXY | 2,2AZOXY | | | | | | | | | | | | | | | |
| 4-Amino-2,6-dinitrotoluene | 19406510 | 0.0002 | | U | 0.0002 | | U | 0.0002 | | U | 0.0002 | | U | 0.0002 | | U |
| 4-Amino-2,6-dinitrotoluene | 9146510 | | | | | | | | | | | | | | | |
| 4-Nitrotoluene | 99990 | | | | | | | | | | | | | | | |
| Ammonium picrate | 131748 | | | | | | | | | | | | | | | |
| TNX | 13980046 | 0.0002 | | U | 0.0002 | | U | 0.0002 | | U | | | | 0.0002 | | U |
| DNX | DNX | 0.0005 | | U | 0.0005 | | U | 0.0005 | | U | | | | 0.0005 | | U |
| MNX | MNX | 0.0002 | | U | 0.0002 | | U | 0.0002 | | U | | | | 0.0002 | | U |
| HMX | 2691410 | 0.00024 | | | 0.00028 | | | 0.0002 | | U | 0.00037 | | | 0.00032 | | |
| m-Nitrotoluene | 99081 | | | | | | | | | | | | | 0.0002 | | U |
| MNHMX | MNHMX | | | | | | | 0.0025 | | U | | | | 0.0025 | | U |
| Nitrobenzene | 98953 | 0.0002 | | U | 0.0002 | | U | 0.0002 | | U | 0.0002 | | U | 0.0002 | | U |
| o-Nitrotoluene | 88722 | | | | | | | | | | | | | 0.0002 | | U |
| p-Nitrotoluene | 99990 | | | | | | | | | | | | | 0.0002 | | U |
| RDX | 121824 | 0.00354 | | | 0.00319 | | | 0.0002 | | U | 0.00365 | | | 0.00336 | | |
| Tetryl | 479458 | 0.0005 | | U | 0.0005 | | U | 0.0005 | | U | 0.0005 | | U | 0.0005 | | U |

(Page 54 of 81)

| | Sample ID | GO | 111 | | GO | 111 | | GO | 111 | | GO | 111 | | GO | 111 | |
|----------------------------|-----------------|---------|-------------|-------------|---------|-------------|-------------|---------|-------------|-------------|---------|-------|------------|---------|-------------|-------------|
| | Collection Date | 11/10 | /1998 | | 2/16/ | /1999 | | 5/24/ | /1999 | | 8/16/ | /1999 | | 2/7/2 | 2000 | |
| S | ample Purpose | RI | ΞG | | RI | EG . | | RI | EG | | RI | EG | | RE | G | |
| | Units | m | g/L | | m | g/L | | m | g/L | | m | g/L | | m(| g/L | |
| ANALYTE | CAS Number | Result | Lab Flag | Data Val | Result | Lab Flag | Data Val | Result | Lab Flag | Data Val | Result | | ata /al | Result | Lab Flag | Data Val |
| 1,3,5-Trinitrobenzene | 99354 | 0.00065 | | U | 0.0002 | | U | 0.0002 | | U | 0.0002 | U | | 0.0002 | | U |
| 1,3-Dinitrobenzene | 99650 | 0.00065 | | U | 0.0002 | | U | 0.0002 | | U | 0.0002 | U | | 0.0002 | | U |
| 4,4AZOXY | 4,4AZOXY | | | | 0.005 | | U | 0.005 | | U | 0.005 | U | | 0.005 | | U |
| 2,4,6-Trinitrotoluene | 118967 | 0.00026 | | U | 0.0002 | | U | 0.0002 | | U | 0.0002 | U | | 0.0002 | | U |
| 2,4-Diamino-6-nitrotoluene | 6629294 | | | | 0.002 | | U | 0.002 | | U | 0.002 | U | | 0.002 | | U |
| 2,4-Dinitrotoluene | 121142 | 0.00065 | | U | 0.0002 | | U | 0.0002 | | U | 0.0002 | U | | 0.0002 | | U |
| 2,6-Diamino-4-nitrotoluene | 59229753 | | | | 0.001 | | U | 0.001 | | U | 0.001 | U | | 0.001 | | U |
| 2,6-Dinitrotoluene | 606202 | 0.01 | | U | 0.0002 | | U | 0.0002 | | U | 0.0002 | U | | 0.0002 | | U |
| 2-Amino-4,6-dinitrotoluene | 35572782 | 0.00026 | | U | 0.0002 | | U | 0.0002 | | U | 0.0002 | U | | 0.0002 | | U |
| 2-Nitrotoluene | 88722 | 0.00052 | | U | | | | | | | | | | | | |
| 3,5-dinitroaniline | 618871 | | | | 0.0002 | | U | 0.0002 | | U | | | | 0.00149 | | |
| 3-Nitrotoluene | 99081 | 0.00052 | | U | | | | | | | | | | | | |
| 2,2AZOXY | 2,2AZOXY | | | | | | | | | | | | | | | |
| 4-Amino-2,6-dinitrotoluene | 19406510 | | | | 0.0002 | | U | 0.0002 | | U | 0.0002 | U | | 0.0002 | | U |
| 4-Amino-2,6-dinitrotoluene | 9146510 | 0.00026 | | U | | | | | | | | | | | | |
| 4-Nitrotoluene | 99990 | 0.00052 | | U | | | | | | | | | | | | |
| Ammonium picrate | 131748 | | | | | | | | | | | | | | | |
| TNX | 13980046 | | | | 0.0002 | | U | 0.0002 | | U | 0.0002 | U | | 0.0002 | | U |
| DNX | DNX | | | | 0.0005 | | U | 0.0005 | | U | 0.0005 | U | | 0.0005 | | U |
| MNX | MNX | | | | 0.0002 | | U | 0.0002 | | U | 0.0002 | U | | 0.0002 | | U |
| HMX | 2691410 | 0.00107 | | | 0.0002 | | U | 0.00046 | | | 0.00034 | | | 0.0002 | | U |
| m-Nitrotoluene | 99081 | | | | 0.0002 | | U | 0.0002 | | U | 0.0002 | U | | 0.0002 | | U |
| MNHMX | MNHMX | | | | 0.0025 | | U | 0.0025 | | U | 0.0025 | U | | 0.0025 | | U |
| Nitrobenzene | 98953 | 0.01 | | U | 0.0002 | | U | 0.0002 | | U | 0.0002 | U | | 0.0002 | | U |
| o-Nitrotoluene | 88722 | | | | 0.0002 | | U | 0.0002 | | U | 0.0002 | U | | 0.0002 | | U |
| p-Nitrotoluene | 99990 | | | | 0.0002 | | U | 0.0002 | | U | 0.0002 | U | | 0.0002 | | U |
| RDX | 121824 | 0.00643 | | | 0.00069 | | | 0.00546 | | | 0.00259 | | | 0.00321 | | |
| Tetryl | 479458 | 0.00026 | | U | 0.0005 | | U | 0.0005 | | U | 0.0005 | U | | 0.0005 | | U |

(Page 55 of 81)

| | Sample ID | GO | 111 | | GO | 111 | | GO |)111 | | GO |)111 | | GO | 111 | |
|----------------------------|-----------------|---------|-------------|-------------|---------|-------------|-------------|--------|-------------|-------------|--------|-------------|-------------|---------|-------------|-------------|
| | Collection Date | 5/15/ | /2000 | | 8/3/2 | 2000 | | 12/7/ | /2000 | | 3/5/2 | 2001 | | 5/25/ | 2001 | |
| S | ample Purpose | RI | ΞG | | RE | EG | | RI | EG | | RI | EG | | RI | EG | |
| | Units | m | g/L | | mç | g/L | | m | g/L | | m | g/L | | m | g/L | |
| ANALYTE | CAS Number | Result | Lab Flag | Data Val | Result | Lab Flag | Data Val | Result | Lab Flag | Data Val | Result | Lab Flag | Data Val | Result | Lab Flag | Data Val |
| 1,3,5-Trinitrobenzene | 99354 | 0.0002 | | U | 0.0002 | | U | 0.0002 | | U | 0.0002 | | U | 0.0002 | | U |
| 1,3-Dinitrobenzene | 99650 | 0.0002 | | U | 0.0002 | | U | 0.0002 | | U | 0.0002 | | U | 0.0002 | | U |
| 4,4AZOXY | 4,4AZOXY | 0.005 | | U | 0.005 | | U | 0.005 | | U | 0.005 | | U | 0.005 | | U |
| 2,4,6-Trinitrotoluene | 118967 | 0.0002 | | U | 0.0002 | | U | 0.0002 | | U | 0.0002 | | U | 0.0002 | | U |
| 2,4-Diamino-6-nitrotoluene | 6629294 | 0.002 | | U | 0.002 | | U | 0.002 | | U | 0.002 | | U | 0.002 | | U |
| 2,4-Dinitrotoluene | 121142 | 0.0002 | | U | 0.0002 | | U | 0.0002 | | U | 0.0002 | | U | 0.0002 | | U |
| 2,6-Diamino-4-nitrotoluene | 59229753 | 0.001 | | U | 0.001 | | U | 0.001 | | U | 0.001 | | U | 0.001 | | U |
| 2,6-Dinitrotoluene | 606202 | 0.0002 | | U | 0.0002 | | U | 0.0002 | | U | 0.0002 | | U | 0.0002 | | U |
| 2-Amino-4,6-dinitrotoluene | 35572782 | 0.0002 | | U | 0.0002 | | U | 0.0002 | | U | 0.0002 | | U | 0.0002 | | U |
| 2-Nitrotoluene | 88722 | | | | | | | | | | | | | | | |
| 3,5-dinitroaniline | 618871 | 0.00024 | | | 0.0002 | | U | 0.0002 | | U | 0.0002 | | U | 0.0002 | | U |
| 3-Nitrotoluene | 99081 | | | | | | | | | | | | | | | |
| 2,2AZOXY | 2,2AZOXY | | | | 0.005 | | U | 0.005 | | U | | | | | | |
| 4-Amino-2,6-dinitrotoluene | 19406510 | 0.0002 | | U | 0.0002 | | U | 0.0002 | | U | 0.0002 | | U | 0.0002 | | U |
| 4-Amino-2,6-dinitrotoluene | 9146510 | | | | | | | | | | | | | | | |
| 4-Nitrotoluene | 99990 | | | | | | | | | | | | | | | |
| Ammonium picrate | 131748 | | | | | | | | | | | | | | | |
| TNX | 13980046 | 0.0002 | | U | 0.0002 | | U | 0.0002 | | U | 0.0002 | | U | 0.0002 | | U |
| DNX | DNX | 0.0005 | | U | 0.0005 | | U | 0.0005 | | U | 0.0005 | | U | 0.0005 | | U |
| MNX | MNX | 0.0002 | | U | 0.0002 | | U | 0.0002 | | U | 0.0002 | | U | 0.0002 | | U |
| HMX | 2691410 | 0.0002 | | U | 0.0002 | | U | 0.0002 | | U | 0.0002 | | U | 0.00026 | | |
| m-Nitrotoluene | 99081 | 0.0002 | | U | 0.0002 | | U | 0.0002 | | U | 0.0002 | | U | 0.0002 | | U |
| MNHMX | MNHMX | 0.0025 | | U | | | | | | | | | | | | |
| Nitrobenzene | 98953 | 0.0002 | | U | 0.0002 | | U | 0.0002 | | U | 0.0002 | | U | 0.0002 | | U |
| o-Nitrotoluene | 88722 | 0.0002 | | U | 0.0002 | | U | 0.0002 | | U | 0.0002 | | U | 0.0002 | | U |
| p-Nitrotoluene | 99990 | 0.0002 | | U | 0.0002 | | U | 0.0002 | | U | 0.0002 | | U | 0.0002 | | U |
| RDX | 121824 | 0.0016 | | | 0.00221 | | | 0.0002 | | U | 0.0002 | | U | 0.00249 | | |
| Tetryl | 479458 | 0.0005 | | U | 0.0005 | | U | 0.0005 | | U | 0.0005 | | U | 0.0005 | | U |

(Page 56 of 81)

| | Sample ID | GO | 111 | |
|----------------------------|-----------------|---------|-------------|-------------|---------|-------------|-------------|---------|-------------|-------------|---------|-------------|-------------|
| | Collection Date | 9/7/2 | 2001 | | 3/14/ | 2002 | | 6/11/ | /2002 | | 12/1/ | /2004 | |
| | Sample Purpose | RE | EG . | | RE | G | | RE | EG | | RI | EG | |
| | Units | m | g/L | | mç | g/L | | m | g/L | | m | g/L | |
| ANALYTE | CAS Number | Result | Lab Flag | Data Val |
| 1,3,5-Trinitrobenzene | 99354 | 0.0002 | | U | 0.0002 | | U | 0.0002 | | U | 0.00022 | | JP |
| 1,3-Dinitrobenzene | 99650 | 0.0002 | | U | 0.0002 | | U | 0.0002 | | U | 0.0003 | | U |
| 4,4AZOXY | 4,4AZOXY | 0.005 | | U | 0.005 | | U | 0.005 | | U | | | |
| 2,4,6-Trinitrotoluene | 118967 | 0.0002 | | U | 0.0002 | | U | 0.0002 | | U | 0.00042 | | |
| 2,4-Diamino-6-nitrotoluene | 6629294 | 0.002 | | U | 0.002 | | U | 0.002 | | U | | | |
| 2,4-Dinitrotoluene | 121142 | 0.0002 | | U | 0.0002 | | U | 0.0002 | | U | 0.0003 | | U |
| 2,6-Diamino-4-nitrotoluene | 59229753 | 0.001 | | U | 0.001 | | U | 0.001 | | U | | | |
| 2,6-Dinitrotoluene | 606202 | 0.0002 | | U | 0.0002 | | U | 0.0002 | | U | 0.0005 | | U |
| 2-Amino-4,6-dinitrotoluene | 35572782 | 0.0002 | | U | 0.0002 | | U | 0.0002 | | U | 0.0003 | | U |
| 2-Nitrotoluene | 88722 | | | | | | | | | | | | |
| 3,5-dinitroaniline | 618871 | 0.00031 | | | | | | 0.005 | | U | | | |
| 3-Nitrotoluene | 99081 | | | | | | | | | | | | |
| 2,2AZOXY | 2,2AZOXY | | | | | | | 0.005 | | | | | |
| 4-Amino-2,6-dinitrotoluene | 19406510 | 0.0002 | | U | 0.0002 | | U | 0.0002 | | U | 0.0005 | | U |
| 4-Amino-2,6-dinitrotoluene | 9146510 | | | | | | | | | | | | |
| 4-Nitrotoluene | 99990 | | | | | | | | | | | | |
| Ammonium picrate | 131748 | | | | | | | | | | | | |
| TNX | 13980046 | 0.0002 | | U | 0.0002 | | U | 0.0002 | | U | | | |
| DNX | DNX | 0.0005 | | U | 0.0005 | | U | 0.0005 | | U | | | |
| MNX | MNX | 0.0002 | | U | 0.0002 | | U | 0.0002 | | U | | | |
| HMX | 2691410 | 0.00029 | | | 0.00041 | | | 0.00041 | | | 0.001 | | U |
| m-Nitrotoluene | 99081 | 0.0002 | | U | 0.0002 | | U | 0.0002 | | U | 0.0005 | | U |
| MNHMX | MNHMX | | | | | | | | | | | | |
| Nitrobenzene | 98953 | 0.0002 | | U | 0.0002 | | U | 0.0002 | | U | 0.0003 | | U |
| o-Nitrotoluene | 88722 | 0.0002 | | U | 0.0002 | | U | 0.0002 | | U | 0.0005 | | U |
| p-Nitrotoluene | 99990 | 0.0002 | | U | 0.0002 | | U | 0.0002 | | U | 0.0005 | | U |
| RDX | 121824 | 0.00023 | | | 0.00268 | | | 0.003 | | | 0.00078 | | J |
| Tetryl | 479458 | 0.0005 | | U |

(Page 57 of 81)

| | Sample ID | GO | 112 | | GO | 112 | | GC |)112 | | GO | 112 | | GO | 112 | |
|----------------------------|-----------------|----------|-------------|-------------|---------|-------------|-------------|---------|-------------|-------------|---------|-------------|-------------|---------|-------------|-------------|
| | Collection Date | 9/28/ | /1990 | | 2/28/ | /1996 | | 3/26 | /1996 | | 4/30/ | /1996 | | 5/29/ | 1996 | |
| 5 | Sample Purpose | RI | EG | | RI | EG | | RI | EG | | RI | EG | | RI | ∃G | |
| | Units | m | g/L | | m | g/L | | m | g/L | | m | g/L | | m | g/L | |
| ANALYTE | CAS Number | Result | Lab Flag | Data Val | Result | Lab Flag | Data Val | Result | Lab Flag | Data Val | Result | Lab Flag | Data Val | Result | Lab Flag | Data Val |
| 1,3,5-Trinitrobenzene | 99354 | 0.000626 | | U | 0.0156 | | | 0.0116 | | | 0.00698 | | | 0.0135 | | |
| 1,3-Dinitrobenzene | 99650 | 0.000519 | | U | 0.0102 | | | 0.00437 | | | 0.00554 | | | 0.00633 | | |
| 4,4AZOXY | 4,4AZOXY | | | | 0.005 | | U |
| 2,4,6-Trinitrotoluene | 118967 | 0.000588 | | U | 0.152 | | | 0.0602 | | | 0.092 | | | 0.11 | | |
| 2,4-Diamino-6-nitrotoluene | 6629294 | | | | 0.00348 | | | 0.00143 | | | 0.00412 | | | 0.0062 | | |
| 2,4-Dinitrotoluene | 121142 | 0.000612 | | U | 0.0105 | | | 0.00414 | | | 0.00582 | | | 0.0008 | | |
| 2,6-Diamino-4-nitrotoluene | 59229753 | | | | 0.001 | | U |
| 2,6-Dinitrotoluene | 606202 | 0.00888 | | | 0.0002 | | U |
| 2-Amino-4,6-dinitrotoluene | 35572782 | | | | 0.00144 | | | 0.0014 | | | 0.00128 | | | 0.00132 | | |
| 2-Nitrotoluene | 88722 | | | | | | | | | | | | | | | |
| 3,5-dinitroaniline | 618871 | | | | 0.00935 | | | 0.0002 | | U | 0.0002 | | U | 0.0002 | | U |
| 3-Nitrotoluene | 99081 | | | | | | | | | | | | | | | |
| 2,2AZOXY | 2,2AZOXY | | | | | | | | | | 0.005 | | U | 0.005 | | U |
| 4-Amino-2,6-dinitrotoluene | 19406510 | | | | 0.00108 | | | 0.00091 | | | 0.00099 | | | 0.00113 | | |
| 4-Amino-2.6-dinitrotoluene | 9146510 | | | | | | | | | | | | | | | |
| 4-Nitrotoluene | 99990 | | | | | | | | | | | | | | | |
| Ammonium picrate | 131748 | | | | 0.0626 | | | | | | | | | | | |
| TNX | 13980046 | | | | | | | | | | | | | | | |
| DNX | DNX | | | | | | | | | | | | | | | |
| MNX | MNX | | | | | | | | | | | | | | | |
| HMX | 2691410 | 0.00198 | | | 0.0192 | | | 0.00857 | | | 0.00757 | | | 0.00798 | | |
| m-Nitrotoluene | 99081 | | | | | | | | | | | | | | | |
| MNHMX | MNHMX | | | | | | | | | | | | | | | |
| Nitrobenzene | 98953 | 0.00107 | | U | 0.0002 | | U |
| o-Nitrotoluene | 88722 | | | | | | | | | | | | | | | |
| Picric acid | 88891 | | | | | | | | | | | | | | | |
| p-Nitrotoluene | 99990 | | | | | | | | | | | | | | | |
| RDX | 121824 | 0.068 | | | 0.64 | | | 0.319 | | | 0.395 | | | 0.326 | | |
| Tetryl | 479458 | 0.000556 | | U | 0.0005 | | U |

(Page 58 of 81)

| | Sample ID | GO | 112 | | GO | 112 | | GC |)112 | | GO | 112 | | GO | 112 | |
|----------------------------|-----------------|---------|-------------|-------------|---------|-------------|-------------|---------|-------------|-------------|---------|-------------|-------------|---------|-------------|-------------|
| | Collection Date | 6/24 | /1996 | | 7/29/ | /1996 | | 11/5 | /1996 | | 2/24/ | /1997 | | 6/1/ | 1997 | |
| S | ample Purpose | RI | EG | | RI | EG | | RI | EG | | RE | ΞG | | RI | EG | |
| | Units | m | g/L | | m | g/L | | m | g/L | | mç | g/L | | m | g/L | |
| ANALYTE | CAS Number | Result | Lab Flag | Data Val |
| 1,3,5-Trinitrobenzene | 99354 | 0.0107 | | | 0.00749 | | | 0.00673 | | | 0.00466 | | | 0.00598 | | |
| 1,3-Dinitrobenzene | 99650 | 0.00766 | | | 0.00667 | | | 0.00626 | | | 0.00425 | | | 0.00716 | | |
| 4,4AZOXY | 4,4AZOXY | 0.005 | | U |
| 2,4,6-Trinitrotoluene | 118967 | 0.134 | | | 0.112 | | | 0.0969 | | | 0.0716 | | | 0.127 | | |
| 2,4-Diamino-6-nitrotoluene | 6629294 | 0.00326 | | | 0.00153 | | J | 0.00219 | | | 0.002 | | U | 0.002 | | U |
| 2,4-Dinitrotoluene | 121142 | 0.00912 | | | 0.00794 | | | 0.0103 | | | 0.0054 | | | 0.00954 | | |
| 2,6-Diamino-4-nitrotoluene | 59229753 | 0.001 | | U |
| 2,6-Dinitrotoluene | 606202 | 0.0002 | | U |
| 2-Amino-4,6-dinitrotoluene | 35572782 | 0.00187 | | | 0.00126 | | | 0.00132 | | | 0.00102 | | | 0.00139 | | |
| 2-Nitrotoluene | 88722 | | | | | | | | | | | | | | | |
| 3,5-dinitroaniline | 618871 | 0.0002 | | U | 0.00326 | | |
| 3-Nitrotoluene | 99081 | | | | | | | | | | | | | | | |
| 2,2AZOXY | 2,2AZOXY | 0.005 | | U | | | | | | | | | | | | |
| 4-Amino-2,6-dinitrotoluene | 19406510 | 0.00173 | | | 0.0002 | | U | 0.00122 | | | 0.00103 | | | 0.00145 | | |
| 4-Amino-2,6-dinitrotoluene | 9146510 | | | | | | | | | | | | | | | |
| 4-Nitrotoluene | 99990 | | | | | | | | | | | | | | | |
| Ammonium picrate | 131748 | | | | | | | | | | | | | | | |
| TNX | 13980046 | | | | | | | 0.0002 | | U | 0.0002 | | U | 0.0002 | | U |
| DNX | DNX | | | | | | | | | | | | | 0.0005 | | U |
| MNX | MNX | | | | | | | 0.0002 | | U | 0.0002 | | U | 0.0002 | | U |
| HMX | 2691410 | 0.0146 | | | 0.00908 | | | 0.00779 | | | 0.00624 | | | 0.00899 | | |
| m-Nitrotoluene | 99081 | | | | | | | | | | | | | | | |
| MNHMX | MNHMX | | | | | | | | | | | | | | | |
| Nitrobenzene | 98953 | 0.0002 | | U |
| o-Nitrotoluene | 88722 | | | | | | | | | | | | | | | |
| Picric acid | 88891 | | | | | | | | | | | | | | | |
| p-Nitrotoluene | 99990 | | | | | | | | | | | | | | | |
| RDX | 121824 | 0.548 | | | 0.382 | | | 0.349 | | | 0.304 | | | 0.462 | | |
| Tetryl | 479458 | 0.0005 | | U |

(Page 59 of 81)

| | Sample ID | GO | 112 | | GO | 112 | | GC | 112 | | GO | 112 | | GO | 112 | |
|----------------------------|-----------------|---------|-------------|-------------|---------|-------------|-------------|---------|-------------|-------------|---------|-------------|-------------|----------|-------------|-------------|
| | Collection Date | 8/18 | /1997 | | 11/17 | 7/1997 | | 5/18 | /1998 | | 8/10/ | /1998 | | 11/10 | /1998 | |
| S | Sample Purpose | RI | EG | | RI | EG | | RI | EG | | RI | ΞG | | RI | EG | |
| | Units | m | g/L | | m | g/L | |
| ANALYTE | CAS Number | Result | Lab Flag | Data Val | Result | Lab Flag | Data Val |
| 1,3,5-Trinitrobenzene | 99354 | 0.0064 | | | 0.00536 | | | 0.00734 | | | 0.0046 | | | 0.0185 | | |
| 1,3-Dinitrobenzene | 99650 | 0.00683 | | | 0.00749 | | | 0.00765 | | | 0.00535 | | | 0.0127 | | |
| 4,4AZOXY | 4,4AZOXY | 0.005 | | U | | | |
| 2,4,6-Trinitrotoluene | 118967 | 0.13 | | | 0.111 | | | 0.0944 | | | 0.0582 | | | 0.0943 | | |
| 2,4-Diamino-6-nitrotoluene | 6629294 | 0.002 | | U | 0.002 | | U | 0.002 | | U | 0.00101 | | J | | | |
| 2,4-Dinitrotoluene | 121142 | 0.00905 | | | 0.00895 | | | 0.00871 | | | 0.00574 | | | 0.0117 | | |
| 2,6-Diamino-4-nitrotoluene | 59229753 | 0.001 | | U | | | |
| 2,6-Dinitrotoluene | 606202 | 0.0002 | | U | 0.00588 | JP | J |
| 2-Amino-4,6-dinitrotoluene | 35572782 | 0.00077 | | | 0.0009 | | | 0.00102 | | | 0.00069 | | | 0.000958 | JI | J |
| 2-Nitrotoluene | 88722 | | | | | | | | | | | | | 0.0052 | | U |
| 3,5-dinitroaniline | 618871 | 0.0002 | | U | 0.00262 | | | 0.0002 | | U | 0.0002 | | U | | | |
| 3-Nitrotoluene | 99081 | | | | | | | | | | | | | 0.00052 | | U |
| 2,2AZOXY | 2,2AZOXY | | | | | | | | | | | | | | | |
| 4-Amino-2,6-dinitrotoluene | 19406510 | 0.00064 | | | 0.00119 | | | 0.00145 | | | 0.00056 | | | | | |
| 4-Amino-2,6-dinitrotoluene | 9146510 | | | | | | | | | | | | | 0.00494 | JI | J |
| 4-Nitrotoluene | 99990 | | | | | | | | | | | | | 0.00052 | | U |
| Ammonium picrate | 131748 | | | | | | | | | | | | | | | |
| TNX | 13980046 | 0.0002 | | U | 0.0002 | | U | | | | 0.0002 | | U | | | |
| DNX | DNX | 0.0005 | | U | 0.0005 | | U | | | | 0.0005 | | U | | | |
| MNX | MNX | 0.0002 | | U | 0.0002 | | U | | | | 0.0002 | | U | | | |
| HMX | 2691410 | 0.012 | | | 0.0106 | | | 0.0109 | | | 0.00701 | | | 0.0305 | | |
| m-Nitrotoluene | 99081 | | | | | | | | | | 0.0002 | | U | | | |
| MNHMX | MNHMX | | | | | | | | | | 0.0025 | | U | | | |
| Nitrobenzene | 98953 | 0.0002 | | U | 0.01 | | U |
| o-Nitrotoluene | 88722 | | | | | | | | | | 0.0002 | | U | | | |
| Picric acid | 88891 | | | | | | | | | | | | | | | |
| p-Nitrotoluene | 99990 | | | | | | | | | | 0.0002 | | U | | | |
| RDX | 121824 | 0.61 | | | 0.522 | | | 0.559 | | | 0.335 | | | 1.31 | | |
| Tetryl | 479458 | 0.0005 | | U | 0.00446 | | |

(Page 60 of 81)

| | Sample ID | GO | 112 | | GO | 112 | | GO |)112 | | GO | 112 | | GO | 112 | |
|----------------------------|-----------------|---------|-------------|-------------|---------|-------------|-------------|---------|-------------|-------------|---------|-------------|-------------|---------|-------------|-------------|
| | Collection Date | 2/16 | /1999 | | 5/24/ | /1999 | | 8/16/ | /1999 | | 2/7/: | 2000 | | 5/15/ | 2000 | |
| S | ample Purpose | RI | EG | |
| | Units | m | g/L | |
| ANALYTE | CAS Number | Result | Lab Flag | Data Val |
| 1,3,5-Trinitrobenzene | 99354 | 0.00411 | | | 0.00461 | | | 0.0081 | | | 0.00841 | | | 0.0072 | | |
| 1,3-Dinitrobenzene | 99650 | 0.00605 | | | 0.00492 | | | 0.00716 | | | 0.0118 | | | 0.0106 | | |
| 4,4AZOXY | 4,4AZOXY | 0.005 | | U |
| 2,4,6-Trinitrotoluene | 118967 | 0.0479 | | | 0.0506 | | | 0.0651 | | | 0.0829 | | | 0.138 | | |
| 2,4-Diamino-6-nitrotoluene | 6629294 | 0.00274 | | | 0.00103 | | | 0.00452 | | | 0.00294 | | | 0.00296 | | |
| 2,4-Dinitrotoluene | 121142 | 0.00612 | | | 0.00511 | | | 0.0078 | | | 0.0119 | | | 0.0117 | | |
| 2,6-Diamino-4-nitrotoluene | 59229753 | 0.001 | | U | 0.00152 | | | 0.001 | | U | 0.001 | | U | 0.00207 | | |
| 2,6-Dinitrotoluene | 606202 | 0.0002 | | U |
| 2-Amino-4,6-dinitrotoluene | 35572782 | 0.0002 | | U | 0.00059 | | | 0.00043 | | | 0.00065 | | | 0.402 | | |
| 2-Nitrotoluene | 88722 | | | | | | | | | | | | | | | |
| 3,5-dinitroaniline | 618871 | 0.0002 | | U | 0.00121 | | | 0.00222 | | | 0.0212 | | | 0.00812 | | |
| 3-Nitrotoluene | 99081 | | | | | | | | | | | | | | | |
| 2,2AZOXY | 2,2AZOXY | | | | | | | | | | | | | | | |
| 4-Amino-2,6-dinitrotoluene | 19406510 | 0.00022 | | | 0.00037 | | | 0.00073 | | | 0.0002 | | U | 0.0002 | | U |
| 4-Amino-2,6-dinitrotoluene | 9146510 | | | | | | | | | | | | | | | |
| 4-Nitrotoluene | 99990 | | | | | | | | | | | | | | | |
| Ammonium picrate | 131748 | | | | | | | | | | | | | | | |
| TNX | 13980046 | 0.0002 | | U |
| DNX | DNX | 0.0005 | | U |
| MNX | MNX | 0.0002 | | U |
| HMX | 2691410 | 0.0102 | | | 0.00756 | | | 0.0124 | | | 0.0183 | | | 0.0202 | | |
| m-Nitrotoluene | 99081 | 0.0002 | | U |
| MNHMX | MNHMX | 0.0025 | | U |
| Nitrobenzene | 98953 | 0.0002 | | U |
| o-Nitrotoluene | 88722 | 0.0002 | | U |
| Picric acid | 88891 | | | | | | | | | | | | | | | |
| p-Nitrotoluene | 99990 | 0.0002 | | U |
| RDX | 121824 | 0.498 | | | 0.33 | | | 0.492 | | | 0.896 | | | 0.811 | | |
| Tetryl | 479458 | 0.0005 | | U |

(Page 61 of 81)

| | Sample ID | GO | 112 | | GO | 112 | | GO |)112 | | GO | 112 | | GO | 112 | |
|----------------------------|-----------------|---------|-------------|-------------|---------|-------------|-------------|---------|-------------|-------------|---------|-------------|-------------|--------|-------------|-------------|
| | Collection Date | | /2001 | | | 2000 | | | /2000 | | 3/5/2 | | | 9/7/ | | |
| S | ample Purpose | | EG | | RI | EG | | RI | EG | | RI | EG | | RI | ΞG | |
| | Units | m | g/L | | m | g/L | |
| ANALYTE | CAS Number | Result | Lab Flag | Data Val | Result | Lab Flag | Data Val |
| 1,3,5-Trinitrobenzene | 99354 | 0.024 | | | 0.00905 | | | 0.0173 | | | 0.0108 | | | 0.0156 | | |
| 1,3-Dinitrobenzene | 99650 | 0.0172 | | | 0.0101 | | | 0.0113 | | | 0.0119 | | | 0.0159 | | |
| 4,4AZOXY | 4,4AZOXY | 0.005 | | U | 0.005 | | U |
| 2,4,6-Trinitrotoluene | 118967 | 0.338 | | | 0.152 | | | 0.194 | | | 0.207 | | | 0.274 | | |
| 2,4-Diamino-6-nitrotoluene | 6629294 | 0.00201 | | | 0.0255 | | | 0.00335 | | | 0.00396 | | | 0.002 | | U |
| 2,4-Dinitrotoluene | 121142 | 0.0201 | | | 0.0108 | | | 0.00184 | | | 0.012 | | | 0.0002 | | U |
| 2,6-Diamino-4-nitrotoluene | 59229753 | 0.001 | | U | 0.00178 | | | 0.00183 | | | 0.001 | | U | 0.001 | | U |
| 2,6-Dinitrotoluene | 606202 | 0.0002 | | U | 0.0002 | | U |
| 2-Amino-4,6-dinitrotoluene | 35572782 | 0.00108 | | | 0.0002 | | U | 0.00076 | | | 0.00103 | | | 0.0002 | | U |
| 2-Nitrotoluene | 88722 | | | | | | | | | | | | | | | |
| 3,5-dinitroaniline | 618871 | 0.00172 | | | 0.00881 | | | 0.00899 | | | 0.00396 | | | 0.0102 | | |
| 3-Nitrotoluene | 99081 | | | | | | | | | | | | | | | |
| 2,2AZOXY | 2,2AZOXY | | | | 0.005 | | U | 0.005 | | U | | | | | | |
| 4-Amino-2,6-dinitrotoluene | 19406510 | 0.00237 | | | 0.0002 | | U | 0.0002 | | U | 0.0002 | | U | 0.0002 | | U |
| 4-Amino-2,6-dinitrotoluene | 9146510 | | | | | | | | | | | | | | | |
| 4-Nitrotoluene | 99990 | | | | | | | | | | | | | | | |
| Ammonium picrate | 131748 | | | | | | | | | | | | | | | |
| TNX | 13980046 | 0.0002 | | U | 0.0002 | | U |
| DNX | DNX | 0.0005 | | U | 0.0005 | | U |
| MNX | MNX | 0.0002 | | U | 0.002 | | U | 0.0002 | | U | 0.0002 | | U | 0.0002 | | U |
| HMX | 2691410 | 0.0322 | | | 0.0159 | | | 0.0179 | | | 0.0198 | | | 0.0296 | | |
| m-Nitrotoluene | 99081 | 0.0002 | | U | 0.0002 | | U |
| MNHMX | MNHMX | | | | | | | | | | | | | | | |
| Nitrobenzene | 98953 | 0.0002 | | U | 0.0002 | | U |
| o-Nitrotoluene | 88722 | 0.0002 | | U | 0.0002 | | U |
| Picric acid | 88891 | | | | 0.0764 | | | | | | | | | 0.127 | | |
| p-Nitrotoluene | 99990 | 0.0002 | | U | 0.0002 | | U |
| RDX | 121824 | | | | 0.754 | | | 0.723 | | | 0.831 | | | 1.46 | | |
| Tetryl | 479458 | 0.0193 | | | 0.0005 | | U | 0.0005 | | U | 0.0005 | | U | 0.0138 | | |

(Page 62 of 81)

| | Sample ID | GO | 112 | | GO | 112 | | GO | 112 | | GO | 112 | | GC | 112 | |
|----------------------------|-----------------|--------|-------------|-------------|---------|-------------|-------------|---------|-------------|-------------|--------|-------------|-------------|--------|-------------|-------------|
| (| Collection Date | | 2002 | | | 2002 | | | /2003 | | 11/29 | /2004 | | 11/29 |)/2004 | |
| Sa | ample Purpose | RI | ΞG | | | ΞG | | RI | EG | | F | D | | RI | EG | |
| | Units | m | g/L | | m | g/L | | m | g/L | | m | g/L | | m | g/L | |
| ANALYTE | CAS Number | Result | Lab Flag | Data Val | Result | Lab Flag | Data Val | Result | Lab Flag | Data Val | Result | Lab Flag | Data Val | Result | Lab Flag | Data Val |
| 7-7- | 99354 | 0.0185 | | | 0.023 | | | 0.0187 | | | 0.0045 | | J | 0.0058 | | J |
| , | 99650 | 0.0164 | | | 0.0175 | | | 0.0137 | | | 0.0034 | | J | 0.0045 | | J |
| , - | 4,4AZOXY | 0.005 | | U | 0.005 | | U | 0.001 | | U | | | | | | |
| , ,- | 118967 | 0.259 | | | 0.039 | | | 0.315 | | | 0.079 | | | 0.11 | | |
| , | 6629294 | 0.002 | | U | 0.002 | | | 0.001 | | U | | | | | | |
| 2,4-Dinitrotoluene | 121142 | 0.0002 | | U | 0.0282 | | | 0.0231 | | U | 0.0035 | | JB | 0.0039 | | JB |
| 2,6-Diamino-4-nitrotoluene | 59229753 | 0.001 | | U | 0.001 | | U | 0.001 | | U | | | | | | |
| 2,6-Dinitrotoluene | 606202 | 0.0002 | | U | 0.0002 | | U | 0.0002 | | U | 0.01 | | U | 0.01 | | U |
| 2-Amino-4,6-dinitrotoluene | 35572782 | 0.0002 | | U | 0.00259 | | | 0.00237 | | | 0.0026 | | J | 0.0034 | | J |
| 2-Nitrotoluene | 88722 | | | | | | | | | | | | | | | |
| 3,5-dinitroaniline | 618871 | 0.005 | | U | 0.005 | | U | | | | | | | | | |
| 3-Nitrotoluene | 99081 | | | | | | | | | | | | | | | |
| 2,2AZOXY | 2,2AZOXY | | | | 0.005 | | | 0.001 | | U | | | | | | |
| 4-Amino-2,6-dinitrotoluene | 19406510 | 0.0002 | | U | 0.0002 | | U | 0.0002 | | U | 0.01 | | U | 0.01 | | U |
| 4-Amino-2,6-dinitrotoluene | 9146510 | | | | | | | | | | | | | | | |
| 4-Nitrotoluene | 99990 | | | | | | | | | | | | | | | |
| Ammonium picrate | 131748 | | | | | | | | | | | | | | | |
| TNX | 13980046 | 0.0002 | | U | 0.0002 | | U | 0.0002 | | U | | | | | | |
| DNX | DNX | 0.0005 | | U | 0.0005 | | U | 0.0005 | | U | | | | | | |
| MNX | MNX | 0.0002 | | U | 0.0002 | | U | 0.0023 | | | | | | | | |
| HMX | 2691410 | 0.0264 | | | 0.032 | | | 0.0237 | | | 0.0069 | | JP | 0.0089 | | J |
| m-Nitrotoluene | 99081 | 0.0002 | | U | 0.0002 | | U | 0.0002 | | U | 0.01 | | U | 0.01 | | U |
| MNHMX | MNHMX | | | | | | | 0.001 | | U | | | | | | |
| Nitrobenzene | 98953 | 0.0002 | | U | 0.0002 | | U | 0.0002 | | U | 0.006 | | U | 0.006 | | U |
| o-Nitrotoluene | 88722 | 0.0002 | | U | 0.0002 | | U | 0.0002 | | U | 0.01 | | U | 0.01 | | U |
| Picric acid | 88891 | 0.0024 | | U | | | | | | | | | | | | |
| | 99990 | 0.0002 | | U | 0.0002 | | U | 0.0002 | | U | 0.01 | | U | 0.01 | | U |
| RDX | 121824 | 0.937 | | | 1.5 | | | 0.991 | | | 0.26 | | | 0.36 | | |
| | 479458 | 0.0005 | | U | 0.014 | | | 0.0106 | | | 0.01 | | U | 0.01 | | U |

(Page 63 of 81)

| | Sample ID | GO | 140 | |
|----------------------------|-----------------|---------|-------------|-------------|---------|-------------|-------------|---------|-------------|-------------|---------|-------------|-------------|---------|-------------|-------------|
| | Collection Date | 2/28/ | /1996 | | 3/26/ | /1996 | | 4/30 | /1996 | | 5/29/ | 1996 | | 6/24/ | 1996 | |
| S | ample Purpose | RE | ΞG | | RI | ΞG | | RI | EG | | RE | ∃G | | RI | ∃G | |
| | Units | mį | g/L | | m | g/L | | m | g/L | | mį | g/L | | m | g/L | |
| ANALYTE | CAS Number | Result | Lab Flag | Data Val |
| 1,3,5-Trinitrobenzene | 99354 | 0.0223 | | | 0.0292 | | | 0.0137 | | | 0.0185 | | | 0.0216 | | |
| 1,3-Dinitrobenzene | 99650 | 0.0845 | | | 0.0883 | | | 0.082 | | | 0.0772 | | | 0.0882 | | |
| 4,4AZOXY | 4,4AZOXY | 0.005 | | U |
| 2,4,6-Trinitrotoluene | 118967 | 2.43 | | | 2.63 | | | 3.12 | | | 2.93 | | | 2.8 | | |
| 2,4-Diamino-6-nitrotoluene | 6629294 | 0.00727 | | | 0.002 | | U | 0.0172 | | | 0.0179 | | | 0.00972 | | |
| 2,4-Dinitrotoluene | 121142 | 0.106 | | | 0.108 | | | 0.101 | | | 0.103 | | | 0.116 | | |
| 2,6-Diamino-4-nitrotoluene | 59229753 | 0.001 | | U |
| 2,6-Dinitrotoluene | 606202 | 0.0002 | | U |
| 2-Amino-4,6-dinitrotoluene | 35572782 | 0.0224 | | | 0.0228 | | | 0.0238 | | | 0.0207 | | | 0.027 | | |
| 3,5-dinitroaniline | 618871 | 0.0002 | | U | 0.00718 | | | 0.00651 | | | 0.00548 | | | 0.00838 | | |
| 2,2AZOXY | 2,2AZOXY | | | | | | | 0.005 | | U | 0.005 | | U | 0.005 | | U |
| 4-Amino-2,6-dinitrotoluene | 19406510 | 0.0143 | | | 0.018 | | | 0.015 | | | 0.0166 | | | 0.0211 | | |
| Ammonium picrate | 131748 | 0.0582 | | | | | | | | | | | | | | |
| TNX | 13980046 | | | | | | | | | | | | | | | |
| DNX | DNX | | | | | | | | | | | | | | | |
| MNX | MNX | | | | | | | | | | | | | | | |
| HMX | 2691410 | 0.182 | | | 0.209 | | | 0.162 | | | 0.156 | | | 0.197 | | |
| m-Nitrotoluene | 99081 | | | | | | | | | | | | | | | |
| MNHMX | MNHMX | | | | | | | | | | | | | | | |
| Nitrobenzene | 98953 | 0.0002 | | U |
| o-Nitrotoluene | 88722 | | | | | | | | | | | | | | | |
| Picric acid | 88891 | | | | | | | | | | | | | | | |
| p-Nitrotoluene | 99990 | | | | | | | | | | | | | | | |
| RDX | 121824 | 3.71 | | | 4.2 | | | 4.14 | | | 3.9 | | | 4.49 | | |
| Tetryl | 479458 | 0.0005 | | U |

(Page 64 of 81)

| | Sample ID | GO | 140 | | GO | 140 | | GO | 140 | | GO | 140 | | GC | 140 | |
|----------------------------|-----------------|---------|-------------|-------------|---------|-------------|-------------|---------|-------------|-------------|--------|-------------|-------------|---------|-------------|-------------|
| | Collection Date | 7/29/ | 1996 | | 11/5/ | 1996 | | 2/24/ | /1997 | | 6/1/1 | 1997 | | 8/18 | /1997 | |
| S | ample Purpose | RE | G | | RI | ∃G | | RI | EG | | RE | EG | | RI | EG | |
| | Units | mç | g/L | | m | g/L | | m | g/L | | mç | g/L | | m | g/L | |
| ANALYTE | CAS Number | Result | Lab Flag | Data Val | Result | Lab Flag | Data Val | Result | Lab Flag | Data Val | Result | Lab Flag | Data Val | Result | Lab Flag | Data Val |
| 1,3,5-Trinitrobenzene | 99354 | 0.0194 | | | 0.0118 | | | 0.0132 | | | 0.0128 | | | 0.0111 | | |
| 1,3-Dinitrobenzene | 99650 | 0.0845 | | | 0.0785 | | | 0.0546 | | | 0.063 | | | 0.0562 | | |
| 4,4AZOXY | 4,4AZOXY | 0.005 | | U | 0.005 | | U | 0.005 | | U | 0.005 | | U | 0.005 | | U |
| 2,4,6-Trinitrotoluene | 118967 | 2.51 | | | 2.36 | | | 2.07 | | | 2.03 | | | 1.78 | | |
| 2,4-Diamino-6-nitrotoluene | 6629294 | 0.00491 | | | 0.00762 | | | 0.002 | | U | 0.002 | | U | 0.002 | | U |
| 2,4-Dinitrotoluene | 121142 | 0.106 | | | 0.091 | | | 0.071 | | | 0.0836 | | | 0.0781 | | |
| 2,6-Diamino-4-nitrotoluene | 59229753 | 0.001 | | U | 0.001 | | U | 0.001 | | U | 0.001 | | U | 0.001 | | U |
| 2,6-Dinitrotoluene | 606202 | 0.0002 | | U | 0.0002 | | U | 0.0002 | | U | 0.0002 | | U | 0.0002 | | U |
| 2-Amino-4,6-dinitrotoluene | 35572782 | 0.0257 | | | 0.0202 | | | 0.0256 | | | 0.0222 | | | 0.0188 | | |
| 3,5-dinitroaniline | 618871 | 0.00562 | | | 0.00598 | | | 0.00382 | | | 0.0057 | | | 0.00512 | | |
| 2,2AZOXY | 2,2AZOXY | | | | | | | | | | | | | | | |
| 4-Amino-2,6-dinitrotoluene | 19406510 | 0.0326 | | | 0.0146 | | | 0.0194 | | | 0.0192 | | | 0.013 | | |
| Ammonium picrate | 131748 | | | | | | | | | | | | | | | |
| TNX | 13980046 | | | | 0.0002 | | U | 0.0002 | | U | 0.0002 | | U | 0.0002 | | U |
| DNX | DNX | | | | | | | | | | 0.0005 | | U | 0.0005 | | U |
| MNX | MNX | | | | 0.0002 | | U | 0.0002 | | U | 0.0002 | | U | 0.0002 | | U |
| HMX | 2691410 | 0.213 | | | 0.184 | | | 0.149 | | | 0.137 | | | 0.132 | | |
| m-Nitrotoluene | 99081 | | | | | | | | | | | | | | | |
| MNHMX | MNHMX | | | | | | | | | | | | | | | |
| Nitrobenzene | 98953 | 0.0002 | | U | 0.0002 | | U | 0.0002 | | U | 0.0002 | | U | 0.0002 | | U |
| o-Nitrotoluene | 88722 | | | | | | | | | | | | | | | |
| Picric acid | 88891 | | | | | | | | | | | | | | | |
| p-Nitrotoluene | 99990 | | | | | | | | | | | | | | | |
| RDX | 121824 | 4.01 | | | 3.42 | | | 2.98 | | | 2.78 | | | 3.03 | | |
| Tetryl | 479458 | 0.0005 | | U | 0.0005 | | U | 0.0005 | | U | 0.0005 | | U | 0.0005 | | U |

(Page 65 of 81)

| | Sample ID | GO | 140 | | GC | 140 | |
|----------------------------|-----------------|---------|-------------|-------------|---------|-------------|-------------|---------|-------------|-------------|---------|-------------|-------------|---------|-------------|-------------|
| | Collection Date | 11/17 | /1997 | | 2/23/ | /1998 | | 5/18 | /1998 | | 8/10/ | 1998 | | 2/16 | /1999 | |
| Sa | ample Purpose | RE | EG | | RI | ΞG | | RI | EG | | RI | ΞG | | RI | EG | |
| | Units | mg | g/L | | m | g/L | | m | g/L | | m | | | m | g/L | |
| ANALYTE | CAS Number | Result | Lab Flag | Data Val |
| 1,3,5-Trinitrobenzene | 99354 | 0.0111 | | | 0.0143 | | | 0.0112 | | | 0.0102 | | | 0.00873 | | |
| 1,3-Dinitrobenzene | 99650 | 0.0587 | | | 0.063 | | | 0.0546 | | | 0.00509 | | | 0.0435 | | |
| 4,4AZOXY | 4,4AZOXY | 0.005 | | U |
| 2,4,6-Trinitrotoluene | 118967 | 1.889 | | | 1.88 | | | 1.92 | | | 1.65 | | | 1.63 | | |
| 2,4-Diamino-6-nitrotoluene | 6629294 | 0.002 | | U | 0.00397 | | | 0.0259 | | | 0.0043 | | | 0.0109 | | |
| 2,4-Dinitrotoluene | 121142 | 0.0808 | | | 0.0878 | | | 0.0723 | | | 0.07 | | | 0.0629 | | |
| 2,6-Diamino-4-nitrotoluene | 59229753 | 0.001 | | U |
| 2,6-Dinitrotoluene | 606202 | 0.0002 | | U |
| 2-Amino-4,6-dinitrotoluene | 35572782 | 0.0185 | | | 0.0165 | | | 0.0182 | | | 0.0164 | | | 0.0154 | | |
| 3,5-dinitroaniline | 618871 | 0.00414 | | | 0.00637 | | | 0.00469 | | | 0.00187 | | | 0.0002 | | U |
| 2,2AZOXY | 2,2AZOXY | | | | | | | | | | | | | | | |
| 4-Amino-2,6-dinitrotoluene | 19406510 | 0.0152 | | | 0.0153 | | | 0.0253 | | | 0.0181 | | | 0.0187 | | |
| Ammonium picrate | 131748 | | | | | | | 0.086 | | J | | | | | | |
| TNX | 13980046 | 0.0002 | | U | 0.0132 | | | | | | 0.0123 | | | 0.0002 | | U |
| DNX | DNX | 0.0005 | | U | 0.0005 | | U | | | | 0.0005 | | U | 0.0005 | | U |
| MNX | MNX | 0.0002 | | U | 0.00016 | | J | | | | 0.0002 | | U | 0.0002 | | U |
| HMX | 2691410 | 0.132 | | | 0.138 | | | 0.119 | | | 0.113 | | | 0.11 | | |
| m-Nitrotoluene | 99081 | | | | | | | | | | 0.0002 | | U | 0.0002 | | U |
| MNHMX | MNHMX | | | | 0.0025 | | U | | | | 0.0025 | | U | 0.0025 | | U |
| Nitrobenzene | 98953 | 0.0002 | | U |
| o-Nitrotoluene | 88722 | | | | | | | | | | 0.0002 | | U | 0.0002 | | U |
| Picric acid | 88891 | | | | | | | | | | | | | | | |
| p-Nitrotoluene | 99990 | | | | | | | | | | 0.0002 | | U | 0.0002 | | U |
| RDX | 121824 | 2.666 | | | 2.57 | | | 2.13 | | | 2.08 | | | 2.14 | | |
| Tetryl | 479458 | 0.0005 | | U |

(Page 66 of 81)

| | Sample ID | GO | GO140 5/24/1999 | | | 140 | | GO | 140 | | GO | 140 | | GO | 140 | |
|----------------------------|-----------------|---------|--------------------|-------------|---------|-------------|-------------|--------|-------------|-------------|---------|-------------|-------------|---------|-------------|-------------|
| | Collection Date | 5/24/ | /1999 | | 8/16/ | /1999 | | 2/7/: | 2000 | | 5/15/ | 2000 | | 8/3/2 | 2000 | |
| S | Sample Purpose | RI | ΞG | | RI | ΞG | | RI | EG | | RE | EG | | RE | ∃G | |
| | Units | m | g/L | | m | g/L | | m | g/L | | mį | g/L | | mç | g/L | |
| ANALYTE | CAS Number | Result | Lab Flag | Data Val | Result | Lab Flag | Data Val | Result | Lab Flag | Data Val | Result | Lab Flag | Data Val | Result | Lab Flag | Data Val |
| 1,3,5-Trinitrobenzene | 99354 | 0.00992 | | | 0.0114 | | | 0.0133 | | | 0.00684 | | | 0.00995 | | |
| 1,3-Dinitrobenzene | 99650 | 0.0534 | | | 0.047 | | | 0.0432 | | | 0.0343 | | | 0.0458 | | |
| 4,4AZOXY | 4,4AZOXY | 0.005 | | U | 0.005 | | U | 0.005 | | U | 0.005 | | U | 0.005 | | U |
| 2,4,6-Trinitrotoluene | 118967 | 1.7 | | | 1.56 | | | 1.57 | | | 1.18 | | | 1.36 | | |
| 2,4-Diamino-6-nitrotoluene | 6629294 | 0.00738 | | | 0.0204 | | | 0.002 | | U | 0.00831 | | | 0.0573 | | |
| 2,4-Dinitrotoluene | 121142 | 0.067 | | | 0.0604 | | | 0.0617 | | | 0.0603 | | | 0.0583 | | |
| 2,6-Diamino-4-nitrotoluene | 59229753 | 0.00901 | | | 0.001 | | U | 0.001 | | U | 0.00876 | | | 0.00648 | | |
| 2,6-Dinitrotoluene | 606202 | 0.0002 | | U | 0.0002 | | U | 0.0002 | | U | 0.0002 | | U | 0.0002 | | U |
| 2-Amino-4,6-dinitrotoluene | 35572782 | 0.0193 | | | 0.0155 | | | 0.017 | | | 0.0211 | | | 0.0142 | | |
| 3,5-dinitroaniline | 618871 | 0.00377 | | | 0.00351 | | | 0.01 | | | 0.0034 | | | 0.0352 | | |
| 2,2AZOXY | 2,2AZOXY | | | | | | | | | | | | | 0.005 | | U |
| 4-Amino-2,6-dinitrotoluene | 19406510 | 0.0234 | | | 0.0155 | | | 0.0125 | | | 0.0136 | | | 0.0164 | | |
| Ammonium picrate | 131748 | | | | | | | | | | | | | | | |
| TNX | 13980046 | 0.0002 | | U | 0.0002 | | U | 0.0002 | | U | 0.0002 | | U | 0.0002 | | U |
| DNX | DNX | 0.0005 | | U | 0.0005 | | U | 0.0005 | | U | 0.0005 | | U | 0.0005 | | U |
| MNX | MNX | 0.0002 | | U | 0.0002 | | U | 0.0002 | | U | 0.0002 | | U | 0.0002 | | U |
| HMX | 2691410 | 0.113 | | | 0.108 | | | 0.115 | | | 0.0857 | | | 0.0805 | | |
| m-Nitrotoluene | 99081 | 0.0002 | | U | 0.0002 | | U | 0.0002 | | U | 0.0002 | | U | 0.0002 | | U |
| MNHMX | MNHMX | 0.0025 | | U | 0.0025 | | U | 0.0025 | | U | 0.0025 | | U | | | |
| Nitrobenzene | 98953 | 0.0002 | | U | 0.0002 | | U | 0.0002 | | U | 0.0002 | | U | 0.0002 | | U |
| o-Nitrotoluene | 88722 | 0.0002 | | U | 0.0002 | | U | 0.0002 | | U | 0.0002 | | U | 0.0002 | | U |
| Picric acid | 88891 | | | | | | | | | | | | | 0.0524 | | |
| p-Nitrotoluene | 99990 | 0.0002 | | U | 0.0002 | | U | 0.0002 | | U | 0.0002 | | U | 0.0002 | | U |
| RDX | 121824 | 1.93 | | | 1.78 | | | 1.89 | | | 1.41 | | | 1.64 | | |
| Tetryl | 479458 | 0.0005 | | U | 0.0005 | | U | 0.0005 | | U | 0.0005 | | U | 0.0005 | | U |

(Page 67 of 81)

| | Sample ID | GO | 140 | | GO | 140 | |
|----------------------------|-----------------|---------|-------------|-------------|---------|-------------|-------------|---------|-------------|-------------|---------|-------------|-------------|--------|-------------|-------------|
| | Collection Date | 12/7/ | 2000 | | 3/5/2 | 2001 | | 5/25/ | /2001 | | 9/7/2 | 2001 | | 3/14/ | 2002 | |
| S | ample Purpose | RE | G | | RI | EG | | RI | EG | | RE | EG . | | RE | EG | |
| | Units | mç | g/L | | m | g/L | | m | g/L | | mç | g/L | | mç | g/L | |
| ANALYTE | CAS Number | Result | Lab Flag | Data Val | Result | Lab Flag | Data Val |
| 1,3,5-Trinitrobenzene | 99354 | 0.0102 | | | 0.0106 | | | | | | 0.00661 | | | 0.0128 | | |
| 1,3-Dinitrobenzene | 99650 | 0.0474 | | | 0.0486 | | | | | | 0.0276 | | | 0.0522 | | |
| 4,4AZOXY | 4,4AZOXY | 0.005 | | U | 0.005 | | U |
| 2,4,6-Trinitrotoluene | 118967 | 1.27 | | | 1.05 | | | | | | 0.635 | | | 0.973 | | |
| 2,4-Diamino-6-nitrotoluene | 6629294 | 0.00458 | | | 0.0278 | | | 0.00558 | | | 0.002 | | U | 0.002 | | U |
| 2,4-Dinitrotoluene | 121142 | 0.0135 | | | 0.0556 | | | 0.0002 | | U | 0.0002 | | U | 0.0002 | | U |
| 2,6-Diamino-4-nitrotoluene | 59229753 | 0.00771 | | | 0.001 | | U | 0.001 | | U | 0.001 | | U | 0.001 | | U |
| 2,6-Dinitrotoluene | 606202 | 0.0002 | | U | 0.0002 | | U |
| 2-Amino-4,6-dinitrotoluene | 35572782 | 0.135 | | | 0.0172 | | | 0.0139 | | | 0.0132 | | | 0.0148 | | |
| 3,5-dinitroaniline | 618871 | 0.00481 | | | 0.00443 | | | 0.00317 | | | 0.0026 | | | 0.005 | | U |
| 2,2AZOXY | 2,2AZOXY | 0.005 | | U | | | | | | | | | | | | |
| 4-Amino-2,6-dinitrotoluene | 19406510 | 0.01 | | | 0.0002 | | U | 0.0139 | | | 0.00756 | | | 0.0184 | | |
| Ammonium picrate | 131748 | | | | | | | | | | | | | | | |
| TNX | 13980046 | 0.0002 | | U | 0.0002 | | U |
| DNX | DNX | 0.0005 | | U | 0.0005 | | U |
| MNX | MNX | 0.0002 | | U | 0.0002 | | U |
| HMX | 2691410 | 0.0835 | | | 0.0852 | | | | | | 0.0679 | | | 0.0946 | | |
| m-Nitrotoluene | 99081 | 0.0002 | | U | 0.0002 | | U |
| MNHMX | MNHMX | | | | | | | | | | | | | | | |
| Nitrobenzene | 98953 | 0.0002 | | U | 0.0002 | | U |
| o-Nitrotoluene | 88722 | 0.0002 | | U | 0.0002 | | U |
| Picric acid | 88891 | | | | | | | | | | 0.0264 | | | 0.0656 | | |
| p-Nitrotoluene | 99990 | 0.0002 | | U | 0.0002 | | U |
| RDX | 121824 | 1.52 | | | 1.7 | | | | | | 1.13 | | | 2.04 | | |
| Tetryl | 479458 | 0.0005 | | U | 0.0005 | | U | | | | 0.0005 | | U | 0.0005 | | U |

(Page 68 of 81)

| | Sample ID | GO | 140 | | GO | 140 | |
|----------------------------|-----------------|--------|-------------|-------------|--------|-------------|-------------|
| | Collection Date | 6/11/ | 2002 | | 11/30 | /2004 | |
| | Sample Purpose | RI | ΞG | | RE | ∃G | |
| | Units | m | g/L | | mę | g/L | |
| ANALYTE | CAS Number | Result | Lab Flag | Data Val | Result | Lab Flag | Data Val |
| 1,3,5-Trinitrobenzene | 99354 | 0.0119 | | | 0.0099 | | J |
| 1,3-Dinitrobenzene | 99650 | 0.0547 | | | 0.039 | | |
| 4,4AZOXY | 4,4AZOXY | 0.005 | | U | | | |
| 2,4,6-Trinitrotoluene | 118967 | 1 | | | 0.77 | | |
| 2,4-Diamino-6-nitrotoluene | 6629294 | 0.002 | | U | | | |
| 2,4-Dinitrotoluene | 121142 | 0.0756 | | | 0.038 | | В |
| 2,6-Diamino-4-nitrotoluene | 59229753 | 0.001 | | U | | | |
| 2,6-Dinitrotoluene | 606202 | 0.0002 | | U | 0.05 | | U |
| 2-Amino-4,6-dinitrotoluene | 35572782 | 0.0163 | | | 0.017 | | J |
| 3,5-dinitroaniline | 618871 | 0.005 | | U | | | |
| 2,2AZOXY | 2,2AZOXY | 0.005 | | U | | | |
| 4-Amino-2,6-dinitrotoluene | 19406510 | 0.0195 | | | 0.05 | | U |
| Ammonium picrate | 131748 | | | | | | |
| TNX | 13980046 | 0.0002 | | U | | | |
| DNX | DNX | 0.0005 | | U | | | |
| MNX | MNX | 0.0002 | | U | | | |
| HMX | 2691410 | 0.106 | | | 0.068 | | J |
| m-Nitrotoluene | 99081 | 0.0002 | | U | 0.05 | | U |
| MNHMX | MNHMX | | | | | | |
| Nitrobenzene | 98953 | 0.0002 | | U | 0.03 | | U |
| o-Nitrotoluene | 88722 | 0.0002 | | U | 0.05 | | U |
| Picric acid | 88891 | | | | | | |
| p-Nitrotoluene | 99990 | 0.0002 | | U | 0.05 | | U |
| RDX | 121824 | 2.17 | | | 2.2 | | |
| Tetryl | 479458 | 0.0005 | | U | 0.05 | | U |

(Page 69 of 81)

| | Sample ID | GO | GO141 9/30/1990 | | | 141 | | GO | 141 | | GO | 141 | | GO | 141 | |
|----------------------------|-----------------|----------|--------------------|-------------|--------|-------------|-------------|---------|-------------|-------------|---------|-------------|-------------|---------|-------------|-------------|
| (| Collection Date | 9/30/ | /1990 | | 2/28/ | /1996 | | 3/26/ | /1996 | | 4/30/ | 1996 | | 5/29/ | 1996 | |
| Sa | ample Purpose | RE | EG | | RI | ΞG | | RI | EG | | RE | ΞG | | RI | ∃G | |
| | Units | mį | g/L | | m | g/L | | m | g/L | | mį | g/L | | mç | g/L | |
| ANALYTE | CAS Number | Result | Lab Flag | Data Val | Result | Lab Flag | Data Val | Result | Lab Flag | Data Val | Result | Lab Flag | Data Val | Result | Lab Flag | Data Val |
| 1,3,5-Trinitrobenzene | 99354 | 0.73 | | | 1.26 | | | 1.6 | | | 1.5 | | | 1.42 | | |
| 1,3-Dinitrobenzene | 99650 | 0.066 | | | 0.0957 | | | 0.12 | | | 0.0983 | | | 0.12 | | |
| 4,4AZOXY | 4,4AZOXY | | | | 0.005 | | U | 0.005 | | U | 0.005 | | U | 0.005 | | U |
| 2,4,6-Trinitrotoluene | 118967 | 1.5 | | | 2.09 | | | 2.81 | | | 3.42 | | | 2.64 | | |
| 2,4-Diamino-6-nitrotoluene | 6629294 | | | | 0.002 | | U | 0.002 | | U | 0.002 | | U | 0.002 | | U |
| 2,4-Dinitrotoluene | 121142 | 0.25 | | | 0.39 | | | 0.456 | | | 0.41 | | | 0.498 | | |
| 2,6-Diamino-4-nitrotoluene | 59229753 | | | | 0.001 | | U | 0.001 | | U | 0.001 | | U | 0.001 | | U |
| 2,6-Dinitrotoluene | 606202 | 0.029 | | U | 0.0002 | | U | 0.0002 | | U | 0.0002 | | U | 0.0002 | | U |
| 2-Amino-4,6-dinitrotoluene | 35572782 | | | | 0.0058 | | | 0.00055 | | | 0.00282 | | | 0.00568 | | |
| 3,5-dinitroaniline | 618871 | | | | 0.0002 | | U | 0.0103 | | | 0.0045 | | | 0.0112 | | |
| 2,2AZOXY | 2,2AZOXY | | | | | | | | | | 0.005 | | U | 0.005 | | U |
| 4-Amino-2,6-dinitrotoluene | 19406510 | | | | 0.0002 | | U | 0.0002 | | U | 0.0002 | | U | 0.0002 | | U |
| Ammonium picrate | 131748 | | | | 1.98 | | | | | | | | | | | |
| TNX | 13980046 | | | | | | | | | | | | | | | |
| DNX | DNX | | | | | | | | | | | | | | | |
| MNX | MNX | | | | | | | | | | | | | | | |
| HMX | 2691410 | 0.0123 | | | 0.0102 | | | 0.0002 | | U | 0.00272 | | | 0.0521 | | |
| m-Nitrotoluene | 99081 | | | | | | | | | | | | | | | |
| MNHMX | MNHMX | | | | | | | | | | | | | | | |
| Nitrobenzene | 98953 | 0.22 | | | 0.012 | | | 0.0002 | | U | 0.0002 | | U | 0.0002 | | U |
| o-Nitrotoluene | 88722 | | | | | | | | | | | | | | | |
| Picric acid | 88891 | | | | | | | | | | | | | | | |
| p-Nitrotoluene | 99990 | | | | | | | | | | | | | | | |
| RDX | 121824 | 1.6 | | | 0.84 | | | 0.933 | | | 0.836 | | | 1.04 | | |
| Tetryl | 479458 | 0.000556 | | U | 0.0005 | | U | 0.0005 | | U | 0.0005 | | U | 0.0005 | | U |

(Page 70 of 81)

| | Sample ID | GO | 141 | |
|----------------------------|-----------------|---------|-------------|-------------|---------|-------------|-------------|---------|-------------|-------------|---------|-------------|-------------|---------|-------------|-------------|
| | Collection Date | 6/24/ | /1996 | | 7/29/ | 1996 | | 11/5/ | /1996 | | 2/24/ | 1997 | | 6/1/ | 1997 | |
| Sa | imple Purpose | RE | ΞG | | RI | ∃G | | RE | EG | | RE | EG | | RI | EG | |
| | Units | mį | g/L | | m | g/L | | mç | g/L | | mç | g/L | | m | g/L | |
| ANALYTE | CAS Number | Result | Lab Flag | Data Val |
| 1,3,5-Trinitrobenzene | 99354 | 1.84 | | | 1.68 | | | 1.45 | | | 1.52 | | | 1.72 | | |
| 1,3-Dinitrobenzene | 99650 | 0.136 | | | 0.134 | | | 0.112 | | | 0.0974 | | | 0.119 | | |
| 4,4AZOXY | 4,4AZOXY | 0.005 | | U |
| 2,4,6-Trinitrotoluene | 118967 | 3.1 | | | 2.77 | | | 2.46 | | | 2.5 | | | 2.65 | | |
| 2,4-Diamino-6-nitrotoluene | 6629294 | 0.002 | | U | 0.002 | | U | 0.0002 | | U | 0.002 | | U | 0.002 | | U |
| 2,4-Dinitrotoluene | 121142 | 0.56 | | | 0.535 | | | 0.417 | | | 0.366 | | | 0.466 | | |
| 2,6-Diamino-4-nitrotoluene | 59229753 | 0.001 | | U |
| 2,6-Dinitrotoluene | 606202 | 0.0002 | | U |
| 2-Amino-4,6-dinitrotoluene | 35572782 | 0.00299 | | | 0.0002 | | U | 0.00177 | | | 0.00529 | | | 0.00512 | | |
| 3,5-dinitroaniline | 618871 | 0.0103 | | | 0.00717 | | | 0.00473 | | | 0.00479 | | | 0.00693 | | |
| 2,2AZOXY | 2,2AZOXY | 0.005 | | U | | | | | | | | | | | | |
| 4-Amino-2,6-dinitrotoluene | 19406510 | 0.0002 | | U |
| Ammonium picrate | 131748 | | | | | | | | | | | | | | | |
| TNX | 13980046 | | | | | | | 0.0002 | | U | 0.0002 | | U | 0.0002 | | U |
| DNX | DNX | | | | | | | | | | | | | 0.0005 | | U |
| MNX | MNX | | | | | | | 0.0002 | | U | 0.0002 | | U | 0.0002 | | U |
| HMX | 2691410 | 0.0148 | | | 0.014 | | | 0.011 | | | 0.0117 | | | 0.0145 | | |
| m-Nitrotoluene | 99081 | | | | | | | | | | | | | | | |
| MNHMX | MNHMX | | | | | | | | | | | | | | | |
| Nitrobenzene | 98953 | 0.0002 | | U |
| o-Nitrotoluene | 88722 | | | | | | | | | | | | | | | |
| Picric acid | 88891 | | | | | | | | | | | | | | | |
| p-Nitrotoluene | 99990 | | | | | | | | | | | | | | | |
| RDX | 121824 | 1.12 | | | 1.1 | | | 0.965 | | | 1.12 | | | 1.2 | | |
| Tetryl | 479458 | 0.0005 | | U |

(Page 71 of 81)

| | Sample ID | GO | 141 | | GO | 141 | | GO |)141 | | GO | 141 | | GO | 141 | |
|----------------------------|-----------------|---------|-------------|-------------|---------|-------------|-------------|---------|-------------|-------------|---------|-------------|-------------|---------|-------------|-------------|
| (| Collection Date | 8/18/ | 1997 | | 11/17 | 7/1997 | | 2/23/ | /1998 | | 5/18/ | 1998 | | 8/10/ | 1998 | |
| Sa | ample Purpose | RE | EG | | RI | ΞG | | RI | EG | | RE | EG | | RI | ∃G | |
| | Units | mç | g/L | | m | g/L | | m | g/L | | mç | g/L | | mç | g/L | |
| ANALYTE | CAS Number | Result | Lab Flag | Data Val |
| 1,3,5-Trinitrobenzene | 99354 | 1.62 | | | 1.591 | | | 1.67 | | | 1.66 | | | 1.66 | | |
| 1,3-Dinitrobenzene | 99650 | 0.124 | | | 0.123 | | | 0.127 | | | 0.122 | | | 0.127 | | |
| 4,4AZOXY | 4,4AZOXY | 0.005 | | U |
| 2,4,6-Trinitrotoluene | 118967 | 2.56 | | | 2.575 | | | 2.68 | | | 2.55 | | | 2.57 | | |
| 2,4-Diamino-6-nitrotoluene | 6629294 | 0.002 | | U | 0.002 | | U | 0.00917 | | | 0.002 | | U | 0.00532 | | |
| 2,4-Dinitrotoluene | 121142 | 0.461 | | | 0.453 | | | 0.473 | | | 0.456 | | | 0.464 | | |
| 2,6-Diamino-4-nitrotoluene | 59229753 | 0.001 | | U |
| 2,6-Dinitrotoluene | 606202 | 0.0002 | | U |
| 2-Amino-4,6-dinitrotoluene | 35572782 | 0.00164 | | | 0.0002 | | U | 0.00318 | | | 0.0101 | | | 0.00456 | | |
| 3,5-dinitroaniline | 618871 | 0.00659 | | | 0.00425 | | | 0.00481 | | | 0.00489 | | | 0.00385 | | |
| 2,2AZOXY | 2,2AZOXY | | | | | | | | | | | | | | | |
| 4-Amino-2,6-dinitrotoluene | 19406510 | 0.0002 | | U |
| Ammonium picrate | 131748 | | | | | | | | | | 0.456 | | | | | |
| TNX | 13980046 | 0.0002 | | U | 0.0002 | | U | 0.0002 | | U | | | | 0.0002 | | U |
| DNX | DNX | 0.0005 | | U | 0.0005 | | U | 0.0005 | | U | | | | 0.0005 | | U |
| MNX | MNX | 0.0002 | | U | 0.0002 | | U | 0.00118 | | | | | | 0.0002 | | U |
| HMX | 2691410 | 0.0167 | | | 0.0126 | | | 0.0148 | | | 0.0174 | | | 0.0172 | | |
| m-Nitrotoluene | 99081 | | | | | | | | | | | | | 0.0002 | | U |
| MNHMX | MNHMX | | | | | | | 0.0025 | | U | | | | 0.0025 | | U |
| Nitrobenzene | 98953 | 0.0002 | | U |
| o-Nitrotoluene | 88722 | | | | | | | | | | | | | 0.0002 | | U |
| Picric acid | 88891 | | | | | | | | | | | | | | | |
| p-Nitrotoluene | 99990 | | | | | | | | | | | | | 0.0002 | | U |
| RDX | 121824 | 1.42 | | | 1.222 | | | 1.33 | | | 1.3 | | | 1.24 | | |
| Tetryl | 479458 | 0.0005 | | U |

Table 5-1
Groundwater Analytical Results (Explosives Only)
Area P 3rd Five-Year Review
Louisiana Army Ammunition Plant
Doyline, Louisiana

(Page 72 of 81)

| | Sample ID | GO | 141 | | GO | 141 | | GO | 141 | | GO | 141 | | GO | 141 | |
|----------------------------|-----------------|--------|-------------|-------------|---------|-------------|-------------|---------|-------------|-------------|---------|-------------|-------------|---------|-------------|-------------|
| | Collection Date | 2/16/ | 1999 | | 5/24/ | /1999 | | 8/16/ | /1999 | | 2/7/2 | 2000 | | 5/15/ | 2000 | |
| Sa | ample Purpose | RI | ΞG | | RI | ΞG | | RE | EG | | RE | ΞG | | RI | ∃G | |
| | Units | m | g/L | | m | g/L | | m | g/L | | mç | g/L | | m | g/L | |
| ANALYTE | CAS Number | Result | Lab Flag | Data Val | Result | Lab Flag | Data Val | Result | Lab Flag | Data Val | Result | Lab Flag | Data Val | Result | Lab Flag | Data Val |
| 1,3,5-Trinitrobenzene | 99354 | 1.74 | | | 1.71 | | | 1.76 | | | 1.6 | | | 1.4 | | |
| 1,3-Dinitrobenzene | 99650 | 0.0908 | | | 0.128 | | | 0.119 | | | 0.0834 | | | 0.104 | | |
| 4,4AZOXY | 4,4AZOXY | 0.005 | | U | 0.005 | | U | 0.005 | | U | 0.005 | | U | 0.005 | | U |
| 2,4,6-Trinitrotoluene | 118967 | 2.53 | | | 3.26 | | | 2.95 | | | 1.98 | | | 2.59 | | |
| 2,4-Diamino-6-nitrotoluene | 6629294 | 0.002 | | U | 0.0094 | | | 0.002 | | U | 0.002 | | U | 0.00849 | | |
| 2,4-Dinitrotoluene | 121142 | 0.329 | | | 0.465 | | | 0.422 | | | 0.288 | | | 0.371 | | |
| 2,6-Diamino-4-nitrotoluene | 59229753 | 0.001 | | U | 0.00069 | | J | 0.001 | | U | 0.001 | | U | 0.001 | | U |
| 2,6-Dinitrotoluene | 606202 | 0.0002 | | U | 0.0002 | | U | 0.0002 | | U | 0.0002 | | U | 0.0002 | | U |
| 2-Amino-4,6-dinitrotoluene | 35572782 | 0.0002 | | U | 0.0002 | | U | 0.0002 | | U | 0.00136 | | | 0.0002 | | U |
| 3,5-dinitroaniline | 618871 | 0.0002 | | U | 0.00873 | | | 0.00755 | | | 0.0243 | | | 0.00501 | | |
| 2,2AZOXY | 2,2AZOXY | | | | | | | | | | | | | | | |
| 4-Amino-2,6-dinitrotoluene | 19406510 | 0.0002 | | U | 0.00196 | | | 0.0002 | | U | 0.0195 | | | 0.0002 | | U |
| Ammonium picrate | 131748 | 1.64 | | | | | | | | | | | | | | |
| TNX | 13980046 | 0.0002 | | U | 0.0002 | | U | 0.0002 | | U | 0.0002 | | U | 0.0002 | | U |
| DNX | DNX | 0.0005 | | U | 0.0005 | | U | 0.0005 | | U | 0.0005 | | U | 0.0005 | | U |
| MNX | MNX | 0.0002 | | U | 0.0002 | | U | 0.0002 | | U | 0.0002 | | U | 0.0002 | | U |
| HMX | 2691410 | 0.0136 | | | 0.0133 | | | 0.0155 | | | 0.00899 | | | 0.0128 | | |
| m-Nitrotoluene | 99081 | 0.0002 | | U | 0.0002 | | U | 0.0002 | | U | 0.0002 | | U | 0.0002 | | U |
| MNHMX | MNHMX | 0.0025 | | U | 0.0025 | | U | 0.0025 | | U | 0.0025 | | U | 0.0025 | | U |
| Nitrobenzene | 98953 | 0.0002 | | U | 0.0002 | | U | 0.0002 | | U | 0.0002 | | U | 0.0002 | | U |
| o-Nitrotoluene | 88722 | 0.0002 | | U | 0.0002 | | U | 0.0002 | | U | 0.0002 | | U | 0.0002 | | U |
| Picric acid | 88891 | | | | | | | | | | | | | | | |
| p-Nitrotoluene | 99990 | 0.0002 | | U | 0.0002 | | U | 0.0002 | | U | 0.0002 | | U | 0.0002 | | U |
| RDX | 121824 | 1.42 | | | 1.38 | | | 1.42 | | | 1.12 | | | 1.31 | | |
| Tetryl | 479458 | 0.0005 | | U | 0.0005 | | U | 0.0005 | | U | 0.0005 | | U | 0.0005 | | U |

(Page 73 of 81)

| | Sample ID | GO | 141 | | GO | 141 | |
|----------------------------|-----------------|---------|-------------|-------------|---------|-------------|-------------|---------|-------------|-------------|---------|-------------|-------------|--------|-------------|-------------|
| | Collection Date | 8/3/2 | 2000 | | 12/7/ | /2000 | | 3/5/2 | 2001 | | 5/25/ | 2001 | | 9/7/2 | 2001 | |
| Sa | ample Purpose | RI | ΞG | | RI | ΞG | | RE | EG | | RE | EG | | RI | ∃G | |
| | Units | m | g/L | | m | g/L | | m | g/L | | mç | g/L | | m | g/L | |
| ANALYTE | CAS Number | Result | Lab Flag | Data Val | Result | Lab Flag | Data Val |
| 1,3,5-Trinitrobenzene | 99354 | 1.66 | | | 1.08 | | | 1.22 | | | 1.61 | | | 1.18 | | |
| 1,3-Dinitrobenzene | 99650 | 0.108 | | | 0.109 | | | 0.124 | | | 0.118 | | | 0.095 | | |
| 4,4AZOXY | 4,4AZOXY | 0.005 | | U | 0.005 | | U |
| 2,4,6-Trinitrotoluene | 118967 | 2.34 | | | 1.97 | | | 1.45 | | | 2.15 | | | 1.51 | | |
| 2,4-Diamino-6-nitrotoluene | 6629294 | 0.0956 | | | 0.002 | | U | 0.002 | | U | 0.002 | | U | 0.002 | | U |
| 2,4-Dinitrotoluene | 121142 | 0.362 | | | 0.045 | | | 0.403 | | | 0.373 | | | 0.565 | | |
| 2,6-Diamino-4-nitrotoluene | 59229753 | 0.001 | | U | 0.001 | | U |
| 2,6-Dinitrotoluene | 606202 | 0.0002 | | U | 0.0002 | | U |
| 2-Amino-4,6-dinitrotoluene | 35572782 | 0.00512 | | | 0.0002 | | U | 0.0115 | | | 0.0062 | | | 0.0151 | | |
| 3,5-dinitroaniline | 618871 | 0.00906 | | | 0.00833 | | | 0.00864 | | | 0.00498 | | | 0.0142 | | |
| 2,2AZOXY | 2,2AZOXY | 0.005 | | U | 0.005 | | U | | | | | | | | | |
| 4-Amino-2,6-dinitrotoluene | 19406510 | 0.0134 | | | 0.0002 | | U | 0.0002 | | U | 0.0002 | | U | 0.0002 | | U |
| Ammonium picrate | 131748 | | | | | | | | | | | | | | | |
| TNX | 13980046 | 0.0002 | | U | 0.0002 | | U |
| DNX | DNX | 0.0005 | | U | 0.0005 | | U |
| MNX | MNX | 0.0002 | | U | 0.0002 | | U |
| HMX | 2691410 | 0.0108 | | | 0.0123 | | | 0.0167 | | | 0.0126 | | | 0.0552 | | |
| m-Nitrotoluene | 99081 | 0.0002 | | U | 0.0002 | | U |
| MNHMX | MNHMX | | | | | | | | | | | | | | | |
| Nitrobenzene | 98953 | 0.0002 | | U | 0.0002 | | U |
| o-Nitrotoluene | 88722 | 0.0002 | | U | 0.0002 | | U |
| Picric acid | 88891 | 1.01 | | | | | | | | | | | | 0.549 | | |
| p-Nitrotoluene | 99990 | 0.0002 | | U | 0.0002 | | U |
| RDX | 121824 | 1.24 | | | 0.961 | | | 1.21 | | | 1.45 | | | 1.21 | | |
| Tetryl | 479458 | 0.0005 | | U | 0.0005 | | U | 0.0005 | | U | 0.00591 | | | 0.0005 | | U |

(Page 74 of 81)

| | Sample ID | GO | 141 | | GO | 141 | | GO | 141 | |
|----------------------------|-----------------|--------|-------------|-------------|---------|-------------|-------------|--------|-------------|-------------|
| | Collection Date | 3/14/ | 2002 | | 6/11/ | 2002 | | 12/4 | /2004 | |
| S | ample Purpose | RE | ΞG | | RE | ΞG | | RI | EG | |
| | Units | mį | g/L | | mį | g/L | | m | g/L | |
| ANALYTE | CAS Number | Result | Lab Flag | Data Val | Result | Lab Flag | Data Val | Result | Lab Flag | Data Val |
| 1,3,5-Trinitrobenzene | 99354 | 1.52 | | | 1.32 | | | 1.6 | | |
| 1,3-Dinitrobenzene | 99650 | 0.094 | | | 0.074 | | | 0.065 | | J |
| 4,4AZOXY | 4,4AZOXY | 0.005 | | U | 0.005 | | U | | | |
| 2,4,6-Trinitrotoluene | 118967 | 1.86 | | | 1.66 | | | 2 | | |
| 2,4-Diamino-6-nitrotoluene | 6629294 | 0.002 | | U | 0.002 | | U | | | |
| 2,4-Dinitrotoluene | 121142 | 0.0002 | | U | 0.618 | | | 0.11 | | JP |
| 2,6-Diamino-4-nitrotoluene | 59229753 | 0.001 | | U | 0.001 | | U | | | |
| 2,6-Dinitrotoluene | 606202 | 0.0002 | | U | 0.0002 | | U | 0.5 | | U |
| 2-Amino-4,6-dinitrotoluene | 35572782 | 0.0002 | | U | 0.00506 | | | 0.3 | | U |
| 3,5-dinitroaniline | 618871 | 0.005 | | U | 0.0052 | | | | | |
| 2,2AZOXY | 2,2AZOXY | | | | 0.005 | | | | | |
| 4-Amino-2,6-dinitrotoluene | 19406510 | 0.0002 | | U | 0.0002 | | U | 0.5 | | U |
| Ammonium picrate | 131748 | | | | | | | | | |
| TNX | 13980046 | 0.0002 | | U | 0.0002 | | U | | | |
| DNX | DNX | 0.0005 | | U | 0.0005 | | U | | | |
| MNX | MNX | 0.0002 | | U | 0.0002 | | U | | | |
| HMX | 2691410 | 0.0157 | | | 0.0171 | | | 0.34 | | J |
| m-Nitrotoluene | 99081 | 0.0002 | | U | 0.0002 | | U | 0.5 | | U |
| MNHMX | MNHMX | | | | | | | | | |
| Nitrobenzene | 98953 | 0.0002 | | U | 0.0002 | | U | 0.3 | | U |
| o-Nitrotoluene | 88722 | 0.0002 | | U | 0.0002 | | U | 0.5 | | U |
| Picric acid | 88891 | 0.0905 | | | | | | | | |
| p-Nitrotoluene | 99990 | 0.0002 | | U | 0.0002 | | U | 0.5 | | U |
| RDX | 121824 | 1.34 | | | NA | | | 1.3 | | Р |
| Tetryl | 479458 | 0.0005 | | U | 0.0005 | | | 0.5 | | U |

(Page 75 of 81)

| | Sample ID | GO | 168 | | GO | 168 | | GO | 168 | | GO | 168 | | GC | 168 | |
|----------------------------|-----------------|--------|-------------|-------------|---------|-------------|-------------|---------|-------------|-------------|---------|-------------|-------------|---------|-------------|-------------|
| | Collection Date | 9/29/ | /1990 | | 2/28/ | 1996 | | 3/26/ | /1996 | | 4/30/ | /1996 | | 5/29 | /1996 | |
| (| Sample Purpose | RI | EG | | RE | EG . | | RI | EG | | RE | ΞG | | RI | ΞG | |
| | Units | m | g/L | | mç | g/L | | m | g/L | | mç | g/L | | m | g/L | |
| ANALYTE | CAS Number | Result | Lab Flag | Data Val | Result | Lab Flag | Data Val | Result | Lab Flag | Data Val | Result | Lab Flag | Data Val | Result | Lab Flag | Data Val |
| 1,3,5-Trinitrobenzene | 99354 | 0.1 | | | 0.209 | | | 0.223 | | | 0.144 | | | 0.191 | | |
| 1,3-Dinitrobenzene | 99650 | 0.11 | | | 0.104 | | | 0.114 | | | 0.0884 | | | 0.102 | | |
| 4,4AZOXY | 4,4AZOXY | | | | 0.005 | | U |
| 2,4,6-Trinitrotoluene | 118967 | 0.61 | | | 1.72 | | | 2.52 | | | 2.35 | | | 1.78 | | |
| 2,4-Diamino-6-nitrotoluene | 6629294 | | | | 0.002 | | U | 0.002 | | U | 0.00256 | | | 0.002 | | U |
| 2,4-Dinitrotoluene | 121142 | 0.39 | | | 0.43 | | | 0.404 | | | 0.367 | | | 0.432 | | |
| 2,6-Diamino-4-nitrotoluene | 59229753 | | | | 0.001 | | U |
| 2,6-Dinitrotoluene | 606202 | 0.029 | | U | 0.0002 | | U |
| 2-Amino-4,6-dinitrotoluene | 35572782 | | | | 0.0002 | | U | 0.00054 | | | 0.00153 | | | 0.00171 | | |
| 3,5-dinitroaniline | 618871 | | | | 0.0002 | | U | 0.00574 | | | 0.00504 | | | 0.00748 | | |
| 2,2AZOXY | 2,2AZOXY | | | | | | | | | | 0.005 | | U | 0.005 | | U |
| 4-Amino-2,6-dinitrotoluene | 19406510 | | | | 0.0002 | | U |
| Ammonium picrate | 131748 | | | | 2.32 | | | | | | | | | | | |
| TNX | 13980046 | | | | | | | | | | | | | | | |
| DNX | DNX | | | | | | | | | | | | | | | |
| MNX | MNX | | | | | | | | | | | | | | | |
| HMX | 2691410 | 0.0161 | | | 0.00515 | | | 0.0002 | | U | 0.00155 | | | 0.00314 | | |
| m-Nitrotoluene | 99081 | | | | | | | | | | | | | | | |
| MNHMX | MNHMX | | | | | | | | | | | | | | | |
| Nitrobenzene | 98953 | 0.22 | | | 0.0002 | | U |
| o-Nitrotoluene | 88722 | | | | | | | | | | | | | | | |
| Picric acid | 88891 | | | | | | | | | | | | | | | |
| p-Nitrotoluene | 99990 | | | | | | | | | | | | | | | |
| RDX | 121824 | 1.5 | | | 0.425 | | | 0.386 | | | 0.358 | | | 0.4 | | |
| Tetryl | 479458 | 0.014 | | U | 0.0005 | | U |

(Page 76 of 81)

| | Sample ID | GO | 168 | | GO | 168 | | GC | 168 | | GO | 168 | | GO | 168 | |
|----------------------------|-----------------|---------|-------------|-------------|---------|-------------|-------------|---------|-------------|-------------|---------|-------------|-------------|---------|-------------|-------------|
| | Collection Date | 6/24 | /1996 | | 7/29/ | 1996 | | 11/5 | /1996 | | 2/24/ | /1997 | | 6/1/ | 1997 | |
| S | Sample Purpose | RI | EG | | RE | G | | RI | EG | | RE | ΞG | | RI | ∃G | |
| | Units | m | g/L | | mç | g/L | | m | g/L | | mç | g/L | | m | g/L | |
| ANALYTE | CAS Number | Result | Lab Flag | Data Val |
| 1,3,5-Trinitrobenzene | 99354 | 0.175 | | | 0.213 | | | 0.221 | | | 0.174 | | | 0.189 | | |
| 1,3-Dinitrobenzene | 99650 | 0.103 | | | 0.121 | | | 0.11 | | | 0.0972 | | | 0.119 | | |
| 4,4AZOXY | 4,4AZOXY | 0.005 | | U |
| 2,4,6-Trinitrotoluene | 118967 | 1.79 | | | 1.92 | | | 1.89 | | | 2 | | | 1.99 | | |
| 2,4-Diamino-6-nitrotoluene | 6629294 | 0.002 | | U |
| 2,4-Dinitrotoluene | 121142 | 0.392 | | | 0.49 | | | 0.414 | | | 0.37 | | | 0.476 | | |
| 2,6-Diamino-4-nitrotoluene | 59229753 | 0.001 | | U |
| 2,6-Dinitrotoluene | 606202 | 0.0002 | | U |
| 2-Amino-4,6-dinitrotoluene | 35572782 | 0.00144 | | | 0.0002 | | U | 0.00393 | | | 0.0002 | | U | 0.0002 | | U |
| 3,5-dinitroaniline | 618871 | 0.00549 | | | 0.00429 | | | 0.00405 | | | 0.0036 | | | 0.00711 | | |
| 2,2AZOXY | 2,2AZOXY | 0.005 | | U | | | | | | | | | | | | |
| 4-Amino-2,6-dinitrotoluene | 19406510 | 0.0002 | | U |
| Ammonium picrate | 131748 | | | | | | | | | | | | | | | |
| TNX | 13980046 | | | | | | | 0.0002 | | U | 0.0002 | | U | 0.0002 | | U |
| DNX | DNX | | | | | | | | | | | | | 0.0005 | | U |
| MNX | MNX | | | | | | | 0.0002 | | U | 0.0002 | | U | 0.0002 | | U |
| HMX | 2691410 | 0.00487 | | | 0.00401 | | | 0.00315 | | | 0.00374 | | | 0.00746 | | |
| m-Nitrotoluene | 99081 | | | | | | | | | | | | | | | |
| MNHMX | MNHMX | | | | | | | | | | | | | | | |
| Nitrobenzene | 98953 | 0.0002 | | U |
| o-Nitrotoluene | 88722 | | | | | | | | | | | | | | | |
| Picric acid | 88891 | | | | | | | | | | | | | | | |
| p-Nitrotoluene | 99990 | | | | | | | | | | | | | | | |
| RDX | 121824 | 0.436 | | | 0.484 | | | 0.455 | | | 0.496 | | | 0.503 | | |
| Tetryl | 479458 | 0.0005 | | U |

(Page 77 of 81)

| | Sample ID | GO | 168 | | GO | 168 | | GC | 168 | | GO | 168 | | GO | 168 | |
|----------------------------|-----------------|---------|-------------|-------------|---------|-------------|-------------|---------|-------------|-------------|---------|-------------|-------------|---------|-------------|-------------|
| | Collection Date | 8/18/ | /1997 | | 11/17 | /1997 | | 2/23 | /1998 | | 5/18/ | /1998 | | 8/10/ | 1998 | |
| S | Sample Purpose | RI | EG | | RE | G | | RI | EG | | RE | ΞG | | RI | ∃G | |
| | Units | m | g/L | | mç | g/L | | m | g/L | | mç | g/L | | m | g/L | |
| ANALYTE | CAS Number | Result | Lab Flag | Data Val |
| 1,3,5-Trinitrobenzene | 99354 | 0.208 | | | 0.199 | | | 0.201 | | | 0.191 | | | 0.204 | | |
| 1,3-Dinitrobenzene | 99650 | 0.119 | | | 0.116 | | | 0.118 | | | 0.107 | | | 0.117 | | |
| 4,4AZOXY | 4,4AZOXY | 0.005 | | U |
| 2,4,6-Trinitrotoluene | 118967 | 1.98 | | | 2.05 | | | 1.96 | | | 2.04 | | | 2.03 | | |
| 2,4-Diamino-6-nitrotoluene | 6629294 | 0.002 | | U | 0.00856 | | |
| 2,4-Dinitrotoluene | 121142 | 0.456 | | | 0.45 | | | 0.452 | | | 0.418 | | | 0.445 | | |
| 2,6-Diamino-4-nitrotoluene | 59229753 | 0.001 | | U |
| 2,6-Dinitrotoluene | 606202 | 0.0002 | | U |
| 2-Amino-4,6-dinitrotoluene | 35572782 | 0.0002 | | U | 0.0002 | | U | 0.00385 | | | 0.0002 | | U | 0.0002 | | U |
| 3,5-dinitroaniline | 618871 | 0.00458 | | | 0.00327 | | | 0.00447 | | | 0.00365 | | | 0.00252 | | |
| 2,2AZOXY | 2,2AZOXY | | | | | | | | | | | | | | | |
| 4-Amino-2,6-dinitrotoluene | 19406510 | 0.0002 | | U |
| Ammonium picrate | 131748 | | | | | | | | | | 0.179 | | | | | |
| TNX | 13980046 | 0.0002 | | U | 0.0002 | | U | 0.0002 | | U | | | | 0.0002 | | U |
| DNX | DNX | 0.0005 | | U | 0.0005 | | U | 0.0005 | | U | | | | 0.0005 | | U |
| MNX | MNX | 0.0002 | | U | 0.0002 | | U | 0.0002 | | U | | | | 0.0002 | | U |
| HMX | 2691410 | 0.00374 | | | 0.00438 | | | 0.00488 | | | 0.00929 | | | 0.00947 | | |
| m-Nitrotoluene | 99081 | | | | | | | | | | | | | 0.0002 | | U |
| MNHMX | MNHMX | | | | | | | 0.0025 | | U | | | | 0.0025 | | U |
| Nitrobenzene | 98953 | 0.0002 | | U |
| o-Nitrotoluene | 88722 | | | | | | | | | | | | | 0.0002 | | U |
| Picric acid | 88891 | | | | | | | | | | | | | | | |
| p-Nitrotoluene | 99990 | | | | | | | | | | | | | 0.0002 | | U |
| RDX | 121824 | 0.685 | | | 0.54 | | | 0.54 | | | 2.81 | | | 0.661 | | |
| Tetryl | 479458 | 0.0005 | | U |

(Page 78 of 81)

| | Sample ID | GO | 168 | |
|----------------------------|-----------------|---------|-------------|-------------|---------|-------------|-------------|---------|-------------|-------------|---------|-------------|-------------|---------|-------------|-------------|
| | Collection Date | 2/16 | /1999 | | 5/24/ | 1999 | | 8/16/ | /1999 | | 2/7/2 | 2000 | | 12/7/ | /2000 | |
| 5 | Sample Purpose | RI | EG | | RE | EG . | | RI | EG | | RE | ΞG | | RI | ΞG | |
| | Units | m | g/L | | mç | g/L | | m | g/L | | mç | g/L | | m | g/L | |
| ANALYTE | CAS Number | Result | Lab Flag | Data Val |
| 1,3,5-Trinitrobenzene | 99354 | 0.147 | | | 0.23 | | | 0.231 | | | 0.256 | | | 0.242 | | |
| 1,3-Dinitrobenzene | 99650 | 0.0881 | | | 0.129 | | | 0.122 | | | 0.131 | | | 0.135 | | |
| 4,4AZOXY | 4,4AZOXY | 0.005 | | U |
| 2,4,6-Trinitrotoluene | 118967 | 1.95 | | | 3.28 | | | 2.69 | | | 2.8 | | | 1.92 | | |
| 2,4-Diamino-6-nitrotoluene | 6629294 | 0.002 | | U | 0.0123 | | | 0.002 | | U | 0.002 | | U | 0.002 | | U |
| 2,4-Dinitrotoluene | 121142 | 0.346 | | | 0.507 | | | 0.452 | | | 0.494 | | | 0.0463 | | |
| 2,6-Diamino-4-nitrotoluene | 59229753 | 0.001 | | U | 0.0011 | | | 0.001 | | U | 0.001 | | U | 0.001 | | U |
| 2,6-Dinitrotoluene | 606202 | 0.0002 | | U |
| 2-Amino-4,6-dinitrotoluene | 35572782 | 0.0002 | | U | 0.00261 | | | 0.0002 | | U | 0.0048 | | | 0.0002 | | U |
| 3,5-dinitroaniline | 618871 | 0.0002 | | U | 0.00527 | | | 0.00617 | | | 0.00388 | | | 0.00746 | | |
| 2,2AZOXY | 2,2AZOXY | | | | | | | | | | | | | 0.005 | | U |
| 4-Amino-2,6-dinitrotoluene | 19406510 | 0.0002 | | U |
| Ammonium picrate | 131748 | 1.72 | | | | | | | | | | | | | | |
| TNX | 13980046 | 0.0002 | | U |
| DNX | DNX | 0.0005 | | U |
| MNX | MNX | 0.0002 | | U |
| HMX | 2691410 | 0.00634 | | | 0.0075 | | | 0.00686 | | | 0.00698 | | | 0.00724 | | |
| m-Nitrotoluene | 99081 | 0.0002 | | U |
| MNHMX | MNHMX | 0.0025 | | U | | | |
| Nitrobenzene | 98953 | 0.0002 | | U |
| o-Nitrotoluene | 88722 | 0.0002 | | U |
| Picric acid | 88891 | | | | | | | | | | | | | | | |
| p-Nitrotoluene | 99990 | 0.0002 | | U |
| RDX | 121824 | 0.528 | | | 0.669 | | | 0.664 | | | 0.745 | | | 0.606 | | |
| Tetryl | 479458 | 0.0005 | | U |

(Page 79 of 81)

| | Sample ID | GO | 168 | | GO | 168 | |
|----------------------------|-----------------|---------|-------------|-------------|---------|-------------|-------------|---------|-------------|-------------|---------|-------------|-------------|--------|-------------|-------------|
| | Collection Date | 5/15/ | /2000 | | 8/3/2 | 2000 | | 3/5/2 | 2001 | | 5/25/ | 2001 | | 9/7/ | 2001 | |
| 5 | Sample Purpose | RI | ΞG | | RE | EG . | | RI | EG | | RE | ΞG | | RI | ΞG | |
| | Units | m | g/L | | mç | g/L | | m | g/L | | mç | g/L | | m | g/L | |
| ANALYTE | CAS Number | Result | Lab Flag | Data Val | Result | Lab Flag | Data Val |
| 1,3,5-Trinitrobenzene | 99354 | 0.0562 | | | 0.192 | | | 0.149 | | | 0.243 | | | 0.269 | | |
| 1,3-Dinitrobenzene | 99650 | 0.0314 | | | 0.108 | | | 0.0851 | | | 0.114 | | | 0.121 | | |
| 4,4AZOXY | 4,4AZOXY | 0.005 | | U | 0.005 | | U |
| 2,4,6-Trinitrotoluene | 118967 | 0.537 | | | 1.57 | | | 0.791 | | | 1.87 | | | 1.74 | | |
| 2,4-Diamino-6-nitrotoluene | 6629294 | 0.00173 | | J | 0.145 | | | 0.0101 | | | 0.002 | | U | 0.002 | | U |
| 2,4-Dinitrotoluene | 121142 | 0.00981 | | | 0.351 | | | 0.287 | | | 0.328 | | | 0.0002 | | U |
| 2,6-Diamino-4-nitrotoluene | 59229753 | 0.00205 | | | 0.001 | | U | 0.001 | | U | 0.001 | | U | 0.001 | | U |
| 2,6-Dinitrotoluene | 606202 | 0.0002 | | U | 0.0002 | | U |
| 2-Amino-4,6-dinitrotoluene | 35572782 | 0.00145 | | | 0.00843 | | | 0.00115 | | | 0.00318 | | | 0.0002 | | U |
| 3,5-dinitroaniline | 618871 | 0.00192 | | | 0.00502 | | | 0.00686 | | | 0.00204 | | | 0.0031 | | |
| 2,2AZOXY | 2,2AZOXY | | | | 0.005 | | U | | | | | | | | | |
| 4-Amino-2,6-dinitrotoluene | 19406510 | 0.0002 | | U | 0.0002 | | U |
| Ammonium picrate | 131748 | | | | | | | | | | | | | | | |
| TNX | 13980046 | 0.0002 | | U | 0.0002 | | U |
| DNX | DNX | 0.0005 | | U | 0.0005 | | U |
| MNX | MNX | 0.0002 | | U | 0.002 | | U | 0.0002 | | U | 0.0002 | | U | 0.0002 | | U |
| HMX | 2691410 | 0.00178 | | | 0.00479 | | | 0.00672 | | | 0.00501 | | | 0.015 | | |
| m-Nitrotoluene | 99081 | 0.0002 | | U | 0.0002 | | U |
| MNHMX | MNHMX | 0.0025 | | U | | | | | | | | | | | | |
| Nitrobenzene | 98953 | 0.0002 | | U | 0.0002 | | U |
| o-Nitrotoluene | 88722 | 0.0002 | | U | 0.0002 | | U |
| Picric acid | 88891 | | | | 1.11 | | | | | | | | | 0.852 | | |
| p-Nitrotoluene | 99990 | 0.0002 | | U | 0.0002 | | U |
| RDX | 121824 | 0.225 | | | 0.659 | | | 0.343 | | | 0.664 | | | 0.817 | | |
| Tetryl | 479458 | 0.0005 | | U | 0.0005 | | U | 0.0005 | | U | 0.00422 | | | 0.0005 | | U |

(Page 80 of 81)

| | Sample ID | GO | 168 | | GO | 168 | | GO | 168 | |
|----------------------------|-----------------|--------|-------------|-------------|--------|-------------|-------------|---------|-------------|-------------|
| | Collection Date | 3/14/ | 2002 | | 6/11/ | 2002 | | 12/4 | /2004 | |
| | Sample Purpose | RE | ΞG | | RE | G | | RI | EG | |
| | Units | mį | g/L | | mç | g/L | | m | g/L | |
| ANALYTE | CAS Number | Result | Lab Flag | Data Val | Result | Lab Flag | Data Val | Result | Lab Flag | Data Val |
| 1,3,5-Trinitrobenzene | 99354 | 0.022 | | | 0.267 | | | 0.0006 | | |
| 1,3-Dinitrobenzene | 99650 | 0.015 | | | 0.116 | | | 0.0003 | | U |
| 4,4AZOXY | 4,4AZOXY | 0.005 | | U | 0.005 | | U | | | |
| 2,4,6-Trinitrotoluene | 118967 | 0.209 | | | 1.94 | | | 0.0038 | | |
| 2,4-Diamino-6-nitrotoluene | 6629294 | 0.002 | | U | 0.002 | | U | | | |
| 2,4-Dinitrotoluene | 121142 | 0.0002 | | U | 0.535 | | | 0.00012 | | JP |
| 2,6-Diamino-4-nitrotoluene | 59229753 | 0.001 | | U | 0.001 | | U | | | |
| 2,6-Dinitrotoluene | 606202 | 0.0002 | | U | 0.556 | | | 0.0005 | | U |
| 2-Amino-4,6-dinitrotoluene | 35572782 | 0.0002 | | U | 0.0002 | | U | 0.0019 | | |
| 3,5-dinitroaniline | 618871 | 0.005 | | U | 0.005 | | U | | | |
| 2,2AZOXY | 2,2AZOXY | | | | 0.005 | | U | | | |
| 4-Amino-2,6-dinitrotoluene | 19406510 | 0.0002 | | U | 0.0002 | | U | 0.002 | | |
| Ammonium picrate | 131748 | | | | | | | | | |
| TNX | 13980046 | 0.0002 | | U | 0.0002 | | U | | | |
| DNX | DNX | 0.0005 | | U | 0.0005 | | U | | | |
| MNX | MNX | 0.0002 | | U | 0.0002 | | U | | | |
| HMX | 2691410 | 0.0002 | | U | 0.0147 | | | 0.0016 | | |
| m-Nitrotoluene | 99081 | 0.0002 | | U | 0.0002 | | U | 0.0005 | | U |
| MNHMX | MNHMX | | | | | | | | | |
| Nitrobenzene | 98953 | 0.0002 | | U | 0.0002 | | U | 0.0003 | | U |
| o-Nitrotoluene | 88722 | 0.0002 | | U | 0.0002 | | U | 0.0005 | | U |
| Picric acid | 88891 | 0.219 | | | | | | | | |
| p-Nitrotoluene | 99990 | 0.0002 | | U | 0.0002 | | U | 0.0005 | | U |
| RDX | 121824 | 0.119 | | | 0.745 | | | 0.019 | | |
| Tetryl | 479458 | 0.0005 | | U | 0.0005 | | | 0.0005 | | U |

Table 5-1

Groundwater Analytical Results (Explosives Only) Area P 3rd Five-Year Review Louisiana Army Ammunition Plant Doyline, Louisiana


(Page 81 of 81)

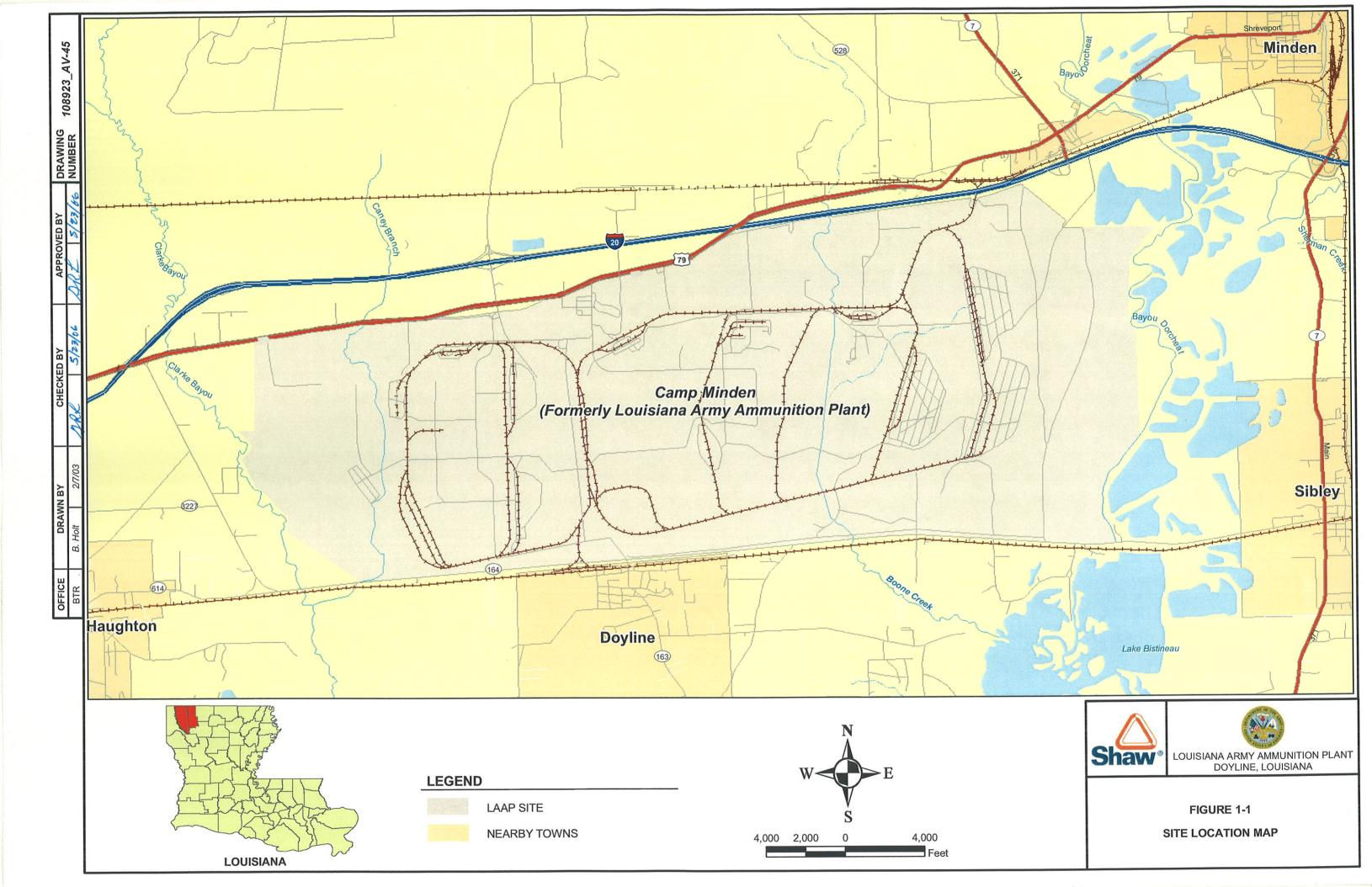
Notes:

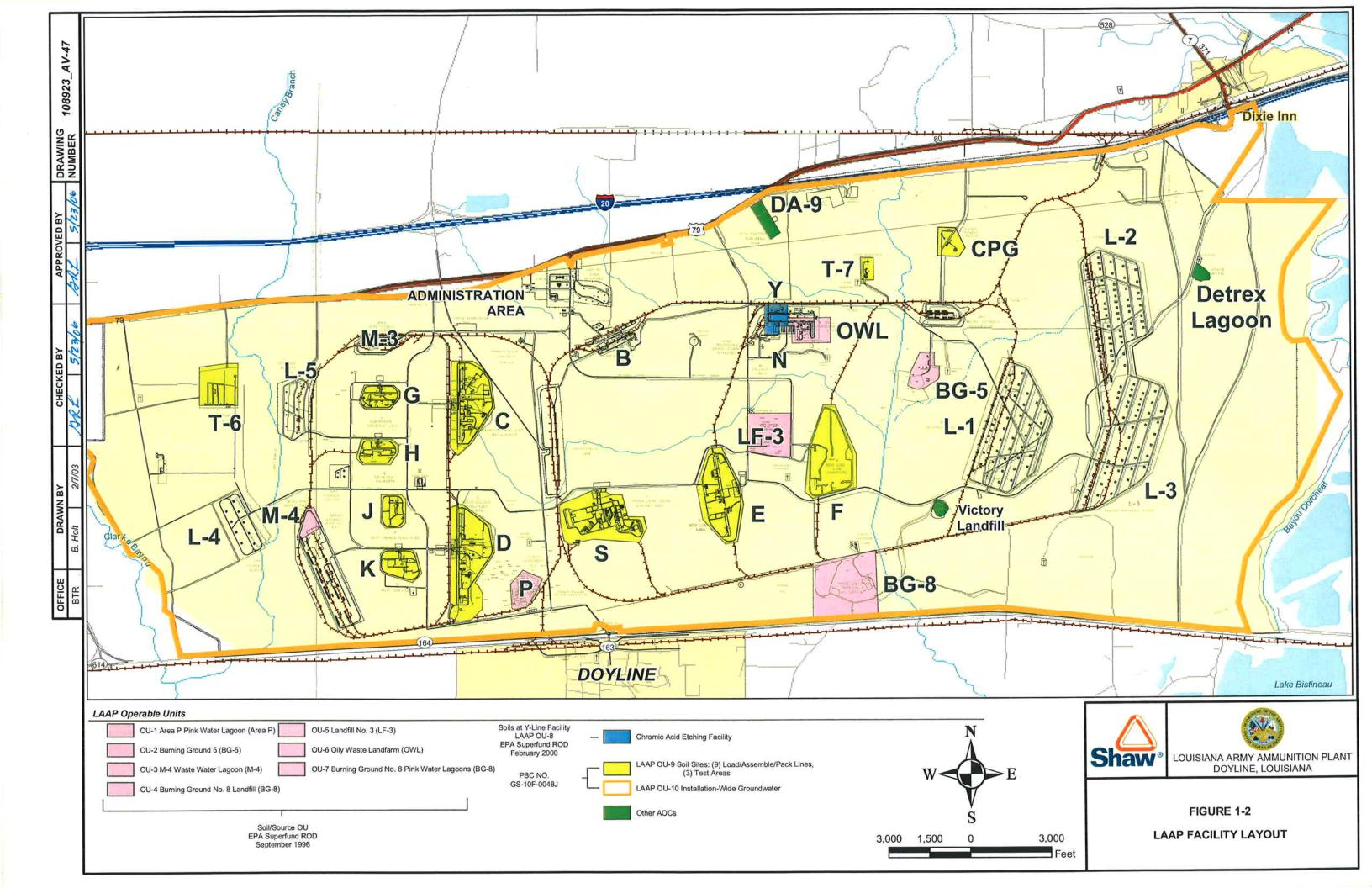
4,4AZOXY = 2,2',6,6'-Tetranitro-4,4'-azoxytoluene
2,2AZOXY = 4,4',6,6'-Tetranitro-2,2'-azoxytoluene
TNX = Hexahydro-1,3,5-trinitroso-1,3,5-triazine
DNX = Hexahydro-1,3-dinitroso-5-dinitro-1,3,5-triazine
MNX = Hexahydro-1-nitroso-3,5-dinitro-1,3,5-triazine
MNHMX = Mononitroso-octahydro-1,3,5,7-tetranitro-1,3,5,7-tetrazocine

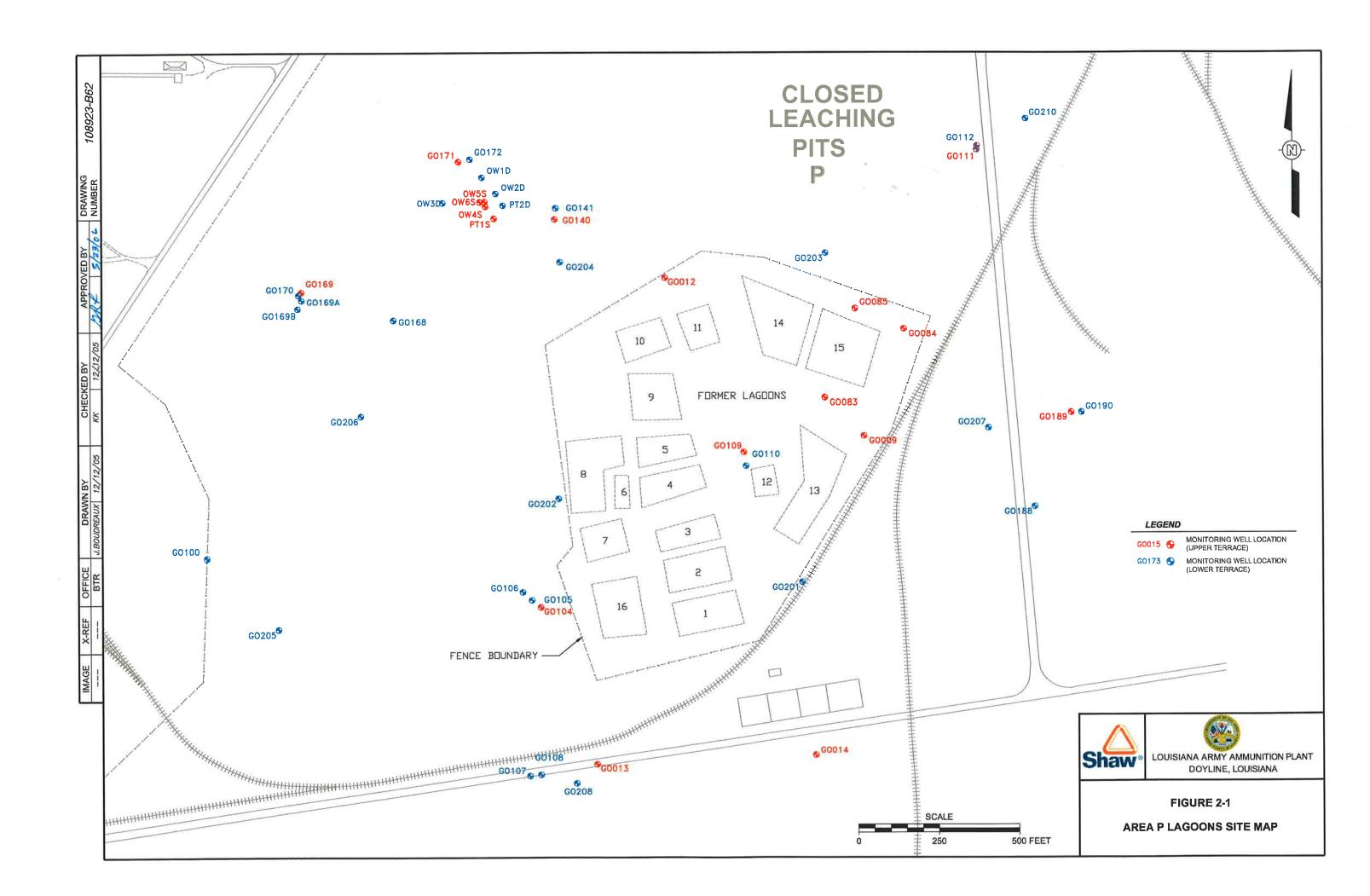
mg/L = milligrams per liter CAS = Chemical Abstracts Society

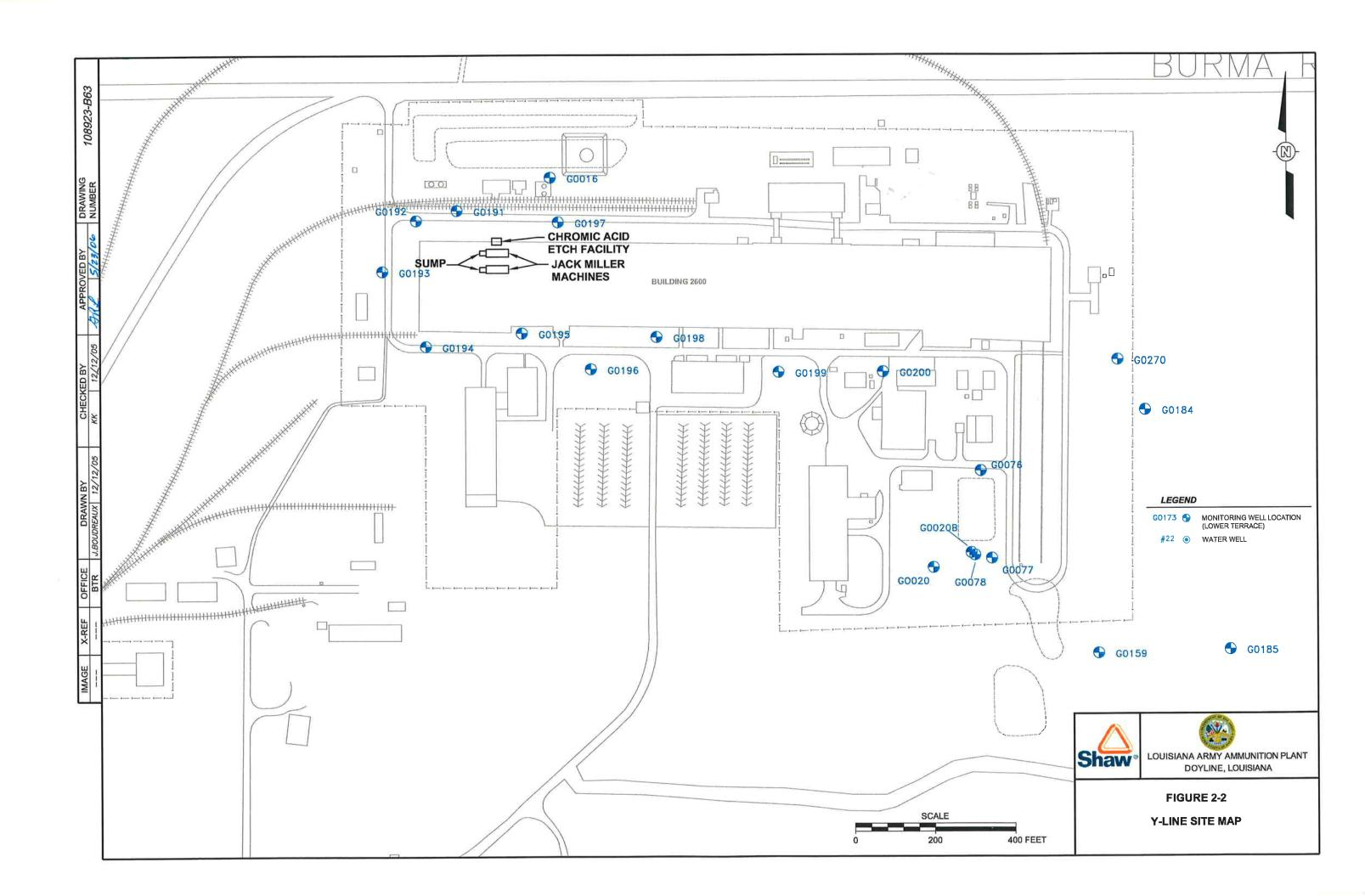
Data Validation Qualifiers:
U = non detect at reporting limit
J = estimated concentration
B = constituent reported in laboratory blank

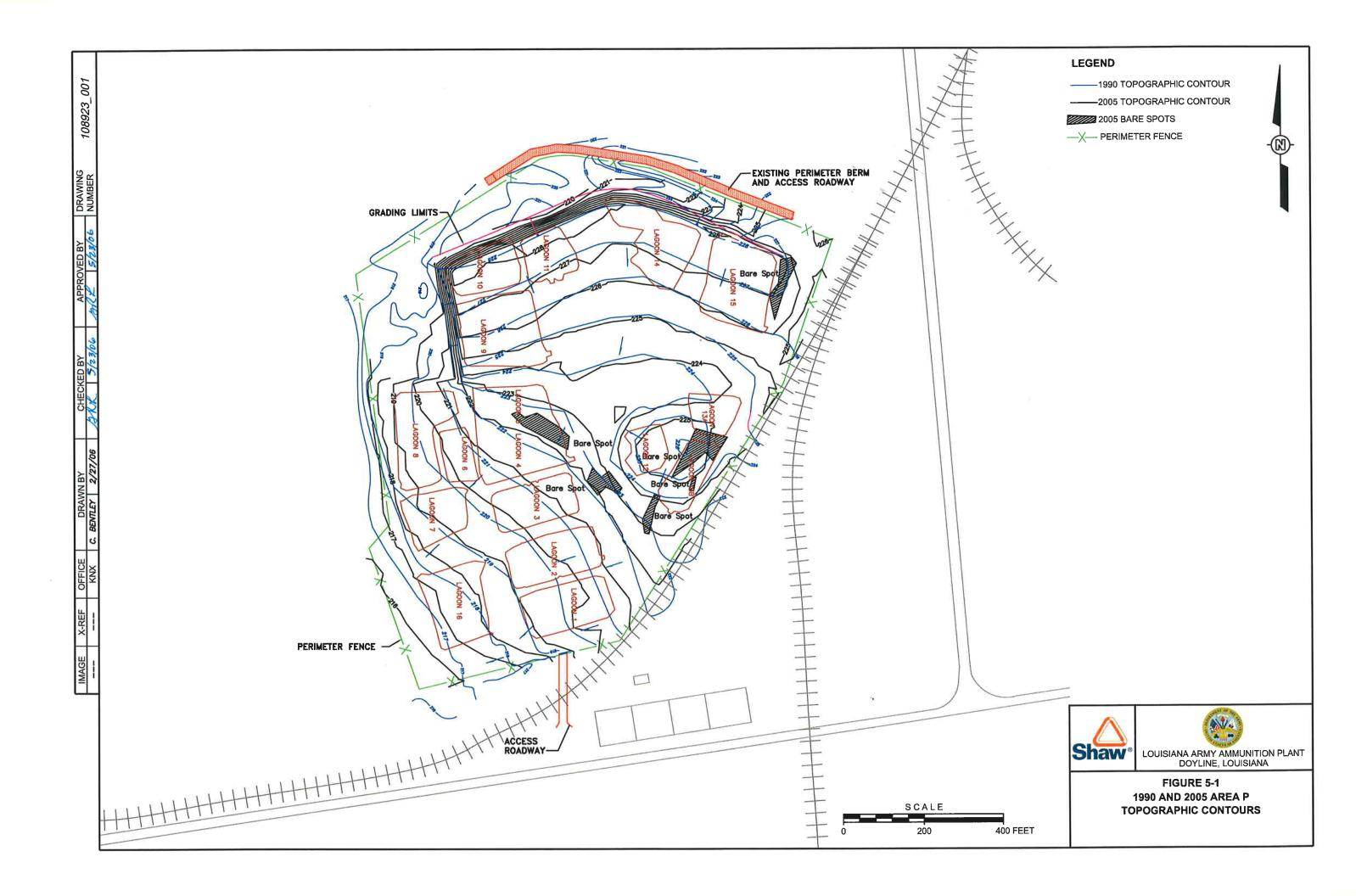












Appendix A Responsiveness Summary

Responsiveness Summary

LAAP community participation consists of a Technical Review Committee (TRC), public meetings, and public notices. The TRC has held meetings, on an as-needed basis, of community members, the EPA, LDEQ, and the Army with open public participation. A Community Involvement Plan Update (Shaw 2005a) for LAAP provides detailed information on community participation for the installation restoration program. The information repositories for public access to the administrative record files for LAAP are at the Army Environmental Center and at Camp Minden.

In accordance with Sections 113 and 117 of CERCLA, the Army provided public notice that it was performing a five year review of the Soil/Source OU and Y-Line Chromic Acid Etching Facility. The notice was run in the Minden Herald Press from February 13 through February 15, 2006. The text of the notice is presented below. To date (May 23, 2006), the Army has not received any expressed or written comments, concerns, or questions from the public.

EPA has provided comments on the draft final Five Year Review Report. A response to the EPA's comments are provided in Appendix B (Responses To Reviewers Comments) and the responses have been incorporated in the final Five Year Review Report. No other comments have been received.

Transcript of Public Notice Ran in the Minden Press Herald From February 13 -15, 2006

Public Notice
Five-Year Review of the Soil/Source OU and
Y-Line Chromic Acid Etching Facility
Louisiana Army Ammunition Plant

February 2006

A review of the environmental restoration at the Soil/Source Operable Unit (OU) (includes study areas Area P, Burning Ground (BG) No. 5, Landfill No. 3, Oily Waste Landfarm, BG-8 Landfill, BG-8 Lagoon, and Manufacturing Area M-4 Lagoon) and Y-Line Chromic Acid Etching Facility, located on the Louisiana Army Ammunition Plant (LAAP), is required by federal law every five years to ensure the protection of human health and the environment. Information generated for the Soil/Source OU will be for the Third Five-Year Review and information obtained for the Y-Line Facility will be for the First Five-Year Review. This Public Notice serves as the announcement that the review for both areas is in progress and the final report will be available at LAAP when it is complete. Any interested parties are invited to contact Doyle Williams at (318) 382-4205 to provide current information and/or concerns.

Appendix B Responses to Reviewer Comments

APPENDIX B RESPONSE TO TECHNICAL REVIEW OF DRAFT FINAL THIRD FIVE-YEAR REVIEW LAAPOU-1 and FIRST FIVE-YEAR REVIEW LAAPOU-8 REPORT

LOUISIANA ARMY AMMUNITION PLANT DOYLINE, LOUISIANA

The comments below are the result of a review of the Draft Final Third Five-Year Review LAAPOU-1 and First Five-Year Review LAAPOU-8 Report (report) for the Louisiana Army Ammunition Plant in Doyline, Louisiana.

2.1.8 Preliminary Investigations, Page 2-10, ending paragraph from Page 2-9.

The report describes a "no further action" Record of Decision (ROD). This should be changed to "limited action" since some additional action was required for Operable Unit 1 (OU-1) (Area P).

Response to Comment in Section 2.1.8

Not sure what the "limited action" that is being referred to. As stated in the ROD for OU-1, "the selected remedy for the Soil/Source OU is No Further Action for each of the seven study areas." (ESE, 1996). Area P is one of the seven areas in OU-1.

4.3 Site Inspection, Page 4-3, Paragraph 1.

The report uses the phrase "No Further Action requirements." It is suggested to change the word "requirements" to "remedy."

Response to Comment in Section 4.4 (page 4-3)

The phrase will be revised to read "No Further Action remedy."

5.5.2 Groundwater Sampling Results, Pages 5-5 & 5-6.

The end of Page 5-5 and continuing onto Page 5-6 indicates that the increasing trend in explosives in the Lower Terrace groundwater is from infiltration from the Upper Terrace groundwater. However, it appears that the concentrations in the Lower Terrace are higher than those in the Upper Terrace (see wells G0109 vs. G0110 and G0140 vs. G0141 in Appendix F). It is unclear and should be explained how the higher concentration could occur in the Lower Terrace under this scenario.

Response to Comment in Section 5.5.3 (pages 5-5 & 5-6)

Wells GO109 and GO110 and GO140 and GO141 are well pairs located in the Upper and Lower Terraces respectively, and located near the center of the former pit and the northwest perimeter, respectively. As seen in the concentration trend graphs in Appendix F for the constituents RDX, HMX, and TNT, the initial concentrations were higher in the Upper Terrace wells (GO109, GO140) than in the Lower Terrace wells (GO110, GO141). Additionally, the Upper Terrace wells are exhibiting decreasing trends in concentration while the Lower Terrace wells are showing increasing trend. This was predicted in the fate and transport groundwater modeling performed in the "Follow-On Remedial Investigation for Soils and the Site-wide Groundwater Operable Units" (Shaw, 2005) Vol.1, Appendix I, which shows migration(not infiltration) downward from the Upper Unit to the Lower Unit as a result of hydraulic connection between the two units which in this area are separated by silty clays and sometimes are directly connected. This results in decreases in concentration in the Upper Unit and increases in the Lower Unit. Note that the model also predicted lateral migration in the Lower Unit which is not being seen in the data. This is probably a result of the model excluding the effects of constituent degradation. The paragraph will be revised to include this explanation and reference to the groundwater model.

5.6.1 Technical Assessment Question A, Page 5-7, Paragraph 1.

In the middle of the paragraph, the report references Appendix E. The text should be changed to reference Appendix F. In addition, this paragraph contains the same conclusion that the Lower Terrace groundwater concentrations are a result of groundwater migration from the Upper Terrace. It is unclear and should be explained how lower concentrations in the Upper Terrace groundwater could cause the higher concentration in the Lower Terrace.

Response to Comment in Section 5.6.1

The reference to Appendix E will be revised to reference F. A reference to the explanation proposed for page 5-6 will be included.

8.0 Statement of Protectiveness, Page 8-1, Paragraph 2.

The last part of the first sentence, "...but an increase of concentrations in the Lower Terrace aquifer." should be deleted. The increase does not support the conclusion that the clay cap prevents migration of precipitation. The text on the increased concentrations in the Lower Terrace aquifer could be placed before the last sentence.

Response to Comment in Section 8.0

The remedial action in the Area P lagoons allowed up to 100 mg/kg of RDX and HMX to be left in the soil. It is believed that the clay cap is preventing precipitation from infiltrating through the soil and leaching constituents from the soil. If leaching were occurring, then the leached contamination would act as a continuing source of

Response to Comments Five Year Review

contamination and groundwater concentration would not be decreasing in the Upper Terrace. Therefore, decreases in concentration in the Upper Terrace demonstrates the effectiveness of the clay cap.

Other comments

1. Five Year Review Summary Form - The "Recommendations and Follow-up" section in the summary form is inconsistent with the "Recommendations" found in the report at p. 7.1 for the OU 1 - 7 remedy. The report acknowledges the ground water underneath the cap is in need of further study which may require remedial action to the ground water. Thus, the Five Year Review Summary Form should be changed to reflect the recommendations provided in the body of the 5 yr. review report at p. 7-1.

Response to Other Comment 1

The recommendations in the Five Year Review Summary Form are limited to the soil source area of Area P and the performance of the remedial action to protecting the groundwater. Any reference to further investigation of the groundwater in the Upper and Lower Terrace is a reference to the investigations currently being performed in LAAP OU-010, the site-wide groundwater unit. The reference on p. 7-1 will be revised to clarify the study being performed in OU-010.

2. Five Year Review Summary Form - The Protectiveness Statement in the summary form does not reveal the whole story as it relates to the OU 1 - 7 remedy. Unfortunately here, it appears the shallow ground water has been interpreted to mean the Upper and Lower Terrace aquifers. The RAO for the OU 1-8 remedy is the protection of the shallow ground water (Upper and Lower Terrace). From this report, the RAO is only being met with respect to the Upper Terrace. Perhaps the RAO for this remedy was intended to protect the upper portion of the shallow ground water and not the lower portion of the shallow ground water. If this is not the case, then it appears that the remedy is not protective of the environment, as the concentration of contamination in the Lower Terrace (also part of the shallow ground water) is increasing.

Same comment for the Protectiveness Statement at p. 8-1.

Response to Other Comment 2

The stated purpose of the IRA was the protection of the shallow groundwater. This clearly would include the Upper Terrace and may include the Lower Terrace as it is distinguished from the deeper groundwater found in the Wilcox Aquifer. If the reader acknowledges that the RAO is being met for the Upper Terrace, then how can it not also be met for the Lower Terrace. The migration of contaminants from one unit to the other is the scope of the investigation of LAAP OU-010, the site-wide groundwater unit. The text will be revised to clarify the role of LAAP-010.

3. Section 3.2, at p. 3-1 - The word "investigation" should be added after "site-wide groundwater" in the second sentence of the first paragraph.

Response to Other Comment 3

The text will be revised to read "...site-wide groundwater investigation".

4. Section 5.6.1 Is the remedy functioning as intended by the ROD - In the last paragraph (last 2-3 sentences of the paragraph) it appears to show that the environment (Lower Terrace aquifer) is not being protected. I suppose the selected remedy in the OU 1 - 7 ROD did not intend to protect the Lower Terrace, but it appears the Lower Terrace is part of the shallow ground water included in the RAO for OU 1 - 7. It may be appropriate to state that the ground water OU will address the contamination in the Lower Terrace.

Response to Other Comment 4

See response to Other Comment 2. The text will be revised to clarify the role of LAAP-010.

5. Section 8.0 - See comment 2. It appears that the OU 1 - 7 remedy is protective of the Upper Terrace but not the Lower Terrace. It also appears the contamination issues in the Lower Terrace will be addressed in the ground water investigation and ROD. As such, the way the protectiveness determination is currently written is inaccurate, and does not make sense. How can the remedy be described as protective if the Lower Terrace (with increasing concentration of contamination) was part of the RAO? Is there some technical information or modeling that demonstrates that the Lower Terrace contamination will attenuate in a specific number of years? The remedy appears to be protective only as it pertains to the Upper Terrace.

Response to Other Comment 5

The remedy is protective in that additional contamination is not being leached from the soil into the groundwater. It was not intended to address the migration of contamination within the unit. That is the scope of the groundwater investigation being performed as part of LAAP-010. The text will be revised to clarify the limited scope of the RAO and the scope of LAAP-010.

Appendix C Site Inspection Checklist and Photographs

Site Inspection Checklist

| I. SITE INFO | ORMATION | | |
|--|--|--|--|
| Site name: LAAP | Date of inspection: 2/16/06 | | |
| Location and Region: | EPA ID: LAD0213820533 | | |
| Agency, office, or company leading the five-year review: Shaw Environmental, Inc. | Weather/temperature: Cool and Dry | | |
| Remedy Includes: (Check all that apply) Landfill cover/containment Access controls Institutional controls Groundwater pump and treatment Surface water collection and treatment Other | Monitored natural attenuation Groundwater containment Vertical barrier walls | | |
| Attachments: | Site map attached | | |
| II. INTERVIEWS (Check all that apply) | | | |
| 1. O&M site manager Doyle Williams Name | | | |
| 2. O&M staff NA Name Interviewed at site at office by phone Phoblems, suggestions; Report attached | | | |

| Local regulatory authorities and response agencies (i.e., State and Tribal offices, emergency response office, police department, office of public health or environmental health, zoning office, recorder of deeds, or other city and county offices, etc.) Fill in all that apply. | | | |
|---|------------------------------|----------|-----------|
| AgencyUSEPA_ ContactBartolome CanallasName Problems; suggestions; Report attached | Title | Date | Phone no. |
| AgencyLDEQ Contact _ John Halk Name Problems; suggestions; \(\subseteq \text{ Report attached} \) | Env. Scientist Manager Title | Date | Phone no. |
| Agency Contact Name Problems; suggestions; Report attached | Title | Date Pho | |
| Agency Contact Name Problems; suggestions; Report attached | Title | Date Pho | |
| 4. Other interviews (optional) ⊠ Report atta | ached. | | |
| Steve Flowers, Environmental Program Manager Va | lantech Systems, Inc. | | |
| Dallas Garner, Planning Department (retired), Louis | iana Army Ammunition Pla | ınt | |
| Danny Harrelson, Engineer, US Army Corps of Engi | ineers | | |
| Brad King, Environmental Department Manager, LA | Army National Guard | | |
| Col. Ron Stucky, Commander, Camp Minden, LAA | RNG | | |
| | | | |
| | | | |
| | | | |
| | - | | |

| | III. ON-SITE DOCUMENTS & F | RECORDS VERIFIED (C | Check all that appl | y) | |
|-----|--|---|--|-------------------------|--------------|
| 1. | O&M Documents O&M manual As-built drawings Maintenance logs Remarks | Readily available Readily available Readily available | Up to date Up to date Up to date Up to date | □ N/A □ N/A □ N/A | - |
| 2. | Site-Specific Health and Safety Plan Contingency plan/emergency response Remarks | · — · | | □ N/A □ N/A | - |
| 3. | O&M and OSHA Training Records Remarks | Readily available | Up to date | □ N/A | - |
| 4. | Permits and Service Agreements Air discharge permit Effluent discharge Waste disposal, POTW Other permits Remarks | ☐ Readily available ☐ Readily available ☐ Readily available ☐ Readily available | Up to date | □ N/A □ N/A □ N/A □ N/A | - |
| 5. | Gas Generation Records Remarks | Readily available | Up to date | ⊠ N/A | - |
| 6. | Settlement Monument Records Remarks | Readily available | Up to date | ⊠ N/A | - |
| 7. | Groundwater Monitoring Records Remarks | Readily available | Up to date | ⊠ N/A | - |
| 8. | Leachate Extraction Records Remarks | Readily available | Up to date | ⊠ N/A | - |
| 9. | Discharge Compliance Records Air Water (effluent) Remarks | ☐ Readily available ☐ Readily available | Up to date Up to date | ⊠ N/A ⊠ N/A | - |
| 10. | Daily Access/Security Logs Remarks | Readily available | Up to date | N/A N/A | - |
| | | | | | |

| | | | IV. O&M COSTS | |
|--------------|---|--|--|--|
| 1. | O&M Organiza State in-house PRP in-house Federal Facili Other | e ty in-house | Contractor for State Contractor for PRP Contractor for Fede | |
| 2. | | able Up to nanism/agreement in ost estimate | in place | ☐ Breakdown attached eriod if available |
| 3. | | Date _To2002 Date _To Date _To Date _To Date _To To Date _To To Date | 24,000 Total cost24,000 Total cost24,000 Total cost24,000 Total cost24,000 Total cost24,000 Total cost | ☐ Breakdown attached |
| A. F6 | encing Fencing damage | | TUTIONAL CONTRO | DLS Applicable N/A Gates secured N/A |
| | Remarks | | | |
| 1. | - | security measures | · · · · · · · · · · · · · · · · · · · | hown on site map N/A |

| С. | Institutional Controls (ICs) | |
|----|--|--|
| 1. | Implementation and enforcement Site conditions imply ICs not properly implemented ☐ Yes ☐ No ☐ N/A Site conditions imply ICs not being fully enforced ☐ Yes ☐ No ☐ N/A | |
| | Type of monitoring (e.g., self-reporting, drive by)Self reporting Frequencyquarterly Responsible party/agencyDoyle Williams, Army Contact | |
| | Name Title Date Phone no. | |
| | Reporting is up-to-date Reports are verified by the lead agency Yes No N/A | |
| | Specific requirements in deed or decision documents have been met Violations have been reported Other problems or suggestions: Report attached | |
| | | |
| 2. | Adequacy ICs are adequate ICs are inadequate Remarks | |
| D. | General | |
| 1. | Vandalism/trespassing ☐ Location shown on site map ☐ No vandalism evident Remarks | |
| 2. | Land use changes on site N/A RemarksNone | |
| 3. | Land use changes off site N/A RemarksNone | |
| | VI. GENERAL SITE CONDITIONS | |
| Α. | Roads | |
| 1. | Roads damaged | |

| B. Ot | Other Site Conditions | | |
|------------|--|--|-------------|
| | Remarks | | |
| | | | |
| | | | |
| | | | |
| | | | |
| | | | |
| | | | |
| | | | |
| | VII. LANDFILL COVERS 🛛 A | Applicable N/A | |
| A. La | Landfill Surface | | |
| 1. | Settlement (Low spots) | on site map Settlement not evider | nt. |
| 1. | Areal extent Depth | <u> </u> | 11 |
| | Remarks | | |
| | TOTAL ALL | | |
| 2 | | | |
| 2. | Cracks | | |
| | | | |
| | Remarks | | |
| | | | |
| 3. | Erosion Location shown of | • - | |
| | Areal extent Depth | _ | |
| | Remarks | | |
| | | | |
| 4. | | on site map Holes not evident | |
| | Areal extent Depth Remarks | | |
| | Remarks | | |
| 5. | Vegetative Cover ☐ Grass ☐ Cov | ver properly established \(\subseteq \text{No signs of } \) | atroca |
| <i>J</i> . | Vegetative Cover ☐ Grass ☐ Cov☐ Trees/Shrubs (indicate size and locations on a diagram | | SH C88 |
| | Remarks_Some bare spots, these areas have previously | | h. no |
| | erosion evident | grown | 11, 110 |
| | | | |
| 6. | Alternative Cover (armored rock, concrete, etc.) | ∏ N/A | |
| 0. | Remarks | | |
| | | | |
| | | | |
| 7. | Bulges | on site map Bulges not evident | |
| , . | Areal extent Height | | |
| | Remarks | | |
| | | | |
| | | | |

| 8. | Wet Areas/Water Damage Wet areas Ponding Seeps Soft subgrade Remarks | Wet areas/water damage not evident ☐ Location shown on site map Areal extent |
|---------|---|--|
| 9. | Areal extent | ☐ Location shown on site map ☐ No evidence of slope instability |
| B. Ben | (Horizontally constructed mounds | N/A of earth placed across a steep landfill side slope to interrupt the slope of surface runoff and intercept and convey the runoff to a lined |
| 1. | Flows Bypass Bench Remarks | ☐ Location shown on site map ☐ N/A or okay |
| 2. | Bench Breached Remarks | ☐ Location shown on site map ☐ N/A or okay |
| 3. | Bench Overtopped Remarks | ☐ Location shown on site map ☐ N/A or okay |
| C. Lete | down Channels | ol mats, riprap, grout bags, or gabions that descend down the steep side the runoff water collected by the benches to move off of the landfill |
| 1. | Settlement Loc Areal extent Remarks | ation shown on site map |
| 2. | Material Degradation Loc Material type Remarks | |
| 3. | Erosion Loc Areal extent Remarks | ation shown on site map |

| 4. | Undercutting Location shown Areal extent Depth Remarks | | e of undercutting |
|--------|---|--|--------------------|
| 5. | Obstructions Type Location shown on site map Size Remarks | Areal extent | - |
| 6. | Excessive Vegetative Growth No evidence of excessive growth Vegetation in channels does not obstruct flo Location shown on site map Remarks | Areal extent | - |
| D. Cov | ver Penetrations | | |
| 1. | | Passive ning Routinely sampled Needs Maintenance | Good condition |
| 2. | Gas Monitoring Probes Properly secured/locked Evidence of leakage at penetration Remarks | | Good condition N/A |
| 3. | Monitoring Wells (within surface area of land Properly secured/locked Functio Evidence of leakage at penetration Remarks | ning Routinely sampled Needs Maintenance | Good condition N/A |
| 4. | Leachate Extraction Wells Properly secured/locked Evidence of leakage at penetration Remarks | ning Routinely sampled Needs Maintenance | Good condition N/A |
| 5. | Settlement Monuments | Routinely surveyed | □ N/A |

| E. Gas | Collection and Treatmen | t Applicable | N/A N/A | |
|--------|--|---|-----------------------------------|---|
| 1. | Gas Treatment Facilities Flaring Good condition Remarks | ☐ Thermal destruction ☐ Needs Maintenance | Collection for reuse | |
| 2. | Gas Collection Wells, Ma Good condition Remarks | anifolds and Piping Needs Maintenance | | |
| 3. | Gas Monitoring Facilitie Good condition Remarks | s (e.g., gas monitoring of a | adjacent homes or buildings) N/A | |
| F. Cov | er Drainage Layer | Applicable | ⊠ N/A | |
| 1. | Outlet Pipes Inspected Remarks | ☐ Functioning | □ N/A | |
| 2. | Outlet Rock Inspected Remarks | ☐ Functioning | □ N/A | |
| G. Det | ention/Sedimentation Pon | ds Applicable | ⊠ N/A | |
| 1. | Siltation Areal extent Siltation not evident Remarks | • | N/. | A |
| 2. | Erosion not evident | ctent De | | |
| 3. | Outlet Works Remarks | Functioning N/A | | |
| 4. | Dam Remarks | Functioning N/A | 1 | |

| H. Reta | aining Walls | Applicable | N/A | |
|----------|--|--------------------|-------------------|-------------------------|
| 1. | Deformations Horizontal displacement_ Rotational displacement_ Remarks | | Vertical displace | |
| 2. | Degradation Remarks | | | Degradation not evident |
| I. Perii | meter Ditches/Off-Site Dis | scharge | Applicable | ⊠ N/A |
| 1. | Siltation Local Areal extent Remarks | Depth_ | | on not evident |
| 2. | Vegetative Growth Vegetation does not in Areal extent Remarks | npede flow Type | | □ N/A |
| 3. | Erosion Areal extent Remarks | | | ⊠ Erosion not evident |
| 4. | Discharge Structure Remarks | | ⊠ N/A | |
| | VIII. VER | ΓICAL BARRIEI | R WALLS | Applicable N/A |
| 1. | Settlement Areal extent Remarks | | | Settlement not evident |
| 2. | Performance Monitoring Performance not monitoring Performance not monitoring Performance not monitoring Performance Notationing Performance not monitoring Performance not mo | tored | Eviden | |

| C. | Treatment System | Applicable | N/A | | | |
|----|--|---|--|-------------------|--------------------|--------|
| 1. | Treatment Train (Checonomic Metals removal Air stripping Filters Additive (e.g., chelator Others Good condition Sampling ports proper Sampling/maintenan Equipment properly Quantity of groundw Quantity of surface with Remarks | Oil/ Car Car ion agent, floccule Nee erly marked and funce log displayed and identified ater treated annual vater treated annual | water separation bon adsorbers nt) eds Maintenance nctional ad up to date ly lly | | emediation | |
| 2. | Electrical Enclosures a N/A Go Remarks | od condition | ly rated and function Needs Mainten | | | - |
| 3. | Tanks, Vaults, Storage ☐ N/A ☐ Go Remarks | od condition | | | ☐ Needs Maintenar | nce |
| 4. | Discharge Structure ar ☐ N/A ☐ Go Remarks | od condition | Needs Mainten | ance | | - |
| 5. | Treatment Building(s) ☐ N/A ☐ Go ☐ Chemicals and equip Remarks | ment properly store | | _ | ds repair | - - |
| 6. | Monitoring Wells (pum Properly secured/loc All required wells lo Remarks | ked Fun | | inely sampled | Good condition N/A | - |
| D. | Monitoring Data | | | | | |
| 1. | Monitoring Data ☑ Is routinely submitte | | | otable quality | | |
| 2. | Monitoring data suggest Groundwater plume is e | | ed 🔀 Contamina | ant concentration | s are declining | |

| D. Moi | nitored Natural Attenuation |
|--------|---|
| 1. | Monitoring Wells (natural attenuation remedy) ☐ Properly secured/locked ☐ Functioning ☐ Routinely sampled ☐ Good condition ☐ All required wells located ☐ Needs Maintenance ☐ N/A Remarks ☐ Routinely sampled ☐ Good condition ☐ N/A |
| 10.1 | X. OTHER REMEDIES |
| t1 | f there are remedies applied at the site which are not covered above, attach an inspection sheet describing he physical nature and condition of any facility associated with the remedy. An example would be soil vapor extraction. |
| | XI. OVERALL OBSERVATIONS |
| A. | Implementation of the Remedy |
| | Describe issues and observations relating to whether the remedy is effective and functioning as designed. Begin with a brief statement of what the remedy is to accomplish (i.e., to contain contaminant plume, minimize infiltration and gas emission, etc.). |
| | Remedy appears to be functioning, groundwater COC concentrations continue to decrease in the Upper Terrace Unit. COC concentrations are increasing in the Lower Unit due to downward migration. Horizontal migration in Lower Unit also evident, but appears to be very slow |
| | |
| В. | Adequacy of O&M |
| | Describe issues and observations related to the implementation and scope of O&M procedures. In particular, discuss their relationship to the current and long-term protectiveness of the remedy. O & M appears to be adequate. Some minor deficiencies do not appear to be affecting the protectiveness of the remedy. |
| | |

| C. | Early Indicators of Potential Remedy Problems |
|--------|--|
| | Describe issues and observations such as unexpected changes in the cost or scope of O&M or a high frequency of unscheduled repairs, that suggest that the protectiveness of the remedy may be compromised in the future. None |
| | |
| | |
| 10.1.1 | D. Opportunities for Optimization |
| | Describe possible opportunities for optimization in monitoring tasks or the operation of the remedy. |
| | Completion of the Groundwater FS for Groundwater OU will present remedial options for GW and will present an optimized monitoring plan |
| | |
| | |
| | |

Appendix D Site Inspection Logbook

Ang. 1998

Monitor wells are cleared and painted

W.a. Sniffen May 26, 1999 Grass mowed W.d. Smffer Ang. 25, 1999 Grass mowed W.a. Inffor Sept. 19, 2000 Measured water levels in 54 monitor wells. Cap looked good considering heat & dry weather. Must have received some rain. Bare areas still need work. Boundary around fence needs moving and fence needs clearing. W.A. Aruffen Pec. 4-15,2000 Sampled monitor wells in

Area P for natural attenuation program

No changes in area since Sept

W.A. Amffen Jan. 22, 2001 During monthly water level readings it was noted that the fence around Avea P had been cleared of vegetation and repaired where it was needed. N.a. Imffan

April 26, 2001 Water levels were measured in the monitor wells. No significant changes
were noted in Area P. Vegetation looked good
on the cap due to spring rains. W.A. Smith July 25, 2001 Water levels were measured in the monitor wells. Normal drying out of vegetation due to summer heat. Old water main (east iron pipe) had been excavated where it ran across the cap. W.a. Sniffer Nov. 30, 2001 Water levels were measured in monitor wells. Grass had been cut recently, Needs outside of feace Mowed, Water line needs filling and is causing errosion on west end, Feb. 22, 2002 Water levels were measured in monitor wells. No changes from previous report. Warning signs have been put on perimeter fence. W.d. Smithm May 21, 2002 Water levels measured in monitor wells, No changes from previous report. W.a. Smylon

August 23, 2002 Water levels measured in monitor wells. Grass cut recently Need to now grass ten feet outside of fence, Need to fill in old water line right of way on west end of cap. Its starting to erode. W. A. Suffer Nov. 25, 2007 Water levels measured in monitor wells, Water line still needs to be filled in with soil. No other Feb. 28, 2003 Measured water levels in wonitor wells. Work is still needed on water line and bare areas, No new changes, W. a. Smffon May 28, 2003 Measured water levels in monitor wells. No changes in site. W.d. Suffer Sept. 24, 2003 Measured water levels in monitor wells. Needs moving outside of fence. Fence needs repair on west side at old water line. Wills Druffen

| | Dec. 10, 2003 Measure water levels in monitor |
|--|---|
| | wells, Dutside of fence needs moving and fence repaired on westside at water line, |
| | W.a. Iniffor |
| | Mar. 9 2004 Measure water levels in monitor wells No significant changes since Dec. 2003, |
| | wells No significant changes since Dec. 2003, Will. Suffen |
| φ | |
| | June 2004 Sampling carried out at end of June, Lots of water in woods surrounding |
| 100 to 10 | to sine monitor wells. Grass was moved |
| <u> </u> | to prevent fires from flare testing It is |
| | recommended to let field dry more in future to reduce damage to cap. No other |
| | significant changes. N. a. Impley |
| | Sept. 10, 2004 Grass was cut and more |
| | ground water samples were collected for five |
| | year review. W.a. Imffen |
| | |
| | Dec. 3 2004 Sample monitor wells with Shaw. No new problems. Site in good shape overall, |
| Manager de Malader | M.A. Suffer |
| Strain St | - Juffer |

Appendix E Interview Records

INTERVIEW DOCUMENTATION FORM

The following is a list of individual interviewed for this five-year review. See the attached contact record(s) for a detailed summary of the interviews.

| Name | Title/Position | Organization | Date |
|--------------------|------------------------------------|--|------------------|
| Bartolome Canellas | Remedial Project Manager | US Environmental Protection Agency, Region 6 | 14 February 2006 |
| Steve Flowers | Environmental Program Manager | Valentech Systems, Inc. | 14 February 2006 |
| Dallas Garner | Planning Department, retired | Louisiana Army Ammunition Plant | 14 February 2006 |
| John Halk | Environmental Scientist Manager | Lousiana Department of Environmental Quality | 14 February 2006 |
| Danny Harrelson | Engineer | US Army Corps of Engineers | 14 February 2006 |
| Brad King | Environmental Department Manager | Louisiana Army National Guard | 14 February 2006 |
| COL Ron Stuckey | Commander | Camp Minden, LAARNG | 14 February 2006 |
| Doyle Williams | Consultant | Engineering, Environment, Inc. | 14 February 2006 |

Third Five Year Review for LAAP OU-1 through LAAP OU-7 and First Five Year Review for LAAP OU-8 Louisiana Army Ammunition Plant

February 14, 2006

1. Back ground information (name, who work for, position, and involvement with LAAP, if any)

Name: Bartolome J. Cañellas (Mail Code - 6SF-LP)
Employer: U.S. Environmental Protection Agency, Region 6

1445 Ross Avenue, Suite 1200

Dallas, TX 75202

Position: Remedial Project Manager

Superfund Division, Remedial Branch

Louisiana/Oklahoma Section

Involvement: EPA Project Manager for the LAAP site.

2. How long have you lived, or worked, in the LAAP area?

Working out of Dallas, TX, as project manager for sites in Louisiana, Oklahoma and New Mexico.

Involve with the LAAP project for the last two years.

3. Are you aware of the Interim Remedial Action cleanup effort at Area P or the No Further Action determinations for soils at the other locations?

Yes, from the site records in the EPA, Area P was a major concern for the State and the EPA. This area was investigated and remediated to the satisfaction of the agencies in 1987 through 1991.

Other soil/source areas were investigated and resulted in 1996/1997 Record of Decision (ROD) or determinations that No Further Action was necessary for the current and anticipated land uses. As stated in the ROD, in the unlikely event that the property was transferred and land uses change, the Army would readdress potential risks based in the new uses.

In a similar way, the area known as the Y Line and Chromium etching facility soils were investigated and resulted in a May 2000 Record of Decision or determination that no CERCLA remedial action was necessary. As stated in the ROD, if land uses change, the determination will be re-evaluated.

A group of Load Assembly Pack (LAP) areas and test areas has been investigated and a proposed plan was completed in 2005. A ROD is anticipated for 2006.

Finally, the site wide groundwater is currently under investigation and proposed plans and a ROD is anticipated for 2006.

4. Have you participated in any activities at LAAP?

As Remedial Project Manager, the EPA provides oversight to the activities and investigations that the Army at the LAAP facility. Oversight activities are also coordinated with the State, the Louisiana Department of Environmental Quality.

Other activities are as Work Assignment Manager for contracts in which EPA consultants provide oversight to activities related to the LAAP investigations.

5. Do you have any comments about the effectiveness of the IRA or NFA?

The remedial action implemented was effective to eliminate risk to human health and the environment in the area of the pink water lagoons (Area P).

Investigations at other areas of smaller concern found risk was acceptable for the anticipated land uses and no further action was appropriate at that time.

Other areas are currently under investigation with the oversight of the U.S. Environmental Protection Agency and the Louisiana Department of Environmental Quality.

6. Do you have any other environmental concerns or issues we haven't discussed already?

No.

7. Is there anything you would like to add?

Five-Year reviews are conducted at Superfund sites and they involve all the different areas or operable units for which a final determination has been made. The threshold driving the need of Five-Year review is not land use, but is "unlimited use and unrestricted exposure (uu/ue)", thus areas subject to no further action determination are reviewed to verify land uses remain as anticipated.

A Five-Year review was completed for the Area P lagoons in December 1995. A second Five-Year review was completed in September 2000.

Third Five Year Review for LAAP OU-1 through LAAP OU-7 and First Five Year Review for LAAP OU-8 Louisiana Army Ammunition Plant

February 14, 2006

1. Back ground information (name, employer, position, and involvement with LAAP, if any)

Name: Steve Flowers

Employer: Valentech Systems, Inc

Position: Environmental Program Manager/IT Systems Manager Involvement: Former Installation Environmental Affairs Manager

2. How long have you lived, or worked, in the LAAP area?

I have worked at the installation for almost 18 years.

3. Are you aware of the Interim Remedial Action cleanup effort at Area P or the No Further Action determinations for soils at the other locations?

Yes. I am familiar with the ongoing remediation program at LAAP. I am aware of the Area P cleanup and the No Further Action determination for soils.

4. Have you participated in any activities at LAAP?

Yes. I was involved in a number of environmental engineering projects at the installation, and I assisted at times with various administrative efforts associated with the remediation program.

5. Do you have any comments about the effectiveness of the IRA or NFA?

I believe that these were the correct decisions based on the scientific evidence gathered from the many soil and water samples collected.

6. Do you have any other environmental concerns or issues we haven't discussed already?

No.

7. Is there anything you would like to add?

I believe that there is enough historical data collected from the remediation program that it can now be reasonably concluded within the year. Long-term groundwater monitoring should be sufficient to allay anyone's concerns regarding potential contamination.

Third Five Year Review for LAAP OU-1 through LAAP OU-7 and First Five Year Review for LAAP OU-8 Louisiana Army Ammunition Plant

February 14, 2006

1. Back ground information (name, who work for, position, and involvement with LAAP, if any)

Name: Dallas Garner

Employer: Retired LAAP Employee
Position: Planning Department

Involvement: 30 year employee at LAAP. Worked for Ron Stuckey, now the Commander of

Camp Minden.

2. How long have you lived, or worked, in the LAAP area?

Have live in Doyline since 1964

3. Are you aware of the Interim Remedial Action cleanup effort at Area P or the No Further Action determinations for soils at the other locations?

Yes, mostly the IRA for Area P.

4. Have you participated in any activities at LAAP?

I was the operator of Doyline Water System, which was regularly sampled from 1994 through 2000.

5. Do you have any comments about the effectiveness of the IRA or NFA?

Not aware of any concerns in the community of Doyline.

6. Do you have any other environmental concerns or issues we haven't discussed already?

No.

7. Is there anything you would like to add?

Third Five Year Review for LAAP OU-1 through LAAP OU-7 and First Five Year Review for LAAP OU-8 Louisiana Army Ammunition Plant

February 14, 2006

1. Back ground information (name, who work for, position, and involvement with LAAP, if any)

Name: John Halk

Employer: Louisiana Department of Environmental Quality

Position: Environmental Scientist Manager

Remediation Services Division, Group 3

Involvement: LAAP site falls within Group 3 geographic boundaries, and he is assigned as

supervisor for the Team Leader assigned to the site.

2. How long have you lived, or worked, in the LAAP area?

Does not live or work in the LAAP area.

3. Are you aware of the Interim Remedial Action cleanup effort at Area P or the No Further Action determinations for soils at the other locations?

Yes, from the site records in the EPA, Area P was a major concern for the State and the EPA. This area was investigated and remediated to the satisfaction of the agencies in 1987 through 1991.

Yes. I served as primary contact and project manager for the State at the Area P Incineration project. Area P Lagoon sediments were excavated and underwent thermal destruction. Resultant soils/sediment ash residuals were compacted and placed into the former lagoon area, graded, and re-seeded. This took place between approximately 1987 to 1991.

I am also aware of the Record of Decision or determinations of no further action for other soil area operable units of LAAP that occurred in the CERCLA history of the site. These areas were addressed adequately under direction of USEPA and LDEQ within the Superfund Act framework.

The groundwater operable unit is site-wide and is currently under investigation. This operable unit will be addressed in a ROD determination for the site in the future.

4. Have you participated in any activities at LAAP?

Throughout the federal and state involvement as a listed Superfund site, I have participated in numerous inspections, meetings, and decisions regarding site work.

5. Do you have any comments about the effectiveness of the IRA or NFA?

The IRA involved thermal destruction of the explosives-contaminated sediments, which very effectively reduced the overall risk of those sediments to leach explosives compounds to groundwater.

6. Do you have any other environmental concerns or issues we haven't discussed already?

No.

7. Is there anything you would like to add?

It is my desire to work with the new owner of the LAAP facility to continue to address the environmental issues at the site and continue the cooperation of all parties in the future. It is important that all parties understand their respective roles so that environmental issues are dealt with in a sound manner.

Third Five Year Review for LAAP OU-1 through LAAP OU-7 and First Five Year Review for LAAP OU-8 Louisiana Army Ammunition Plant

February 14, 2006

1. Back ground information (name, who work for, position, and involvement with LAAP, if any)

Name: Danny Harrelson

Employer: United States Army Corps of Engineers

Position:

Involvement: Co-author of monitored natural attenuation study from December 1993 to

present.

2. How long have you lived, or worked, in the LAAP area?

Danny has carried out sampling and studies of Area P and other areas since 1993 to the present.

3. Are you aware of the Interim Remedial Action cleanup effort at Area P or the No Further Action determinations for soils at the other locations?

Yes.

4. Have you participated in any activities at LAAP?

Yes.

5. Do you have any comments about the effectiveness of the IRA or NFA?

It would appear that the discontinuity of contractors has prolonged the clean up from coming to a conclusion. A stable contractor could have saved effort and time.

6. Do you have any other environmental concerns or issues we haven't discussed already?

No.

7. Is there anything you would like to add?

Third Five Year Review for LAAP OU-1 through LAAP OU-7 and First Five Year Review for LAAP OU-8 Louisiana Army Ammunition Plant

February 14, 2006

1. Back ground information (name, who work for, position, and involvement with LAAP, if any)

Name: Brad King

Employer: Louisiana Army National Guard
Position: Environmental Department Manager
Involvement: Environmental projects oversight.

2. How long have you lived, or worked, in the LAAP area?

I live in Covington, LA. I have some environmental knowledge of the LAAP.

3. Are you aware of the Interim Remedial Action cleanup effort at Area P or the No Further Action determinations for soils at the other locations?

Yes, some historical knowledge.

4. Have you participated in any activities at LAAP?

Yes. Environmental project oversight since 1998.

5. Do you have any comments about the effectiveness of the IRA or NFA?

No comments.

6. Do you have any other environmental concerns or issues we haven't discussed already?

Yes, concerns about future environmental issues discovered from past LAAP waste management practices.

7. Is there anything you would like to add?

Louisiana Army Ammunition Plant Five Year Reviews for LAAP OU 1-7 (Area P, BG-5, LF-3, OWL, BG-8 Landfill and BG-8 Lagoon, and M-4) and

LAAP OU 8 (Y-Line Chromic Acid Etching Facility)

February 14, 2006

1. Back ground information (name, who work for, position, and involvement with LAAP, if any)

Ronnie Stuckey, Installation Commander

2. How long have you lived, or worked, in the LAAP area?

15 months as Installation Commander, worked here from 1982 – 1990 as Manager of Production, Planning and Control

3. Are you aware of the Interim Remedial Action cleanup effort at Area P or the No Further Action determinations for soils at the other locations?

My knowledge of these efforts are based on discussions with AEC representatives.

- 4. Have you participated in any activities at LAAP? No.
- 5. Do you have any comments about the effectiveness of the IRA or NFA?

Based on conversations with subject matter experts in this field, I am satisfied with the effectiveness of both IRA & NFA.

6. Do you have any other environmental concerns or issues we haven't discussed already?

Yes, I have concerns regarding recently identified environmental issues that existed prioe to property conveyance in Jan 2005.

7. Is there anything you would like to add?

Third Five Year Review for LAAP OU-1 through LAAP OU-7 and First Five Year Review for LAAP OU-8 Louisiana Army Ammunition Plant

February 14, 2006

1. Back ground information (name, who work for, position, and involvement with LAAP, if any)

Name: Doyle Williams

Employer: Engineering Environment, Inc.

Position: Consultant

Involvement: Technical lead for Army Environmental Center for 35 years at LAAP. Worked in

Safety, Engineering, and Environmental.

2. How long have you lived, or worked, in the LAAP area?

35 Years.

3. Are you aware of the Interim Remedial Action cleanup effort at Area P or the No Further Action determinations for soils at the other locations?

Yes.

4. Have you participated in any activities at LAAP?

Yes.

5. Do you have any comments about the effectiveness of the IRA or NFA?

Justified by laboratory data.

6. Do you have any other environmental concerns or issues we haven't discussed already?

No.

7. Is there anything you would like to add?

Appendix F Concentration Trend Graphs

Appendix G Five-Year Review Concurrence Letters from USEPA Region VI and LDEQ



UNITED STATES ENVIRONMENTAL PROTECTION AGENCY

REGION 6 1445 ROSS AVENUE, SUITE 1200 DALLAS, TX 75202-2733

MEMORANDUM

SUBJECT:

Concurrence on the Five-Year Review for Louisiana Army Ammunition Plant,

Doyline, Bossier and Webster Parishes, Louisiana, EPA ID# LA0213820533

FROM:

TO:

Bartolome J. Cañellas

Remedial Project Manager (6SF-LP

THROUGH: Wren Stenger, Chief

LA/NM Branch (6SF)

Sam Coleman, P.E., Director

Superfund Division (6SF)

This memorandum documents that EPA concurs with the U.S. Army's findings in the Five-Year Review Report for Louisiana Army Ammunition Plant (LAAP).

Summary of Five-Year Review Findings

The remedy conducted at the site in Area P is protective of human health and the environment. This conclusion has been made based on a review of available data, interviews with persons familiar with the interim remedial action, a site inspection made on November 18, 2005, the technical review of data and currently applicable regulatory requirements.

Interviews were conducted with significant people such as LAAP former employees, the Louisiana Army National Guard, and regulators. These particular people were chosen because of their involvement with the project through the years and their ability to be aware of public concern due to their position. Of the eight people interviewed, there was unanimous agreement that the interim remedial action of soil excavation, incineration, disposal of the incinerator ash and capping of the disposal area was a successful solution to protecting human health and the environment. The cap and surrounding locations at Area P were inspected for signs of deterioration including erosion, subsidence, stressed vegetation, mowing and maintenance of the fence. In addition, ground water data that had been collected since the last five-year review was evaluated.

Federal, state and local regulations were reviewed to see that there have been no regulatory changes over the last five years that would jeopardize the protectiveness of the original remedy. None were found.

CONCURRENCES FIVE-YEAR REVIEW REPORT

for

Louisiana Army Ammunition Plant

Doyline
Bossier and Webster Parishes, Louisiana
EPA ID# LA0213820533

| Document reviewed by: EPA Region 6 Remedial Project Manager: | Bartolome J. Cañellas (6SF-LP) | _5/26/2006 Date |
|---|--------------------------------------|--------------------|
| Concur By: EPA Region 6 Site Attorney: | George Malone (6RC-S) | 6/2/06 Date |
| Concur By: EPA Region 6 Superfund Branch Chief, Office of Regional Counsel: | Mark A. Peycke (6RC-S) | 06/09/06 Date |
| Concur By: EPA Region 6 LA/OK Section Chief | Sing Chia (6SF-LP) | 6/19/06 Date |
| Concur By EPA Region 6 LA/OK/NM Branch Chief: | Sweet Stenger (6SF-L) | 6/19/06 Date |
| Concur By EPA Region 6 Deputy Director, Superfund Divisio | Pamela Pullips n Pam Phillips (6SF-) | 6/28/06 Date |

Actions Needed

There were no major recommendations or follow-up actions for the maintenance of the cap. There is a need to continue monitoring the ground water to verify that contaminants are not migrating.

Inspection and maintenance of the soil cover, fencing and the protective warning signs is recommended in association with the long-term biannual groundwater monitoring and sampling.

Continue review of land uses to verify that an industrial setting is maintained is also recommended.

Other Comments

The site was transferred from the U.S. Army to the State of Louisiana as per a Feasibility Of Suitability for Early Transfer (FOSET), it is now called Camp Minden. Under the terms of the FOSET, the Army will continue its responsibilities of evaluating and maintaining operable units, reaching Records of Decision, implementing the necessary remedial activities and continue conducting Five Year Reviews in coordination with the State of Louisiana.

This Five-Year review was reviewed by the EPA Headquarters and found well-written and thorough.

Concurrence

I concur with the U.S. Army's findings in the Five-Year Review of Interim Remedial Action at Former Area P Lagoons, the six additional study areas and the Y-Line Chromic Acid Etching Facility at the Louisiana Army Ammunition Plant dated June 2006. The Army has stated that the remedy is protective of human health and the environment, and will remain so provided the action items identified in the Five-Year Review Report are addressed as described above.

U.S. Environmental Protection Agency

Samuel Coleman, P.E. Ucting Date: 6/28/06

Director

Superfund Division



DEPARTMENT OF ENVIRONMENTAL QUALITY

6-16-06 6SF-L

KATHLEEN BABINEAUX BLANCO GOVERNOR

MIKE D. McDANIEL, Ph.D. SECRETARY

JUN 1 3 2006

Mr. Bartolomé J. Cañellas, Remedial Project Manager US Environmental Protection Agency, Region 6 1445 Ross Avenue, Suite 1200 Dallas, Texas 75202-2733

RE:

Draft Final Five-Year Reviews for LAAP-OU1 through 7 and LAAP-OU-8

Louisiana Army Ammunition Plant, AI No. 8993 Highway 80 East, Doyline, LA, Webster Parish

Dear Mr. Cañellas:

Thank you for requesting the Remediation Services Division's (RSD) comments on the referenced report. We have reviewed the draft final document and have no additional comments at this time.

Please contact this office at (225) 219-3227 or Ms. Dorothy Orphe at (318) 676-7232 with any questions or requests. Your consideration is appreciated.

Sincerely,

John Halk, Environmental Scientist Manager

Remediation Services Division

c: Dorothy Orphe, Environmental Scientist Staff, RSD

U. S. Environmental Protection Agency Michael A. Hebert, Remedial Project Manager EPA Region 6 (6SF-LP) 1445 Ross Avenue Dallas, TX 75202-2733

Brad King, ECAS Program Manager Military Department, State of LA 102 North Dogwood Drive Covington, LA 70433 Page 2 – LAAP AI # 8993

US Army CDR JMC ATTN: SFSJM-JMA (Mr. C Bean) 1 Rock Island Arsenal Rock Island, IL 61299-6000

Doyle Williams, Camp Minden, York Avenue, Building 2618 Minden, LA 71055