
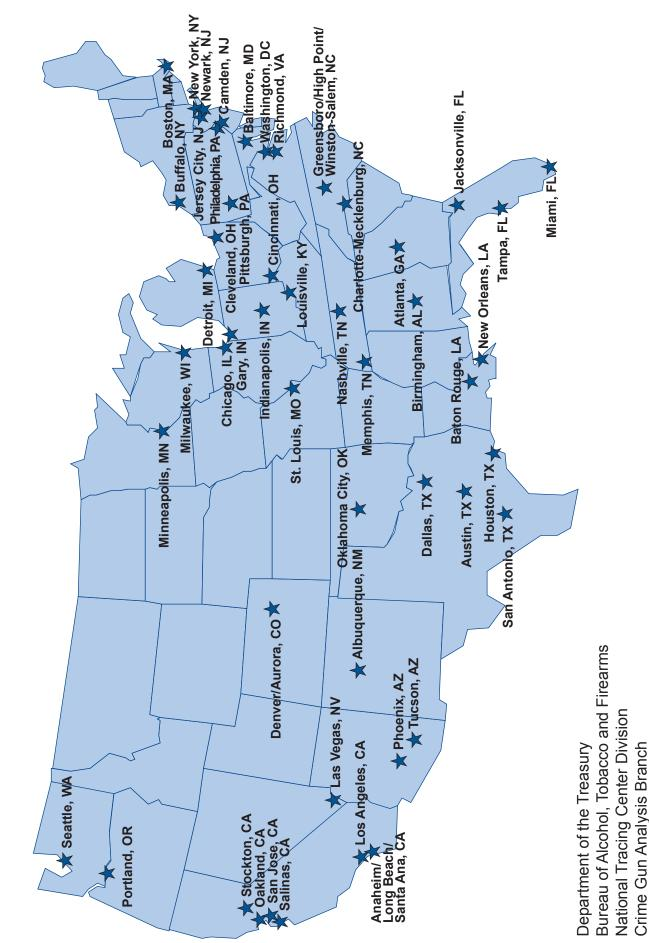
Crime Gun Trace Reports (2000) Washington[∞]





Youth Crime Gun Interdiction Initiative 2001 Cities



Foreword by the Director of the Bureau of Alcohol, Tobacco and Firearms

This publication of crime gun data for calendar year 2000 marks the fourth annual compilation of firearms trace analyses since the inception of the Youth Crime Gun Interdiction Initiative (YCGII) in 1996. As the number of communities involved has increased from the original 17 to 55, so has the value of this information as a relevant tool for law enforcement. With this knowledge, communities have formulated sound gun enforcement strategies for proactive use in firearms investigations. This is a direct result of the strong partnerships our agents have forged with every participating agency. Any level of success is impossible without this valued cooperation.

This report analyzing calendar year 2000 gun traces was delayed as a result of our redirection of a portion of our law enforcement resources after the tragic events of September 11, 2001. ATF agents, inspectors, and support staff joined thousands of other Federal, State and local law enforcement personnel across the country to pursue every available lead. At our National Tracing Center, a majority of the staff was dedicated to reviewing and analyzing massive amounts of related information.

The information in this report clearly demonstrates our commitment to this program, to our partnerships, and to the protection of our citizens. The enforcement approach embodied in YCGII provides each community the opportunity and ability to customize their efforts to address their own gun problems, trends, sources, and investigations. As we have seen, violence against Americans can take many forms. With strong partnerships, continued vigilance, and the use of the information at hand, we can continue to challenge those who would criminally use an illegally obtained firearm.

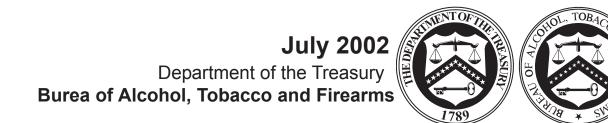
praday a fuckler

Bradley A. Buckles

Crime Gun Trace Reports (2000) Washington™



The Youth Crime Gun Interdiction Initiative



Department of the Treasury, Bureau of Alcohol, Tobacco and Firearms • Youth Crime Gun Interdiction Initiative

CRIME GUN TRACE REPORTS (2000) Washington, D. C.

Table of Contents

Foreword by the Director of	the Bureau of Alcohol, Tobacco and Firearms	i
Introduction		1
Youth Crime G	un Interdiction Initiative Cities	2
	ne Gun Interdiction Initiative	
Following the G	Gun to Successful Firearms Enforcement	4
Highlights of the Wa	shington Report	5
List of Tables	and Figures	
Table A:	Crime Gun Trace Requests: Age of Possessor and Relationship to Purchaser	8
Table B:	Crime Gun Trace Requests: Crime Type by Age of Possessor	9
Table C:	Crime Gun Trace Requests: Type of Firearm by Age of Possessor	10
Table D:	Most Frequent Crime Gun Trace Requests:	
	Manufacturer, Caliber, and Type by Age of Possessor	11
Table E:	Time-to-Crime for Most Frequently Traced Crime Guns by	
	Manufacturer, Caliber, and Type	13
Table F:	Most Frequent Source States for Crime Guns Traced to a Firearms Dealer	
	Dealer Trace Frequency and Distance to Recovery	
	Crime Guns with Obliterated Serial Numbers	
Table I:	Results of Crime Gun Traces: Age of Possessor	
Table J:	Results of Crime Gun Traces: Detailed Analyses	

Appendices

А.	Glossary	A-1
B.	Technical Notes	B-1
C.	Trace Request Form	C-1

Acknowledgements

Introduction

This is the fourth year of ATF's publication of the National Tracing Center (NTC) *Crime Gun Trace Reports*. The reports provide extensive analyses of crime gun traces submitted in calendar year 2000 by law enforcement officials in selected cities throughout the country participating in ATF's Youth Crime Gun Interdiction Initiative. The analysis of a large number of individual traces from many similar jurisdictions helps identify consistent crime gun patterns that may not be apparent from information in a single trace or traces from a single jurisdiction or State. With information about patterns and trends, more violent criminals can be arrested more efficiently, more focused regulatory enforcement can be undertaken, and more gun crime and violence can be prevented.

Two Report Formats. Crime gun tracing as a law enforcement tool has grown sufficiently to provide the 2000 Crime Gun Trace Reports in two formats:

- The *National Report* provides national analysis based on findings from crime gun traces in 41 communities including 44 of 67 cities in the U.S. with populations of 250,000 or more. These cities comprise 80 percent of the population of cities of this size.
- The 47 separate *City Reports* provide detailed information on the trace results in the 39 large communities and eight communities with populations between 100,000 and 250,000.

Information for Law Enforcement, the Firearms Industry, and the Public. The Crime Gun Trace *Reports* have three audiences. They provide crime gun information to the Federal, State, and local law enforcement agencies that submit trace requests, boosting their information resources for arresting gun criminals, responding to gun violence, and establishing a benchmark for crime gun measurements. They inform federally licensed firearms dealers of crime gun patterns, allowing them to build sounder and safer businesses. They inform the public, Congress, and State and local authorities, building cooperation by communicating what ATF agents, inspectors, and State and local law enforcement investigating violent criminals see in their everyday enforcement operations.

Reinforcing Law Enforcement Collaboration. As a result of the collaboration of thousands of law enforcement and regulatory personnel and the FFLs that routinely respond to the National Tracing Center's inquiries, the *Crime Gun Trace Reports*

provide an overview of crime guns throughout the country in significantly greater detail than previously available. ATF's primary operational focus is on the Federal offender. By reporting trace information in standardized form, ATF intends to enable State and local law enforcement officials to evaluate the information independently and to gain perspective on their local circumstances in order to adjust enforcement and preventive strategies accordingly.

How Law Enforcement Can Use this Report.

Local law enforcement executives and Federal, State, and local prosecutors and investigators can make many uses of these reports. They furnish information relating to the following questions, among others:

- 1. How many crime guns are being recovered from different age groups of offenders?
- 2. What kinds of guns are being recovered in my area?
- 3. What types of crimes are associated with these recovered crime guns?
- 4. Are the source areas in the county or State, or from out of State?
- 5. What types of guns are moving the fastest from the retail seller to recovery in crime?
- 6. Which guns may pose a special hazard to law enforcement officers?

Using this information, law enforcement managers can decide what aspects of the firearms market deserve priority focus, by age group, by source area, or by type of crime, or any combination of these. Once these priorities are determined, information about specific crime guns and offenders can be obtained using all available investigative resources, including debriefing of arrestees, undercover and confidential informant operatives; Online LEAD;

Youth Crime Gun Interdiction Initiative • Department of the Treasury, Bureau of Alcohol, Tobacco and Firearms

Brady background check denial information; stolen firearms information; and special analyses by the Crime Gun Analysis Branch and equivalent analytic services in local police departments.

The combination of strategic information such as provided in these reports and investigative information will allow Federal, State, and local law enforcement officers to make the best use of available resources. Based on these factors, ATF and local law enforcement may decide to undertake criminal prosecution against traffickers, including felons, straw purchasers, firearms thieves, and unlicensed dealers, or regulatory actions against Federal firearms licensees.

Contents of the Reports. The National and City Reports include information about:

- **Highlights:** The National and City Reports each contain sections with highlights of the findings in the reports, focused on crime gun information relevant to law enforcement officials;
- **Possessors:** the age group and crimes of the crime gun possessors;

- **Crime guns:** the types, manufacturers, calibers, and, in some cities, models of the most frequently traced crime guns, including the most frequently traced crime guns for each city;
- **Gun trafficking indicators:** the time-to-crime and geographic sources of crime guns, multiple sales information, and percentage of crime guns with obliterated serial numbers;
- **Enforcement information:** successful Federal, State, and local investigations of the illegal diversion of firearms;
- Information for law enforcement executives: information and responses to frequently asked questions about crime gun tracing and related enforcement operations;
- Crime gun tracing information: number of traces submitted, degree of completeness of information provided, disposition of traces, and current and future developments in crime gun tracing; and
- **Technical information:** back-up information about the analysis, figures, and tables in the reports.

Youth Crime Gun Interdiction Initiative Cities

Albuquerque*	New Mexico	Indianapolis*	. Indiana
Anaheim, Long Beach, Santa Anna*	California	Jacksonville*	. Florida
Atlanta	Georgia	Jersey City	. New Jersey
Austin*	Texas	Las Vegas	. Nevada
Baltimore	Maryland	Los Angeles	. California
Baton Rouge*	Louisiana	Louisville	. Kentucky
Birmingham	Alabama	Memphis	. Tennessee
Boston	Massachusetts	Miami	. Florida
Buffalo*	New York	Milwaukee	. Wisconsin
Camden	New Jersey	Minneapolis	. Minnesota
Charlotte-Mecklenburg	North Carolina	Nashville*	. Tennessee
Chicago	Illinois	New Orleans	. Louisiana
Cincinnati	Ohio	New York	. New York
Cleveland	Ohio	Newark	. New Jersey
Dallas	Texas	Oakland	. California
Denver-Aurora	Colorado	Oklahoma City*	. Oklahoma
Detroit	Michigan	Philadelphia	. Pennsylvania
Gary	Indiana	Phoenix	. Arizona
Greensboro, Winston-Salem, Highpoint*	North Carolina	Pittsburgh*	. Pennsylvania
Houston	Texas	Portland	. Oregon

Department of the Treasury, Bureau of Alcohol, Tobacco and Firearms • Youth Crime Gun Interdiction Initiative

Richmond	Virginia	St. Louis	Missouri
Salinas	California	Stockton*	California
San Jose	California	Татра	Florida
San Antonio	Texas	Tucson	Arizona
Seattle	Washington	Washington	District of Columbia

* City became a partner in the Youth Crime Gun Interdiction Initiative in 2000

The Youth Crime Gun Interdiction Initiative

The annual *Crime Gun Trace Reports* began in 1997 as part of ATF's Youth Crime Gun Interdiction Initiative (YCGII), a youth-focused firearms enforcement program that is a component of ATF's overall firearms enforcement program, the Integrated Violence Reduction Strategy. For this reason, YCGII is referred to throughout this report.

Participating jurisdictions. While many law enforcement agencies trace some crime guns, agencies participating in YCGII commit to instituting comprehensive tracing of all crime guns, providing the maximum investigative leads for law enforcement officials, and permitting optimal strategic analysis. These cities received special support from ATF. ALL cities with *City Reports* participate in YCGII. As more law enforcement agencies acquire crime gun tracing as an investigative tool, or implement State comprehensive crime gun tracing laws, ATF expects to include trace information from these jurisdictions in the annual *Crime Gun Trace Reports*.

National Tracing Center and Crime Gun Analysis Branch: field support. The National Tracing Division staff conducts traces, analyzes the results, provides case leads, crime gun mapping, and jurisdictional analysis for ATF agents and inspectors and for other law enforcement agencies, and prepares the *Crime Gun Trace Reports*. The YCGII staff at the National Tracing Center provides trace support for all ATF firearms enforcement programs and locally based gun enforcement initiatives. A national update on crime gun tracing is included in the *National Report*, and city information in each *City Report*.

In the field: investigation, inspections, trace support, and training. In the field, YCGII is an enforcement collaboration among Federal, State, and local law enforcement agencies, and ATF agents and inspectors. The primary role of the YCGII field staff is to conduct criminal investigations and regulatory inspections. YCGII also provides joint training in tracing, serial number restoration, and gun enforcement investigative methods to ATF agents and their State and local partners. YCGII staff also assists local law enforcement agencies to establish crime gun tracing, with technical support and training.

YCGII's special focus on juvenile and youth gun crime. As the *National Report* shows, juveniles (ages 17 and under) accounted for 8 percent of traced crime guns, and youth (ages 18-24) accounted for 33 percent of traced crime guns. ATF agents and inspectors participating in YCGII have a special responsibility for developing investigative information and carrying out enforcement actions involving juveniles and youth. Because juveniles are prohibited from acquiring and possessing handguns without parental involvement, some form of illegal diversion is almost always implicated in an investigation involving a juvenile's possession of a handgun, making crime handgun tracing especially critical. The *Crime Gun Trace Reports,* therefore, focus throughout on the variations in the crime guns and sources of illegal supply to juveniles, youth, and adults.

Following the Gun to Successful Firearms Enforcement

Crime gun tracing. Crime gun tracing is a law enforcement tool developed by ATF to investigate violations of the Nation's firearms laws. A crime gun trace identifies the Federal firearms licensee (FFL) who is the original retail seller of the firearm and the firearm's retail purchaser by tracking the manufacturer, caliber, and serial number on transfer documentation from the manufacturer or importer through the wholesaler to the retail seller and first purchaser. A *crime gun trace alone does not mean that an FFL or firearm purchaser has committed an unlawful act. Crime gun trace information is used in combination with other investigative facts in regulatory and criminal enforcement.* Crime gun tracing has three primary purposes:

- Identifying individual armed criminals for prosecution. Like a fingerprint or other identifying evidence, a crime gun trace is used in individual cases to link a firearm offender to his or her weapon, or identify the illegal supplier of a firearm to the criminal, juvenile, or other person prohibited from possessing a firearm. Such investigative work is conducted by local officials and by ATF.
- Proactive local investigative and strategic analysis to target armed violent criminals and gun traffickers for prosecution. When officials in a jurisdiction trace all recovered crime guns, law enforcement officials are able to detect patterns in the buying and selling of crime guns in their areas (pattern and trend analysis). This information combined with other indicators leads to the arrest of additional traffickers and armed felons and to regulatory enforcement actions against Federal firearms licensees violating the firearms laws and trafficking illegally. Analysis and mapping of local crime gun patterns is done by ATF at the Crime Gun Analysis Branch and in the field and by State and local law enforcement officials with access to ATFs Online LEAD crime gun information system, or using State firearms information systems.
- *Crime Gun Trace Reports* to assist law enforcement officials in placing local crime guns in a regional and national strategic enforcement context. Analysis of all available comprehensive trace information, locally and nationally, informs Federal, State, and local authorities of the source and market areas for crime guns, and other regional patterns. This information enables ATF to target criminal and regulatory resources, and assist Federal, State, and local law enforcement officials to develop national, regional, and local strategic responses to gun crime. ATF is uniquely qualified to conduct such analysis because it is the repository for crime gun traces and related information from all jurisdictions that trace crime guns.

Ballistics identification in relation to crime gun tracing. Many agencies are now using both crime gun tracing and ballistics identification to support firearm investigations. An expended cartridge or bullet may be recovered in addition to or in the absence of a crime gun. Once entered in an imaging database, the recovered cartridge or bullet can be matched to previously entered ballistics images to identify repeat uses of the same firearm. Currently, ballistics images also can provide the basis for a crime gun trace only if the firearm with which they are associated has been previously traced and a cartridge or bullet from that firearm entered into a local database of the National Integrated Ballistics Information Network. Ballistics Imaging technology does not automatically submit the crime gun to be traced through the National Tracing Center. In the future, expansion of the crime gun tracing system to include trace information derived from ballistics images as well as recovered firearms will allow additional firearms crimes to be solved and a more complete understanding of how violent offenders and prohibited persons illegally obtain firearms.

Highlights of the WASHINGTON City Report

These findings summarize the trace information for 1,959 crime guns recovered and traced in the City of Washington, DC by law enforcement agencies, including the DC Metropolitan Police Department and ATF, during 2000. Based on a survey conducted, Washington, DC was determined to be tracing comprehensively in 2000.

Crime Gun Possessors (Table A) The Crime Gun Possessors

Juveniles (Ages 17 & Younger) were associated with nearly 10 percent of recovered crime guns.

Youth (Ages 18 - 24) were associated with 49 percent of recovered crime guns.

Adults (Ages 25 & Older) accounted for more than 41 percent of recovered crime guns in Washington, DC.

Crime Guns and Illegal Diversion

Few Crime Gun Possessors Bought Their Guns Directly From Federally Licensed Gun Dealers. *(Table A)* Nearly 93 percent of Washington, DC crime guns changed hands at least once before reaching the crime gun possessor, and could have been legally transferred, straw purchased, otherwise trafficked, stolen, or a combination. Trafficking investigations can determine how guns were obtained by the crime gun possessor.

Many Crime Guns Had Short Time-to-Crime. Notwithstanding that most crime guns were bought from an FFL by someone other than the criminal possessor. Many crime guns were recovered soon after the initial purchase. The time from retail sale to firearm recovery in a crime is known as time-to-crime. A short time-to-crime is an indicator of illegal diversion or criminal intent associated with the sale. The presence of short time-to-crime guns also shows that many firearm offenses, including violent offenses with firearms, involve new guns.

The median time-to-crime for guns traced from Washington, DC, where time-to-crime could be determined was 5.7 years, as compared to the national median of 6.1 years. Older guns may represent an investigative challenge as they may have changed hands several times before acquisition by the criminal possessor. Many crime guns, however, moved more quickly from retail sale to recovery by law enforcement.

- 31 percent of crime guns (292) had a time-to-crime of less than three years.
- 12 percent of crime guns (110) had a time-to-crime of a year or less.

A Small Number of Federally Licensed Dealers Generate a Large Number of Crime Gun Traces. In any jurisdiction, a small number of Federally licensed gun dealers is associated with a large number of crime gun traces from that jurisdiction. The concentration of crime gun traces among a few licensed dealers partly reflects the high concentration of legal firearms sales among dealers and does not necessarily mean that a particular dealer is engaged in illegal business practices. However, the concentration of crime gun traces among a small

number of licensed dealers provides an important opportunity for law enforcement agencies to focus limited investigative and regulatory resources on identifying potential illegal gun traffickers.

• In Washington, DC, 20 percent of traced crime guns were first purchased at only 5 Federally licensed gun dealers that also generated 10 or more crime gun traces from Washington, DC.

Obliteration of Serial Numbers. (*Table H*) The obliteration of serial numbers is a key trafficking indicator.

- Overall, 6 percent of handguns recovered in Washington, DC had obliterated serial numbers.
- Youth were associated with the highest percentage of semiautomatic pistols recovered with obliterated serial numbers (10 percent), followed by juveniles (9 percent) and adults (5 percent).

Types of Crime Guns (Table C)

Handguns accounted for more than 81 percent of Washington, DC's traced crime guns.

Semiautomatic pistols consisted of nearly 53 percent of crime guns.

• Semiautomatic pistols dominate among recovered crime guns, especially among juveniles (71 percent) and youth (64 percent), as well as among adults (57 percent).

Revolvers made up 28 percent of crime guns, juveniles associated with 24 percent, youth 25 percent and adults 25 percent.

Long guns accounted for slightly more than 19 percent of crime guns recovered in Washington, DC. By age group, adults were associated with the highest percent (17 percent), followed by youth (10 percent) and juveniles (4 percent).

Most Frequently Traced Crime Guns by Manufacturer and Caliber (Table D)

	Manufacturer	Caliber	Type of Crime Gun
1.	Smith & Wesson	.38	Revolver
2.	Ruger	9mm	Semiautomatic Pistol
3.	Smith & Wesson	9mm	Semiautomatic Pistol
4.	Harrington & Richardson	.32	Revolver
5.	Raven Arms	.25	Semiautomatic Pistol
6.	Lorcin Engineering	.380	Semiautomatic Pistol
7.	Mossberg	12 GA	Shotgun
8.	Smith & Wesson	.357	Revolver
9.	Taurus	.38	Revolver
10.	Remington Arms	12 GA	Shotgun

Most Frequently Traced Fast Time-to-Crime Guns (Table E)

The following frequently traced firearms were recovered in crime within three years or less of having been purchased as new guns from a Federal firearms licensee for more than 50 percent of recoveries where a time-to-crime could be calculated.

	Juvenile	
Manufacturer Bryco Arms	Caliber .380	Type of Crime Gun Semiautomatic Pistol
	Youth	
Manufacturer	Caliber	Type of Crime Gun
Lorcin Engineering	9mm	Semiautomatic Pistol
Hi-Point	9mm	Semiautomatic Pistol
	Adult	
Manufacturer	Caliber	Type of Crime Gun
Glock G.m.b.H.	9mm	Semiautomatic Pistol

Geographic Sources (Table F)

In-State. District of Columbia Federal firearms licensees (FFLs) were the source of 3 percent of all traceable crime guns recovered in Washington, DC.

Regional. 59 percent of Washington, DC's traceable crime guns were first purchased in the nearby States of Maryland and Virginia.

National. An additional 18 percent of traceable guns recovered in Washington, DC were first purchased at FFLs in Southern States: North Carolina, Florida, Georgia, and South Carolina.

Distance. Less than 24 percent of crime guns recovered in Washington, DC were first purchased at FFLs located 10 miles or less from Washington, DC. 45 percent of crime guns recovered in Washington, DC were first purchased at FFLs located 100 miles or more from Washington, DC.

Report Period : January 1, 2000 - December 31, 2000

Table A: Crime Gun Trace Requests: Age of Possessor and Relationship to Purchaser

This table provides information about the possessors of the crime guns for which trace requests were submitted from this community to the National Tracing Center. Since not all recovered firearms are found in an individual's possession, not all crime guns can be associated with a possessor when a trace request is made. Identifying cases where the purchaser is not the same individual as the possessor allows the law enforcement agency to focus on firearms that change hands before they are recovered as crime guns. Interim transfers can involve legal or illegal activity, including (but not limited to) gift exchange, straw purchase, resale of the firearm by licensed or unlicensed sellers, theft, or a combination of these.

	Number of Requests	Percent of Requests
Trace Requests	1,959	100.0
Trace Requests for which Possessor's Age Can Be Determined	932	47.6
Crime Gun Trace Requests With:		
Juvenile Possessor(Ages 17 & Younger)Youth Possessor(Ages 18 - 24)Adult Possessor(Ages 25 & Older)	90 456 386	9.7 48.9 41.4
Trace Requests for Which a Possessor Can Be Identified	969	49.5
Trace Requests Identify Possessor's Date of Birth*	932	47.6
Trace Requests Identify Possessor's Place of Birth	329	16.8
Trace Results Identify Purchaser	956	48.8
Trace Identifies Both Purchaser and Possessor	543	27.7
Possessor Is Not the Same Individual as the Purchaser	503	92.6**

* Possessor age is sometimes provided instead of possessor DOB.

** The denominator used to calculate this result is the total number of trace requests where both a purchaser and possessor have been identified.

Report Period : January 1, 2000 - December 31, 2000

Table B: Crime Gun Trace Requests: Crime Type by Age of Possessor

This table depicts the crimes most frequently associated with crime gun trace requests submitted from this community by age. This information can be useful in developing an enforcement or intervention strategy that focuses on particular types of crimes. The general term "Firearm Offenses" can include any offense or crime in which a firearm was involved. It is also commonly used by local law enforcement agencies and the National Tracing Center when more detailed crime information is not available at the time the trace request is submitted to the National Tracing Center.

to the National Tracing Center.		Juvenile	Youth	Adult	Age
Crime Type	Total	(ages 17 & younger)	(ages 18-24)	(ages 25 & older)	Unknown
Number of Trace Requests					
Firearm Offenses	1,117	82	404	320	311
Homicide	57	0	5	6	46
Kidnapping	0	0	0	0	0
Robbery	19	3	5	2	9
Sex Crimes	6	0	0	0	6
Assaults/Threats	85	2	15	19	49
Burglary/Theft/Fraud	8	0	0	2	6
Vice Crimes	0	0	0	0	0
Narcotics	70	2	26	30	12
Other Crime Types*	597	1	1	7	588
Total	1,959	90	456	386	1,027
		Juvenile	Youth	Adult	Age
Crime Type	Total	Juvenile (ages 17 & younger)			-
Crime Type Number of Trace Requests	Total				-
	Total 57.0				-
Number of Trace Requests		(ages 17 & younger)	(ages 18-24)	(ages 25 & older)	Unknown
Number of Trace Requests Firearm Offenses	57.0	(ages 17 & younger) 91.1	(ages 18-24) 88.6	(ages 25 & older) 82.9	Unknown 30.3
Number of Trace Requests Firearm Offenses Homicide	57.0 2.9	(ages 17 & younger) 91.1 0.0	(ages 18-24) 88.6 1.1	(ages 25 & older) 82.9 1.6	Unknown 30.3 4.5
Number of Trace Requests Firearm Offenses Homicide Kidnapping	57.0 2.9 0.0	(ages 17 & younger) 91.1 0.0 0.0	(ages 18-24) 88.6 1.1 0.0	(ages 25 & older) 82.9 1.6 0.0	Unknown 30.3 4.5 0.0
Number of Trace Requests Firearm Offenses Homicide Kidnapping Robbery	57.0 2.9 0.0 1.0	(ages 17 & younger) 91.1 0.0 0.0 3.3	(ages 18-24) 88.6 1.1 0.0 1.1	(ages 25 & older) 82.9 1.6 0.0 0.5	Unknown 30.3 4.5 0.0 0.9
Number of Trace Requests Firearm Offenses Homicide Kidnapping Robbery Sex Crimes Assaults/Threats Burglary/Theft/Fraud	57.0 2.9 0.0 1.0 0.3 4.3 0.4	(ages 17 & younger) 91.1 0.0 0.0 3.3 0.0 2.2 0.0	(ages 18-24) 88.6 1.1 0.0 1.1 0.0 3.3 0.0	(ages 25 & older) 82.9 1.6 0.0 0.5 0.0 4.9 0.5	Unknown 30.3 4.5 0.0 0.9 0.6 4.8 0.6
Number of Trace Requests Firearm Offenses Homicide Kidnapping Robbery Sex Crimes Assaults/Threats	57.0 2.9 0.0 1.0 0.3 4.3	(ages 17 & younger) 91.1 0.0 0.0 3.3 0.0 2.2	(ages 18-24) 88.6 1.1 0.0 1.1 0.0 3.3	(ages 25 & older) 82.9 1.6 0.0 0.5 0.0 4.9	Unknown 30.3 4.5 0.0 0.9 0.6 4.8
Number of Trace Requests Firearm Offenses Homicide Kidnapping Robbery Sex Crimes Assaults/Threats Burglary/Theft/Fraud	57.0 2.9 0.0 1.0 0.3 4.3 0.4	(ages 17 & younger) 91.1 0.0 0.0 3.3 0.0 2.2 0.0	(ages 18-24) 88.6 1.1 0.0 1.1 0.0 3.3 0.0	(ages 25 & older) 82.9 1.6 0.0 0.5 0.0 4.9 0.5	Unknown 30.3 4.5 0.0 0.9 0.6 4.8 0.6
Number of Trace Requests Firearm Offenses Homicide Kidnapping Robbery Sex Crimes Assaults/Threats Burglary/Theft/Fraud Vice Crimes	$57.0 \\ 2.9 \\ 0.0 \\ 1.0 \\ 0.3 \\ 4.3 \\ 0.4 \\ 0.0$	(ages 17 & younger) 91.1 0.0 0.0 3.3 0.0 2.2 0.0 0.0 0.0	(ages 18-24) 88.6 1.1 0.0 1.1 0.0 3.3 0.0 0.0	(ages 25 & older) 82.9 1.6 0.0 0.5 0.0 4.9 0.5 0.0	Unknown 30.3 4.5 0.0 0.9 0.6 4.8 0.6 0.0

* Other crime types include, but are not limited to, the following violations: public peace, property crimes, family offenses, traffic offenses, and public order crimes.

Crime Gun Trace Reports (2000) • July 2002

Report Period : January 1, 2000 - December 31, 2000

Table C: Crime Gun Trace Requests: Type of Firearm by Age of Possessor

This table depicts the number of crime gun trace requests from this community by firearm type. Recoveries are identified as having been from adults, youth, juveniles, age unknown, and from all groups combined. This information can be useful in developing an enforcement strategy that focuses on the kinds of crime guns used by particular age groups.

		Juvenile	Youth	Adult	Age
Crime Type	Total	(ages 17 & younger)	(ages 18-24)	(ages 25 & older)	Unknown
Number of Trace Requests					
Semiautomatic Pistol	1,034	64	293	220	457
Revolver	550	22	115	96	317
Rifle	151	2	17	28	104
Shotgun	212	2	28	38	144
Derringer	9	0	3	3	3
Combination Gun*	0	0	0	0	0
Destructive Device**	1	0	0	0	1
Machine Gun	1	0	0	1	0
Unknown Gun Type	1	0	0	0	1
Total	1,959	90	456	386	1,027
		Juvenile	Youth	Adult	Age
Crime Type	Total	Juvenile (ages 17 & younger)			-
Crime Type Number of Trace Requests	Total				-
	Total 52.8				-
Number of Trace Requests		(ages 17 & younger)	(ages 18-24)	(ages 25 & older)	Unknown
Number of Trace Requests Semiautomatic Pistol	52.8	(ages 17 & younger) 71.1	(ages 18-24) 64.3	(ages 25 & older) 57.0	Unknown 44.5
Number of Trace Requests Semiautomatic Pistol Revolver	52.8 28.1	(ages 17 & younger) 71.1 24.4	(ages 18-24) 64.3 25.2	(ages 25 & older) 57.0 24.9	Unknown 44.5 30.9
Number of Trace Requests Semiautomatic Pistol Revolver Rifle	52.8 28.1 7.7	(ages 17 & younger) 71.1 24.4 2.2	(ages 18-24) 64.3 25.2 3.7	(ages 25 & older) 57.0 24.9 7.3	Unknown 44.5 30.9 10.1
Number of Trace Requests Semiautomatic Pistol Revolver Rifle Shotgun	52.8 28.1 7.7 10.8	(ages 17 & younger) 71.1 24.4 2.2 2.2	(ages 18-24) 64.3 25.2 3.7 6.1	(ages 25 & older) 57.0 24.9 7.3 9.8	Unknown 44.5 30.9 10.1 14.0
Number of Trace Requests Semiautomatic Pistol Revolver Rifle Shotgun Derringer	52.8 28.1 7.7 10.8 0.5	(ages 17 & younger) 71.1 24.4 2.2 2.2 0.0	(ages 18-24) 64.3 25.2 3.7 6.1 0.7	(ages 25 & older) 57.0 24.9 7.3 9.8 0.8	Unknown 44.5 30.9 10.1 14.0 0.3
Number of Trace Requests Semiautomatic Pistol Revolver Rifle Shotgun Derringer Combination Gun*	52.8 28.1 7.7 10.8 0.5 0.0	(ages 17 & younger) 71.1 24.4 2.2 2.2 0.0 0.0 0.0	(ages 18-24) 64.3 25.2 3.7 6.1 0.7 0.0	(ages 25 & older) 57.0 24.9 7.3 9.8 0.8 0.0	Unknown 44.5 30.9 10.1 14.0 0.3 0.0
Number of Trace Requests Semiautomatic Pistol Revolver Rifle Shotgun Derringer Combination Gun* Destructive Device**	52.8 28.1 7.7 10.8 0.5 0.0 0.1	(ages 17 & younger) 71.1 24.4 2.2 2.2 0.0 0.0 0.0 0.0	(ages 18-24) 64.3 25.2 3.7 6.1 0.7 0.0 0.0	(ages 25 & older) 57.0 24.9 7.3 9.8 0.8 0.0 0.0	Unknown 44.5 30.9 10.1 14.0 0.3 0.0 0.1

* A combination gun is a multi-barreled firearm designed or redesigned, made or remade, and intended to be fired some combination from the shoulder having two or more different caliber barrels. Such firearms generally exhibit of rifled barrels and smoothbore shotgun barrels.

** A destructive device is any type of weapon by whatever name known which will, or which may be readily converted to, expel a projectile by the action of an explosive or other propellant, and which has any barrel with a bore of more than one-half inch in diameter.

Report Period : January 1, 2000 - December 31, 2000

Table D: Most Frequent Crime Gun Trace Requests:Manufacturer, Caliber, and Type by Age of Possessor

This table depicts the most frequently recovered and traced crime guns by firearm type, manufacturer, and caliber in this community. This report does not distinguish among models of firearms of the same manufacturer, caliber, and type. For instance, all .38 caliber revolvers manufactured by Smith & Wesson are considered as a group. Recovered crime guns are often concentrated among relatively few kinds of firearms.

uvenile (ages 17 & younger)		(ages 17 & younger) Number of Kinds of Crime Guns		Percent of Crime Guns
Total		63	90	100.0
Most Frequent Kinds of	Crime Guns	7	26	28.9
All Other Kinds of Crim		56	64	71.1
Manufacturer	Caliber	Type of Crime Gun	Number of Crime Guns	Percent of Crime Guns
Bryco Arms	.380	Semiautomatic Pistol	5	5.6
Lorcin Engineering	.380	Semiautomatic Pistol	4	4.4
Ruger	9mm	Semiautomatic Pistol	4	4.4
Taurus	.38	Revolver	4	4.4
Davis Industries	.380	Semiautomatic Pistol	3	3.3
Harrington & Richardson	.32	Revolver	3	3.3
Raven Arms	.25	Semiautomatic Pistol	3	3.3

Youth (ages 18-24)		Number of Kinds of Crime Guns	Number of Crime Guns	Percent of Crime Guns
Total		171	456	100.0
Most Frequent Kinds of C	crime Guns	8	101	22.1
All Other Kinds of Crime		163	355	77.9
Manufacturer	Caliber	Type of Crime Gun	Number of Crime Guns	Percent of Crime Guns
Smith & Wesson	.38	Revolver	17	3.7
Ruger	9mm	Semiautomatic Pistol	14	3.1
Smith & Wesson	9mm	Semiautomatic Pistol	14	3.1
Lorcin Engineering	9mm	Semiautomatic Pistol	12	2.6
Taurus	9mm	Semiautomatic Pistol	12	2.6
Bryco Arms	.380	Semiautomatic Pistol	11	2.4
Hi-Point	9mm	Semiautomatic Pistol	11	2.4
Rossi	.38	Revolver	10	2.2

Adult (ages 25 & older)		Number of Kinds of Crime Guns	Number of Crime Guns	Percent of Crime Guns
Total		167	386	100.0
Most Frequent Kinds of	Crime Guns	10	104	26.9
All Other Kinds of Crim		157	282	73.1
Manufacturer	Caliber	Type of Crime Gun	Number of Crime Guns	Percent of Crime Guns
Smith & Wesson	.38	Revolver	16	4.1
Ruger	9mm	Semiautomatic Pistol	14	3.6
Lorcin Engineering	.380	Semiautomatic Pistol	11	2.8
Remington Arms	12 GA	Shotgun	11	2.8
Ruger	.357	Revolver	11	2.8
Lorcin Engineering	9mm	Semiautomatic Pistol	9	2.3
Smith & Wesson	9mm	Semiautomatic Pistol	9	2.3
Taurus	.38	Revolver	9	2.3
Colt	.45	Semiautomatic Pistol	7	1.8
Glock G.m.b.H.	9mm	Semiautomatic Pistol	7	1.8

All Crime Guns in this Juris	All Crime Guns in this Jurisdiction*		Number of Crime Guns	Percent of Crime Guns
Total		386	1,959	100.0
Most Frequent Kinds of	Crime Guns	10	416	21.2
All Other Kinds of Crime		376	1,543	78.8
			Number of	Percent of
Manufacturer	Caliber	Type of Crime Gun	Crime Guns	Crime Guns
Smith & Wesson	.38	Revolver	74	3.8
Ruger	9mm	Semiautomatic Pistol	62	3.2
Smith & Wesson	9mm	Semiautomatic Pistol	39	2.0
Harrington & Richardson	.32	Revolver	37	1.9
Raven Arms	.25	Semiautomatic Pistol	35	1.8
Lorcin Engineering	.380	Semiautomatic Pistol	34	1.7
Mossberg	12 GA	Shotgun	34	1.7
Smith & Wesson	.357	Revolver	34	1.7
Taurus	.38	Revolver	34	1.7
Remington Arms	12 GA	Shotgun	33	1.7

* This section reports the most frequent guns traced for all age groups and an additional 1,027 trace requests where the possessor's age is unknown.

Report Period : January 1, 2000 - December 31, 2000

Table E: Time-to-Crime for Most Frequently Traced Crime Guns by Manufacturer, Caliber, and Type

This table depicts time-to-crime for those crime guns most frequently requested for tracing in this community as depicted in table D; in this table the guns are ranked by median time-to-crime. Time-to-crime is the period of time between the retail sale of a firearm by a Federal firearms licensee and the date the firearm is recovered by enforcement officials or requested for tracing. A short time-to-crime can be an indicator of illegal firearms trafficking. In the tables below, the proportion of traceable firearms showing a time-to-crime of three years or less is shown; experienced trafficking investigators view a time-to-crime of three years or less as an especially useful trafficking indicator. Time-to-crime information can be useful in developing an enforcement strategy that identifies and investigates the specific sources of these firearms.

Juvenile (ages 17 & younger)			umber of rime Guns	Time-to-Crime Median Time- of 3 Years			Fastest	
Manufacturer	Caliber	Type of Crime Gun	All	With Time- to-Crime*		or le Number	ess Percent**	Case (in days)***
Bryco Arms	.380	Semiautomatic Pistol	5	2	3.8	1	50.0	321
Lorcin Engineering	.380	Semiautomatic Pistol	4	3	3.7	1	33.3	1,074
Ruger	9mm	Semiautomatic Pistol	4	4	6.7	1	25.0	664
Taurus	.38	Revolver	4	2	8.2	0	0.0	2,964
Davis Industries	.380	Semiautomatic Pistol	3	3	3.8	1	33.3	632
Harrington & Richard	son .32	Revolver	3	1	27.2	0	0.0	9,924
Raven Arms	.25	Semiautomatic Pistol	3	3	18.7	0	0.0	5,325

Youth (ages 18-24)			umber of ime Guns	Median Time-	Time-to of 3 Y	-	Fastest	
Manufacturer	Caliber	Type of Crime Gun	All	With Time- to-Crime*	to-Crime in Years	-Crime or less		Case (in days)***
Smith & Wesson	.38	Revolver	17	4	18.5	0	0.0	3,495
Ruger	9mm	Semiautomatic Pistol	14	11	4.1	4	36.4	22
Smith & Wesson	9mm	Semiautomatic Pistol	14	9	6.4	3	33.3	99
Lorcin Engineering	9mm	Semiautomatic Pistol	12	10	3.4	5	50.0	171
Taurus	9mm	Semiautomatic Pistol	12	5	11.8	1	20.0	925
Bryco Arms	.380	Semiautomatic Pistol	11	8	3.4	3	37.5	1
Hi-Point	9mm	Semiautomatic Pistol	11	11	2.8	6	54.5	119
Rossi	.38	Revolver	10	8	3.8	3	37.5	534

Number of

Adult (ages 25 & older)

		- /	Cr	ime Guns	Median Time-			Fastest
				With Time-	to-Crime	or le		Case (in
Manufacturer	Calibe	rType of Crime Gun	All	to-Crime*	in Years	Number	Percent**	days)***
Smith & Wesson	.38	Revolver	16	7	11.2	2	28.6	214
Ruger	9mm	Semiautomatic Pistol	14	13	3.4	5	38.5	180
Lorcin Engineering	.380	Semiautomatic Pistol	11	7	4.4	2	28.6	440
Remington Arms	12 GA	Shotgun	11	6	8.4	2	33.3	446
Ruger	.357	Revolver	11	8	11.5	1	12.5	1,027
Lorcin Engineering	9mm	Semiautomatic Pistol	9	6	4.3	2	33.3	374
Smith & Wesson	9mm	Semiautomatic Pistol	9	7	7.1	3	42.9	174
Taurus	.38	Revolver	9	7	4.9	3	42.9	130
Colt	.45	Semiautomatic Pistol	7	3	6.1	1	33.3	77
Glock G.m.b.H.	9mm	Semiautomatic Pistol	7	4	4.0	2	50.0	485

All Crime Guns in this Jurisdiction****			umber of ime Guns	Median Time-	Time-to-Crime of 3 Years		Fastest	
Manufacturer	Calibe	rType of Crime Gun	All	With Time- to-Crime*	to-Crime in Years	or le Number	ess Percent**	Case (in days)***
Smith & Wesson	.38	Revolver	74	18	11.7	3	16.7	214
Ruger	9mm	Semiautomatic Pistol	62	50	4.4	15	30.0	22
Smith & Wesson	9mm	Semiautomatic Pistol	39	28	6.9	8	28.6	99
Harrington & Richard	son .32	Revolver	37	12	24.8	0	0.0	1,927
Raven Arms	.25	Semiautomatic Pistol	35	23	15.2	0	0.0	3,043
Lorcin Engineering	.380	Semiautomatic Pistol	34	22	3.8	6	27.3	236
Mossberg	12 GA	Shotgun	34	24	4.0	9	37.5	20
Smith & Wesson	.357	Revolver	34	14	10.5	2	14.3	934
Taurus	.38	Revolver	34	24	5.1	8	33.3	0
Remington	12 GA	Shotgun	33	16	10.9	2	12.5	446

- * Time-to-crime can only be calculated when a trace is completed and a recovery date is submitted. Table J provides further explanation as to why a trace cannot be completed, such that a time-to-crime cannot be established.
- ** The denominator used to calculate this result is the total number of trace requests where a time-to-crime was established.
- *** A time-to-crime of 0 days indicates the recovery of a firearm during or immediately following a sale from a Federal firearms licensee.
- **** This table is based on crime guns associated with adults, youth, juveniles, and individuals whose ages are unknown.

Time-to-Crime

Report Period : January 1, 2000 - December 31, 2000

Table F: Most Frequent Source States for Crime Guns Traced to a Firearms Dealer

This table depicts the most frequent source States for crime guns recovered in this community and traced to a firearms dealer. This information can be useful in developing an enforcement strategy that identifies and investigates the specific illegal sources of crime guns from those areas. A further breakdown shows how many crime guns were recovered within this community's county, within an adjacent county, and from other counties within the State.

Total

Juvenile (ages 17 & younger)

TOtal						
Number of Crime Guns	Percent of Crime Guns*	Number of Crime Guns	Percent of Crime Guns**			
		16	37.2			
		13	30.2			
		2	4.7			
		2	4.7			
		2	4.7			
		2	4.7			
		37	86.0			
		6	14.0			
		43	100.0			
-			Crime Guns Crime Guns* Crime Guns 16 13 2 2 2 2 2 2 2 2 2 2 37 6 6 6			

Youth (ages 18-24) Crime Gun Source State	Number of Crime Guns	Percent of Crime Guns*	Total Number of Crime Guns	Percent of Crime Guns**
Maryland			83	32.0
Virginia			69	26.6
Georgia			21	8.1
South Carolina			17	6.6
West Virginia			13	5.0
North Carolina			12	4.6
Ohio			7	2.7
District of Columbia			6	2.3
Florida			5	1.9
Kentucky			4	1.5
Total for the Top Source States			237	91.5
Total for the Other Source States***			22	8.5
Total of All Crime Guns with a Source State Identified			259	100.0

Adult (ages 25 & older)

Total							
	Percent of Crime Guns*	Number of Crime Guns	Percent of Crime Guns**				
		61	28.0				
		54	24.8				
		21	9.6				
		10	4.6				
		9	4.1				
		7	3.2				
		7	3.2				
		6	2.8				
		5	2.3				
		180	82.6				
		38	17.4				
		218	100.0				
	mber of ne Guns		mber of Percent of Number of Crime Guns 61 54 21 10 9 7 7 6 5 180 38				

All Crime Guns in this Jurisdiction***	*		Total	
Crime Gun Source State	Number of Crime Guns	Percent of Crime Guns*	Number of Crime Guns	Percent of Crime Guns**
Maryland			287	30.0
Virginia			274	28.7
North Carolina			61	6.4
Georgia			46	4.8
South Carolina			38	4.0
West Virginia			32	3.3
District of Columbia			28	2.9
Pennsylvania			23	2.4
Florida			22	2.3
Texas			20	2.1
Total for the Top Source States			831	86.9
Total for the Other Source States***			125	13.1
Total of All Crime Guns with a Source State Identified			956	100.0

* The denominator used to calculate this result is the total of all crime guns recovered in the State in which this community is located.

** The denominator used to calculate this result is the total of all crime guns where a source State is identified.

*** Other source States may include Guam, Puerto Rico, and/or the Virgin Islands.

**** This table is based on crime guns associated with adults, youth, juveniles, and individuals whose ages are unknown.

Total

Report Period : January 1, 2000 - December 31, 2000

Table G: Dealer Trace Frequency and Distance to Recovery

This table depicts the number of firearms dealers associated with crime gun traces. The second part of this table depicts the distance to crime gun recovery location as defined by the number of miles between the business location of the federally licensed firearms dealer and the number of crime guns recovered by law enforcement within distance ranges. This information may be useful for establishing an enforcement strategy that focuses on the number of expected crimes gun recoveries relative to firearm dealer locations.

	Number of Traces to a	Tra	ces	Dea	aler
City	Dealer	Percent	Number	Percent	Number
Washington					
	1 or more	100.0	649	100.0	360
	2 or more	55.5	360	19.7	71
	5 or more	36.2	235	5.6	20
	10 or more	20.2	131	1.4	5
	25 or more	12.0	78	0.3	1

Dealer Trace Frequency

Distance from Dealer to Recovery Crosstabulation

	Distance from Dealer to Recovery							
	0-5	6-10	11-25	26-50	51-100	101-250	250+	Total
Count	31	76	89	28	24	72	131	451
Percent Within City	6.9	16.9	19.7	6.2	5.3	16.0	29.0	100.0

Report Period : January 1, 2000 - December 31, 2000

Table H: Crime Guns with Obliterated Serial Numbers*

Crime guns can have partially or completely obliterated serial numbers. This report reflects an undercount of obliterated and restored serial numbers because, among other reasons, trace requests from local law enforcement agencies may not indicate when obliterated serial numbers have already been restored prior to their submission to the National Tracing Center.

to the National Tracing Center.	All Crime Guns		Buns with Serial Numbers
Juvenile (ages 17 & younger) Type of Firearm	Number	Number Obliterated	Percent Obliterated**
Semiautomatic Pistol	64	6	9.4
Revolver	22	2	9.1
Derringer	0	0	0.0
Total	86	8	9.3
Youth (ages 18-24)		Number	Percent
Type of Firearm	Number	Obliterated	Obliterated**
Semiautomatic Pistol	293	30	10.2
Revolver	115	2	1.7
Derringer	3	0	0.0
Total	411	32	7.8
Adult (ages 25 & older)		Number	Percent
Type of Firearm	Number	Obliterated	Obliterated**
Semiautomatic Pistol	220	11	5.0
Revolver	96	2	2.1
Derringer	3	0	0.0
Total	319	13	4.1
All Ages in this Jurisdiction		Number	Percent
Type of Firearm	Number	Obliterated	Obliterated**
Semiautomatic Pistol	1,034	81	7.8
Revolver	550	17	3.1
Derringer	9	1	11.1
Total	1,593	99	6.2

* Figures on obliterated serial numbers include handguns only. It is not always possible to determine from trace information whether the serial number of a long gun has been obliterated.

** Based on the trace requests for which the possessor's age can be determined.

Report Period : January 1, 2000 - December 31, 2000

Table I: Results of Crime Gun Traces: Age of Possessor

This table depicts the number of crime gun trace requests received by the National Tracing Center from this community, the number and percentage of crime gun traces that were initiated, and the extent to which the trace progressed. Where a trace identifies a Federal firearms licensee, the National Tracing Center can generally determine the source State of the firearm and the date on which it was first sold at retail. Further information from the Federal firearms licensee is required to identify first purchasers.

	Number of Crime Gun Trace Requests	Percent of Crime Gun Trace Requests	Percent of Crime Gun Traces Initiated
Juvenile (ages 17 & younger)			
Crime Gun Trace Requests	90	100.0	
Traces Initiated*	82	91.1	100.0
Traced to FFL**	52	57.8	63.4
Purchaser Identified***	43	47.8	52.4
Youth (ages 18-24)			
Crime Gun Trace Requests	456	100.0	
Traces Initiated*	420	92.1	100.0
Traced to FFL**	310	68.0	73.8
Purchaser Identified***	259	56.8	61.7
Adult (ages 25 & older)			
Crime Gun Trace Requests	386	100.0	
Traces Initiated*	349	90.4	100.0
Traced to FFL**	262	67.9	75.1
Purchaser Identified***	218	56.5	62.5
All Crime Guns in this Jurisdiction*	***		
Crime Gun Trace Requests	1,959	100.0	
Traces Initiated*	1,718	87.7	100.0
Traced to FFL**	1,175	60.0	68.4
Purchaser Identified***	956	48.8	55.6

* Crime gun trace requests may not be initiated for various reasons, such as: Federal law did not require dealers to maintain records prior to 1969; the firearm is classified as a military weapon; the weapon described is not a firearm as defined in Federal law; the weapon described is subject to the National Firearms Act (NFA), and/or the weapon described is a blackpowder firearm. Firearms predating the enactment of the 1968 Gun Control Act are generally untraceable.

** Reasons that crime guns may not be traced to a Federal firearms licensee include: manufacturer or wholesaler records were incomplete, destroyed, missing, not properly maintained, illegible, seized by law enforcement officials, or were not received by the NTC Out-of-Business records section when one of those entities went out of business.

*** Reasons crime guns may not be traceable to a first purchaser include: retailer records were incomplete, destroyed, missing, not properly maintained, illegible, seized by law enforcement officials, or were not received by the NTC Out-of-Business section when the FFL went out of business.

**** This table is based on crime guns associated with adults, youth, juveniles, and individuals whose ages are unknown.

Report Period : January 1, 2000 - December 31, 2000

Table J: Results of Crime Gun Traces: Detailed Analyses

	Number of Crime Gun	Percent of Crime Gun
Crime Gun Trace Requests	1,959	100.0
Crime Gun Trace Not Initiated	241	12.3
Reasons Trace Not Initiated*		
Firearm Manufactured Before 1969 and Not Traceable		
Through Out-of-Business Records	234	11.9
Trace Request Submitted for Informational Purposes Only	2	0.1
Other Reasons	5	0.3
Crime Gun Trace Initiated	1,718	87.7
Trace Initiated: Purchaser Identified	956	48.8
Trace Initiated: Purchaser Not Identified	762	38.9
Reasons Purchaser Not Identified		
Trace Terminated at Manufacturer/Importer Stage	477	24.3
Problem with Manufacturer Name	65	3.3
Problem with Importer Name	123	6.3
Problem with Crime Gun Serial Number**	275	14.0
Insufficient Information (unspecified)	0	0.0
Crime Gun Previously Reported Stolen***	14	0.7
Trace Terminated at Wholesaler/Retail Dealer Stage	219	11.2
No Response	8	0.4
Records Not Available	27	1.4
Records on This Crime Gun Not Available	129	6.6
20 Year Record Retention Requirement Expired	44	2.2
Crime Gun Reported Stolen During Inquiry	11	0.6
Other Dispositions	66	3.4
Terminated by Law Enforcement	11	0.6
Special Conditions	55	2.8

- * Crime gun trace requests may not be initiated for various reasons, such as: the NTC received incorrect information or insufficient information to complete a firearm's trace request, improper nomenclature of a firearm, or misidentification of a firearm or the firearm's importer. Firearms predating the enactment of the 1968 Gun Control Act are generally untraceable.
- ** This category includes misread, obliterated, and obscured serial numbers. The number submitted may also be wrongly identified as a serial number or may not match records of guns manufactured. See Table G: Crime Guns with Obliterated Serial Numbers.
- *** These are commercial thefts reported by manufacturers, retailers, or interstate carriers. Reporting is mandatory for manufacturers and retailers and voluntary for interstate carriers. Thefts from private individuals are not included in this category.

Appendix A

Glossary

ASSOCIATE

Any person or persons who can be linked to the possessor of the crime gun at the time of its recovery by law enforcement.

ATF FORM 3310.4, MULTIPLE SALES REPORT

A form completed by all Federal Firearms Licensees (FFLs) whenever they transfer two or more handguns within 5 consecutive business days to the same individual. The completed form contains full identifying information concerning the purchaser, the firearms, the date of transfer, and the FFL. FFLs are required by Federal law to forward this form to the National Tracing Center either by fax or mail by the close of business on the day on which the sale occurs. 18 U.S.C., Chapter 44, Sec 923 (g)(3).

ATF NATIONAL TRACING CENTER DIVISION (NTC)

The Division includes the National Tracing Branch (NTB) and the Crime Gun Analysis Branch (CGAB). The NTB works with law enforcement entities and the firearms industry to trace the origin and initial sale history of a firearm recovered by law enforcement officials in the United States or abroad. In some instances, the NTB traces crime guns that are sold as used guns by FFLs. The NTB is also the repository for all FFL out-of-business records and multiple sales records. The CGAB provides investigative leads to ATF field personnel, houses the FFL lost and stolen firearms reports, supports the worldwide law enforcement community by identifying firearms traffickers who supply firearms to criminals and juveniles, and prepares maps, trends, and pattern analyses, including the annual Crime Gun Trace Reports.

CALIBER

The diameter of a projectile intended to be expelled from a firearm or the dimension of the bore of a given firearm.

COLLECTOR

Any person who acquires, holds, or disposes of firearms as curios or relics.

COMPREHENSIVE TRACING

The tracing by law enforcement of all recovered crime guns in a geographic area (e.g., town, county, metropolitan area, or State). Trace information is used to maximize investigative leads for use in identifying illegal firearms traffickers and violent criminals, and to analyze crime gun trends and patterns.

CRIME GUN

A crime gun is any firearm that is illegally possessed, used in a crime, or suspected to have been used in a crime. An abandoned firearm may also be categorized as a crime gun if it is suspected it was used in a crime or illegally possessed.

DEALER

Any person engaged in the business of selling firearms at wholesale or retail, or any person engaged in the business of repairing firearms or of making or fitting special barrels, stocks, or trigger mechanisms to firearms, or any licensee who is a pawnbroker.

ELECTRONIC TRACE SUBMISSION SYSTEM (ETSS)

ETSS can be a stand-alone or part of a networked, multi-user system that enables ATF Field Offices and other law enforcement organizations to capture firearm trace related data. This data is exported from ETSS and the batch file is then electronically sent for processing to the National Tracing Center (NTC).

ENGAGED IN THE BUSINESS

A person is engaged in the business as a dealer in firearms if he or she devotes time, attention, and labor to dealing in firearms as a regular course of trade or business with the principal objective of livelihood and profit through the repetitive purchase and resale of firearms. The term does not include a person who makes occasional sales, exchanges, or purchases of firearms for the enhancement of a personal collection or for a hobby, or who sells all or part of his or her personal collection of firearms.

FEDERAL FIREARMS LICENSEE (FFL)

Any persons, including a partnership, corporation, or business entity, holding a valid license issued by ATF that allows them or their employees to engage in the business of dealing, manufacturing, importing, repairing or pawnbrokering firearms. By law, all FFLs must keep records of their firearms transactions and forward all their records to ATF upon going out of business.

FIREARM SERIAL NUMBER

The Gun Control Act of 1968 requires that an individual serial number be affixed to firearms manufactured or imported into the United States. This unique serial number is one of several key elements used in accurately identifying a firearm and tracing it to the FFL who first sold it to an unlicensed purchaser.

FIREARM TRACE

The systematic process of tracking a recovered crime gun's history from its source (manufacturer/importer) through the chain of distribution (wholesaler/retailer) to the individual who first purchases the firearm.

FIREARM TRACE REQUEST

Information submitted to the NTB by the law enforcement community to solve individual crimes and acquire illegal trafficking information. Requests may be submitted by telephone (high priority/urgent), facsimile, mail, or as an electronic file through several different formats. ATF trace request forms require specific information to include, but not limited to, a description of the firearm, the individuals possessing or associated with the firearm, the recovery location, and the underlying offense that brought the crime gun to the attention of law enforcement.

FIREARM TYPE

The NTC categorizes firearms into a number of types that include, but are not limited to, pistols, revolvers, derringers, shotguns, rifles, combination firearms, machine guns, destructive devices, and unknown gun type. Firearms are generally described by identifying the firearm type, manufacturer, and caliber. This information, together with additional data such as the serial number and model, are used to accurately trace a firearm.

SEMIAUTOMATIC PISTOL

Any repeating pistol which utilizes a portion of the energy of a firing cartridge to extract the fired cartridge case and chamber the next round, and which requires a separate pull of the trigger to fire each cartridge.

PISTOL

A weapon originally designed, made, and intended to fire a projectile (bullet) from one or more barrels when held in one hand, and having (a) a chamber(s) as an integral part(s) of, or permanently aligned with, the bore(s); and (b) a short stock designed to be gripped by one hand and at an angle to and extending below the line of the bore(s).

REVOLVER

A projectile weapon of the pistol type, having a breechloading chambered cylinder so arranged that the cocking of the hammer or movement of the trigger rotates it and brings the next cartridge in line with the barrel for firing.

DERRINGER

The term "derringer" has no legal definition, but for the purposes of this report it is interpreted as any one of a variety of small pocket or palm size pistols having one or more barrels.

RIFLE

A weapon designed or redesigned, made or remade, and intended to be fired from the shoulder, and designed or redesigned and made or remade to use the energy of the explosive in a fixed metallic cartridge to fire only a single projectile through a rifled bore for each single pull of the trigger.

SHOTGUN

A weapon designed or redesigned, made or remade, and intended to be fired from the shoulder, and designed or redesigned and made or remade to use the energy of the explosive in a fixed shotgun shell to fire through a smooth bore either a number of ball shot or a single projectile for each single pull of the trigger.

COMBINATION GUN

A multi-barreled firearm designed or redesigned, made or remade, and intended to be fired from the shoulder having two or more different caliber barrels. Such firearms generally exhibit some combination of rifled barrels and smoothbore shotgun barrels.

MACHINEGUN

This term includes, in part, any weapon which shoots, is designed to shoot, or can be readily restored to shoot, automatically more than one shot, without manual reloading, by a single function of the trigger. The term shall also include the frame or receiver of any such weapon.

DESTRUCTIVE DEVICE

This term includes, in part, any type of weapon by whatever name known which will, or which may be readily converted to, expel a projectile by the action of an explosive or other propellant, and which has any barrel with a bore of more than one-half inch in diameter.

IMPORTER

Any person engaged in the business of importing or bringing firearms or ammunition into the United States for purposes of sale or distribution. The term shall include any person who engages in such business on a part-time basis.

INVESTIGATIVE TRACE

Investigative traces are traces that go beyond the first retail purchaser through the chain of possession until the crime gun reaches the crime gun possessor. After its initial retail purchase, a crime gun may be transferred repeatedly before being used in a crime. Further information regarding the crime gun's trail is obtained by ATF field personnel and/or other members of the law enforcement community.

MANUFACTURER

Any person engaged in the business of manufacturing firearms or ammunition for purposes of sale or distribution. The term shall include any person who engages in such business on a part-time basis.

MARKET AREA

An area where firearms acquired in one or more source areas are possessed by individuals from whom they are later recovered.

OBLITERATED SERIAL NUMBER

Some individuals obliterate or attempt to obliterate the firearm serial number to make it more difficult to trace. ATF and local law enforcement agencies can restore the serial numbers of many of these crime guns. Obliteration of a serial number is a felony under Federal law, as is the possession of a firearm with an obliterated serial number.

PAWNBROKER

Any person whose business or occupation includes the taking or receiving, by way of pledge or pawn, of any firearm as security for the payment or repayment of money.

POSSESSOR

The individual in possession of a crime gun at the time of its recovery by law enforcement.

ONLINE LEAD

ATF's information system designed to produce investigative leads concerning illegal firearms trafficking. The system compiles trace information in order to identify recurring trends and patterns that may indicate illegal trafficking. Online LEAD is an investigative tool provided to ATF field offices for use by local and State task forces.

PURCHASER

The individual who purchases a firearm from an FFL. A firearm trace seeks to identify the FFL who first sold the crime gun and the first individual who purchased the firearm. This information can assist law enforcement officials in investigations and in understanding the sources of illegal trafficking in firearms.

SOURCE AREA

A geographic area where illegal firearms traffickers obtain firearms that they acquire and transport to other locations for unlawful resale and/or transfer.

SOURCE STATE

The State in which the FFL that first sold the crime gun at retail is located. The source State can only be determined if a trace identifies the FFL who sold the firearm.

STRAW PURCHASE

The acquisition of a firearm(s) from a Federally licensed firearms dealer by an individual (the straw purchaser) for the purpose of concealing the identity of the true intended receiver of the firearm(s).

STRAW PURCHASER

A person illegally purchasing a firearm from a Federally licensed firearms dealer for another person, including for unlicensed sellers, criminal users, juveniles, and other prohibited possessors. Straw purchasers may be friends, associates, relatives, or members of the same gang.

TIME-TO-CRIME

The period of time between a firearm's acquisition by an unlicensed person from a retail licensee and law enforcement's recovery of that firearm during use, or suspected use, in a crime. A short time-to-crime suggests the firearm will be easier to trace. This measure can be an important indicator of illegal firearms trafficking. In those instances where the date of recovery is not provided, the date of the trace request is utilized to calculate time-to-crime.

Appendix B

Technical Notes

1. Interpreting Information in National Tracing

Center Records from Participating Jurisdictions This note discusses limitations in using this information to compare one participating jurisdiction with another and to track the same jurisdiction from 1 year to the next.

The Youth Crime Gun Interdiction Initiative (YCGII) began in 1996. It is an emerging collaboration among Federal, State, and local law enforcement officials, ATF field offices, the ATF National Tracing Center, and ATF contractors from the academic community to improve enforcement of the Federal firearms laws, especially those relating to illegal firearms transfers to youth offenders, felons, juveniles, and other prohibited persons.

This is the fourth report published by ATF that uses information from trace requests submitted from YCGII jurisdictions to describe crime guns recovered by law enforcement agencies in those jurisdictions. This information improves the knowledge base for the enforcement of Federal and State firearm laws and regulations. It is, however, subject to several limitations. These arise out of three basic factors:

First, the program is undergoing constant change. Over the first 4 years of the YCGII program's operation, for United States cities with populations over 250,000 inhabitants, the percent of the population covered by participating YCGII jurisdictions increased from 28.5 percent to 80.4 percent (see Table B1). Over this period, the number of cities in the over 250,000population group also increased from 11 to 44 cities (or from 16.7 to 66.7 percent of this group). These improvements in program coverage are important because achieving comprehensive tracing in cities with populations of over 250,000 inhabitants has been a primary objective of the YCGII program. However, because of YCGII's rapid increases in program coverage, year-to-comparisons for aggregate population group of cities over 250,000 are inappropriate.

Second, the extent of program implementation varies from one jurisdiction to another based on each one's size, extent of agency computerization, information intake procedures, firearms-focused law enforcement activity, and the nature of its crime gun problem. At this stage of development, it is not appropriate to attempt to impose a single standard on all participating jurisdictions.

Third, the program is still developing. ATF and local law enforcement agencies are still learning from each other how to best implement this program and to utilize the information obtained. This report and others to be produced by the Crime Gun Analysis Branch (CGAB) of the National Tracing Center are part of that developing process.

These factors result in data limitations, among them changing law enforcement procedures to obtain all crime guns from all agencies does not happen immediately or consistently throughout a particular agency. In such jurisdictions, the lag in reporting recovered firearms to ATF will generate data on fewer firearms than law enforcement agencies actually recovered.

The data reported here also reflects the behavior of law enforcement agencies whose policies and practices, including when and how firearms are recovered and how those recoveries are recorded, are changing in response to local attention to firearms crimes. These changes could increase or decrease the number of firearms trace requests made to the National Tracing Center.

Crime rates are changing. Changes in the number of trace requests could reflect changes in the number of crime guns that come to the attention of law enforcement agencies.

While the 50 participating jurisdictions represent a wide spectrum of American life, they do not represent a national sample of law enforcement agencies or crime guns recovered by law enforcement agencies. Participation in this program is voluntary, and jurisdictions included were not selected to be representative of the nation as a whole, rather they were included primarily because of a focus on youth gun crime. In 2000, however, 44 of the 50 jurisdictions had a population over 250,000. The population of these 44 jurisdictions represents more than four-fifths of the population of all U.S. cities combined with

populations of 250,000 or more. This made it appropriate to generate summary data for these large cities as a group.

For these and other reasons, the available data from the participating jurisdictions does not yet constitute a fully developed statistical series from which reliable comparisons can be made from one reporting period to the next or from one participating jurisdiction to another. The data is used in this report as descriptive of the trace requests of particular jurisdictions during the past year. The nature of these limitations is similar to those initially encountered by the Federal Bureau of Investigation's Uniform Crime Reports program (UCR). Begun in the 1930's as a voluntary program by a few large jurisdictions, the UCR program has been developed over the past 70 years to include consistent definitions and standards, detailed reporting procedures, and nearly uniform participation by law enforcement agencies. The purpose of YCGII is to assist law enforcement by providing a detailed description of crime guns recovered in a given jurisdiction during the past year, and that is the most appropriate use of the data in this report.

Table B1: Percent of Cities and Percent of Population of Cities over250,000 Inhabitants Participating in the YCGII Program by Year

	YCGII Program Year			
	1997	1998	1999	2000
Percent of Cities over 250,000 in YCGII Program	16.7	30.3	45.5	66.7
Percent of Population in Cities in YCGII Program	28.5	54.1	67.2	80.4

2. National Analysis Based on 80.4 Percent of the Population of Cities with 250,000 or More Inhabitants

This percentage is sufficient for this report to constitute a national report on crime guns in cities of this size. ATF is providing the analysis on a population basis in order to permit use of crime gun trace information in conjunction with the FBI's Uniform Crime Reports, which publish the crime statistics submitted by law enforcement agencies by size of the jurisdiction's population.

3. Classification of Traces Based on Time and Geography

In order to include all crime guns traced from each city during the calendar year period of this report, the Crime Gun Analysis Branch employed the following criteria. If the recovery date on the trace fell within 2000, the trace was included. If no recovery date was given, but the trace was received by the National Tracing Center during 2000, the trace was also included. A careful analysis of recovery State, recovery city, tracing agency ORI Code, tracing agency name, local ATF office codes, and tracing agency city was conducted to determine which traces were from recoveries in each of the 50 cities. The ORI code is used to identify law enforcement agencies in the Firearms Tracing System database. If the recovery city and State fields included either a known city name or the name of a known sub-unit of a YCGII city (for example Bronx, NY), the trace was included in the analysis. If no recovery city was given, but the tracing agency was identified as the YCGII city's main police department or an agency whose jurisdiction was only within the city, the trace was also included.

4. Calculation of Percentages

The tables and figures in this report were prepared using the Statistical Package for the Social Sciences (SPSS) or Microsoft Excel software. We have chosen to report all percentages as these programs calculated them. It is occasionally possible, using a calculator or different software, to produce percentages that differ by as much as 0.1 percent from the reported percentages. 5. Possessor's Age

Table B2: Age of Possessor from Figure 1

$\begin{array}{cccccccccccccccccccccccccccccccccccc$	
$\begin{array}{cccccccccccccccccccccccccccccccccccc$	
131414960014331502031556951263161,14752277171,70653272182,56954200	
14331502031556951263161,14752277171,70653272182,56954200	
1556951263161,14752277171,70653272182,56954200	
161,14752277171,70653272182,56954200	
171,70653272182,56954200	
18 2,569 54 200	
10 2744 55 244	
19 2,744 55 211	
20 2,751 56 182	
21 2,930 57 123	
22 2,553 58 137	
23 2,420 59 137	
24 2,118 60 120	
25 1,942 61 107	
26 1,768 62 105	
27 1,651 63 111	
28 1,620 64 54	
29 1,339 65 77	
30 1,321 66 77	
31 1,174 67 65	
32 1,041 68 73	
33 1,019 69 50	
34 1,067 70 73	
35 976 71 42	
36 932 72 48	
37 1,044 73 54	
38 1,040 74 38	
39 831 75 43	
40 1,017 76 464	
41 878 77 604	
42 845 78 431	
43 746 79 600	
44 699 80 203	
45 699	

6. Distance to Recovery Location

Distance to crime gun recovery location is defined as distance in miles between the business location of the Federally licensed firearms dealer that sold a crime gun recovered by a law enforcement agency and the recovery location of the firearm. Distance-to-Recovery is calculated as the distance between the centroids of the zip code of the Federally licensed firearms dealer that sold the crime gun and the zip code of the location where the gun was recovered by a law enforcement agency. Distance-to-recovery is calculated for crime guns, 1) that were traced to a first time retail purchaser, 2) where a zip code is available for the business location of the FFL that sold the gun or where a zip code could be derived from the business address of the FFL, and 3) where there is a zip code for the location where the crime gun was recovered or where the a zip code could be derived from the street address of the recovery location.

7. Time-to-Crime Estimation

In previous reports to estimate the percentage of crime guns rapidly diverted from retail sale at Federally licensed firearms dealers, ATF produced high and low estimates of the proportion of guns rapidly diverted to crime gun status. These estimates were derived because resource limitations did not allow the National Tracing Center to trace many older crime guns. Since 1999, however, additional resources have enabled the National Tracing Center to initiate traces on all recovered crime guns without respect to the age of the gun. The only exception to this standard is for crime guns that were manufactured prior to 1969 or crime guns that were sold by a manufacturer, wholesaler, or retail gun dealer more than 20 years prior to the gun's recovery by a law enforcement agency. (FFLs are not required to maintain firearm sale and purchase records beyond 20 years.) However, firearms in these latter two categories are still traced by ATF if records of their sale and purchase can be located in ATF's FFL out-of-business records files.

These changes in ATF's tracing procedures have greatly reduced or eliminated the utility of ATF's high and low estimates of time-to-crime, because the percentage of firearms traces not initiated due to the age of the firearm has dropped to approximately ten percent of all trace requests from approximately 30 percent of all trace requests in 1997 and 22 percent in 1998. In addition, there are other categories of crime guns trace requests for which traces are not initiated (e.g., crime guns with obliterated serial numbers) which if they could be traced would yield lower not higher estimates of time-to-crime.

Appendix C

1	OMB No. 1512-0541
DEPARTMENT OF THE TREASURY	FOR NTC DATA ENTRY ONLY
BUREAU OF ALCOHOL, TOBACCO AND FIREARMS	
Phone: 1-800-788-7133 Falling Waters, WV 25419 FAX: 1-800-578-722	3
NOTE: *- REQUIRED ENTRY FIELD (Must be completed for trace processing) **- REQUIRED ENTRY WITH LISTED DATA RESP	
PART I - TRACE INITIATION INFORMATION 1a. DATE OF REQUEST 1b. PRIORTY** BOUTINE UBGENT (Justification required) FOR NTC 1	
1a. DALE OF REQUEST 1b. PRIORIY** BOUTINE BURGENT (Justification required) FOR NTC I JUSTIFICATION	INFORMATION ONLY
1c. SPECIAL INSTRUCTIONS	
PART II - CRIME CODE INFORMATION	
	T CODE**: 2c. NCIC CRIME CODE**:
JUVENILE INVOLVED?	
PART III - ATF AGENT REQUESTING TRACE	
3a. ORGANIZATION CODE* 3b. PHONE NUMBER: 3c. ATF SPECIAL AGENT'S NAM FAX NUMBER: 3c. ATF SPECIAL AGENT'S NAM	E (Last, first, middle)
3d. BADGE NUMBER 3e. ATF CASE NUMBER 3f. FIELD OFFICE	
PART IV - OTHER AGENCY REQUESTING TRACE	
4a. ORI NUMBER* 4b. PHONE NUMBER: 4c. OTHER AGENCY OFFICER'S FAX NUMBER: 4c. OTHER AGENCY OFFICER'S	NAME (Last, first, middle)
4d. BADGE NUMBER 4e. OTHER AGENCY CASE NUMBER 4f. DEPARTMENT/UNIT	
4g. MAILING ADDRESS	
PART V - FIREARMS INFORMATION	EARMS MANUFACTURER*
5a. SERIAL NUMBER*	
	F ORIGIN* (Importer required if other
5g. IMPORTER* 5h. ADDITIONAL MARKINGS*	
SI, ADDITIONAL MARKINGS	
PART VI - POSSESSOR INFORMATION	
6a. NAME (Last) (First) (Middle) (SL	(ffix)
ALIAS (AKA) (Last) (First) (Middle) (Su	ffix) AKA DATE OF BIRTH
6b. HEIGHT 6c. WEIGHT 6d. SEX 6e. RACE 6f. ADDRESS - ROUTE NUMBER	I
6g. APT. NUMBER 6h. STREET NO. 6i. DIRECTION 6j. STREET NAME	6k. CITY
6n. ZIP CODE	o. COUNTRY
6p. DATE OF BIRTH 6q. PLACE OF BIRTH 6r. POSSESSOR'S ID NUMBER ID TYPI	E/STATE
PART VII - ASSOCIATE INFORMATION	
7a. NAME (Last) (First) (Middle) (Su	(ffix) CRIMINAL HISTORY
ALIAS (AKA) (Last) (First) (Middle) (Su	ffix) AKA DATE OF BIRTH
7b. HEIGHT 7c. WEIGHT 7d. SEX 7e. RACE 7f. ADDRESS - ROUTE NUMBER	
7g. APT. NUMBER 7h. STREET No. 7i. DIRECTION 7j. STREET NAME	7k. CITY
	D. COUNTRY
7p. DATE OF BIRTH 7q. PLACE OF BIRTH 7r. ASSOCIATE'S ID NUMBER 7s. ID	TYPE/STATE
PART VIII - FIREARM RECOVERY INFORMATION	
8a. RECOVERY DATE 8b. ROUTE NUMBER 8c. APT. NUMBER 8d. STREET No. 8e. DIRECTION	8f. STREET NAME
8g. CITY* 8h. STATE* 8i. ZIP CODE	
8j. ADDITIONAL INFORMATION	

ATF F 3312.1 (3-2000) PREVIOUS EDITION IS OBSOLETE

INSTRUCTIONS FOR COMPLETING ATF F 3312.1 - REQUEST FOR A FIREARMS TRACE

GENERAL INSTRUCTIONS - *Required Data Entry Fields And **Available Options/Codes Listed For Reference

The information requested on this form is needed to initiate a trace request. All fields marked with an asterisk (*) indicate required entry data fields. All areas so marked must be completed in order to effectively and expeditiously execute the trace request. Fields marked with a double asterisk (**) indicate areas of required data entry with available options and codes listed for reference (refer to lists below to determine the appropriate entry and correct nomenclature).

REQUIRED ENTRY FIELDS INCLUDE:

Question 1b** - (Justify Urgent Trace) See Priorities listed below Question 2b** & 2c** - Include Project Code and list NCIC Code Question 3a* - Office Organizational Code For Use by ATF Requestor Only Question 4a* - ORI - NCIC Originating Requestor Identifier Question 5a*, 5b*, 5c**, 5d*, 5e*, 5f*, 5g* & 5h* - Verify data Question 8a*, 8g* & 8h* - Confirm Recovery data to be submitted

QUESTION 1B - TRACE PRIORITY (Entered Numbered Qualifier to Justify Urgent Trace Request)

NOTE: An urgent trace is deemed necessary when the violation are significant and circumstances warrant or require that the firearm be traced without undue delay. Examples of this are: to hold a suspect, provide probable cause, officer and public safety, etc. The following are examples of significant violations.

1 - Assault	3 - Kidnapping	5 - Rape/Sex	7 - Terrorist Threat		
2 - Bank Robbery	4 - Murder/Suicide	6 - Terrorist Act	8 - Other (specify circumstance)		

QUESTION 2B - PROJECT CODES (Enter all codes that apply)

AIS	- Adult in School	OBL - Obligated Serial Number	MUN - Murderand Narcotics (Ages 25 & older)
GNG	- Gang Related	ORG - Organized Crime	MIL - Militia Related Project
JSS	- Juvenile & School (Ages 17 & under)	SCH - School Involvement (No Possessor)	YCG - Youth Crime Gun
JVV	- Juvenile & Violence (Ages 17 & under)	SEN - Sensitive/Significant	YIS - Juvenile and School (Ages 18 - 24)

QUESTION 2C - NCIC CRIME CODES (Enter one code only. For complete listing refer to NCIC Manual)

0199 0299 0399 0907 0911 0999 1101 1199 1201 1204 1211	Sovereignty Military Immigration Homicide (Police) Homicide (Stried) Homicide (Street) Kidnapping Rape Sexual Assault Robbery (Business) Robbery (Street) Bank Robbery	1399 1499 1602 1702 2099 2199 2299 2399 2411 2499 2599	Abortion Threat (Terroristic) Material Witness (Federal) Arson Extortion Burglary Larceny Unauthorized Use of Auto Stolen Vehicle Counterfeiting	3799 3802 3803 3999 4099 4199 4899 4999 5099	Sex Offense Obscenity Cruelty Toward Child Cruelty Toward Spouse Gambling Commercial Sex Liquor Obstruction Police Flight - Escape Obstruct	5499 5599 5699 5799 5899 5999 6099 6199 6299 7099 7199	Civil Rights Invade Privacy Smuggling (<i>Customs</i>) Election Laws Antitrust Tax Revenue Conservation Crimes Against Person Property Crimes
1211 1212	Bank Robbery Car Jacking	2599 2699	Counterfeiting Fraud	5099 5199	Obstruct Bribery	7199 7299	Property Crimes Morals
1299	Robbery		Embezzlement		Explosives		Public Order Crimes
1301	Aggravated Assault (Family)	2899	Stolen Property	5212	Possession of Weapon	8100	Escape (Juvenile)

QUESTION 5C - TYPE OF FIREARM

C = Combination - A weapon designed to be fired from the shoulder which is fitted with both a rifled barrel 16" or greater in length and a smooth-bore barrel 18" or greater in length with an overall length of 26" or more.

M = Machine Gun - A weapon of handgun, rifle or shotgun configuration designed to automatically fire more than one shot, without manually reloading, by a single function of the trigger.

P = Pistol - A weapon which includes single shot and both single or double-action semiautomatic handguns fitted with a barrel(s) with an integral chamber design or having a chamber(s) permanently aligned with the barrel.

- PR = Pistol/Revolver A weapon which includes both single and double-action handguns having a breechloading chambered cylinder designed with a repetitive function based on rotation.
- PD = Pistol/Derringer A weapon which includes single barrel, superposed (over/under) and multi-barrel configuration handguns based on a hinged or pivoting barrel small frame pistol design.
- R = Rifle A weapon designed to be fired from the shoulder which discharges a single projectile through one or more rifled barrels 16" or greater in length with an overall length of 26" or more.
- S = Shotgun A weapon designed to be fired from the shoulder which discharge a single or multiple projectiles through one or more smooth-bore barrels 18" or greater in length with an overall length of 26" or more.

PAPERWORK REDUCTION ACT

This request is in accordance with the Paperwork Reduction Act of 1995. The information collection is used by Federal, State and local law enforce-ment officials to request that the Bureau of Alcohol, Tobacco and Firearms trace firearms used or suspected to have been used in crimes.

The estimated average burden associated with this collection of information is 6 minutes per respondent or recordkeeper, depending on individual circumstances. Comments concerning the accuracy of this burden estimate and suggestions for reducing this burden should be addressed to Reports Management Officer, Document Services Branch, Bureau of Alcohol, Tobacco and Firearms, Washington, DC 20226.

An agency may not conduct or sponsor, and a person is not required to respond to, a collection of information unless it displays a currently valid OMB control number.

ATF F 3312.1 (3-2000)

Acknowledgements

The development of a new uniform reporting system to present crime gun trace information from cities across the United States is a great challenge and an exceptional amount of hard work. It can only be accomplished through the commitment and dedication of the people who collect, research, analyze, and publish the data contained in this report. ATF would like to acknowledge the assistance of those who have made pivotal contributions in furthering the expertise and effectiveness of law enforcement and expanding the scope of public knowledge in the unique area of firearms enforcement.

The cornerstone of this effort is the wealth of information on firearms and the crimes in which they are misused. This comes solely from the ATF special agents and their police department counterparts who together have ensured that crime gun traces were submitted timely and accurately. Many worked to improve the comprehensiveness of the information systems and developed new investigative uses for trace information.

Many officials and associates of other agencies and organizations have continued to offer encouragement, practical advice, and outstanding support for this effort in the first 4 years, including the International Association of Chiefs of Police and the Department of Justice, in particular the Bureau of Justice Statistics and the National Institute of Justice.

A number of individuals at ATF provided key support and guidance, especially those employees from the offices of Terrence Austin, Chief, National Tracing Center Division and Michael Bouchard, Director Youth Crime Gun Interdiction Initiative. A special thanks to Robin Shoemaker, Program Manager, Firearms Programs Division.

The heart of this project is a unique partnership between ATF and members of academic institutions. Together, this team is responsible for the insight that this information provides. In addition to those already mentioned, our joint team has included Gary Orchowski, ATF, Chief, Crime Gun Analysis Branch, and from that staff: Dr. John Freeman, Jeff Heckel, Michelle Bennett Darden, Neil Troppman, Robert Burrows, Hilda Guy, Robbi Santore, and Christine Kimes Raposa.

Our academic partners who have contributed immeasurably to this report are: Dr. Glenn Pierce, College of Criminal Justice, Northeastern University; Dr. Anthony Braga, John F. Kennedy School of Government, Harvard University; Dr. Joel Garner, Joint Centers for Justice Studies, Shepherdstown, West Virginia; and Dr. Garen Wintemute, University of California, Davis.

Finally, thanks to Teresa Gayhart, Scott Robertson, LaTyce Watkins, Heather DeHaven, Daniel Pinckney and Carol Beebe of Milvets Systems Technology, Inc. for providing the necessary support and assistance to the Crime Gun Analysis Branch.