



## Wisconsin

#### Department of Justice Bureau of Alcohol, Tobacco, Firearms and Explosives

Office of Strategic Intelligence and Information
Data Source: Firearms Tracing System

January 1, 2006 - December 31, 2006



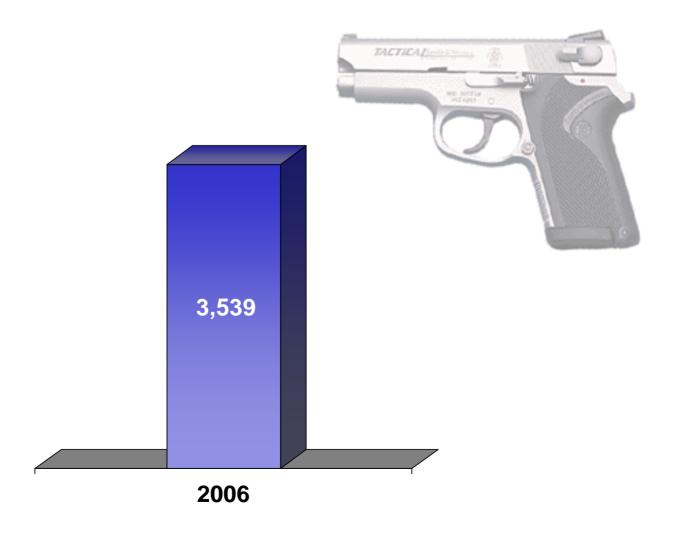
#### ATF Firearms Trace Data Disclaimer



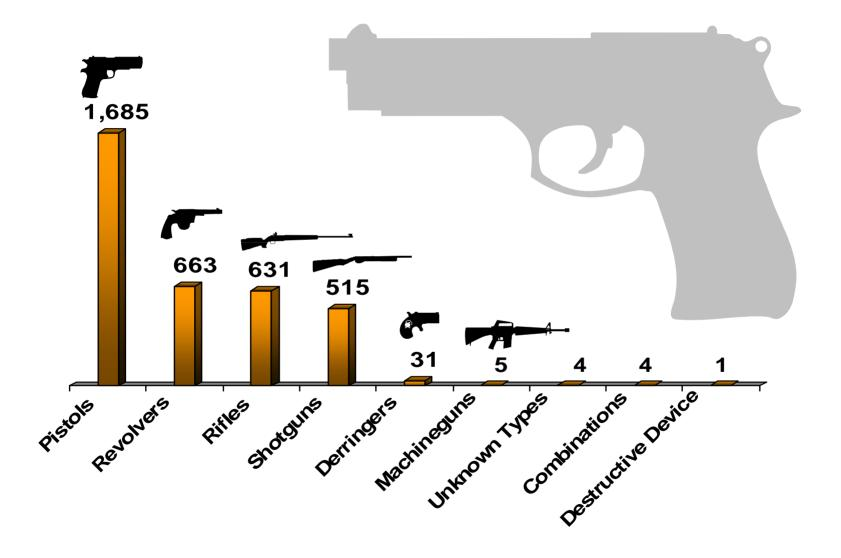
Public L. No. 109-108, Consolidated Appropriations Act of 2006, SEC. 621

- (1) Firearm traces are designed to assist law enforcement authorities in conducting investigations by tracking the sale and possession of specific firearms. Law enforcement agencies may request firearms traces for any reason, and those reasons are not necessarily reported to the Federal Government. Not all firearms used in crime are traced and not all firearms traced are used in crime.
- (2) Firearms selected for tracing are not chosen for purposes of determining which types, makes or models of firearms are used for illicit purposes. The firearms selected do not constitute a random sample and should not be considered representative of the larger universe of all firearms used by criminals, or any subset of that universe. Firearms are normally traced to the first retail seller, and sources reported for firearms traced do not necessarily represent the sources or methods by which firearms in general are acquired for use in crime.

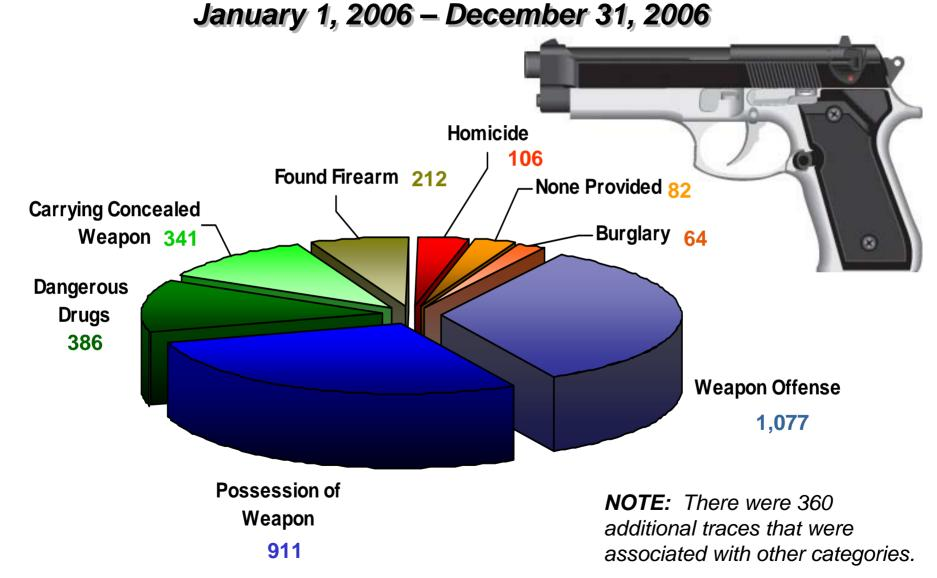
#### Total Number of Firearms Recovered and Traced in Wisconsin by Calendar Year



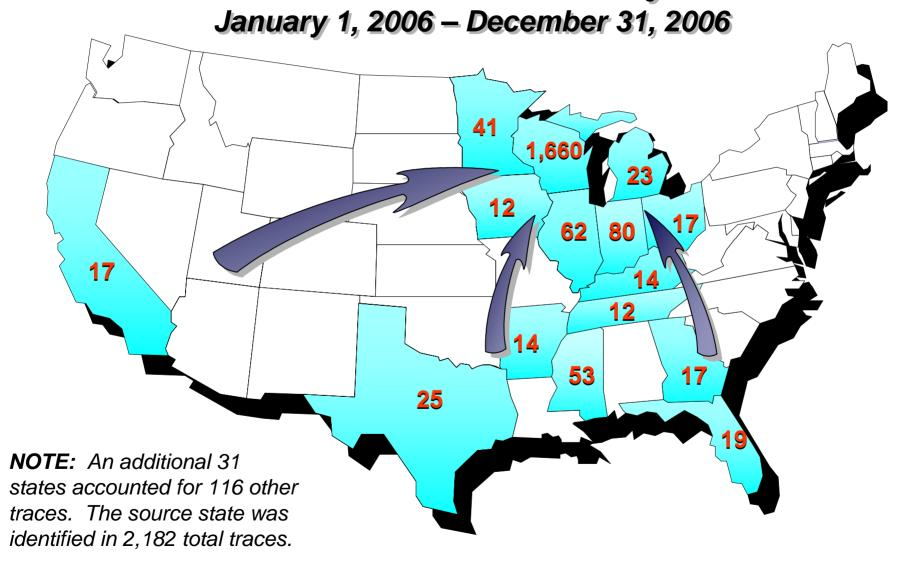
#### Firearm Types with a Wisconsin Recovery January 1, 2006 – December 31, 2006



## Top Categories Reported on Firearm Traces with a Wisconsin Recovery



### Top 15 Source States for Firearms with a Wisconsin Recovery



## Time-To-Crime Rates for Firearms with a Wisconsin Recovery

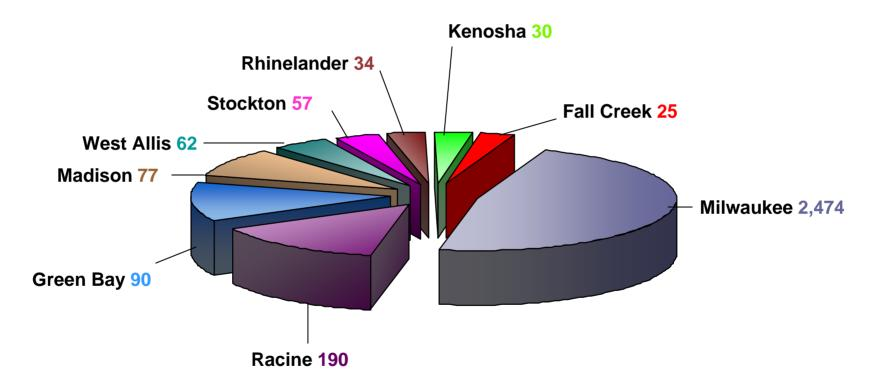
January 1, 2006 - December 31, 2006

1,453 January 2006 Sunday Friday Thursday day ■ No. of Firearms 6 10 11 12 13 9 166 165 123 110 99 15 16

1/1/2006-12/31/2006 Wisconsin Average Time-to-Crime: **9.61 Years** 1/1/2006-12/31/2006 National Average Time-to-Crime: **10.17 Years** 

# Top Recovery Cities for Firearms with a Wisconsin Recovery

January 1, 2006 - December 31, 2006



**NOTE:** There were 162 additional municipalities that accounted for 485 other traces. The recovery city could not be determined for 15 traces.

#### Analytical Criteria Used to Compile the Enclosed Statistics

- Total Number of Firearms Recovered and Traced
  - •Includes traces with a recovery state of Wisconsin, or, if the recovery state was not provided, the requesting agency had jurisdiction only within Wisconsin.
  - •Includes Guns Recovered and Traced Between 1/1/2006 12/31/2006, or if the recovery date was blank, the trace entry date was between 1/1/2006 12/31/2006.
  - •Duplicate traces, Firearms Not Recovered, Gun Buy Back and Firearms Turned In are not included in this figure.
- Firearm Types with a Wisconsin Recovery
  - •Includes same criteria as Total Number of Firearms Recovered and Traced.
- Top Categories Reported on Firearm Traces with a Wisconsin Recovery
  - •Includes same criteria as Total Number of Firearms Recovered and Traced.
- Top Source States for Firearms with a Wisconsin Recovery
  - •Includes same criteria as Total Number of Firearms Recovered and Traced.
  - •Traces must identify a purchaser and the state in which the final dealer is located.
- Time-to-Crime Rates for Firearms with a Wisconsin Recovery
  - •Includes same criteria as Total Number of Firearms Recovered and Traced.
  - •Time-to-Crime was calculated for those traces in which the purchase date could be subtracted from the recovery date.
- Top Recovery Cities for Firearms with a Wisconsin Recovery
  - •Includes same criteria as Total Number of Firearms Recovered and Traced.
  - •Includes traces with a recovery city, or, if the recovery city was not provided, the requesting agency had jurisdiction only within that city.