





Department of Justice Bureau of Alcohol, Tobacco, Firearms and Explosives

Office of Strategic Intelligence and Information Data Source: Firearms Tracing System

January 1, 2006 – December 31, 2006



### ATF Firearms Trace Data Disclaimer



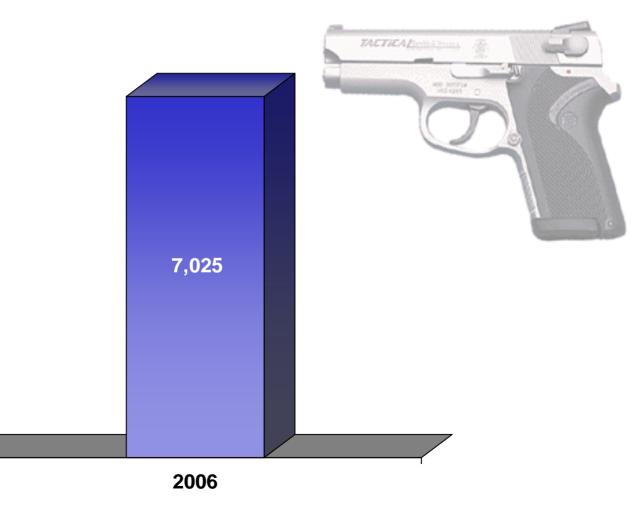
Public L. No. 109-108, Consolidated Appropriations Act of 2006, SEC. 621

(1) Firearm traces are designed to assist law enforcement authorities in conducting investigations by tracking the sale and possession of specific firearms. Law enforcement agencies may request firearms traces for any reason, and those reasons are not necessarily reported to the Federal Government. Not all firearms used in crime are traced and not all firearms traced are used in crime.

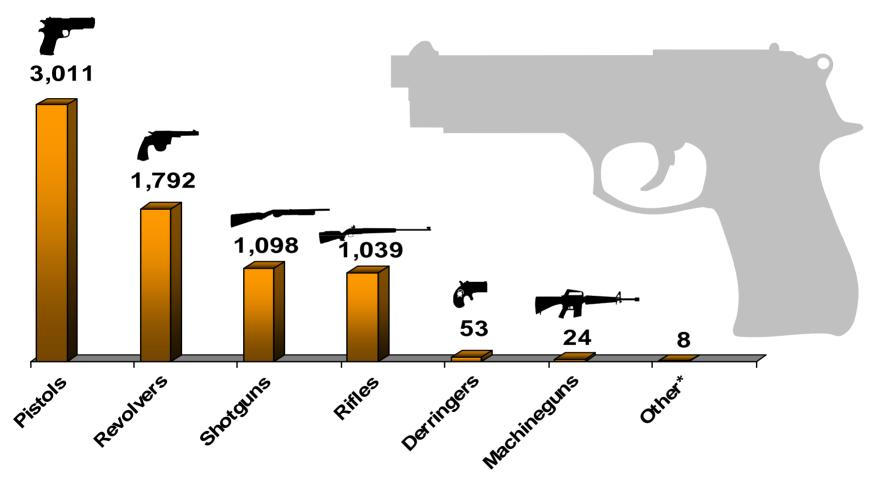
(2) Firearms selected for tracing are not chosen for purposes of determining which types, makes or models of firearms are used for illicit purposes. The firearms selected do not constitute a random sample and should not be considered representative of the larger universe of all firearms used by criminals, or any subset of that universe. Firearms are normally traced to the first retail seller, and sources reported for firearms traced do not necessarily represent the sources or methods by which firearms in general are acquired for use in crime.



## Total Number of Firearms Recovered and Traced in Maryland by Calendar Year



### Firearm Types with a Maryland Recovery January 1, 2006 – December 31, 2006



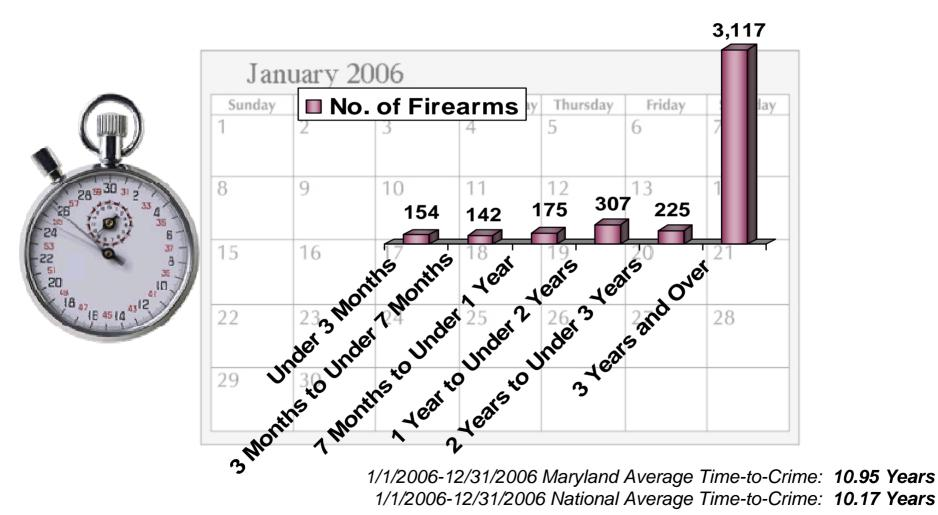
\*Other includes Destructive Device, Unknown Type and Combination firearms.

#### **Top Categories Reported on Firearm Traces** with a Maryland Recovery January 1, 2006 – December 31, 2006 2 Weapon Offense 230 None Provided Simple Assault Homicide 432 384 171 **Firearm Under** Investigation **Dangerous Drugs** 8 1,096 473 Health - Safety-657 Carrying Concealed Weapon Possession of **Found Firearm** 709 1,074 Weapon 807 **NOTE:** There were 992 additional traces that were associated with other categories.

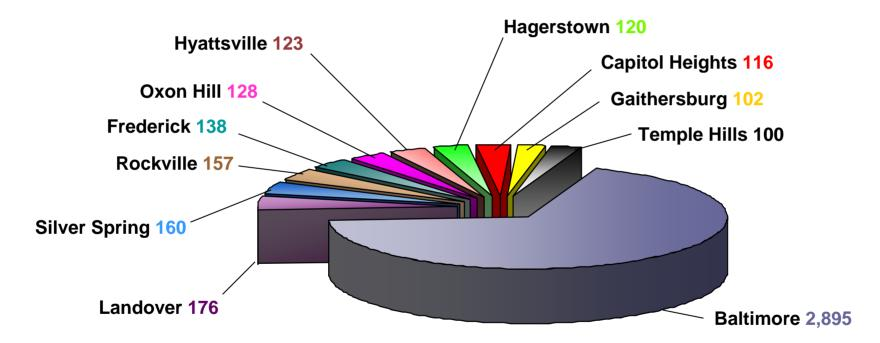
### Top 15 Source States for Firearms with a Maryland Recovery January 1, 2006 – December 31, 2006 188 45 90 30 (DE) 140 40 2,351 40 172 (MD) 25 110 25 114 **48 NOTE:** An additional 32 states. 65 Puerto Rico and the District of Columbia accounted for 225 other traces. The source state was identified in 4,156 total traces.

There were 2 states tied with 25 traces each.

### Time-To-Crime Rates for Firearms with a Maryland Recovery January 1, 2006 – December 31, 2006



### **Top Recovery Cities for Firearms with a Maryland Recovery** January 1, 2006 – December 31, 2006



**NOTE:** There were 251 additional municipalities that accounted for 2,797 other traces. The recovery city could not be determined for 13 traces.

# Analytical Criteria Used to Compile the Enclosed Statistics

#### Total Number of Firearms Recovered and Traced

•Includes traces with a recovery state of Maryland, or, if the recovery state was not provided, the requesting agency had jurisdiction only within Maryland.

•Includes Guns Recovered and Traced Between 1/1/2006 - 12/31/2006, or if the recovery date was blank, the trace entry date was between 1/1/2006 - 12/31/2006.

•Duplicate traces, Firearms Not Recovered, Gun Buy Back and Firearms Turned In are not included in this figure.

#### Firearm Types with a Maryland Recovery

•Includes same criteria as Total Number of Firearms Recovered and Traced.

#### Top Categories Reported on Firearm Traces with a Maryland Recovery

•Includes same criteria as Total Number of Firearms Recovered and Traced.

#### Top Source States for Firearms with a Maryland Recovery

Includes same criteria as Total Number of Firearms Recovered and Traced.
Traces must identify a purchaser and the state in which the final dealer is located.

#### Time-to-Crime Rates for Firearms with a Maryland Recovery

•Includes same criteria as Total Number of Firearms Recovered and Traced.

•Time-to-Crime was calculated for those traces in which the purchase date could be subtracted from the recovery date.

#### Top Recovery Cities for Firearms with a Maryland Recovery

•Includes same criteria as Total Number of Firearms Recovered and Traced.

•Includes traces with a recovery city, or, if the recovery city was not provided, the requesting agency had jurisdiction only within that city.