## Appendix A Technical Review Panel Contact List

### Appendix A Technical Review Panel Contact List

Frank Balz National Association of Independent Colleges & Universities 1025 Connecticut Avenue, NW-Suite 700 Washington, DC 20036 Voice: (202) 785-8866 FAX: (202) 835-0003 Email: frank@naicu.edu **David Banks Duke University** Institute of Statistics & Decision Sciences Durham, NC 27708 Voice: (919) 684-3743 (919) 684-8594 FAX: Email: banks@stat.duke.edu John Braxton Vanderbilt University Department of Leadership, Policy & Organizations 230 Appleton Place-205C Payne Hall Nashville, TN 37235 Voice: (615) 322-8021 (615) 343-7094 FAX: Email: john.braxton@vanderbilt.edu Nancy Broff Career College Association 10 G Street, NE, Suite 750 Washington, DC 20002 Voice: (202) 336-6755 (202) 336-6828 FAX: Email: nancyb@career.org Joan S. Burrelli Senior Analyst National Science Foundation 4201 Wilson Boulevard Suite 965 Arlington, VA 22230 Voice: (703) 292-8774 Ext. 7793 FAX: (703) 292-9092 E-mail: jburrell@nsf.gov Alisa Cunningham The Institute for Higher Education Policy 1320 19th Street, NW—Suite 400 Washington, DC 20036 Voice: (202) 861-8223 FAX: (202) 861-9307 Email: alisa@ihep.org

Tricia Grimes Minnesota Office of Higher Education 1450 Energy Park Drive—Suite 350 St. Paul, MN 55108 Voice: (651) 642-0589 FAX: (651) 642-0675 Email: Tricia.Grimes@state.mn.us Greg Kienzl American Institutes for Research (AIR) **Education Statistics Services Institute** 1990 K Street, NW-Fifth Floor Washington, DC 20006 Voice: (202) 403-6118 (202) 737-4918 FAX: Email: gkienzl@air.org Jacqueline King American Council on Education One Dupont Circle, NW-Suite 800 Washington, DC 20036 Voice: (202) 939-9559 FAX: (202) 785-2990 Email: jacqueline king@ace.nche.edu Nancy Leach National Science Foundation 4201 Wilson Boulevard—Suite 965 Arlington, VA 22230 Voice: 703-292-7768 FAX: (703) 292-9062 Email: NLeach@nsf.gov Elise Miller National Association of Independent Colleges & Universities 1025 Connecticut Ave., NW-Suite 700 Washington, DC 20036 Voice: (202) 785-8866 FAX: (202) 835-0003 Email: elise@naicu.edu Catherine Millett **Educational Testing Service** Center for Policy Studies & Research; Research and Development-Rosedale Road, Mailstop 01-R Princeton, NJ 08541 Voice: (609) 734-5866 FAX: (609) 734-1755 Email: cmillett@ets.org

**Kevin Murphy** University of Chicago Graduate School of Business 5807 South Woodlawn Avenue Chicago, IL 60637 Voice: (773) 702-7280 FAX: (773) 702-2699 Email: murphy@chicagogsb.edu Kent Phillippe American Association of Community Colleges One Dupont Circle, NW-Suite 410 Washington, DC 20036 Voice: (202) 728-0200 FAX: (202) 833-2467 Email: kphillippe@aacc.nche.edu Christine Walton Siley American Association of State Colleges and Universities 1307 New York Avenue NW-Fifth Floor Washington, DC 20005 Voice: (202) 478-4660 FAX: None Listed Email: SileyC@aascu.org Dawn Terkla **Tufts University** Institutional Research 28 Sawyer Avenue Medford, MA 02155 Voice: (617) 627-3274 FAX: (617) 627-3993 Email: dawn.terkla@tufts.edu Vincent Tinto Syracuse University School of Education 353 Huntington Hall Syracuse, NY 13244 Voice: (315) 443-4763 FAX: (315) 443-9218 Email: vtinto@syr.edu Marvin Titus North Carolina State University Adult and Community College Education 300M Poe Hall, Box 7801 Raleigh, NC 27695 Voice: (919) 515-6290 FAX: None Listed Email: marvin\_titus@ncsu.edu

Tammy Zimmer Career College Association 10 G Street, NE—Suite 750 Washington, DC 20002 Voice: (202) 336-6839 FAX: (202) 336-6828 Email: tammyz@career.org

## U.S. Department of Education/U.S. Government

Clifford Adelman U.S. Department of Education Office of Vocational and Adult Education 550 12th Street, SW Potomac Center Plaza—Room 11110 Washington, DC 20065 Voice: (202) 245-7805 FAX: (202) 501-3005 Email: clifford.adelman@ed.gov Nabeel Alsalam **Congressional Budget Office** Ford House Office Building— Room 423A Washington, DC 20515 Voice: (202) 225-2639 FAX: (202) 225-3149 Email: nabeel@cbo.gov David Bergeron

U.S. Department of Education Office of Postsecondary Education 1990 K St, NW—Room 8022 Washington, DC 20006 Voice: (202) 502-7815 FAX: (202) 708-9107 Email: david.bergeron@ed.gov

Susan Broyles U.S. Department of Education, NCES 1990 K Street, NW—Room 8113C Washington, DC 20006 Voice: (202) 502-7318 FAX: (202) 502-7460 Email: susan.broyles@ed.gov

U.S. Department of Education, NCES 1990 K Street, NW—Room 8107 Washington, DC 20006 Voice: (202) 502-7323 FAX: (202) 502-7460 Email: dennis.carroll@ed.gov Daniel Goldenberg U.S. Department of Education Office of the Deputy Secretary 400 Maryland Avenue—Room 5W308 Washington, DC 20202 Voice: (202) 401-3562 FAX: (202) 401-6139 Email: daniel.goldenberg@ed.gov James Griffith U.S. Department of Education, NCES 1990 K Street, NW-Room 8103 Washington, DC 20006 Voice: (202) 502-7387 FAX: (202) 502-7460 Email: James.Griffith@ed.gov Brian Harris-Kojetin Office of Management and Budget 725 17th Street NW-Room 10201 Washington, DC 20503 Voice: (202) 395-7314 (202) 395-7245 FAX: Email: bharrisk@omb.eop.gov Lisa Hudson U.S. Department of Education, NCES 1990 K Street, NW-Suite 900 Washington, DC 20006 Voice: (202) 502-7358 FAX: (202) 502-7490 Email: lisa.hudson@ed.gov Tracy Hunt-White U.S. Department of Education, NCES 1990 K St., NW-Room 8121 Washington, DC 20006 Voice: (202) 502-7438 FAX: (202) 502-7460 Email: tracy.hunt-white@ed.gov Paula Knepper U.S. Department of Education, NCES 1990 K Street NW-Room 8104 Washington, DC 20006 Voice: (202) 502-7367 FAX: (202) 502-7372 Email: paula.knepper@ed.gov

Roslyn Korb U.S. Department of Education, NCES 1990 K Street, NW-Room 8132 Washington, DC 20006 Voice: (202) 502-7378 FAX: (202) 219-1529 Email: roslyn.korb@ed.gov Edith McArthur U.S. Department of Education, NCES 1990 K Street, NW-Room 9081 Washington, DC 20006 Voice: (202) 502-7393 (202) 502-7490 FAX: Email: edith.mcarthur@ed.gov Jeffrey Owings U.S. Department of Education, NCES 1990 K Street, NW-Room 9105 Washington, DC 20006 Voice: (202) 502-7423 FAX: (202) 502-7475 Email: jeffrey.owings@ed.gov Kristin Perry U.S. Department of Education, NCES 1990 K Street, NW-Room 8113A Washington, DC 20006 Voice: (202) 502-7428 FAX: None Listed Email: kristin.perry@ed.gov Marilyn Seastrom U.S. Department of Education, NCES 1990 K Street, NW-Room 9051 Washington, DC 20006 Voice: (202) 502-7303 FAX: None Listed Email: marilyn.seastrom@ed.gov John Wirt U.S. Department of Education, NCES 1990 K Street, NW-Room 9028 Washington, DC 20006 Voice: (202) 502-7478 FAX: None Listed Email: john.wirt@ed.gov Linda Zimbler U.S. Department of Education, NCES 1990 K Street NW-Room 8123 Washington, DC 20006 Voice: (202) 502-7481 (202) 502-7450 FAX: Email: linda.zimbler@ed.gov

#### MPR Associates

Lutz Berkner MPR Associates 2150 Shattuck Avenue, Suite 800 Berkeley, CA 94704 Voice: (510) 849-4942 FAX: (510) 849-0794 Email: Iberkner@mprinc.com

Emily Forrest Cataldi MPR Associates 2150 Shattuck Avenue, Suite 800 Berkeley, CA 94704 Voice: (510) 849-4942 FAX: (510) 849-0794 Email: ecataldi@mprinc.com

Laura Horn MPR Associates 2150 Shattuck Avenue, Suite 800 Berkeley, CA 94704 Voice: (510) 849-4942 FAX: (510) 849-0794 Email: Ihorn@mprinc.com

#### **RTI International**

Janet Austin RTI International P.O. Box 12194—Highway 54, 800 Park Drive Offices Research Triangle Park, NC 27709 Voice: (919) 541-7101 FAX: (919) 541-7014 Email: jra@rti.org

Melissa Cominole RTI International P.O. Box 12194—Highway 54, 800 Park Drive Offices Research Triangle Park, NC 27709 Voice: (919) 990-8456 FAX: (919) 541-7014 Email: mcominole@rti.org

RTI International P.O. Box 12194—3040 Cornwallis Road Research Triangle Park, NC 27709 Voice: (919) 485-2614 FAX: (919) 541-7250 Email: jwf@rti.org Theresa Gilligan RTI International P.O. Box 12194—Highway 54, 800 Park Drive Offices Research Triangle Park, NC 27709 Voice: (919) 990-8312 (919) 541-7014 FAX: Email: gilligan@rti.org John Riccobono **RTI** International P.O. Box 12194—Highway 54, 800 Park Drive Offices Research Triangle Park, NC 27709 Voice: (919) 541-7006 FAX: (919) 541-7014 Email: jar@rti.org Jennifer Wine **RTI** International P.O. Box 12194—Highway 54, 800 Park Drive Offices Research Triangle Park, NC 27709 Voice: (919) 541-6870 (919) 541-7014 FAX: Email: jennifer@rti.org

## Appendix B Data Elements for the BPS:04/06 Student Interview

## Appendix B: Data Elements for the BPS:04/06 Student Interview

### A. BPS eligibility/enrollment in 2003–04 (nonrespondents to 2004 interview only)

- 1. Confirm enrollment at NPSAS in 2003–04.
- 2. Confirm first-time beginner (FTB) status in 2003–04
- 3. Reasons for enrolling:
  - Complete a certificate, associate's or bachelor's degree program
  - Take courses to transfer to 4-year school
  - Gain job/occupational skills
  - Recreational courses/self-improvement (no degree)
- 4. Other institutions attended in 2003–04 (name, location, type)
- 5. Months enrolled and attendance (full or part-time) in 2003–04
- 6. Took remedial courses in first year (yes/no)
- 7. Race/ethnicity

### B. Enrollment since 2004

- 1. Current enrollment status (at time of interview)
  - a. Still enrolled
    - Enrolled at NPSAS or last institution reported in 2004
    - Enrolled at another institution
  - b. No longer enrolled
    - Completed program
      - Type of certificate/degree earned
      - Date awarded
    - Left before completion
      - Completed 2 or more courses with a passing grade
      - Reasons for leaving
- 2. Enrollment in 2004–05
  - a. Enrolled at last institution reported in 2004 (yes/no)
    - Months enrolled
    - Primarily full-time or part-time
  - b. Enrolled at another institution in 2004–05 (yes/no)
    - Name of institution and location (online coding of type)
    - Months enrolled
    - Primarily full-time or part-time
- 3. Enrollment in 2005-06
  - a. Enrolled at last institution reported in 2005 (yes/no)
    - Months enrolled
    - Primarily full-time or part-time

- b. Enrolled at another institution in 2005–06 (yes/no)
  - Name of institution and location (online coding of type)
  - Months enrolled
  - Primarily full-time or part-time

### C. Characteristics of current or last undergraduate enrollment

- 1. Educational program characteristics
  - a. Degree goal (certificate, associate's, bachelor's, none)
  - b. Major
  - c. Enrolled in a 5-year program (bachelor's degree students)
  - d. Class level
  - e. GPA
  - f. Academic performance
    - Ever withdraw from courses for academic reasons
    - Ever get incomplete grades
    - Ever retake a course to raise grades
- 2. Academic and social integration (if still enrolled at first school) Frequency (never/sometimes/often) of:
  - a. Talking with faculty outside class
  - b. Meeting advisor about academic plans
  - c. Informal meetings with faculty
  - d. Attend study groups
  - e. Participate in school clubs
  - f. Attend fine arts activities
  - g. Participate in sports
- 3. Residence, work and financial support
  - a. Type of residence (on campus/off campus/with parents)
  - b. Working while enrolled (current job)
    - Primary role: student or employee?
    - Participation in work study, internship, co-op
    - On/off campus job
    - Number of hours per week worked
    - Hourly/weekly earnings
    - Relationship of job to studies
    - Could you afford school without working?
  - c. Financial support from parents (respondents under 30)
    - none
    - pay for tuition and/or fees
    - pay for food or housing

• provide money for other expenses

### D. Employment – Respondents who are not currently enrolled

- 1. Currently employed (yes/no)?
- 2. Current job characteristics (if employed)
  - a. Number of hours worked per week
  - b. Wages/salary
  - c. Occupation
  - d. Type of employer
  - e. Employer-provided health care benefits
  - f. Held position or similar job
    - while enrolled
    - before enrolled
  - g. Related to coursework
  - h. Related to career goals
  - i. Degree, certificate, or license required, include type of license/certification
  - j. Did respondent participate in internship or practicum
  - k. Was this first job after leaving school?
  - I. Did school help with job placement
- 3. Did the education/training you received help qualify you for a new job or better position
- 4. Unemployment periods of more than 3 months since end of enrollment
  - If yes, how many times
  - What was the longest period of unemployment
- 5. If not currently employed: looking for a job?

### E. Current demographics

- 1. Respondent's current marital status
- 2. Respondents under 24:
  - Parent's marital status
  - Number of siblings in college
  - Estimated parental income (in ranges)
- 3. Household composition (with whom do you live?)
- 4. Number of dependent children
  - Age of youngest child
- 5. Annual income
  - Own earnings (ranges)
  - Spouse's earnings (ranges)
  - Income from other sources
    - TANF (AFDC or state equivalent)

- Social Security
- Disability or worker's compensation
- Food stamps
- Child support
- Income from investments
- 6. Spouse's level of education
- 7. Spouse currently enrolled in school (postsecondary)

### F. Student loan and other debt

- 1. Student loan debt
  - Total amount borrowed in student loans (all years)
  - Total amount still owed
  - Currently repaying loans (yes/no)
    - Amount of monthly payment
    - Are parents helping to repay loans? (respondents under 30)
- 2. Amount of spouse's student loans
  - Spouse's monthly repayment amount
- 3. Other monthly payments
  - Rent or mortgage
  - Auto loan or lease
- 4. Number of credit cards
  - Usually payoff or carry balance
  - Current outstanding balance on credit cards

### G. Civic participation

- 1. Current citizenship
- 2. Voting (if citizen)
  - Registered to vote?
  - Voted in the last presidential election?
- 3. Volunteering/community service
  - Voluntary activities in last 12 months?
  - Type of activities
  - Hours per month
  - Reasons for participating (Required by school, encouraged by school, part of classwork, through fraternity/sorority or other school-based program)
  - Satisfaction with community service opportunities at this school
- H. **Disabilities** (First 3 questions from NPSAS:04)
  - Do you have a long-lasting condition such as blindness, deafness, or a severe vision or hearing impairment?

- Do you have a long-lasting condition that substantially limits one or more basic physical activities such as walking, climbing stairs, reaching, lifting, or carrying?
- Excluding any conditions already mentioned, do you have any other physical, mental, emotional, or learning condition that has lasted six months or more?

### I. Personal goals

- 1. Highest level of education ever expected
- 2. Plans to pursue a teaching career
- 3. Importance of the following
  - being a community leader
  - being financially well-off
  - having children
  - influencing political structure
  - leisure time
  - living close to relatives
  - moving away from hometown
  - steady work

### J. Supplementary data from outside sources:

- Financial aid application data (from CPS-Central Processing System)
- Annual and cumulative federal student loan amounts (from NSLDS- National Student Loan Data System)
- Annual Pell Grant amounts (from NSLDS)
- Annual Tuition and Student Budgets (from IPEDS)

## Appendix C Advance Contacting and Mailout Materials

Brochure	C-3
Parent Letter	C-5
Address Update Form	C-6
Initial Letter to Base Year Respondents	C-7
Initial Letter to Base Year Nonrespondent	C-9
Data Collection Announcement Postcard	C-11
Data Collection Prompt Flyer	C-12
Computer-Assisted Personal Interview (CAPI) Lead Letter	C-13
Field Interviewer Authorization Letter	C-14
Reinterview Letter (web)	C-15
Reinterview FedEx Card Insert (web)	C-16
Refusal Letter	C-17
Thank You Letter	C-18
Reinterview Thank You Letter	C-19

### Brochure



Where Can I Get More Information About BPS?

For more information on participating, visit the study's website at

#### https://surveys.nces.ed.gov/bps/

To make an appointment to complete the interview by telephone, or for assistance in completing the web interview, call 1-800-334-2321

> You may also contact us by E-mail: bps@rti.org Fax:919-541-7014 TDD: 1-877-212-7230

If you have additional questions or concerns, you may contact the BPS Project Director (RTI) or Project Officer (NCES).

> BPS Project Director Jennifer Wine 1-877-225-8470 (toll free)

> > BPS Project Officer Tracy Hunt-White 202-502-7438

If you have questions about your rights as a participant, please contact

> Office of Research Protection RTI International E-mail: orpe@rti.org 1-866-214-2043 (toll free)



National Center for Education Statistics U.S. Department of Education Institute of Education Sciences



U.S. Department of Education Institute of Education Sciences



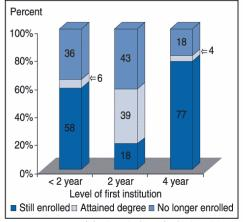
Beginning Postsecondary Students Longitudinal Study

## What is BPS?

The Beginning Postsecondary Students (BPS) Longitudinal Study collects data related to enrollment in and completion of postsecondary education. The study includes people who first entered postsecondary institutions — vocational schools, community colleges, and 4-year colleges and universities — in the 2002-03 school year. BPS participants will be interviewed in 2005 and again in 2008, as they continue their education, enter the work force, and pursue other interests. As a participant in the BPS study, the information you provide will be combined with information collected from thousands of other participants to produce national statistics. In prior BPS studies, we have learned that

- 92 percent of beginning students work while enrolled.
- 58 percent of students receive financial aid.
- those students receiving financial aid are more likely than those who do not receive financial aid to complete their degree in 5 years or less.
- about one-half of the students completed a degree or certificate in 5 years or less.
- 29 percent of students leave the college where they started to transfer elsewhere.

Enrollment status and degree attainment of beginning students at any postsecondary institution after 3 years, by level of first institution attended: 1998



SOURCE: U.S. Department of Education, National Center for Education Statistics. Descriptive Summary of 1995–96 Beginning Postsecondary Students: Three Years Later, (NCES 2000–154), by Washington, DC: 2000.

### Who is conducting the study?

The BPS study is conducted under contract for the National Center for Education Statistics (NCES), U.S. Department of Education, by RTI International (RTI), a nonprofit research organization located in North Carolina. BPS is authorized by the Education Sciences Reform Act of 2002 (P.L. 107-279).

# Why should I participate?

By participating, you have the opportunity to help researchers, counselors, and others better understand the costs and benefits of postsecondary education. This study helps us determine

- What percentage of beginning students complete their degree programs?
- Do students receiving financial aid complete their programs in the same length of time as those who do not receive financial aid?
- Is increased financial aid associated with completion?
- How long does it take students to complete various types of degree programs?

### How

#### will the data be used?

Data collected from BPS are made available to the public in various ways. Presentations on study findings are made at conferences. Descriptive reports are published by NCES on selected topics. In addition, researchers from a variety of fields will use the data to look at persistence in and completion of postsecondary education programs, and the relationship between education and work.

## When will the study be conducted?

BPS data collection will begin in the spring of 2005. When completed, the study will include about 26,000 students.

# Will my answers be kept Confidential?

Your answers may be used only for statistical purposes and may not be disclosed, or used, in identifiable form for any other purpose except as required by law. The answers that you provide are compiled with the responses from other students and reported to the general public in statistical form. The graph in this brochure is a good example of how data are reported.

The following procedures have been implemented to ensure the confidentiality of your responses:

- Your answers are secured behind firewalls and are encrypted during Internet transmission using Secure Sockets Layer (SSL) protocol. All data entry modules are password protected and require the user to log in before accessing confidential data.
- Project staff may be severely fined or imprisoned for disclosure of individual responses.
- Confidentiality procedures are reviewed and approved by RTI's Institutional Review Board (Committee for Protection of Human Subjects).

How can Participate?

#### To find out more about BPS, visit the study's website at: https://surveys.nces.ed.gov/bps/

How long will it take?

On average, the interview lasts about 25 minutes. Web interview time may vary depending on your Internet connection speed. If you do not have access to a computer with a fast connection, you may prefer to call the Help Desk (1-800-334-2321) to complete the interview by telephone.

# Where can I get a copy of the Results?

Results are scheduled to be released in 2007 and will be posted on the NCES website as soon as they are available at: http://nces.ed.gov/surveys/bps/

## **Parent Letter**

«Date»

«CFname»«CMname» «CLname»«Csuffix1» «CAddr1» «CAddr2» «CCity», «CState» «CZip» «CZip4» Study ID: «caseid» BPS FS1/«CAddr ID»

Dear «Cpfname» «Cplname»:

Students who first began their postsecondary education in the 2002-03 school year were selected to participate in the Beginning Postsecondary Students (BPS) Longitudinal Study sponsored by the U.S. Department of Education. This study collects information, over time, on students' postsecondary experiences, work while enrolled, persistence in school, degree completion, and employment following enrollment. The enclosed pamphlet describes BPS in more detail and presents selected findings from prior BPS studies.

«sPfname» «sPlname» has been randomly selected to participate in this cycle of BPS. We need your help to update our records for «pronoun2». (IF SAMPLE TYPE = NPSAS04RESP then - When we last talked to «sPfname» in 2003, «pronoun1» listed you as someone who would always know how to get in touch with «pronoun2».) *Please take a few minutes to update the enclosed Address Update Information sheet and return it in the enclosed postage paid envelope.* 

We will be re-contacting «sPfname» and other study participants beginning in early spring 2005 to ask questions about their recent education and employment experiences. Your help in updating our records will ensure the success of the study. Only a limited number of people were selected for the study. Therefore, each person selected represents many others, and it is extremely important that we be able to contact them.

NCES has contracted with RTI International to conduct this cycle of the BPS data collection. Please be assured that both NCES and RTI follow strict confidentiality procedures to protect the privacy of study participants and the confidentiality of the information collected. If you have any questions about the study, please call the RTI study director, Dr. Jennifer Wine, toll-free at 1-877-225-8470.

We sincerely appreciate your assistance and thank you in advance for helping us conduct this important study.

Dennis Carroll

C. Dennis Carroll, Ph.D. Associate Commissioner Postsecondary Studies Division

## Address Update Form

Study ID: «caseid»

### Address and Telephone Information

- **Step 1.** This is the address and telephone number we have for <<sPfname>> <<<sPlname>>. Please review the information displayed on the left. Check here if all information pre-printed in this section is <u>currently correct</u>.
- Step 2. If not currently correct, <u>please update</u> in the space provided to the right.

	Update Information
«fname» «mname» «lname» «suffix» «addr1» «addr2» «city», «state» «zip»«zip4»	Name:
«sarea1» «sphone1»	Home phone: ()
BPS FT1/«Addr_ID»	Work phone:            Cell phone:

**Step 3.** *Please provide us with information on the best times and dates for us to call <<sPfname>> <<sPfname>>.* 

a. Best time to call (in your time zone)::	am	pm through _		am	pm
--	----	--------------	--	----	----

b.	Which days are best for us to call?	Sun	Mon	Tues	Wed	Thur	Fri	Sat
----	-------------------------------------	-----	-----	------	-----	------	-----	-----

**Step 4.** *Please provide an e-mail address that we can use to contact <<sPfname>>* <*<sPfname>> .* 

School E-Mail Address:

Personal E-Mail Address:

Thank you for your assistance. This information is completely confidential. Please return this page in the enclosed postage paid envelope.

## **Initial Letter to Base Year Respondents**

«Date»

«fname» «mname» «lname» «suffix» «addr1» «addr2» «city», «state» «zip» «zip4» Study ID: «caseid» FT1/«Addr\_ID»

Dear «p\_fname» «p\_lname»:

In 2003, you participated in an interview for the U.S. Department of Education that focused on your early experiences as a postsecondary student and how you paid for your school expenses that year. We are now seeking your help with a follow-up interview with you and students like you who began their education in 2002-03. This new interview, conducted as part of the Beginning Postsecondary Students (BPS) Longitudinal Study, will focus on your experiences since the first interview, as you continued in, completed, or left postsecondary education. Results from previous BPS studies have been used by educators and policymakers to better understand the rate at which beginning students are completing degree programs, the factors preventing them from completing degree programs, and the effects of financial aid and jobs on academic performance.

The interview will take about 25 minutes to complete on the web whenever it is convenient for you. When data collection begins in March, you will receive a postcard that will provide specific information on how to participate. If you complete the interview on the web by the date indicated on the postcard, you will **receive a \$30 check** as a token of our appreciation.

Your participation, while voluntary, is critical to the study's success. By law, we are required to protect your privacy. Your responses will be secured behind firewalls and will be encrypted during Internet transmission. Your responses may be used only for statistical purposes and may not be disclosed, or used, in identifiable form for any other purpose, except as required by law.

Enclosed you will find a pamphlet with a brief description of BPS, findings from prior BPS studies, and confidentiality procedures. If your contact information has changed, you may provide your new address and telephone number on the enclosed address update sheet and return it to us in the business reply envelope provided. To find out more about this BPS interview and to update your contact information online, visit the study's website at <u>http://surveys.nces.ed.gov/bps</u>.

The BPS study is being conducted for the U. S. Department of Education's National Center for Education Statistics by RTI International. If you have any questions about the study, please call the RTI study director, Dr. Jennifer Wine, toll-free at 1-877-225-8470.

We thank you in advance for your participation in this important study. Your cooperation is greatly appreciated.

C. Dennis Carroll

C. Dennis Carroll, Ph.D. Associate Commissioner Postsecondary Studies Division

The National Center for Education Statistics (NCES) of the U.S. Department of Education is authorized by federal law (Public Law 107-279) to conduct the Beginning Postsecondary Students Longitudinal Study. NCES will authorize only a limited number of researchers to have access to information which could be used to identify individuals. They may use the data for statistical purposes only and are subject to fines and imprisonment for misuse.

According to the Paperwork Reduction Act of 1995, no persons are required to respond to a collection of information unless it displays a valid OMB control number. The valid OMB control number of this information collection is 1850-0631, and it is completely voluntary. The time required to complete this information collection is estimated to average 25 minutes per response, including the time to review instructions, search existing data resources, gather the data needed, and complete and review the information collection. If you have any comments concerning the accuracy of the time estimate or suggestions for improving the interview, please write to: U.S. Department of Education, Washington, DC 20006. If you have comments or concerns regarding the status of your individual interview, write directly to: Tracy Hunt-White, National Center for Education Statistics, 1990 K Street, NW, Washington, DC 20006.

### Initial Letter to Base Year Nonrespondent

«Date»

«fname» «mname» «lname» «suffix» «addr1» «addr2» «city», «state» «zip» «zip4» Study ID: «caseid» FT1/«Addr\_ID»

Dear «p\_fname» «p\_lname»:

You have been randomly selected to take part in the Beginning Postsecondary Students (BPS) Longitudinal Study sponsored by the U.S. Department of Education. I am writing to ask you to participate in this important study by completing an interview about your experiences as a postsecondary student at <<<INSTITUTION NAME>> in 2002–03, and your education and employment experiences since you first enrolled. Results from previous BPS studies have been used by educators and policymakers to better understand the rate at which beginning students are completing degree programs, the factors preventing them from completing degree programs, and the effects of financial aid and jobs on academic performance.

The interview will take about 25 minutes to complete on the web whenever it is convenient for you. When data collection begins in March, you will receive a postcard that will provide specific information on how to participate. If you complete the interview on the web by the date indicated on the postcard, you will **receive a \$30 check** as a token of our appreciation.

Your participation, while voluntary, is critical to the study's success. By law, we are required to protect your privacy. Your responses will be secured behind firewalls and will be encrypted during Internet transmission. Your responses may be used only for statistical purposes and may not be disclosed, or used, in identifiable form for any other purpose, except as required by law.

Enclosed you will find a pamphlet with a brief description of BPS, findings from prior BPS studies, and confidentiality procedures. If your contact information has changed, you may provide your new address and telephone number on the enclosed address update sheet and return it to us in the business reply envelope provided. To find out more about this BPS interview and to update your contact information on line, visit the study's website at <u>http://surveys.nces.ed.gov/bps</u>.

The BPS study is being conducted for the U. S. Department of Education's National Center for Education Statistics by RTI International. If you have any questions about the study, please call the RTI study director, Dr. Jennifer Wine, toll-free at 1-877-225-8470.

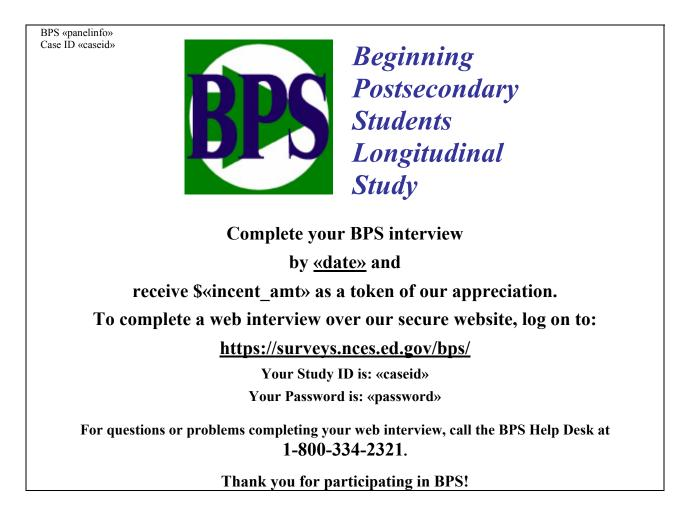
We thank you in advance for your participation in this important study. Your cooperation is greatly appreciated.

C Dennis Carroll

C. Dennis Carroll, Ph.D. Associate Commissioner Postsecondary Studies Division

The National Center for Education Statistics (NCES) of the U.S. Department of Education is authorized by federal law (Public Law 107-279) to conduct the Beginning Postsecondary Students Longitudinal Study. NCES will authorize only a limited number of researchers to have access to information which could be used to identify individuals. They may use the data for statistical purposes only and are subject to fines and imprisonment for misuse.

According to the Paperwork Reduction Act of 1995, no persons are required to respond to a collection of information unless it displays a valid OMB control number. The valid OMB control number of this information collection is 1850-0631, and it is completely voluntary. The time required to complete this information collection is estimated to average 25 minutes per response, including the time to review instructions, search existing data resources, gather the data needed, and complete and review the information collection. If you have any comments concerning the accuracy of the time estimate or suggestions for improving the interview, please write to: U.S. Department of Education, Washington, DC 20006. If you have comments or concerns regarding the status of your individual interview, write directly to: Tracy Hunt-White, National Center for Education Statistics, 1990 K Street, NW, Washington, DC 20006.



## **Data Collection Announcement Postcard**

Dear «fname» «lname»:

Interviews for the Beginning Postsecondary Students (BPS) longitudinal study are now being conducted. If you complete your BPS interview by **«date»**, you will **receive a \$«incent\_amt» check as a token of our appreciation**.

You may access the web interview by logging on to our secure website at <u>https://surveys.nces.ed.gov/bps/</u> using the Study ID and password provided below.

Study ID = «caseid» Password = «password»

Your responses may be used only for statistical purposes and may not be disclosed, or used, in identifiable form for any other purpose, except as required by law. If you have questions or problems completing your interview online, simply call the **BPS Help Desk at 1-800-334-2321**.

If you have any questions or concerns about the study itself, please contact the BPS Project Director, Dr. Jennifer Wine, toll free at 1-877-225-8470 (e-mail: jennifer@rti.org), or the NCES Project Officer, Ms. Tracy Hunt-White, at 202-502-7438 (e-mail: tracy.hunt-white@ed.gov).

### Thank you in advance for making BPS a success.

## **Data Collection Prompt Flyer**



completing the web interview please call 1-800-334-2321.

Dear «fname» «lname»:

Interviews for the Beginning Postsecondary Students (BPS) longitudinal study are now being conducted. If you complete your BPS interview soon, you will **receive a <\$> check as a token of our appreciation**.

You may access the web interview by logging on to our secure website at <u>https://surveys.nces.ed.gov/bps/</u> using the Study ID and password provided below.

Study ID = «caseid» Password = «password»

Your responses may be used only for statistical purposes and may not be disclosed, or used, in identifiable form for any other purpose, except as required by law. If you have questions or problems completing your interview online, or would like to complete your interview over the telephone with a professional interviewer, simply call the **BPS Help Desk at 1-800-334-2321**.

If you have any questions or concerns about the study itself, please contact the BPS Project Director, Dr. Jennifer Wine, toll free at 1-877-225-8470 (e-mail: jennifer@rti.org), or the NCES Project Officer, Ms. Tracy Hunt-White, at 202-502-7438 (e-mail: tracy.hunt-white@ed.gov).

### Thank you in advance for making BPS a success.

## **Computer-Assisted Personal Interview (CAPI) Lead Letter**

Study ID \_\_\_\_\_

Dear \_\_\_\_\_:

The Beginning Postsecondary Students Longitudinal Study (BPS) is now being conducted. Sponsored by the US Department of Education, the results of this study will be used to better understand the rate at which beginning students are completing degree programs, the factors preventing them from completing degree programs, and the effects of financial aid and jobs on academic performance.

Your participation is critical to the success of the study. We need you to complete a brief interview with our Field Interviewer, which can be arranged at a time convenient to your schedule. All of your responses will be kept confidential and will be protected to the fullest extent allowable under law. When you complete your interview, we will pay you \$30 to reimburse you for your time.

Thank you for helping to make BPS a success. Please do not hesitate to contact me by telephone at 1-877-225-8470 or via e-mail at jennifer@rti.org if I can provide any additional information or assistance about the study or your interview. If you'd like to schedule an appointment to complete the interview, call our field interviewer directly (please call collect, if it's long distance) at the number below, or you may call her supervisor toll-free at 1-877-582-9769.

Thank you for your time and willingness to participate.

Sincerely yours,

Jennifer Wine, Ph.D. BPS Project Director

## **Field Interviewer Authorization Letter**

June 3, 2005

To Whom It May Concern:

This letter is to verify that «FI\_Name» is representing RTI International (RTI) during data collection for a national research study conducted for the National Center for Education Statistics of the U.S. Department of Education.

This individual is a «Position» for the Beginning Postsecondary Students (BPS) longitudinal study (Contract No.ED-02-CO-0011) which collects information on students' postsecondary experiences, work while enrolled, persistence in school, degree completion, and employment following enrollment. Your assistance in helping this person locate, contact, and interview sample members for this important study would be greatly appreciated.

If you would like to verify the employment status of this individual, please contact Jeff Franklin, the BPS Data Collection Task Leader, at 1-800-334-8571, weekdays between 8:15 AM and 5:00 PM ET. If you have any questions about the study, you may reach me at (202) 502-7438, (M-F). Thank you for your cooperation.

Gracy Hutlite

Tracy Hunt-White BPS Project Officer U.S. Department of Education National Center for Education Statistics

## **Reinterview Letter (web)**

«Date»

«fname» «mname» «lname» «suffix» «addr1» «addr2» «city», «state» «zip» Study ID: «caseid» «panelinfo»

Dear «fname» «lname»:

On behalf of the U.S. Department of Education and the staff of the Beginning Postsecondary Students (BPS) longitudinal study, I would like to thank you for completing your recent BPS interview.

You may recall that at the end of your BPS interview, you agreed to participate in a quality control interview. The purpose of this second interview, which takes about five minutes, is to determine how well our questions collect reliable information. To complete it, log in to our secure website at <u>https://surveys.nces.ed.gov/bps/</u> by **August 31, 2005** using the Study ID and password provided below:

Study ID = «caseid» Password = «password»

Enclosed is a magnetic picture frame containing the Study ID number and password you will need in order to complete your interview on the web. Once you've completed it, you may keep the picture frame as a token of our appreciation.

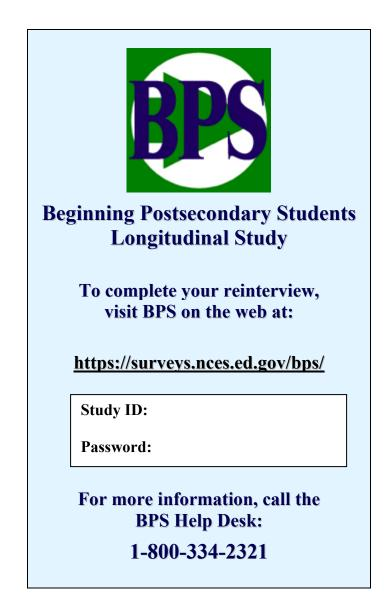
Please do not hesitate to contact me toll free at 1-877-225-8470 if I can provide any additional information or assistance.

Again, thank you for your time. Your ongoing participation in this study is very important to ensuring its success. We will contact you again in a few days if we haven't received your response.

A. Nine

Jennifer Wine, Ph.D. Project Director

## **Reinterview FedEx Card Insert (web)**



## **Refusal Letter**

«Date»

«fname» «mname» «lname» «suffix» «addr1» «addr2» «city», «state» «zip» Study ID: «caseid» «panelinfo»

Dear «fname» «lname»:

On behalf of the U.S. Department of Education, I am writing to ask for your participation in the Beginning Postsecondary Students Longitudinal Study (BPS). Because the results from this study will help develop policy regarding participation in higher education, your experiences and opinions will help determine how future tax dollars are spent. You will **receive a \$30 check as a token of our appreciation** for the time you took to complete the survey.

Please call us at **1-800-334-2321** to complete a telephone interview or, if you wish to complete the interview yourself over our secure website, log on to <u>https://surveys.nces.ed.gov/bps/</u>. You will need the Study ID and password provided below to access the web interview.

Study ID = «caseid» Password = «password»

Be assured that all of your answers will be kept confidential and will be protected to the fullest extent allowable under law.

Please do not hesitate to contact me directly at 1-877-225-8470 (toll-free) or by e-mail at jennifer@rti.org if I can provide any additional information about the study or your interview.

Thank you in advance for your participation in this important study. Your cooperation is greatly appreciated.

S. Nine

Jennifer Wine, Ph.D. Project Director

## Thank You Letter

«Date»

«fname» «mname» «lname» «suffix» «addr1» «addr2» «city», «state» «zip» Study ID: «caseid» «panelinfo»

Dear «fname» «lname»:

On behalf of the U.S. Department of Education and the staff of the Beginning Postsecondary Students Longitudinal Study, I would like to thank you for completing your BPS interview. Your participation in this study is very important to ensuring its success. Enclosed you will find a check to reimburse you for your time completing the interview.

Please do not hesitate to contact me directly at 1-877-225-8470 if I can provide any additional information or assistance.

Again, thank you for your time and willingness to participate.

S. Nine

Jennifer Wine, Ph.D. Project Director

## **Reinterview Thank You Letter**

«Date»

«fname» «mname» «lname» «suffix» «addr1» «addr2» «city», «state» «zip» Study ID: «caseid» «panelinfo»

Dear «fname» «lname»:

On behalf of the U.S. Department of Education and the staff of the Beginning Postsecondary Students Longitudinal Study, I would like to thank you for completing your BPS interview. Your participation in this study is very important to ensuring its success.

Enclosed you will find a check to reimburse you for your time completing the interview. I would like to remind you about the quality control interviewing for which you were selected. We will be contacting you in a couple of weeks to conduct a very brief re-interview. This second interview will determine whether or not our questions are worded appropriately.

Please do not hesitate to contact me directly at 1-877-225-8470 if I can provide any additional information or assistance.

Again, thank you for your time and willingness to participate.

Jennifer Wine, Ph.D. Project Director

# Appendix D Training Materials

Help Desk/Telephone Interviewers	
Help Desk Training Agenda	D-3
Help Desk Table of Contents	D-4
Field Interviewers	
Field Interviewer Training Agenda	D-6
Field Interviewer Manual Table of Contents	D-8

# Help Desk Training Agenda

#### (March 21–24, 2005)

Monday, March 21, 2005

6:00 p.m.-10:00 p.m.

Welcome and Introduction Confidentiality Your Role as a Help Desk Operator Study FAQ Help Desk FAQs Intro to Help Desk Application Help Desk Application Round Robin #1 Wrap-up/questions

#### Tuesday, March 22, 2005

6:00 p.m.-10:00 p.m.

Welcome and Review Help Desk FAQ Review Help Desk Application Round Robin (cont.) Demonstration Mock Q x Q Review FAQ Review Open-Ended Coding Practice

#### Wednesday, March 23, 2005

6:00 p.m.-10:00 p.m.

Welcome and Review Open-Ended Coding Practice FAQ Review Round Robin Mock #1 Front-End Practice Paired Mock

#### Thursday, March 24, 2005

6:00 p.m.–10:00 p.m.

Welcome and Review Refusal Avoidance FAQ Review Help Desk Application Review Front End Review Certification Interviews/FAQ Certification/Wrap-up

#### Additional Training

- Individual Mock Interview
- Paired Mock Interview
- Coding Exercises
- Written Exercises

# Help Desk Table of Contents

#### Page

1.0	INTRODUCTION	1-1
1.1	What is the 2004/06 Beginning Postsecondary Students Longitudinal Study (BPS:04/06	
	<ul><li>1.1.1 Overview of BPS:04/06</li><li>1.1.2 What is the Purpose of BPS:04/06</li></ul>	
1.2	Methodology	
1.2	1.2.1 How were Students Selected?	
	1.2.2 How will the Interviews Be Conducted?	
	1.2.3 The Use of Incentives	
1.3	Data Collection Schedule	
1.4	Project Staff	1-4
2.0	GENERAL INTERVIEWING TECHNIQUES	2-1
2.1	Overview	2-1
2.2	Sample Members' Rights	
	2.2.1 Right to Accurate Representation	
	2.2.2 Right of Informed Consent	
	2.2.3 Right to Refuse	
	2.2.4 Right of Privacy	
2.3	Confidentiality	
2.4	Obtaining Cooperation	
2.5	Refusals	
2.6	Best Practices in Conducting the Interview.      2.6.1      Asking the Questions.	
	2.6.1     Asking the Questions	
	2.6.2       Osing Feedback         2.6.3       Recording Responses Accurately	
	2.6.4     Use of Judgment in Coding	
2.7	Answers to Questions	
3.0	LOCATING AND CONTACTING SAMPLE MEMBERS	3-1
3.1	Pre-CATI Tracing Activities	3-1
3.2	CATI Locating Procedures	
3.3	CCS Tracing Procedures	
3.4	Initial Contact	
3.5	Scheduling a Callback	
3.6	Telephone Answering Machine Message Protocol	
3.7	Status Code	
4.0	CATI DATA COLLECTION	
4.1	Web-based Instrumentation/Self-Administered Instrument	
	4.1.1 Using a Windows-based System	
	4.1.2 Getting Around: Using a Mouse	
	4.1.3 Sizing/Moving Windows	
4.2	4.1.4 Working with Web Questions Overview of the Questionnaire	
4.4	Overview of the Questionnane	4-3

# Help Desk Table of Contents (continued)

#### Page

5.0	QUALITY CONTROL	5-1
5.1	Performance Monitoring	
5.2	Electronic Problem Reports	
5.3	Quality Circle Meetings	
5.4	Conclusion	
6.0	HELP DESK SUPPLEMENT	6-1
6.1	Training	6-1
6.2	Help Desk Objectives	
6.3	Help Desk Agent Responsibilities	
6.4	Toll-Free Telephone Number and Routing System	
6.5	Types of Questions You Will Encounter	
6.6	Help Desk Call Tracking Module	
	6.6.1 Logging In to the Help Desk Call-Tracking Module	
	6.6.2 Logging a Call	
	6.6.3 Search Incidents	
	6.6.4 Reviewing Pending Incidents	
	6.6.5 Exiting the Application	
6.7	Conclusion	

#### List of Exhibits

	Page
Exhibit 1 BPS:04/06 Calendar	1-7
Exhibit 2 BPS:04/06 Confidentiality Agreement	2-6
Exhibit 3 BPS:04/06 Affidavit of Non-disclosure	2-7
Exhibit 4 Answering questions and dealing with reluctant BPS:04/06 sample members	2-17
Exhibit 5 Glossary of Windows terms	4-2
Exhibit 6 BPS:04/06 Monitoring Form	5-2
Exhibit 7 BPS:04/06 Problem Reporting System	5-8

## List of Appendices

Appendix A-Materials Mailed to Sample Members	A-1
Appendix B-Trace Review Procedures	B-1
Appendix C–Refusal Conversion Procedures	C-1
Appendix D–Event Codes	D-1
Appendix E–Help Desk Issues/Resolutions	E-1

# Field Interviewer Training Agenda June 2–June 5, 2005

#### Thursday, June 2, 2005

	Registration/Breakfast
Topic 1	Welcome and Introduction to BPS:04/06
Topic 2	Overview of the Training Session/FI Responsibilities
Topic 3	Confidentiality and Informed Consent
	BREAK
Topic 4	Demonstration Interview
Topic 5	Q x Q Review (Part 1)
	LUNCH
Topic 5	Q x Q Review (Part 2) and Discussion
Topic 6	Introduction to the IBM Thinkpad Laptop
	BREAK
Topic 7	Open-Ended Coding Practice
Topic 8	Round Robin Mock and FAQs
	ADJOURN

#### Friday, June 3, 2005

Topic 9	BPS Case Management System
	BREAK
Topic 10	Tracing Techniques
	LUNCH
Topic 11	Case Assignment Folders
Topic 12	Paired Mock #1 of BPS Interview
	BREAK
Topic 13	Explaining the Study, Obtaining Participation
Topic 14	Transmission of Completed Cases (Mocks 1,2)
Topic 15	Practice Contacting/Locating/Interviewing
	ADJOURN
Evening Study	y Hall (As Needed w/ Field Supervisor)

# Field Interviewer Training Agenda (continued)

#### Saturday, June 4, 2005

Topic 15	Practice Contacting/Locating/Interviewing, cont'd	
Topic 16	Eudora email practice session	
Topic 17	Quality Control Measures	
Topic 18	CMS Review Session	
	BREAK	
Topic 19	Open-Ended Coding Practice	
Topic 20	Certification Mock #1 and 2: —Paired Mocks	
	LUNCH	
Topic 20	Certification: Paired Mocks #1 and 2	
Topic 21	Finish/Review Paired Mocks	
	BREAK	
Topic 22	Transmission of Completed Cases (Mocks 3,4)	
Topic 23	Headway: Production, Time, & Expense Reports	
Topic 24	Trouble-shooting PC issues	
	ADJOURN	
Evening Study Hall (As Needed w/ Field Supervisor)		

#### Sunday, June 5, 2005

Topic 25	Review Transmission/E-mail	
Topic 26	Review ePT&E	
	BREAK	
Topic 27	BPS Goals and Reporting Requirements	
Topic 28	Assignments & FS/FI Conference Schedule	
Topic 29	FI Training Evaluation	
Question and Answer Session		

ADJOURN 12:00pm

# Field Interviewer Manual Table of Contents

#### Page

1.0	INTRODUCTION	1-1
1.1	What is the 2004/06 Beginning Postsecondary Students Longitudinal Study?	
	1.1.1 Overview of BPS:04/06	
1.2	1.1.2 What is the Purpose of BPS:04/06? Methodology	
1.2	1.2.1 How Were Students Selected?	1-2
	1.2.1       How Will the Interviews Be Conducted?	1-2
	1.2.3 The Use of Incentives	
1.3	Data Collection Schedule	
1.4	Project Staff	
2.0	GENERAL INTERVIEWING TECHNIQUES	2-1
2.1	Overview	2-1
2.2	Sample Member Rights	
	2.2.1 Right to Accurate Representation	
	2.2.2 Right of Informed Consent	
	2.2.3 Right to Refuse	2-4
	2.2.4 Right of Privacy	2-4
2.3	Confidentiality	2-4
2.4	Obtaining Cooperation	
2.5	Refusals	
2.6	Best Practices in Conducting the Interview	
	2.6.1 Asking the Questions	
	2.6.2 Using Feedback	
	2.6.3 Recording Responses Accurately	
27	2.6.4 Use of Judgment in Coding	
2.7	Answers to Questions	
3.0	FIELD TRACING	
3.1	Overview	
3.2	In-House Locating Procedures	
	3.2.1 CATI Locating Procedures	
2.2	3.2.2 Tracing Procedures	
3.3 3.4	The Case Assignment Folder	
3.4	General "Tips" to Use in Tracing Tracing Sample Members	
5.5	3.5.1 Primary Tracing Sources	
	3.5.2 Secondary Tracing Sources	
	3.5.3 FI Tested Tracing Sources	
3.6	Final Tracing Tips	
4.0	CAPI DATA COLLECTION	
4.1	Web-based Instrumentation/Self-Administered Instrument	
	4.1.1 Using a Windows-based System	
	4.1.2 Getting Around: Using a Mouse	

4.1.4       Working with Web Questions       4.4         5.0       CONTACTING THE SAMPLE MEMBER       5.1         5.1       CONTACTING THE SAMPLE MEMBER       5.1         5.2       Field Clusters       5.1         5.3       The Case Assignment Folder       5.2         5.3.1       The BPS/04/06 CAF Label       5.2         5.3.2       Refusal Report Form       5.5         5.3.3       Record of Actions       5.7         6.0       INTRODUCTION TO THE COMPUTER       6-1         6.1       Overview       6-1         6.1.1       Why Use CAPI?       6-1         6.1.2       Computer Hardware vs Software       6-1         6.2       Caring for the Computer       6-2         6.3       The Reyboard       6-6         6.3.2       The Mouse       6-6         6.3.3       The Keyboard       6-6         6.3.4       The Laptop       6-11         6.3.5       The Back       6-10         6.3.6       Powering the Laptop       6-15         6.4       Turning the Computer Off       6-15         6.5       Preparing to Transmit on the Laptop       6-15         6.6       Turansmit on the Laptop </th <th></th> <th>4.1.3 Sizing/Moving Windows</th> <th> 4-1</th>		4.1.3 Sizing/Moving Windows	4-1
5.0         CONTACTING THE SAMPLE MEMBER         5-1           5.1         Overview         5-1           5.2         Field Clusters         5-1           5.3         The Case Assignment Folder         5-2           5.3.1         The BPS 04/06 CAF Label         5-2           5.3.2         Refusal Report Form         5-5           5.3.3         Record of Actions         5-7           6.0         INTRODUCTION TO THE COMPUTER         6-1           6.1         Overview         6-1           6.1.1         Why Use CAPI?         6-1           6.1.2         Computer Hardware vs Software         6-1           6.1.3         Computer Mardware vs Software         6-1           6.2.4         Caring for the Computer         6-2           6.3         The Keyboard         6-6           6.3.2         The Mouse         6-8           6.3.3         The Right Side         6-9           6.3.4         The Left Side         6-10           6.3.5         The Back         6-15           6.6         Transmit on the Laptop         6-15           6.6         Transmit on the Laptop         6-16           7.0         CASE MANAGEMENT SYSTEM			
5.1       Overview       5-1         5.2       Field Clusters       5-1         5.3       The Case Assignment Folder       5-2         5.3.1       The BPS:04/06 CAF Label       5-2         5.3.2       Refusal Report Form       5-5         5.3.3       Record of Actions       5-7         5.4       Result Codes       5-7         6.0       INTRODUCTION TO THE COMPUTER.       6-1         6.1       Overview       6-1         6.1.1       Why Use CAPI?       6-1         6.1.2       Computer Hardware vs Software       6-1         6.2       Caring for the Computer       6-2         6.3.1       The Keyboard       6-6         6.3.2       The Mouse       6-9         6.3.4       The Right Side       6-9         6.5.5       Preparing to Transmit on the Laptop       6-11         6.4       Turning the Computer Off       6-16         7.0       CASE MANAGEMENT SYSTEM       7-1         7.1       Overview       7-1         7.2       Selecting Case/Interviewing       7-2         7.3       Selecting Case/Interviewing       7-2         7.4       Using Electronic Mail (E-mail) <t< td=""><td>4.2</td><td>Overview of the Questionnaire</td><td>4-4</td></t<>	4.2	Overview of the Questionnaire	4-4
5.2       Field Clusters       5-1         5.3       The Case Assignment Folder       5-2         5.3.1       The BPS:04/06 CAF Label       5-2         5.3.2       Refusal Report Form       5-5         5.3.3       Record of Actions       5-7         5.4       Result Codes       5-7         6.0       INTRODUCTION TO THE COMPUTER       6-1         6.1       Overview       6-1         6.1.1       Why Use CAPI?       6-1         6.1.2       Computer Hardware vs Software       6-1         6.1.2       Computer Hardware vs Software       6-1         6.2       Caring for the Computer       6-2         6.3       Inthe Keyboard       6-6         6.3.1       The Keyboard       6-6         6.3.2       The Mouse       6-8         6.3.3       The Right Side       6-10         6.3.4       The Laptop       6-11         6.3.5       The Back       6-10         6.3.6       Powering the Laptop       6-15         6.5       Preparing to Transmit on the Laptop       6-15         6.5       Preparing to Transmit on the Laptop       6-16         7.0       CASE MANAGEMENT SYSTEM <t< td=""><td>5.0</td><td>CONTACTING THE SAMPLE MEMBER</td><td> 5-1</td></t<>	5.0	CONTACTING THE SAMPLE MEMBER	5-1
5.3       The Case Assignment Folder       5-2         5.3.1       The BPS:04/06 CAF Label       5-2         5.3.2       Refusal Report Form       5-5         5.3.3       Record of Actions       5-7         5.4       Result Codes       5-7         6.0       INTRODUCTION TO THE COMPUTER       6-1         6.1       Overview       6-1         6.1.2       Computer Hardware vs Software       6-1         6.2       Caring for the Computer       6-2         6.3       Intre Keyboard       6-6         6.3.2       The Mouse       6-6         6.3.3       The Keyboard       6-6         6.3.4       The Left Side       6-9         6.3.5       The Back       6-10         6.3.6       Powering the Laptop       6-11         6.3.7       Indicator Panel and Brightness Control       6-16         6.3       Preparing to Transmit on the Laptop       6-15         6.5       Preparing to Transmit on the Laptop       6-16         7.0       CASE MANAGEMENT SYSTEM       7-1         7.1       Overview       7-1         7.2       Getting Started on the Case Management System (CMS)       7-2         7.3	5.1	Overview	5-1
5.3.1       The BPS:04/06 CAF Label       5-2         5.3.2       Refusal Report Form       5-5         5.3.3       Record of Actions       5-7         5.4       Result Codes       5-7         6.0       INTRODUCTION TO THE COMPUTER       6-1         6.1       Overview       6-1         6.1.1       Why Use CAPI?       6-1         6.1.2       Computer Hardware vs Software       6-1         6.2       Caring for the Computer       6-2         6.3       Inthe Keyboard       6-6         6.3.1       The Keyboard       6-6         6.3.2       The Mouse       6-8         6.3.3       The Right Side       6-9         6.3.4       The Left Side       6-10         6.3.5       The Back       6-10         6.3.6       Powering the Laptop       6-11         6.3.7       Indicator Panel and Brightness Control       6-15         6.5       Preparing to Transmit on the Laptop       6-15         6.6       Troubleshooting       6-16         7.0       CASE MANAGEMENT SYSTEM       7-1         7.1       Overview       7-1         7.2       Getting Started on the Case Management System (CMS) <td>5.2</td> <td></td> <td></td>	5.2		
5.3.2       Refusal Report Form       5-5         5.3.3       Record of Actions       5-7         5.4       Result Codes       5-7         6.0       INTRODUCTION TO THE COMPUTER	5.3		
5.3.3       Record of Àctions       5-7         5.4       Result Codes       5-7         6.0       INTRODUCTION TO THE COMPUTER			
5.4       Result Codes       5-7         6.0       INTRODUCTION TO THE COMPUTER       6-1         6.1       Overview       6-1         6.1.1       Why Use CAPI?       6-1         6.1.2       Computer Hardware vs Software       6-1         6.2       Caring for the Computer       6-2         6.3       Laptop Features       6-4         6.3.1       The Keyboard       6-6         6.3.2       The Mouse       6-8         6.3.3       The Right Side       6-9         6.3.4       The Left Side       6-10         6.3.5       The Back       6-10         6.3.6       Powering the Laptop.       6-11         6.3.7       Indicator Panel and Brightness Control       6-14         6.4       Caring Started on the Laptop       6-16         7.0       CASE MANAGEMENT SYSTEM       7-1         7.1       Overview       7-1         7.2       Getting Started on the Case Management System (CMS)       7-2         7.3       Selecting Cases/Interviewing       7-1         7.4       Using Electronic Mail (E-mail)       7-9         7.4.1       Setting QAPI Data       7-18         8.0       ADMINISTRAT			
6.0       INTRODUCTION TO THE COMPUTER	5 1		
6.1       Overview       6-1         6.1.1       Why Use CAPI?       6-1         6.1.2       Computer Hardware vs Software       6-1         6.2       Caring for the Computer       6-2         6.3       Laptop Features       6-4         6.3.1       The Keyboard       6-6         6.3.2       The Mouse       6-8         6.3.3       The Right Side       6-9         6.3.4       The Left Side       6-10         6.3.5       The Back       6-10         6.3.6       Powering the Laptop       6-11         6.3.7       Indicator Panel and Brightness Control       6-14         6.4       Turning the Computer Off       6-15         6.6       Troubleshooting       6-16         7.0       CASE MANAGEMENT SYSTEM       7-1         7.1       Overview       7-1         7.2       Getting Started on the Case Management System (CMS)       7-2         7.3       Selecting Cases/Interviewing       7-7         7.4       Using Electronic Mail (E-mail)       7-19         7.4.1       Setting up Nicknames       7-15         7.4.2       Transmitting Mail       7-17         7.5       Transmitting Mai			
6.1.1       Why Use CAPI?       6-1         6.1.2       Computer Hardware vs Software.       6-1         6.2       Caring for the Computer       6-2         6.3       Laptop Features       6-4         6.3.1       The Keyboard       6-6         6.3.2       The Mouse       6-8         6.3.3       The Right Side       6-9         6.3.4       The Left Side       6-10         6.3.5       The Back       6-10         6.3.6       Powering the Laptop       6-11         6.3.7       Indicator Panel and Brightness Control       6-14         6.4       Turning the Computer Off       6-15         6.5       Preparing to Transmit on the Laptop       6-16         7.0       CASE MANAGEMENT SYSTEM       7-1         7.1       Overview       7-1         7.2       Getting Started on the Case Management System (CMS)       .7-2         7.3       Selecting Cases/Interviewing       .7-1         7.4       Using Electronic Mail (E-mail)       .7-1         7.5       Transmitting Mail       .7-17         7.5       Transmitting Mail       .7-17         7.5       Transmitting Mail       .7-17         7.5 <td>6.0</td> <td>INTRODUCTION TO THE COMPUTER</td> <td> 6-1</td>	6.0	INTRODUCTION TO THE COMPUTER	6-1
6.1.2       Computer Hardware vs Software       6-1         6.2       Caring for the Computer       6-2         6.3       Laptop Features       6-4         6.3.1       The Keyboard       6-6         6.3.2       The Mouse       6-8         6.3.3       The Right Side       6-9         6.3.4       The Left Side       6-10         6.3.5       The Back       6-10         6.3.6       Powering the Laptop       6-11         6.3.7       Indicator Panel and Brightness Control       6-14         6.4       Turning the Computer Off       6-15         6.5       Preparing to Transmit on the Laptop       6-16         7.0       CASE MANAGEMENT SYSTEM       7-1         7.1       Overview       7-1         7.2       Getting Started on the Case Management System (CMS)       7-2         7.3       Selecting Cases/Interviewing       7-17         7.4       Using Electronic Mail (E-mail)       7-9         7.4.2       Transmitting Mail       7-17         7.5       Transmitting CAPI Data       7-18         8.0       ADMINISTRATIVE AND REPORTING PROCEDURES       8-1         8.1       Overview       8-1	6.1		
6.2       Caring for the Computer       6-2         6.3       Laptop Features       6-4         6.3.1       The Keyboard       6-6         6.3.2       The Mouse       6-8         6.3.3       The Right Side       6-9         6.3.4       The Left Side       6-10         6.3.5       The Back       6-10         6.3.6       Powering the Laptop       6-11         6.3.7       Indicator Panel and Brightness Control       6-11         6.3.7       Indicator Panel and Brightness Control       6-16         6.4       Furning the Computer Off       6-15         6.5       Preparing to Transmit on the Laptop       6-16         7.0       CASE MANAGEMENT SYSTEM       7-1         7.1       Overview       7-1         7.2       Getting Started on the Case Management System (CMS)       7-2         7.3       Selecting Cases/Interviewing       7-1         7.4       Using Electronic Mail (E-mail)       7-9         7.4.2       Transmitting CAPI Data       7-18         8.0       ADMINISTRATIVE AND REPORTING PROCEDURES       8-1         8.1       Overview       8-1         8.2       Terms of Employment       8-1			
6.3       Laptop Features       6-4         6.3.1       The Keyboard       6-6         6.3.2       The Mouse       6-8         6.3.3       The Right Side       6-9         6.3.4       The Left Side       6-10         6.3.5       The Back       6-10         6.3.6       Powering the Laptop       6-11         6.3.7       Indicator Panel and Brightness Control       6-14         6.4       Turning the Computer Off       6-15         6.5       Preparing to Transmit on the Laptop       6-16         6.6       Troubleshooting       6-16         7.0       CASE MANAGEMENT SYSTEM       7-1         7.1       Overview       7-1         7.2       Getting Started on the Case Management System (CMS)       7-2         7.3       Selecting Cases/Interviewing       7-1         7.4       Using Electronic Mail (E-mail)       7-9         7.4.1       Setting up Nicknames       7-17         7.5       Transmitting Mail       7-17         7.5       Transmitting Mail       7-17         7.5       Transmitting Mail       7-17         7.5       Transmitting Mail       7-17         7.5       Transm	6.0		
6.3.1       The Keyboard       6-6         6.3.2       The Mouse       6-8         6.3.3       The Right Side       6-9         6.3.4       The Left Side       6-10         6.3.5       The Back       6-10         6.3.6       Powering the Laptop       6-11         6.3.7       Indicator Panel and Brightness Control       6-14         6.4       Turning the Computer Off       6-15         6.5       Preparing to Transmit on the Laptop       6-16         6.6       Troubleshooting       6-16         7.0       CASE MANAGEMENT SYSTEM       7-1         7.1       Overview       7-1         7.2       Getting Started on the Case Management System (CMS)       7-2         7.3       Selecting Cases/Interviewing       7-7         7.4       Using Electronic Mail (E-mail)       7-9         7.4.1       Setting Up Nicknames       7-15         7.4.2       Transmitting Mail       7-17         7.5       Transmitting Mail       7-18         8.0       ADMINISTRATIVE AND REPORTING PROCEDURES       8-1         8.1       Overview       8-1         8.2       Terms of Employment       8-1         8.3			
6.3.2       The Mouse       6-8         6.3.3       The Right Side       6-9         6.3.4       The Left Side       6-10         6.3.5       The Back       6-10         6.3.6       Powering the Laptop       6-11         6.3.7       Indicator Panel and Brightness Control       6-14         6.4       Turning the Computer Off       6-15         6.5       Preparing to Transmit on the Laptop       6-15         6.6       Troubleshooting       6-16         7.0       CASE MANAGEMENT SYSTEM       7-1         7.1       Overview       7-1         7.2       Getting Started on the Case Management System (CMS)       7-2         7.3       Selecting Cases/Interviewing       7-7         7.4       Using Electronic Mail (E-mail)       7-9         7.4.1       Setting Wicknames       7-15         7.4.2       Transmitting Mail       7-17         7.5       Transmitting CAPI Data       7-18         8.0       ADMINISTRATIVE AND REPORTING PROCEDURES       8-1         8.1       Overview       8-1         8.2       Terms of Employment       8-1         8.3       Authorization for Expenditures       8-1	6.3		
6.3.3       The Right Side       6-9         6.3.4       The Left Side       6-10         6.3.5       The Back       6-10         6.3.6       Powering the Laptop.       6-11         6.3.7       Indicator Panel and Brightness Control       6-14         6.4       Turning the Computer Off       6-15         6.5       Preparing to Transmit on the Laptop       6-16         7.0       CASE MANAGEMENT SYSTEM       7-1         7.1       Overview       7-1         7.2       Getting Started on the Case Management System (CMS)       7-2         7.3       Selecting Cases/Interviewing       7-7         7.4       Using Electronic Mail (E-mail)       7-9         7.4.1       Setting up Nicknames       7-15         7.4.2       Transmitting Mail       7-17         7.5       Transmitting Mail       7-17         7.5       Transmitting Mail       7-18         8.0       ADMINISTRATIVE AND REPORTING PROCEDURES       8-1         8.1       Overview       8-1         8.2       Terms of Employment       8-1         8.4       Electronic Production, Time, and Expense Reports (ePT&E)       8-4			
6.3.4       The Left Side       6-10         6.3.5       The Back       6-10         6.3.6       Powering the Laptop       6-11         6.3.7       Indicator Panel and Brightness Control       6-14         6.4       Turning the Computer Off       6-15         6.5       Preparing to Transmit on the Laptop       6-16         6.6       Troubleshooting       6-16         7.0       CASE MANAGEMENT SYSTEM       7-1         7.1       Overview       7-1         7.2       Getting Started on the Case Management System (CMS)       7-2         7.3       Selecting Cases/Interviewing       7-7         7.4       Using Electronic Mail (E-mail)       7-9         7.4.1       Setting up Nicknames       7-15         7.4.2       Transmitting Mail       7-17         7.5       Transmitting CAPI Data       7-18         8.0       ADMINISTRATIVE AND REPORTING PROCEDURES       8-1         8.1       Overview       8-1         8.2       Terms of Employment       8-1         8.3       Authorization for Expenditures       8-1         8.4       Electronic Production, Time, and Expense Reports (ePT&E)       8-4			
6.3.5       The Back       6-10         6.3.6       Powering the Laptop       6-11         6.3.7       Indicator Panel and Brightness Control       6-14         6.4       Turning the Computer Off       6-15         6.5       Preparing to Transmit on the Laptop       6-16         7.0       CASE MANAGEMENT SYSTEM       7-1         7.1       Overview       7-1         7.2       Getting Started on the Case Management System (CMS)       7-2         7.3       Selecting Cases/Interviewing       7-7         7.4       Using Electronic Mail (E-mail)       7-9         7.4.1       Setting up Nicknames       7-15         7.4.2       Transmitting Mail       7-17         7.5       Transmitting Mail       7-17         7.5       Transmitting CAPI Data       7-18         8.0       ADMINISTRATIVE AND REPORTING PROCEDURES       8-1         8.1       Overview       8-1         8.2       Terms of Employment       8-1         8.3       Authorization for Expenditures       8-1         8.4       Electronic Production, Time, and Expense Reports (ePT&E)       8-4			
6.3.7Indicator Panel and Brightness Control6-146.4Turning the Computer Off6-156.5Preparing to Transmit on the Laptop6-156.6Troubleshooting6-167.0CASE MANAGEMENT SYSTEM7-17.1Overview7-17.2Getting Started on the Case Management System (CMS)7-27.3Selecting Cases/Interviewing7-77.4Using Electronic Mail (E-mail)7-97.4.1Setting up Nicknames7-157.4.2Transmitting Mail7-177.5Transmitting CAPI Data7-188.0ADMINISTRATIVE AND REPORTING PROCEDURES8-18.1Overview8-18.2Terms of Employment8-18.3Authorization for Expenditures8-18.4Electronic Production, Time, and Expense Reports (ePT&E)8-4			
6.4Turning the Computer Off6-156.5Preparing to Transmit on the Laptop6-156.6Troubleshooting6-167.0CASE MANAGEMENT SYSTEM7-17.1Overview7-17.2Getting Started on the Case Management System (CMS)7-27.3Selecting Cases/Interviewing7-77.4Using Electronic Mail (E-mail)7-97.4.1Setting up Nicknames7-157.4.2Transmitting Mail7-177.5Transmitting CAPI Data7-188.0ADMINISTRATIVE AND REPORTING PROCEDURES8-18.1Overview8-18.2Terms of Employment8-18.3Authorization for Expenditures8-18.4Electronic Production, Time, and Expense Reports (ePT&E)8-4		6.3.6 Powering the Laptop	
6.5Preparing to Transmit on the Laptop6-156.6Troubleshooting6-167.0CASE MANAGEMENT SYSTEM7-17.1Overview7-17.2Getting Started on the Case Management System (CMS)7-27.3Selecting Cases/Interviewing7-77.4Using Electronic Mail (E-mail)7-97.4.1Setting up Nicknames7-157.4.2Transmitting Mail7-177.5Transmitting CAPI Data7-188.0ADMINISTRATIVE AND REPORTING PROCEDURES8-18.1Overview8-18.2Terms of Employment8-18.3Authorization for Expenditures8-18.4Electronic Production, Time, and Expense Reports (ePT&E)8-4		•	
6.6Troubleshooting.6-167.0CASE MANAGEMENT SYSTEM.7-17.1Overview7-17.2Getting Started on the Case Management System (CMS).7-27.3Selecting Cases/Interviewing.7-77.4Using Electronic Mail (E-mail)7-97.4.1Setting up Nicknames7-157.4.2Transmitting Mail7-177.5Transmitting CAPI Data7-188.0ADMINISTRATIVE AND REPORTING PROCEDURES8-18.1Overview8-18.2Terms of Employment8-18.3Authorization for Expenditures8-18.4Electronic Production, Time, and Expense Reports (ePT&E)8-4			
7.0CASE MANAGEMENT SYSTEM.7-17.1Overview7-17.2Getting Started on the Case Management System (CMS).7-27.3Selecting Cases/Interviewing.7-77.4Using Electronic Mail (E-mail)7-97.4.1Setting up Nicknames7-157.4.2Transmitting Mail7-177.5Transmitting CAPI Data7-188.0ADMINISTRATIVE AND REPORTING PROCEDURES8-18.1Overview8-18.2Terms of Employment8-18.3Authorization for Expenditures8-18.4Electronic Production, Time, and Expense Reports (ePT&E)8-4			
7.1Overview7-17.2Getting Started on the Case Management System (CMS)7-27.3Selecting Cases/Interviewing7-77.4Using Electronic Mail (E-mail)7-97.4.1Setting up Nicknames7-157.4.2Transmitting Mail7-177.5Transmitting CAPI Data7-188.0ADMINISTRATIVE AND REPORTING PROCEDURES8-18.1Overview8-18.2Terms of Employment8-18.3Authorization for Expenditures8-18.4Electronic Production, Time, and Expense Reports (ePT&E)8-4	6.6	C C	
7.2Getting Started on the Case Management System (CMS)7-27.3Selecting Cases/Interviewing.7-77.4Using Electronic Mail (E-mail)7-97.4.1Setting up Nicknames7-157.4.2Transmitting Mail7-177.5Transmitting CAPI Data7-188.0ADMINISTRATIVE AND REPORTING PROCEDURES8-18.1Overview8-18.2Terms of Employment8-18.3Authorization for Expenditures8-18.4Electronic Production, Time, and Expense Reports (ePT&E)8-4	7.0	CASE MANAGEMENT SYSTEM	
7.3Selecting Cases/Interviewing.7-77.4Using Electronic Mail (E-mail)7-97.4.1Setting up Nicknames7-157.4.2Transmitting Mail7-177.5Transmitting CAPI Data7-188.0ADMINISTRATIVE AND REPORTING PROCEDURES8-18.1Overview8-18.2Terms of Employment8-18.3Authorization for Expenditures8-18.4Electronic Production, Time, and Expense Reports (ePT&E)8-4	7.1		
7.4Using Electronic Mail (E-mail)7-97.4.1Setting up Nicknames7-157.4.2Transmitting Mail7-177.5Transmitting CAPI Data7-188.0ADMINISTRATIVE AND REPORTING PROCEDURES8-18.1Overview8-18.2Terms of Employment8-18.3Authorization for Expenditures8-18.4Electronic Production, Time, and Expense Reports (ePT&E)8-4			
7.4.1Setting up Nicknames7-157.4.2Transmitting Mail7-177.5Transmitting CAPI Data7-188.0ADMINISTRATIVE AND REPORTING PROCEDURES8-18.1Overview8-18.2Terms of Employment8-18.3Authorization for Expenditures8-18.4Electronic Production, Time, and Expense Reports (ePT&E)8-4			
7.4.2Transmitting Mail7-177.5Transmitting CAPI Data7-188.0ADMINISTRATIVE AND REPORTING PROCEDURES8-18.1Overview8-18.2Terms of Employment8-18.3Authorization for Expenditures8-18.4Electronic Production, Time, and Expense Reports (ePT&E)8-4	7.4		
7.5Transmitting CAPI Data7-188.0ADMINISTRATIVE AND REPORTING PROCEDURES8-18.1Overview8-18.2Terms of Employment8-18.3Authorization for Expenditures8-18.4Electronic Production, Time, and Expense Reports (ePT&E)8-4			
8.0ADMINISTRATIVE AND REPORTING PROCEDURES8-18.1Overview8-18.2Terms of Employment8-18.3Authorization for Expenditures8-18.4Electronic Production, Time, and Expense Reports (ePT&E)8-4	75		
8.1Overview8-18.2Terms of Employment8-18.3Authorization for Expenditures8-18.4Electronic Production, Time, and Expense Reports (ePT&E)8-4			
8.2Terms of Employment	8.0		
8.3Authorization for Expenditures			
8.4 Electronic Production, Time, and Expense Reports (ePT&E)			
		1	
	8.4		

	8.4.2 Default Value Settings	
	8.4.3 Entry Form	8-8
	8.4.4 Detail Form	
	8.4.5 Edit Checks in the ePT&E System	8-18
	8.4.6 Advanced Features	
8.5	Submitting Receipts with Electronic PT&Es	
8.6	Escorts	8-30
8.7	Incentive Advances	8-30
	8.7.1 Incentive Payments	8-34
	8.7.2 Project Incentive Log	
	8.7.3 Headway Incentive Advance Balance Sheet	8-34
8.8	Completing a Paper PT&E	8-39
8.9	Mailing Procedures	8-43
8.10	Travel Status on BPS:04/06	
8.11	Incentives	8-47
8.12	Verifications	8-48
8.13	Weekly Conference with Field Supervisor	
8.14	Reporting Requirements for BPS:04/06	8-49
8.15	Field Supplies for BPS:04/06	8-50
8.16	Work Absences Due to Sickness and Vacation	8-50
8.17	Field Accidents and Injuries	

# List of Figures

Figure 1	BPS:04/06 Steps in Data Collection	1-4
Figure 2	Opening Case Management System	7-2
Figure 3	Time Verification Message	
Figure 4	Time Verification Screen	7-4
Figure 5	Case Management System Main Menu	7-5
Figure 6	Questionnaire/Update Interview Codes Screen	7-7
Figure 7	EUDORA E-MAIL Main Screen	7-10
Figure 8	To Create a Message	7-14
Figure 9	Message Ready to Send Screen	7-15
Figure 10	Using Nicknames for Frequent Recipients	7-16
Figure 11	New Nickname Screen	7-17
Figure 12	Transmission "Are You Sure" Box	7-19
Figure 13	The Transmission Screen	7-20

## List of Exhibits

Exhibit 1-1	BPS:04/06 Calendar	1-7
Exhibit 2-1	BPS:04/06 Confidentiality Agreement	2-6
Exhibit 2-2	BPS:04/06 Affidavit of Nondisclosure	2-7
Exhibit 2-3	Answering Questions and Dealing with Reluctant BPS:04/06 Sample Members	2-16
Exhibit 3-1	BPS:04/06 CATI Roster Lines	
Exhibit 3-2	Telephone Interviewer Record of Events	3-7
Exhibit 3-3	BPS:04/06 Tracing Checklist	3-9
Exhibit 3-4	Questions to Ask	3-10
Exhibit 3-5	Script for Contacting (In Person)	3-17
Exhibit 4-1	Glossary of Windows Terms	4-2
Exhibit 5-1	BPS:04/06 CAF Label	5-3
Exhibit 5-2	BPS:04/06 Refusal Report	5-6
Exhibit 5-3	BPS:04/06 Record of Actions	5-9
Exhibit 5-4	Assignment Control Form	5-10
Exhibit 8-1	Headway Discipline Policy	8-2
Exhibit 8-2	Default Value Setting Form	
Exhibit 8-3	Entry Form	8-9
Exhibit 8-4	Detail Form	8-11
Exhibit 8-5	Properly Completed Detail Form	8-14
Exhibit 8-6	ePT&E Working Copy	8-19
Exhibit 8-7	Ready to Transmit Box	8-20
Exhibit 8-8	Confirm Transmission Box	8-20
Exhibit 8-9	Entries on File Screen	8-23
Exhibit 8-10	Change RTI ID Box	8-27
Exhibit 8-11	Headway Expense Report	8-29
	Properly Completed Receipt for Escort Services Form	
Exhibit 8-13	Headway Incentive Advance Agreement Form	8-33

Exhibit 8-14	Incentive Payment Log	
Exhibit 8-15	Headway Incentive Advance Balance Sheet	
Exhibit 8-16	Properly Completed Paper PT&E	.8-41
Exhibit 8-17	Completed FedEx Airbill	8-45

# Appendix E Facsimile of Field Test Instrument

Section A: Base Year	E-3
Section B: History	E-9
Section C: Characteristics	E-13
Section D: Employment	E-24
Section E: Background	E-41

# Section A: Base Year

#### ZRID

*Identification number Applies to: All respondents.* 

#### KAELIG

NPSAS enrollment during NPSAS year

Before we begin the main interview, I need to ask you some questions that will determine your eligibility for this study.

According to our information, you were enrolled at [NPSAS] between July 1, 2002 and June 30, 2003. Is that correct?

0 = No

- 1 = Yes, I was enrolled at [NPSAS] during the 2002-2003 school year
- 2 = Yes, but I dropped out before completing any terms
- 3 = Yes, but I was still enrolled in high school during the entire 2002-2003 school year

*Applies to: Base year non-respondents or questionable FTBs.* 

Instrument Code: ((Y\_BASEYR = 1 and Y\_FTBQST = 1) or Y\_BASEYR = 0)

#### KADRPMY

Date left NPSAS

When did you last attend [NPSAS] between July 1, 2002 and June 30, 2003?

Applies to: Base year non-respondents or questionable FTBs who dropped out before completing a term Instrument code: ((Y\_BASEYR = 1 and Y\_FTBQST = 1) or Y\_BASEYR = 0) and KAELIG = 2

#### KADRPTM

Left NPSAS with a completed term [If KADRPMM = -9 or KADRPYY = -9] When you last attended [NPSAS] during the 2002-2003 school year, did you leave at the end of the term, or did you leave before the term ended? [else] Is that date, [KADRP], at the end of the term, or did you leave before the term ended?

1 =Left at the end of the term

2 = Left before the term ended

Applies to: Base year non-respondents or questionable FTBs who dropped out before completing a term. Instrument code: ((Y\_BASEYR = 1 and Y\_FTBQST = 1) or Y\_BASEYR = 0) and KAELIG = 2

### KADRPRF

*Received full tuition refund* Did you receive a full refund of your tuition when you left [NPSAS] during the 2002-2003 school year?

0 = No1 = Yes

Applies to: Base year non-respondents or questionable FTBs who left before the term ended. Instrument code: ((Y\_BASEYR = 1 and Y\_FTBQST = 1) or Y\_BASEYR = 0) and KADRPTM not in (1, -3)

#### КАТҮРЕ

*Type of degree at NPSAS* What degree or certificate were you working on at [NPSAS] during the 2002-2003 school year?

- 1 = Bachelor's degree-4 year program
- 2 =Associate's degree
- 3 = Undergraduate certificate or diploma
- (occupational or technical program)
- 4 = Undergraduate, not enrolled in a degree program
- 5 = First professional degree
- 6 = Master's degree
- 7 = Doctoral degree
- 8 = Post-baccalaureate certificate
- 9 = Graduate, not enrolled in a degree program
- 10 = Post-master's certificate
- 12 = Bachelor's degree-5 year program
- 13 =Combination of degrees

*Applies to: Base year non-respondents or questionable FTBs* 

Instrument code: (Y\_BASEYR = 1 Y\_FTBQST = 1) or Y BASEYR = 0

#### KABA4, KABA5, KAAA, KACRT, KAPRF, KAMA, KAPHD, KAPBC, KAPMC, KAOTHER, KADGSP

What combination of degrees and/or certificates were you working on at [NPSAS] during the 2002–2003 school year?

(Please check all that apply)

0 = No

1 = Yes

KABA4—Bachelor's degree-4 year program

KABA5—Bachelor's degree-5 year program

KAAA—Associate's degree

KACRT—Undergraduate certificate or diploma

**KAPRF**—First professional degree (only include the following degree programs: chiropractic, dentistry, law, law, medicine, optometry, osteopathic medicine, pharmacy, podiatry, ministry, theology, or veterinary medicine)

**KAMA**—Master's degree

**KAPHD**—Doctoral degree

**KAPBC**—Post baccalaureate certificate

**KAPMC**—Post-master's certificate

```
KAOTHER—Other
```

KADGSP—Other, please specify

Applies to: Base year non-respondents or questionable FTBs who indicated they were enrolled in a combination of degrees Instrument code: ((Y BASEYR = 1 and Y FTBQST =

1) or Y BASEYR = 0) and KTYPE = 13

#### TGRCB

Combination graduate status Internal/derived variable: Combination graduate If KAMA (KAMA = 1 or KAPHD = 1 or KAPBC = 1 or KAPMC = 1) and (KABA4> 1 and KABAS > 1 and KAAA > 1 and KACRT > 1 and KAPRF > 1) then TGRCB = 1 else TGRCB = 0

0 = Not a combination graduate

1 =Combination graduate

Applies to: Base year non-respondents or questionable FTBs

Instrument code: (Y\_BASEYR = 1 and Y\_FTBQST = 1) or Y\_BASEYR = 0

#### KAPRDG

Earned prior degree/certificates

Prior to your enrollment at [NPSAS] during the 2002-2003 school year, had you completed any degrees or certificates beyond high school?

Please do not include certificates of achievement, such as for completion of a class in CPR, lifesaving, or other areas not requiring study at the postsecondary level.

0 = No

1 = Yes

*Applies to: Base year non-respondents or questionable FTBs.* 

Instrument code: (Y\_BASEYR = 1 and Y\_FTBQST = 1) or Y\_BASEYR = 0)

#### KAVERLV

*Verification of student degree level* According to our records, you began your undergraduate studies during the 2002-2003 school year. However, you have just selected a graduate level

- degree. Were you an undergraduate or graduate student during the 2002-2003 school year?
  - 1 = I was an undergraduate student in the 2002-2003 school year
  - 2 = I was a graduate student in the 2002-2003 school year

Applies to: Base year non-respondents or questionable FTBs who indicated they were working on a graduate degree or were just taking graduate level classes. Instrument code: ((Y\_BASEYR = 1 and Y\_FTBQST =1) or Y\_BASEYR =0) and (KATYPE in (6, 7, 8, 9, 10) or TGRCB = 1)

#### KACKHOUR

Clock hour requirement

Did your certificate/diploma program require at least 3 months or 300 clock hours of instruction?

0 = No

$$1 = Ye$$

*Applies to: Base year non-respondents or questionable FTBs who were working on a certificate.* 

Instrument code: ((Y\_BASEYR = 1 and Y\_FTBQST = 1) or Y\_BASEYR = 0) and (KATYPE = 3 or KACRT = 1)

#### KAELCRD

*Enrolled for transferable credit* During your enrollment at [NPSAS] in the 2002-2003 school year, were you enrolled in a course for credit that could be transferred to another school?

0 = No

1 = Yes Applies to: All respondents. Recode note: If KATYPE <> 4 and KATYPE <> 9 then KAECRD = 1.

#### KANPELG

NPSAS eligibility flag if KAVERLV > "0" and TGRCB <> "1" and (KATYPE <> "6" and KATYPE <> "7" and KATYPE < "8" and KAYPE < "9" and KAVERLV = -9 and if KANPELG = 1 KABPSELG = -9if KAELIG = "3" then KANPELG = 0elseif KAELIG = "2" and KADRPTM = "2" and KADRPRF = "1" then KANPELG = 0elseif KAELIG = "0" then KANPELG = 0elseif KAPRDG = "1" then KANPELG = 2KABPSELG = 0elseif KAVERLV = "2" then KANPELG = 2KABPSELG = 0elseif KATYPE = "9" and KAVERLV = "-9" then KANPELG = 2KABPSELG = -9elseif (KATYPE = "6" or KAYTYPE = "7" or KATYPE = "8" orKATYPE ="9" or KATYPE = "10") and KAVERLV = "-9" then KANPELG = 2KABPSELG = -9elseif KATYPE = "13" and TGRCB = '1" and KAVERLV = "-9" then KANPELG = 2KABPSELG = -9elseif (KATYPE = "3" or (KATPE = 13 and KACRT = 1)) and KACKHOUR = "0" then KANPELG = 0elseif (KATYPE = "4" or KATYPE = "9") and KAELCRD = "0" then KANPELG = 0Internal/derived variable: NPSAS eligibility 0 = Not eligible

1 = Eligible 2 = Not eligible (grad student or nonresponse) Applies to: All respondents. Recode note: If Y\_BASEYR = 1 and Y\_FTBQST = 0 then KANPELG = 1

#### KAASSOC

*Type of associate's degree* What type of associate's degree were you working on at [NPSAS]?

1 = Associate in Arts (AA), Associate in Science (AS), Associate in General Education (AGE), or a transfer program

2 = Associate in Applied Science (AAS), or other degree in an occupational/technical area

Applies to: Base year non-respondents or questionable FTBs working on an associate degree during the 2002-2003 school year.

Instrument code: ((Y\_BASEYR = 1 and Y\_FTBQST = 1) or Y\_BASEYR = 0) and KATYPE = 2 or KAAA = 1)

### KADGPR

Type of First professional degree What specific First professional degree were you working toward at [KBMRSCH] during the 2002-2003 school year? 19 = Theology (MDiv/MHL/BD/ordination) 20 = Law (JD/LLB) 21 = Medicine (MD) or osteopathic medicine (DO) 22 = Dentistry (DDS/DMD) 23 = Chiropractic (DC/DCM) 24 = Pharmacy (PharmD)

- 25 = Optometry (OD)
- 26 = Podiatry (DPM/DP/PodD)
- 27 = Veterinary medicine (DVM)
- 28 =Other degree not listed

Applies to: Base year non-respondents or questionable FTBs working on a First professional degree.

Instrument code: ((Y\_BASEYR = 1 and Y\_FTBQST = 1) or Y\_BASEYR = 0) and (KATYPE = 5 or KAPRF = 1)

#### KAPRSP

Other type of First professional degree What specific First professional degree were you working toward at [KBMRSCH] during the 2002-2003 school year? Applies to: Base year non-respondents or questionable FTBs working on another type of First professional degree. Instrument code: ((Y\_BASEYR = 1 and Y\_FTBQST =

1) or Y\_BASEYR = 0) and (KATYPE = 5 or KAPRF = 1) and KADGPR = 28

#### KANFST

*NPSAS was first school attended after high school* Was [NPSAS] the first college or trade school you enrolled in after completing your high school requirements?

0 = No

1 = Yes

*Applies to: Base year non-respondents or questionable FTBs.* 

Instrument code: (Y\_BASEYR = 1 and Y\_FTBQST = 1) or Y\_BASEYR = 0

#### KAFSTMY

Date attended first school

In what month and year did you first attended any college, university, or trade school after high school? *Applies to: Base year non-respondents or questionable FTBs whose First school was not NPSAS.* Instrument code: ((Y\_BASEYR = 1 and Y\_FTBQST = 1) or Y\_BASEYR = 0) and KANFST in (0, -9)

#### KADGBMY

Date first began NPSAS ever In what month and year did you first attend [NPSAS] after completing high school requirements?

*Applies to; Base year non-respondents or questionable FTBs.* 

Instrument code: (Y\_BASEYR = 1 and Y\_FTBQST = 1) or Y\_BASEYR = 0

#### KANPSTMY

Date started at NPSAS during the NPSAS year In what month and year did you first attend [NPSAS] during the 2002-2003 school year (that is, between July 1, 2002 and June 30, 2003)? Applies to: Base year non-respondents or questionable FTBs who first attended the NPSAS school prior to the NPSAS school prior to the NPSAS year Instrument code: ((Y\_BASEYR = 1 and Y\_FTBQST = 1) or Y\_BASEYR = 0) and ((0 < KADGBMY < 200207) or (0s in either month or year))

#### KACMPCLS

*Completed postsecondary course after high school* Did you complete any classes for credit at a university, college, or trade school between the time you completed high school and July 1, 2002?

0 = No

1 = Yes Applies to: All respondents. Recode note: if KABPSELG = 1 then KACMPCLS = 0

#### KABPSELG

BPS eligibility flag KABPSELG = 0if (KANFST) = 1 and (((KADGBYY) = 2002 AND  $(KADGBMM) \ge 7) OR$ ((KADGBYY) = 2003 AND (KADGBMM) <= 6 and (KADGBMM) > 0)) then KABPSELG = 1 elseif (KANFST) > 1 and ((((KADGBYY) = 2002 AND (KADGBMM)  $\geq 7$ ) OR ((KADGBYY) = 2003 AND (KADGBMM) <= 6 and (KADGBMM) > 0) AND  $(((KAFSTYY) = 2002 \text{ AND } (KAFSTMM) \ge 7) \text{ or }$ ((KAFSTYY) = 2003 AND $(KAFSTMM) \le 6$  and  $(KAFSTMM) \ge 0))$  then KABPSELG = 1elseif (KACMPCLS) = 0 then KABPSELG = 1 end if Internal/derived variable : BPS eligibility 0 = Not BPS eligibility 1 = BPS eligible Applies to: All respondents. Recode note: If Y BASEYR = 1 and Y FTBQST = 0then KABPSELG = 1.

#### KAUGYR

Undergraduate level last term at NPSAS [If TCURENR = 1] What is your year or level at [KBMRSCH]? [If TCURENR = 0] What was your year or level when you were last Enrolled at [KBMRSCH]? 1 = First year or freshman 2 = Second year or sophomore 3 = Third year or junior 4 = Fourth year or senior 5 = Fifth year or higher undergraduate

6 =Unclassified undergraduate

7 = Graduate student taking undergraduate classes Applies to: Base year non-respondents or

questionable FTBs who were enrolled in a degree program.

Instrument code: ((Y\_BASEYR = 1 and Y\_FTBQST = 1) or Y\_BASEYR = 0) and KATYPE in (1, 2, 3, 5, 6, 7, 8, 10, 12, 13, -9)

#### KARSNA, KARSNB, KARSNC, KARSND KARSNE, KARSNX, KARSNS, KARSSP

What was your main purpose for enrolling at [NPSAS]?

(If more than one, please check all that apply.)

0 = No

- 1 = Yes
  - KARSNA—Complete a degree or certificate program
  - KARSNB—Take courses to transfer to a 4-year school
  - KARSNC-Gain job/occupational skills
  - KARSND—Take recreational courses/selfimprovement
  - KARSNE—Personal interest or enrichment
  - KARSNX—None of the above
- KARSNS—Other

KARSSP—Other, please specify

*Applies to: Base year non-respondents or questionable FTBs.* 

Instrument code: (Y\_BASEYR = 1 and Y\_FTBQST = 1) or Y\_BASEYR = 0

#### KAREMEVR

*Ever take remedial courses after completing high school* 

After completing high school, did you take any remedial or developmental courses to improve your basic skills, such as in mathematics, reading, writing, or study skills?

0 = No

1 = Yes

*Applies to: Base year non-respondents or questionable FTBs.* 

Instruments code: (Y\_BASEYR = 1 and Y\_FTBQST = 1) or Y\_BASEYR = 0

#### KADIPL

*Type of high school completion* Which of the following best describes your high school completion?

- 1 = Received a high school diploma
- 2 = Passed a GED (General Educational

Development test

- 3 = Received a high school completion certificate
- 4 = Attended a foreign high school
- 5 = Did not complete high school
- 6 = Was home schooled

*Applies to: Base year non-respondents or questionable FTBs.* 

Instrument code: (Y\_BASEYR = 1 and Y\_FTBQST = 1) or Y\_BASEYR = 0

#### KAHSYR

Year completed high school [If KADIPL = 4 then]When did you complete high school? [elseif KADIPL = 1 then]When did you receive your high school diploma? [elseif KADIPL = 3 then When did you receive your high school certificate? [elseif KADIPL = 2 then]When did you receive your GED? [else] When did you complete high school? Year: *Applies to: Base vear non-respondents or questionable* FTBs. Instrument code: (Y BASEYR = 1 and Y FTBOST = 1) or Y BASEYR = 0Recode note: If KADIPL = 5 then KAHSYR = 0.

#### KAHSCMP

*Completing high school requirements while enrolled in* 2002-2003 Were you completing high school requirements for the entire time you were enrolled at [NPSAS] between July 1, 2002 and June 30, 2003?

- 0 = No
- 1 = Yes

*Applies to: All respondents* Recode note: if KABPSELG = 1 then KAHSCMP = 0.

### KADOBMY

Date of birth

So that the rest of this interview may be customized for you, please answer the following questions. In what month and year were you born?

*Applies to: Base year non-respondents or questionable FTBs.* 

Instrument code: (Y\_BASEYR = 1 and Y\_FTBQST = 1) or Y\_BASEYR = 0

#### KALT30

Categorical ranges of age What is your age? Are you... 1 = Under 24 2 = 24-29 3 = 30 or over Applies to: Base year non-respondents or questionable FTBs who did not provide a date of birth. Instrument code: ((Y\_BASEYR = 1 and Y\_FTBQST =

1) or  $Y_BASEYR = 0$  and KADOBYY = -9

#### TAGE

Age as of January 1, 2005 Internal variable Calculate age as of January 1, 2005 based on KADOB. If KADOBYY=blank and KALT30=1 THEN TAGE=21; If KADOBYY=blank and KALT30=2 THEN TAGE=26; If KADOBYY=blank and KALT30=3 THEN TAGE=31; Applies to: All respondents.

# **Section B: Enrollment History**

#### **KBSTLENR**

Still enrolled at last known school [If (Y\_BASEYR = 1 and Y\_FTBQST = 1) or Y\_BASEYR = 0 (R gets section A) then] Earlier, you said you were enrolled at [last known school] for the 2002-2003 school year. Are you still enrolled there? {if interview occurs May-June, display note:}

If you are not enrolled now due to summer break, but plan to enroll next fall, please check "yes." [Do not show the 3rd response option.] [ELSE]

When we talked to you last, you said you were enrolled at [last known school] for the 2003-2004 school year. Are you still enrolled there? {if interview occurs may-June, display note:} If you are not enrolled now due to summer break, but plan to enroll next fall, please check "yes." [Show the 3rd response option.]

0 = No

1 = Yes

2 = I was never enrolled at [last known school] *Applies to: All respondents.* 

#### **KBANY**

Enrolled at any school since 2003 Have you enrolled at any school since July 2003? 0 = No 1 = Yes Applies to: Respondents who never enrolled at [Y\_LKSCH]. Instrument code: KBSTLENR = 2, -9

#### **KBEARN**

*Earned degree or certificate from last known school* Have you completed your program of study and received a degree or certificate from [last known school]?

0 = No 1 = Yes Applies to: Respondents no longer enrolled at [Y\_LKSCH]. Instrument code: KBSTLENR = 0

#### **KBCMPL**

*Completed at least 2 courses at last known school* Before leaving [last known school], had you completed at least two courses with a passing grade?

#### 0 = No

1 = Yes Applies to: Respondents no longer enrolled at [Y\_LKSCH] and who did not complete a degree or certificate yet. Instrument code: KBSTLENR = 0 and KBEARN <> 1

#### **KBDEG**

*Type of degree earned at last known school* What degree or certificate did you earn from [Y\_LKSCH]?

- 1 = Bachelor's degree–4 year program
- 2 = Associate's degree
- 3 = Undergraduate certificate or diploma (occupational or technical program)
- 5 = Professional degree
- 12 = Bachelor's degree-5 year program
- 13 = Combined degrees (such as a combined BA/MA award)

Applies to: Respondents who earned a degree or certificate at last known school. Instrument code: KBEARN = 1

#### TDEG

Degree fill: section b If KBDEG = 1 or KBDEG = 12 or KBDEG = 2 or KBDEG = 5 then TDEG = "was your degree" If KBDEG = 3 then TDEG = "was your certificate or diploma" If KBDEG = 13 then TDEG = "were your degrees" ELSE TDEG = "was your degree/certificate" Applies to: Respondents who earned a degree or certificate at last known school.

Instrument code: KBEARN = 1

#### KBBA4, KBBA5, KBAA, KBCRT, KBOTHER, KBPRF, KBDGSP

What combination of degrees were you awarded by [last known school]?

- 0 = No
- 1 = Yes
  - **KBBA4**—Bachelor's degree–4 year program **KBBA5**—Bachelor's degree–5 year program

**KBAA**—Associates degree

**KBCRT**—Undergraduate certificate or diploma (occupational or technical program)

**KBDGSP**—Other, please specify

KBPRF—First professional degree (only includes the following programs: chiropractic dentistry, law, medicine, optometry, osteopathic medicine, pharmacy, podiatry, theology, or veterinary medicine)

#### KBOTHER—Other

*Applies to: Respondents who earned a combination degree at last known school.* Instrument code: KBEARN = 1 and KBDEG = 13

#### KBDGMY

Date degree was awarded by last known school In what month and year [TDEG] awarded? Applies to: Respondents who earned a degree or certificate at last known school. Instrument code: KBEARN = 1

#### KBSCH01

School name 1

[If (Y\_BASEYR = 1 and Y\_FTBQST = 1) or Y BASEYR = 0 then]

DatesSPan = "July 1, 2002 and June 30, 2005" [else]

DateSPan = "July 1, 2003 and June 30, 2005" What other school did you attend between [date] and [date]? Please provide the state and city in which it was located. (If the school was located in another country, select "foreign country"

From the list. You can also search for a school by state without listing a city.)

From the list below, click on the name of the school you attended since the 2002-2003 school year. If the school is not listed:

Make sure the school is not located in a different city. You may change the city and/or state and click "Continue" to get a new list of schools. If you still cannot find your school, click "Unable to Find School".

Applies to: All respondents.

#### **KBIPED01**

IPEDS school code 1 Note: Institutions that could not be coded are included. 999996 = Foreign institution 999997 = Institution name unknown 999998 = Institution city unknown 999999 = State unknown Applies to: All respondents

33 = New York

37 = Oklahoma

38 = Oregon

36 = Ohio

34 = North Carolina

35 = North Dakota

39 = Pennsylvania

40 =Rhode Island

42 =South Dakota

43 = Tennessee

46 = Vermont 47 = Virginia

48 = Washington

50 = Wisconsin

51 = Wyoming

53 = Canada

55 = Guam

52 = Puerto Rico

56 = Micronesia

59 = Palau Island

62 = Mexico

60 = Virgin Islands

63 = Other foreign

country

54 = American Samoa

57 = Marshall Island

58 = Northern Marianas

61 = American Military

49 = West Virginia

44 = Texas

45 = Utah

41 =South Carolina

#### KBCT01

School 1 city Applies to: All respondents.

#### KBST01

School I state 1 = Alabama2 = Alaska

- 3 = Arizona
- 4 = Arkansas
- 5 = California
- 6 = Colorado
- 7 = Connecticut
- 8 = Delaware
- 9 = District of
- Columbia
- 10 = Florida
- 11 = Georgia
- 12 = Hawaii
- 13 = Idaho
- 14 = Illinois
- 15 = Indiana
- 16 = Iowa
- 17 = Kansas
- 18 = Kentucky
- 19 = Louisiana
- 20 = Maine
- 21 = Maryland
- 22 = Massachusetts
- 23 = Michigan
- 24 = Minnesota
- 25 = Mississippi
- 26 = Missouri
- 27 = Montana
- 28 = Nebraska
- 29 = Nevada
- 30 =New Hampshire
- 31 = New Jersey
- 32 = New Mexico

Applies to: All respondents

#### **KBLEVL01**

School 1 level 1 = 4-year 2 = 2-year 3 = Less-than-2-year 4 = Some other type of school Applies to: All respondents.

#### **KBCTRL01**

School 1 control

1 = Public

2 = Private not-for-profit

3 = Private for-profit

4 = Some other type of school *Applies to: All respondents.* 

#### **KBCNT01**

Taken break from school 1 of more than 4 months [If (y\_baseyr = 1 and y\_ftbqst = 1) or y\_baseyr = 0 then]

if KBSTLENR = 1 then

Since July 2002, have you taken summers and school breaks?

elseif KBSTLENR = 0 then

Since July 2002, had you taken off more than 4 months from [KBSCH01] other than for summers and school breaks?

else

Since July 2002, did you take off more than 4 months from [KBSCH01] other than for summers and school breaks?

end if

[ELSE]

if KBSTLENR = 1 then

Since July 2003, have you taken off more than 4 months from [KBSCH01] other than for summers and school breaks?

elseif KBSTLENR = 0

Since July 2003, had you taken off more than 4 months from [KBSCH01] other than for summers and school breaks?

else

Since July 2003, did you take off more than 4 months from [KBSCH01] other than for summers and school breaks?

end if

end if

0 = No

1 = Yes

Applies to: All respondents.

#### KBD01B01-KBD01E01

Beginning month and year of enrollment school1 spell 1

#### [If KBCNT01 = 0 then]

Next, we want to collect your enrollment history at [KBSCH01] by collecting the dates of your enrollment periods, or spells, there. Please provide the beginning and ending date (month and year) for your enrollment at [KBSCH01] [ if Y\_BASEYR=0 then July 2002 / else July 2003 ]and June 2005. (For example, if your first enrollment period started school in August 2003 and ended in December 2004, select August 2003 from the first drop down and December 2004 from the second for that spell.).

[If KBCNT01 = 1 then]

Select "Add spell" for each additional spell of enrollment after the first. [If date of interview is before June 2005 then]. Include all months you were enrolled and all months you plan to be enrolled. If were enrolled for any portion of a month, please include that month. [If KBCNT01 ne 0 and (Y BASEYR = 1 and Y FTBOST ne 1) then]. Next, we want to collect your enrollment history at [KBSCH01] by collecting the dates of your enrollment periods, or spells, there. Please provide the beginning and ending date (month and year for your enrollment at [KBSCH01] between July 2003 and June 2005. (For example, if your first enrollment period started school in August 2003 and ended in December 2004, select August 2003 from the first drop down and December 2004 from the second for the spell.). [If KBCNT01 = 1 then] Select "Add spell" for each additional spell of enrollment after the first. [If date of the interview is before June 2005 then] Include all months you were enrolled and all months you plan to be enrolled. If you were enrolled for any portion of a month, please include that month. Applies to: All respondents.

#### KBEMX01

Monthly enrollment indicator-school 1 Applies to: All respondents

#### **KB01ST01**

Intensity of enrollment: school 1 spell 1 [If KBCNT= (1 or missing) and currently enrolled at school 1] During each period of enrollment at [school 1], have you been mainly a full-time student, a parttime student, or an equal of mix of both? [If KBCNT= (1 or missing) and not currently enrolled at school 1] During each period of enrollment at [school 1], were you mainly a full-time student, a part-time student, or an equal of mix of both? [KBCNT01 = 0 and not currently enrolled at school 1] while enrolled at [school 1], were you mainly a full-time student, a part-time student, or an equal mix of both? [KBCNT01 = 0 and currently enrolled at school 1] while enrolled at [school 1], have you been mainly a full-time student, a parttime student, or an equal mix of both?

1 = Mainly full-time

2 = Mainly part-time

3 = Equal mix of full-time and part-time *Applies to: All respondents.* 

#### **KBENR01**

Enrolled at additional school-1 If (BASEYR = 1 and Y\_FTBQST = 1) or Y\_BASEYR = 0 (R gets section A) Have you enrolled at any other schools since July 1, 2002? Else: Have you enrolled at any other schools since July 1, 2003? 0 = No 1 = Yes

*Applies to: All respondents.* 

#### KBSCH02

School 2 name Applies to: Respondents with additional schools.

#### TCURENR

*Current enrollment flag* Derived/internal variable: Number of schools Current enrollment is defined as any respondent who indicates that they are currently enrolled at the time of the interview.

0 = Not currently enrolled 1 = Currently enrolled

*Applies to: All respondents.* 

#### KBNUMSCH

Total schools attended

Derived/internal variable KBNUMSCH is calculated based on enrollment history during the 2002-2005 school year and respondents reporting of attendance at other institutions. If no other schools attended, KBNUMSCH=1; If 1 other school attended, KBNUMSCH=2; If 2 other school attended, KBNUMSCH=3; If 3 other school attended, KBNUMSCH=4; If 4 other school attended, KBNUMSCH=5; If 5 other school attended, KBNUMSCH=6; 1 = NPSAS only2 = NPSAS plus one other school 3 = NPSAS plus two other schools 4 = NPSAS plus three other school 5 = NPSAS plus four other schools 6 = NPSAS plus five other school

Applies to: All respondents.

#### **KBMRS**

*Most recent school list* Which of the following schools do you consider to be your primary school? (If you have more than one primary school, which of

- the schools have you attended most recently?)
  - $1 = [Y_LKSCH]$
  - 2 = [School 2]
  - 3 = [School 3]

*Applies to: respondents who reported attending more than one school.* Instrument code: KBENR01 = 1

#### **KBMRSCH**

Most recent school fill

Which of the following schools do you consider to be your primary school?

(If you have more than one primary school, which of the schools have you attended most recently?) *Applies to: All respondents.* 

# **Section C: Characteristics**

#### KCDG

Degree type at most recent school [TCURENR=1] What undergraduate degree or certificate are you currently working on at [KBMRSCH]? [TCURENR=0] What undergraduate degree or certificate were you working on when you were last enrolled at [KBMRSCH] 1 = Bachelor's degree-4 year program 2 =Associate's degree 3 = Undergraduate certificate or diploma (occupational or technical program) 4 = Undergraduate, not enrolled in a degree program 5 = First professional degree 6 = Master's degree 7 = Doctoral degree

- 8 =Post-baccalaureate certificate
- 9 = Graduate, not enrolled in a degree program
- 12 = Bachelor's degree-5 year program
- 13 = Combined degree

Applies to: Respondents who have enrolled since the base year and (have not yet completed their degree at [Y\_LKSCH] or have been enrolled there since the last interview or respondents who have never been enrolled since the last, interview.)

Instrument code: KBSTLENR not in (2, -9) and KBANY not in (0, -9) and (KBEARN> 1 and KBSTLENR > 0 or (KBMRS = -9 and KBENR01 not in (0, -9))) Recode note : If KCDG in (4, 9) then KCDBLMAJ = 0

If KCDG = 5 then KCDBLMAJ = 1

#### KCBA4, KCBA5, KCAA, KCCRT, KCPRF, KCMA, KCPHD, KCPBC, KCPMC, KCDGSP, KCOTHER

[if TCURENR = 1]

What combination of degrees are you working on at [KBMRSCH]

Please select the two degrees you are pursuing at [KBMRSCH] from the list below.

[if TCURENR ne 1]

What combination of degrees were you working on at [KBMESCH]?

Please select the two degrees you were pursuing at [KBMESCH] from the list below.

0 = No

1 = Yes

**KCBA4**—Bachelor's degree–4 year program KCBA5—Bachelor's degree–5 year program KCAA—Associate's degree-4 year program KCCRT—Undergraduate certificate or diploma (occupational or technical program) KCPRF—First professional degree (only includes the following programs: chiropractic, dentistry, law, medicine, optometry, osteopathic medicine, pharmacy, podiatry, theology, or veterinary medicine) KCMA—Master's degree KCPHD—Doctoral degree KCPBC—Post-baccalaureate certificate **KCPMC**—Post-master's certificate KCDGSP-Other, please specify KCOTHER—Other Applies to: Respondents who have been enrolled since

*the base yea and who have earned a combined degree at most recent school.* Instrument code: KBSTLENR not in (2, -9) and

#### KBANY not in (0, -9) and KCDG - 13

#### KCDBLMAJ

Major declared/undeclared [TCURENR=1] Have you declared a major yet at [KBMRSCH]? [TCURENR =0] Had you already declared a major

when you were last enrolled at [KBMRSCH]?

0 = Not in a degree program

1 = Yes, I have/had declared a major

2 = No, I have/had not declared a major yet

3 =Yes, I have/had declared a double major

Applies to: Respondents who have been enrolled since the base year.

Instrument code: KBSTLENR not in (2,-9) and KBANY

not in (0,-9)

#### **KCMAJ1A**

Major: primary string [TCURENR=1] What is your [if KCDBLMAJ=3 primary] major field of study at [KBMRSCH]? [TCURENR=0] What was your [if KCDBLMA=3 primary] major or field of study at [KBMRSCH] when you were last enrolled there? Applies to: Respondents who have been enrolled since the base year. Instrument code: KBSTLENR not in (2,-9) and KBANY not in (0,-9) Recode note: If KCDBLMAJ = 2 then KCMAJ1A = "UNCDECLARED". If KCDG in (4, 9) then KCMAJ1A = "NOT IN DEGREE PROGRAM".

#### KCMAJ1C2

Primary major-general category

- 1 = Agriculture/natural resources/related
- 2 = Architecture and related services
- 3 = Area/ethnic/cultural/gender studies
- 4 = Arts-visual and performing
- 5 = Biological and biochemical sciences
- 6 = Business/management/marketing/related
- 7 = Communication/journalism/comm. tech
- 8 = Computer/info sciences/support tech
- 9 =Construction trades
- 10 = Education
- 11 = Engineering technologies/technicians
- 12 = English language and literature/letters
- 13 = Family/consumer sciences, human sciences
- 14 = Foreign languages/literature/linguistics
- 15 = Health professions and studies
- 16 = Legal professions and studies
- 17 = Library science
- 18 = Mathematics and statistics
- 19 = Mechanical/repair technologies/techs
- 20 = Multi/interdisciplinary studies
- 21 = Parks/recreation/leisure/fitness studies
- 22 = Precision production
- 23 = Personal and culinary services
- 24 = Philosophy, religion & theology
- 25 = Physical sciences
- 26 = Psychology
- 27 = Public administration/social services
- 28 = Science technologies/technicians
- 29 = Security & protective services
- 30 = Social sciences and history (except psychology)
- 31 = Transportation & materials moving
- 32 = Other
- 98 = Not in a degree program

99 = Undeclared*Applies to: Respondents who have been enrolled since* the base year. Instrument code: KBSTLENR not in (2,-9) and KBANY not in (0, -9)If KCDG in (4, 9) then KCMAJ1C2 = 98.

KCMAJ1C4 Primary major-specific code 98 = Not in a degree program99 = Undeclared 101 =Agricultural and related sciences 102 = Natural resources and conservation 201 = Architecture and related sciences 301 = Area/ethnic/cultural/gender studies 401 = Art history, criticism and conservation 402 = Design & applied arts403 = Drama/theatre arts and stagecraft404 = Fine and studio art 405 = Music406 = Music history, literature, and theory 407 = Visual and performing arts, other 408 =Commercial and advertising art 409 = Dance501 = biochem/biophysics/molecular biology 502 = Botany/plant biology 503 = Genetics504 = Microbiological sciences & immunology 505 = Physiology, pathology & related sciences 506 = Zoology/animal biology 507 = Biological and biomedical sciences, other 601 = Accounting and related services 602 = Business admin/management/operations 603 = Business operations support/assistance 604 = Finance/financial management services 605 = Human resources management and services 606 = Marketing607 = Business/mgt/marketing/related. Other 608 = Management information systems/services 701 = Communication/journalism/related pgms 702 =Communication technologies 801 = Computer/info tech administration/mgmt 802 =Computer programming 803 =Computer science 804 = Computer software and media applications 805 = Computer systems analysis 806 = Computer systems networking/telecom 807 = Data entry/microcomputer applications808 = Data processing809 = Information science/studies 810 = Computer/info sci/support svcs, other 901 = Construction trades1001 = Curriculum and instruction 1002 = Educational/administration/supervision

1003 = Educational/instructional media design 1004 = Special education and teaching	2102 = Health and physical education /fitness 2201 = Precision production
1004 = Special education and teaching 1005 = Student counseling/personnel services	2301 = Culinary arts and related services
	2301 - Cumary and related services 2302 = Personal services, other
1006 = Education, other	2401 = Philosophy
1007 = Early childhood education and teaching	1 2
1008 = Elementary education and teaching	2402 = Religion/religious studies
1009 = Secondary education and teaching	2403 = Theology
1010 = Adult and continuing education/teaching	2501 = Astronomy & astrophysics
1011 = Teacher ed: specific levels. Other	2502 = Atmospheric sciences and meteorology
1012 = Teacher ed: specific subject areas	2503 = Chemistry
1013 = Bilingual & multicultural education	2504 = Geological & earth sciences/geosciences
1014 = Ed assessment	2505 = Physics
1015 = Higher education	2506 = Physical sciences, other
1101 = Biomedical/medical engineering	2601 = Behavioral psychology
1102 = Chemical engineering	2602 = Clinical psychology
1103 = Civil engineering	2603 = Education/school psychology
1104 = Computer engineering	2604 = Psychology, other
1105 = Electrical/electronics/comms engineering	2701 = Public administration
1106 = Engineering technologies/technicians	2702 = Social work
1107 = Environmental/environmental health eng	2703 = Public administration & social svcs oth
1108 = Mechanical engineering	2801 = Science technologies/technicians
1109 = Engineering, other	2901 = Corrections
1201 = English language and literature/letters	2902 = Criminal justice
1301 = Family/consumer sciences, human sciences	2903 = Fire protection
1401 = Foreign languages/literature/linguistics	3001 = Anthropology (except psychology)
1501 = Alternative/complementary medicine/sys	3002 = Archeology
1502 = Chiropractic	3003 = Criminology
1503 = Clinical/medical lab sciences/allied	3004 = Demography & population
1504 = Dental support services/allied	3005 = Economics
1505 = Dentistry	3006 = Geography & cartography
1506 = Health & medical administrative	3007 = History
services	3008 = International relations & affairs
1507 = Health/medical services/allied health	3009 = Political science & government
1508 = Health/medical technicians/technologists	3010 = Sociology
1509 = Medicine, including psychiatry	3011 = Urban studies/affairs
1510 = Mental/social health services and allied	3012 = Social sciences, other
1511 = Nursing	3101 = Transportation & materials moving
1512 = Optometry	3201 = Other
1513 = Osteopathic medicine/osteopathy	Applies to: Respondents who have enrolled since the
1514 = Pharmacy/pharmaceutical	base year.
sciences/admin	Instrument code: KBSTLENR not in (2, -9) and
1515 = Podiatric medicine/podiatry	KBANY not in (0, -9)
1516 = Public health	Recode note: If KCDBLMAJ = 2 then KCMAJ1C4 =
1517 = Rehabilitation & therapeutic professions	99.
1518 = Veterinary medicine	If KCDG in $(4, 9)$ then KCMAJ1C4 = 98.
1519 = Health/related clinical services, other	If Kebb in $(4, 3)$ then Keinhöret $30$ .
1601 = Law	
1602 = Legal support services	
1602 = Legal support services 1603 = Legal professions and studies, other	
1701 = Library science 1801 = Mathematics	
1802 = Statistics	
1901 = Mechanical/repair technologies/techs	
2001 = Multi/interdisciplinary studies	
2101 = Parks, recreation and leisure studies	

#### KCMAJCHG

Frequency of formal changes in major [TCURENR=1] Since declaring your major the first time, how many times have you formally change your major since enrolling at [KBMRSCH]?

#### [TCURENR=0]

Since declaring your major the first time, how many times did you formally change your major while you were enrolled at [KBMRSCH]?

0 = Never

1 = One time

2 = More than one time

Applies to Respondents who have been enrolled since the base year and declared at least one major. Instrument code: KBSTLENR not in (2, -9) and KBANY not in (0, -9) and KCDBLMAJ in (1, 3, -9)

#### **KCUGYR**

Undergraduate level last term [If TCURENR = 1] What is your year or level at [KBMRSCH]? [If TCURENR = 0] What was your year or level during your most recent term at [KBMRSCH]?

- 1 = First year or freshman
- 2 = Second year or sophomore
- 3 = Third year or junior
- 4 = Fourth year or senior
- 5 = Fifth year or higher undergraduate
- 6 = Unclassified undergraduate
- 7 =Graduate student

Applies to Respondents who have been enrolled since the base year and were working on a degree. Instrument code: KBSTLENR not in (2, -9) and KBANY not in (0, -9) and KCDG not in (4, 9, -9)

#### KCGPA1

GPA measured on 4.00 scale [TCURENR=1] Is your grade point average (GPA) at [KBMRSCH] measured on a 4.00 scale? [TCURENR=0] Was your grade point average (GPA) at [KBMRSCH] measured on a 4.00 scale? 1 = Yes 2 = No, it is measured on another grading scale 3 = No, the school does not award grades 4 = Yes, but no GPA yet

Applies to: Respondents who have been enrolled since the base year.

Instrument code: KBSTLENR not in (2, -9) and KBANY not in (0, -9)

#### KCGPA

Cumulative GPA [If TCURENR = 1] What is your cumulative GPA at [KBMRSCH]? [If TCURENR = 0] What was your cumulative GPA at [KBMRSCH] through the end of your most recent term there? Range: 0.00 to 4.00 Applies to: Respondents who have been enrolled since the base year and were graded on a 4.0 point GPA scale. Instrument code: KBSTLENR not in (2, -9) and KBANY not in (0, -9) and KCGPA = 1

#### KCGPAEST

*Estimate of GPA* Which if the following would you say best describes your grade point average at [KBMRSCH] through the end of your most recent term there? 1 = Mostly A's (3.75 and above)2 = A's and B's (3.25-3.74) 3 = Mostly B's (2.75-3.24)4 = B's and C's (2.25-2.74) 5 = Mostly C's (1.75-2.24)6 = C's and D's (1.25-1.74) 7 = Mostly D's or below (below 1.24)Applies to: Respondents who have been enrolled since the base year and were graded on a 4.0 scale but did not enter an exact GPA or who were graded on another scale other than 4.0. Instrument code: KBSTLENR not in (2, -9) and KBANY not in (0, -9) and (KCGPA1 in (1, 2, 4, -9) and KCGPA in (-9, -3)

#### KCDROP, KCINCMP, KCRPT

While enrolled at [KBMRSCH], did you ever...

- 0 = No
- 1 = Yes

**KCDROP**—Withdraw from a course when failing

KCINCMP—Receive grade of incomplete KCRPT—Repeat a course of a higher grade

Applies to: Respondents who have been enrolled since the base year.

Instrument codes: KBSTLENR not in (2, -9) and KBANY not in (0, -9)

#### KCADVSR, KCACDMTG, KCSOCIAL, KCSTDYGP, KCCLUBS, KCARTS, KCVARSPT,

#### [TCURENR=1]

Please indicate whether you participated in the following activities never, sometimes, or often. During the time that you have been enrolled at [most recent school], did you ever...

#### [TCURENR=0]

Please indicate whether you participated in the following activities never, sometimes, or often. While you were enrolled at [most recent school], did you ever...

- 0 = Never
- 1 =Sometimes

2 = Often

- **KCADVSR**—Talk with faculty about academic matters, outside of class time (including e-mail)
- KCACDMTG—Meet with advisor concerning academic plans
- KCSOCIAL—Have informal or social contacts with faculty members outside of classrooms and offices
- **KCSTDYGP**—Attend study groups outside of the classroom
- KCCLUBS—Participate in school clubs
- **KCARTS**—Attend music, choir, drama, or other fine arts activities
- KCVARSPT—Participate in varsity, intramural, or club sports

Applies to: Respondents who have been enrolled since the base year.

Instrument code: KBSTLENR not in (2, -9) and KBANY not in (0, -9)

#### **KCSCHRES**

Residence while enrolled [TCURENR=1] Do you live on campus, with your parent(s) or guardian(s), or some place else? [TCURENR=0] When you were last enrolled at [most recent school], did you live on campus, with your parent(s) or

guardian(s), or some place else?

1 = On-campus or in other, school-provided housing

2 = With parent(s).guardian(s)

3 = Some place else (off campus)

Applies to: Respondents who have been enrolled since the base year.

Instrument code: KBSTLENR not in (2, -9) and KBANY not in (0, -9)

#### **KCPRPAF**

Parents deceased [TCURENR=1] Do you live on campus, with your parent(s) or guardian(s), or some place else? [TCURENR=0] When you were last enrolled at [most recent school], did you live on campus, with your parent(s) or guardian(s), or some place else? Please check here if both of your parents/guardians are deceased 0 = No1 = Yes*Applies to: Respondents who have been enrolled since* the base year. Instrument code: KBSTLENR not in (2, -9) and KBANY not in (0, -9)

#### **KCDISTNC**

Distance in miles from NPSAS school to home [TCURENR=1] How far (in miles) is [most recent school] from your permanent home? [TCURENR=0=] How far (in miles) was [most recent school] from your permanent home? Applies to: Respondents who have been enrolled since the base year. Instrument code: KBSTLENR not in (2, -9) and KBANY not in (0, -9)

#### **KCNUMJOB**

Number of jobs while enrolled [TCURENR=1] The next few questions focus on any jobs you have for

pay while enrolled at [most recent school]. How many jobs were you working during your most recent term there?

#### [TCURENR=0]

The next few questions focus on any jobs you had for pay during your last term of enrollment at [at most recent school].

How many jobs did you have at that time?

- 0 = I did work for pay
- 1 = I worked one job at a time
- 2 = I usually worked more than one job at the same time

*Applies to: Respondents who have been enrolled since the base year.* 

Instrument code: KBSTLENR not in (2, -9) and KBANY not in (0, -9)

#### **KCONOFF**

Job on or off campus [if KCNUMJOB=1 AND TCURENR=1] Is your job located primarily on or off campus? [if KCNUMJOB gt 1 and TCURENR=1] Since you have more than one job at a time, please refer to the one at which you work the most hours. Is your job located primarily on or off campus? [if KCNUMJOB=1 and TCURENR=0] Was your job located primarily on or off campus? [if KCNUMJOB gt 1 and TCURENR=0] Since you had more than one job at a time, please refer to the one at which you worked the most hours. Was your job located primarily on or off campus?

- 1 = On campus
- 2 = Off campus

3 = both on and off campus *Applies to: Respondents who have been enrolled since the base year and were employed.* Instrument code: KBSTLENR not in (2, -9) and KBANY not in (0, -9) and KCNUMJOB > 0

#### KCWRKST

*Type of school job* Which of the following best describes your job?

- 1 = Work study
- 2 = Paid assistantship
- 3 = Cooperative employment (co-op placement) 4 = None of the above

Applies to: Respondents who have been enrolled since the base year and were employed. Instrument code: KBSTLENR not in (2, -9) and KBANY not in (0, -9) and KCNUMJOB > 0

#### КСЕМРТҮР

#### KBANY not in (0, -9) and KCNUMJOB > 0

#### KCRELMAJ

Job related to major [TCURENR=1] Would you say your job is related to your major or field of study at [most recent school]? [TCURENR=0] Would you say your job was related to your major or field of study at [most recent school]? 0 = No 1 = YesApplies to: Respondents who have been enrolled since the base year and are employed and declared at least one major. Instrument code: KBSTLENR not in (2, -9) and KBANY not in (0, -9) and KCNUMJOB > 0 and

KBANY not in (0, -9) and KCNUMJOB > ( KCDBLMAJ in (1, 3, -9)

#### KCRELCRS

Job related to coursework [TCURENR=1] Would you say your job is related to your coursework at [most recent school]? [TCURENR=0] Would you say your job was related to your coursework at [most recent school]? 0 = No

1 = Yes

Applies to: Respondents who have been enrolled since the base year and are employed and were not working towards a degree or did not declare a major. Instrument code: KBSTLENR not in (2, -9) and KBANY not in (0, -9) and KCNUMJOB > 0 and KCDBLMAJ in (0, 2)

#### **KCERNAMT**

Amount earned during school year [KCNUMJOB=1 and TCURENR=1] How much have you earned from your job during the 2004-2005 school year? Please exclude summer employment unless you were enrolled and working during the summer. [KCNUMJOB gt 1 and TCURENR=1] How much have you earned from all your jobs during the 2004-2005 school year? Please exclude summer employment unless you were enrolled and working during the summer. [KCNUMJOB=1 and TCURENR=0] How much did you earn from all your jobs you held during the last school year in which you were enrolled at [most recent school]? Please exclude summer employment unless you were enrolled and working during the summer. [KCNUMJOB gt 1 and TCURENR=0] How much did you earn from all the jobs held during the last school year in which you were enrolled at

[most recent school]? Please exclude summer employment unless you were

enrolled and working during the summer. Applies to: Respondents who have been enrolled since

*the base year.* Instrument code: KBSTLENR not in (2, -9) and KBANY not in (0, -9)

Recode note: If KCNUMJOB = 0 then KCERNAMT = 0.

#### KCEARNT

*Time frame for school year earnings* [KCNUMJOB=1 and TCURENR=1] How much have you earned from your job during the 2004-2005 school year? Please exclude summer employment unless you were enrolled and working during the summer.

[KCNUMJOB gt 1 and TCURENR=1] How much have you earned from all your jobs during the 2004-2005 school year? Please exclude summer employment unless you were enrolled and working during the summer.

[KCNUMJOB=1 and TCURENR=0]

How much did you earn from all your jobs you held during the last school year in which you were enrolled at [most recent school]?

Please exclude summer employment unless you were enrolled and working during the summer.

[KCNUMJOB gt 1 and TCURENR=0]

How much did you earn from all the jobs held during the last school year in which you were enrolled at [most recent school]? Please exclude summer employment unless you were enrolled and working during the summer.

- 1 = For the entire school year
- 2 = Per term/semester
- 3 = Per month
- 4 = Per week
- 5 = Per hour

Applies to: Respondents who have been enrolled since the base year and were employed. Instrument code: KBSTLENR not in (2, -9) and KBANY not in (0, -9) and KCNUMJOB > 0

#### **KCERNS**

*Number of months or terms worked* [TCURENR = 1]

How many [terms/months] will you have worked while you were enrolled at [most recent school] during the 2004-2005 school year?

Please exclude summer employment unless you were enrolled and working during the summer. [else]

About how many [terms/months] did you work during the last school year in which you were enrolled at [most recent school]?

Please exclude summer employment unless you were enrolled and working during the summer.

Applies to: Respondents who have been enrolled since the base year and were employed and reported their earnings in semesters/terms or months. Instrument code: KBSTLENR not in (2, -9) and KBANY not in (0, -9) and KCNUMJOB > 0 and KCEARNT in (2, 3)

#### **KCHOURS**

Hours worked weekly when last enrolled [If KCNUMJOB=1 and TCURENR=1] While enrolled at [most recent school], how many hours do you work per week (on average)? Please exclude summer hours if you were not enrolled during the summer. [if KCNUMJOB gt 1 and TCURENR=1] While enrolled at [most recent school], how many hours do you work per week (on average)? Please exclude summer hours if you were not enrolled during the summer. [if KCNUMJOB=1 and TCURENR=0] During your last term of enrollment at [most recent school], how many hours did you work per week (on average)? Please exclude summer hours if you were not enrolled during the summer. [if KCNUMJOB gt 1 and TCURENR=0]

During your last term of enrollment at [most recent school], how many hours did you work per week (on average) at all your jobs?

Please exclude summer hours if you were not enrolled during the summer.

Hours

Applies to: Respondents who have been enrolled since the base year.

Instrument code: KBSTLENR not in (2, -9) and KBANY not in (0, -9)

Recode note: if KCNUMJOB = 0 then KCHOURS = 0

#### KCWKSWK

*Proportion of weeks worked while enrolled* [TCURENR=1]

Would you say you work during all the weeks you are enrolled, most of them, half of them, or less than half? [TCURENR=0]

Would you say you work during all the weeks you were enrolled, most of them, half of them, or less than half?

- 1 = All
- 2 = Most
- 3 = Half
- 4 = Less than half

Applies to: Respondents who have been enrolled since the base year, were employed and reported a positive amount of earnings in terms of weeks or hours. Instrument code: KBSTLENR not in (2, -9) and KBANY not in (0, -9) and KCNUMJOB > 0 and KCEARNT in (4, 5) and KCERNAMT > 0

#### KCTOTERN

Total earnings: section c if KCEARNT=1 then KCTOTERN=KCERNAMT; if KCEARNT=2 AND 1<=KCERNS<4 then KCTOTERN=KCERNAMT\*KCERNS; if KCEARNT=3 AND 1<=KCERNS<12 then KCTOTERN=KCERNAMT\*KCERNS; if KCEARNT=4 AND 1<=KCERNS<52 then KCTOTERN=KCERNAMT\*KCERNS; if KCEARNT=5 AND 1<=KCERNS<3000 then KCTOTERN=KCERNAMT\*KCERNS; *Applies to: All respondents.* Recode note: If KCNUMJOB = 0 then KCTOTERN = 0.

#### KCENRWRK

Primary role while working-student or employee [TCURENR=1] While enrolled at [most recent school] and working, would you say you are primarily...

#### [TCURENR=0]

While enrolled at [most recent school] and working, would you say you were primarily...

1 = A student working to meet expenses or

2 = An employee who decided to enroll in school *Applies to: Respondents who have been enrolled since the base year and have a job.* 

Instrument code: KBSTLENR not in (2, -9) and KBANY not in (0, -9) and KCNUMJOB > 0

#### **KCAFFORD**

Afford school without working

Could you had afforded to attend school if you had not worked?

- 1 = No
- 2 = Yes

Applies to: Respondents who have been enrolled since the base year and do not consider themselves primarily employees who decided to enroll in school or who do not have a job.

Instrument code: KBSTLENR not in (2, -9) or KCNUMJOB = 0)

Recode note: If KCNUMJOB = 0 then KCAFFORD = 1.

#### KCPRPAA-KCPRPAE, KCPAF2

[TCURENR=1] Which of the following do your parents/guardians help you pay? (Please check all that apply.) [TCURENR=0] Which of the following did your parents/guardians help you pay when you were last enrolled at [most recent school]? (Please check all that apply.) 0 = No1 = Yes

**KCPRPAA** Tuition and fees

KCPRPAB—Other educational expenses such as books and supplies

**KCPRPAC**—Housing costs, including utilities

KCPRPAD—Other living expenses such as food (meal plan) and transportation

KCPRPAE—None of the above-no financial assistance from parents

**KCPAF2**—None of the above–both parents/guardians were deceased

Applies to: Respondents under the age of 30 with parents who have been enrolled since the base year. Instrument code: TAGE < 30 and KCPRPAF = 0 and KBSTLENR not in (2, -9) and KBANY not in (0, -9)

#### **KCPLAN**

Plan for enrollment in 05-06 What are your plans for enrolling at [most recent school] for the 2005-2006 school year (July 1, 2005 through June 30, 2006)?

- 1 = I plan to be enrolled at [most recent school] during the 2005-06 school year
- 2 = I do not plan to be enrolled at [most recent school] during the 2005-06 school year
- 3 = I have already completed my degree/certificate at [most recent school]

*Applies to: Respondents who have been enrolled since* the base year And did not choose [Y LKSCH] as their [KBMRSCH] or who did not earn a degree at [Y LKSCH] or who had never attended [Y LKSCH]. Instrument code: KBSTLENR not in (2, -9) and KBANY not in (0, -9) and ((KBMRS > 1) or (KBMRS = -9) and KBENR01 not in (0, -9) or KBEARN<> 1and KBSTLENR <> 0

#### **KCDGERN**

Degree earned at most recent school

Have you already earned a degree from [most recent school]?

1 = No

2 = Yes

*Applies to: Respondents who have been enrolled since* the base year and plan to enroll in the 05-06 school year and (who did not choose [Y LKSCH] as their [KBMRSCH] or earned a degree at [Y LKSCH] or was still enrolled at [Y LKSCH] or was never enrolled at [Y LKSCH].

Instrument code: KBSTLENR not in (2, -9) and KBANY not in (0, -9) and (KCPLAN in (1, -9)) and (((KBMRS > 1) or (KBMRS = -9 and KBENR01 not in (0, -9)) or KBEARN <> 0 or KBSTLENR in (1, 2, -1)9)

#### **KCDEG**

*Type of degree earned at most recent school* What degree or certificate did you earn from [most recent school]?

- 1 = Bachelor's degree-4 year program
- 2 =Associate's degree
- 3 = Undergraduate certificate or diploma (occupational or technical Program)
- 12 = Bachelor's degree-5 year program
- 13 = Combined degrees (such as a combined BA/MA award)

*Applies to: Respondents who have been enrolled since* the base year and already earned a degree at [KBMRSCH].

Instrument code: KBSTLENR not in (2, -9) and KBANY not in (0, -9) and (KCDGERN = 1 orKCPLAN = 3)

#### **TCDEG**

Degree fill: section c Internal/derived variable if KCDEG = 1 or KCDEG = 13 or KCDEG = 2 or KCDEG = 5 then TCDEG = "was your degree" else if KCDEG = 3 then TCDEG = "was your certificate or diploma" else if KCDEG = 13 then TCDEG = "were your degree" else TCDEG = "was your degree/certificate" Applies to: Respondents who have been enrolled since the base year and already earned a degree at [KBMRSCH]. Instrument code: KBSTLENR not in (2, -9) and KBANY not in (0, -9) and (KCDGERN = 1 or

KCPLAN = 3)

# KCBA4E, KCBA5E, KCAAE, KCCRTE, KCDGSPE, KCPRFE, KCOTHERE

What combination of degrees were you awarded by [most recent school]?

0 = No

1 = Yes

**KCBA4E**—Bachelor's degree–4 year program **KCBA5E**—Bachelor's degree–5 year program

KCAAE—Associate's degree

**KCCRTE**—Undergraduate certificate or diploma (occupational or technical program)

KCDGSPE—Other, please specify

**KCPRFE**—First professional degree (only includes the following programs: chiropractic, dentistry, law medicine, optometry, osteopathic medicine, pharmacy, podiatry, theology, or veterinary medicine)

#### KCOTHERE—Other

Applies to: Respondents who have been enrolled since the base year and earned a combined degree at [KBMRSCH].

Instrument code: KBSTLENR not in (2, -9) and KBANY not in (0, -9) and KCDEG = 13

#### KCDGMY

Date degree was awarded by most recent school In what month and year [TCDEG] awarded? Applies to: Respondents who have been enrolled since the base year and earned a degree at [KBMRSCH]. Instrument code: (KBSTLENR not in (2, -9) and KBANY not in (0, -9)) and KCDGERN = 1 or KCPLAN = 3

#### KCDROPA-KCDROPH, KCDROPX

Why did you decide to leave [most recent school]? (Please check all that apply.)

0 = No1 = Yes

 KCDROPA—Academic problems
 KCDROPB—Classes not available/scheduling not convenient
 KCDROPC—Dissatisfaction with program/school/faculty
 KCDROPD—Financial reasons

**KCDROPE**—Family responsibilities

**KCDROPF**—Personal reasons

**KCDROPG**—Finished taking desired classes **KCDROPH**—Called for military service

**KCDROPX**—Other

Applies to: Respondents who have been enrolled since the base year but who do not plan to be enrolled during the 05-06 school year and are not currently enrolled. Instrument code: KBSTLENR not in (2, -9) and KBANY not in (0, -9) and KCPLAN = 2 and TCURENR = 0

#### KCUGLN

Amount borrowed for undergraduate loans [If TCURENR=1] How much have you already borrowed in student loans

for your undergraduate education? (Please do not include any money borrowed from family or friends.) [if TCURENR=0]

How much did you borrow in student loans for your undergraduate education? (Please do not include any money borrowed from family or friends.) *Applies to: Respondents who have been enrolled since the base year.* 

Instrument code: KBSTLENR not in (2, -9) and KBANY not in (0, -9)

#### KCUGOWE

Amount owed for undergrad education How much of that amount do you still owe? \* ALL OF IT

*Applies to: All respondents.* Recode note: if KCUGLN = 0 then KCUGOWE = 0.

#### KCRPYST

*Currently repaying any education loans* Are you currently repaying your education loans? 1 = Yes

2 = No, my loans are paid

3 = No

Applies to: Respondents who have been enrolled since the base year and borrowed money for their undergraduate education. Instrument code: KBSTLENR not in (2, -9) and KBANY not in (0, -9 and KCUGLN > 0

#### KCRPYAMT

Monthly payment on education loans How much do you pay each month on your education loans? Applies to: Respondents who have been enrolled since the base year and Borrowed money for their undergraduate education. Instrument code: KBSTLENR not in (2, -9) and KBANY not in (0, -9 and KCUGLN > 0

Recode note: if KCRPYST in (2, 3) then KCRPYAMT = 0

#### **KCFAMLN**

*Parents helping to repay loans* Are your parents/guardians helping you to repay your education loans?

0 = No

1 = Yes

Applies to Respondents under 30 with parents/guardians who are repaying education loans and those who (are not currently enrolled or receive financial support from their parents/guardians) and who have been enrolled sine the base year. Instrument code: TAGE < 30 and KCPRPAF = 0 and KCPAF2 =0 and (TCURENR = 0 or KCPRPAE = 0)

and KCRPYST = 1 and KBSTLENR not in (2, -9) and KBANY not in (0, -9)

# **Section D: Employment**

#### KDJSTAT

Currently employed

Are you currently employed?

- 0 = No
- 1 = Yes
- 2 = No, I am waiting to report to work or temporarily laid off
- 3 = No, I am a homemaker

4 = No, I am disabled

*Applies to: Respondents who are not currently enrolled.* Instrument code: TCURENR = 0

#### KDJBDTY

Job duties What do you do in your job? Applies to: Respondents who are not currently enrolled and are employed. Instrument code: TCURENR = 0 and KDJSTAT = 1

#### KDJBTL

Job title What is your job title? Applies to: Respondents who are not currently enrolled and are employed. Instrument code: TCURENR = 0 and KDJSTAT = 1

#### KDOC2C2

#### Occupation general category

- 11 = Management Occupations
- 13 = Business and Financial Operations Occupations
- 15 = Computer and Mathematical Occupations
- 17 = Architecture and Engineering Occupations
- 19 = Life, Physical and Social Science Occupations
- 21 = Community and Social Services Occupations
- 23 = Legal Occupations
- 25 = Education, Training, and Library Occupations
- 27 = Arts, Design, Entertainment, Sports, and Media Occupations
- 29 = Healthcare Practitioners and Technical Occupations
- 31 = Healthcare Support Occupations
- 33 = Protective Service Occupations
- 35 = Food Preparations and Serving Related Occupations
- 37 = Building and Grounds Cleaning and Maintenance Occupations
- 39 = Personal Care and Service Occupations
- 41 = Sales and Related Occupations

- 43 = Office and Administrative Support Occupations
- 45 = Farming, Fishing, and Forestry Occupations
- 47 = Construction and Extraction Occupations 49 = Installation, Maintenance, and Repair
- Occupations
- 51 = Production Occupations
- 53 = Transportation and Material Moving Occupations
- 55 = Military Specific Occupations

*Applies to: Respondents who are not currently enrolled and are employed.* Instrument code: TCURENR = 0 and KDJSTAT = 1

#### **KDOC2C4**

- Occupation specific category
  - 111 = Top Executives
  - 112 = Advertising, Marketing, Promotions, Public Relations, and Sales Managers
  - 113 = Operations Specialties Managers
  - 119 = Other Management Occupations
  - 131 = Business Operations Specialists
  - 132 = Financial Specialists
  - 151 = Computer Specialist
  - 152 = Mathematical Science Occupations
  - 171 = Architects, Surveyors, and Cartographers
  - 172 = Engineers
  - 173 = Drafters, Engineering, and Mapping Technicians
  - 191 = Life Scientists
  - 192 = Physical Scientists
  - 193 = Social Scientists
  - 194 = Life, Physical, and Social Science Technicians
  - 211 = Counselors, Social Workers, and Other Community and Social Service Specialists
  - 212 = Religious Workers
  - 231 = Lawyers, Judges, and Related Workers
  - 232 = Legal Support Workers
  - 251 = Postsecondary Teachers
  - 252 = Primary, Secondary, and Special Education School Teachers
  - 253 = Other Teachers and Instructors
  - 254 = Librarians, Curators, and Archivists
  - 259 = Other Education, Training, and Library Occupations
  - 271 = Art and Design Workers
  - 272 = Entertainers and Performers, Sports and Related Workers
  - 273 = Media and Communication Workers
  - 274 = Media and Communication Equipment Workers

- 291 = Health Diagnosing and Treating Practitioners
- 292 = Health Technologists and Technicians
- 299 = Other Healthcare Practitioners and Technical Occupations
- 311 = Nursing , Psychiatric, and Home Health Aides
- 312 = Occupational and Physical Therapist Assistants and Aides
- 319 = Other Healthcare Support Occupations
- 331 = First-Line Supervisors/Managers, Protective Service Workers
- 332 = Fire Fighting and Prevention Workers
- 333 = Law Enforcement Workers
- 339 = Other Protective Service Workers
- 351 = Supervisors, Food Preparation and Serving Workers
- 352 = Cooks and Food Preparation Workers
- 353 = Food and Beverage Serving Workers
- 359 = Other Food Preparation and Serving Related Workers
- 371 = Supervisors, Building and Grounds Cleaning and Maintenance Workers
- 372 = Building Cleaning and Pest Control Workers
- 373 = Grounds Maintenance Workers
- 391 = Supervisors, Personal Care and Service Workers
- 392 = Animal Care and Service Workers
- 393 = Entertainment Attendants and Related Workers
- 394 = Funeral Service Workers
- 395 = Personal Appearance Workers
- 396 = Transportation, Tourism, and Lodging Attendants
- 399 = Other Personal Care and Service Workers
- 411 = Supervisors, Sales Workers
- 412 = Retail Sales Workers
- 413 = Sales Representatives, Services
- 414 = Sales Representatives, Wholesale and Manufacturing
- 419 = Other Sales and Related Workers
- 431 = Supervisors, Office and Administrative Support Workers
- 432 = Communications Equipment Operators
- 433 = Financial Clerks
- 434 = Information and Record Clerks
- 435 = Material Recording, Scheduling, Dispatching, and Distributing Workers
- 436 = Secretaries and Administrative Assistants
- 439 = Other Office and Administrative Support Workers
- 451 = Supervisors, Farming, Fishing, and Forestry Workers
- 452 = Agricultural Workers

- 453 = Fishing and Hunting Workers
- 454 = Forest, Conservation, and Logging Workers
- 471 = Supervisors, Construction and Extraction Workers
- 472 = Construction trades Workers
- 473 = Helpers, Construction Trades
- 474 = Other Construction and Related Workers
- 475 = Extraction Workers
- 491 = Supervisors of Installation, Maintenance, and Repair Workers
- 492 = Electrical and Electronic Equipment Mechanics, Installers, and Repairers
- 493 = Vehicle and Mobile Equipment Mechanics, Installers, and Repairers
- 499 = Other Installation, Maintenance, and Repair Occupations
- 511 = Supervisors, Production Workers
- 512 = Assemblers and Fabricators
- 513 = Food Processing Workers
- 514 = Metal Workers and Plastic Workers
- 515 = Printing Workers
- 516 = Textile, Apparel, and Furnishings Workers
- 517 = Woodworkers
- 518 = Plant and System Operators
- 519 = Other Production Occupations
- 531 = Supervisors, Transportation and Material Moving Workers
- 532 = Air Transportation Workers
- 533 = Motor Vehicle Operators
- 534 = Rail Transportation Workers
- 535 = Water Transportation Workers
- 536 = Other Transportation Workers
- 537 = Material Moving Workers
- 551 = Military Officer Special and Tactical Operations Leaders/Managers
- 552 = First-Line Enlisted Military Supervisor/Managers
- 553 = Military Enlisted Tactical Operations and

Air/Weapons Specialists and Crew Members Applies to: Respondents who are not currently enrolled

*Applies to: Respondents who are not currently enrolled and are employed.* 

Instrument code: TCURENR = 0 and KDJSTAT = 1

#### KDOC2C6

- Occupation detail code
- 0 = No specific level chosen
- 111011 = Chief Executives
- 111021 = General and Operations Managers
- 111031 = Legislators
- 112011 = Advertising and Promotions Managers
- 112021 = Marketing Managers
- 112022 =Sales Managers
- 112031 = Public Relations Managers

- 113011 = Administrative Services Managers
- 113021 = Computer and Information Systems Managers
- 113031 = Financial Managers
- 113041 = Compensation and Benefits Managers
- 113042 = Training and Development Managers
- 113049 = Human Resources Managers, All Other
- 113051 = Industrial Production Managers
- 113061 = Purchasing Managers
- 113071 = Transportation, Storage, and Distribution Managers
- 119011 = Farm, Ranch, and Other Agricultural Managers
- 119012 = Farmers and Ranchers
- 119021 = Construction Managers
- 119031 = Education Administrators, Preschool and Child Care Center/Program
- 119032 = Education Administrators, Elementary and Secondary School
- 119033 = Education Administrators, Postsecondary
- 119039 = Education Administrators, All Other
- 119041 = Engineering Managers
- 113051 = Food Service Managers
- 119061 = Funeral Directors
- 119071 = Gaming Managers
- 119081 = Lodging Managers
- 119111 = Medical and Health Services Managers
- 119121 = Natural Sciences Managers
- 119131 = Postmasters and Mail Superintendents
- 119141 = Property, Real Estate, and Community Association Managers
- 119151 = Social and Community Service Manager
- 119199 = Managers, All Other
- 131011 = Agents and Business Managers of Artists, Performers, and Athletes
- 131021 = Purchasing Agents and Buyers, Farm Products
- 131022 = Wholesale and Retail Buyers, Except, Farm Products
- 131023 = Purchasing Agents, Except Wholesale, Retail, and Farm Products
- 131031 = Claims Adjusters, Examiners, and Investigators
- 131032 = Insurance Appraisers, Auto Damage
- 131041 = Compliance Officers, Except Agriculture, Construction, Health and Safety, and Transportation
- 131051 = Cost Estimators
- 131061 = Emergency Management Specialists
- 131071 = Employment, Recruitment, and Placement Specialists
- 131072 = Compensation, Benefits, and Job Analysis Specialists
- 131073 = Training and Development Specialists

- 131079 = Human Resources, Training, Labor Relations Specialists, All Other
- 131081 = Logisticians
- 131111 = Management Analysts
- 131121 = Meeting and Convention Planners
- 131199 = Business Operations Specialists, All Other
- 132011 = Accountants and Auditors
- 132021 = Appraisers and Assessors of Real Estate
- 132031 = Budget Analysts
- 132041 = Credit Analysts
- 132051 = Financial Analysts
- 132052 = Personal Financial Advisors
- 132053 = Insurance Underwriters
- 132061 = Financial Examiners
- 132071 = Loan Counselors
- 132072 = Loan Officers
- 132081 = Tax Examiners, Collectors, and Revenue Agents
- 132082 = Tax Preparers
- 132099 = Financial Specialists, All Other
- 151011 = Computer and Information Scientists, Research
- 151021 = Computer Programmers
- 151031 = Computer Software Engineers, Applications
- 151032 = Computer Software Engineers, Systems Software
- 151041 = Computer Support Specialists
- 151051 = Computer Systems Analysts
- 151061 = Database Administrators
- 151071 = Network and Computer Systems Administrators
- 151081 = Network Systems and Data Communications Analysts
- 151099 = Computer Specialists, All Other
- 152011 =Actuaries
- 152021 = Mathematicians
- 152031 = Operations Research Analysts
- 152041 = Statisticians
- 152091 = Mathematical Technicians
- 152099 = Mathematical Scientists, All Other
- 171011 = Architects, Except Landscape and Naval
- 171012 = Landscape Architects
- 171021 = Cartographers and Photogrammetrists
- 171022 = Surveyors
- 172011 = Aerospace Engineers
- 172021 = Agricultural Engineers
- 172031 = Biomedical Engineers
- 172041 = Chemical Engineers
- 172051 = Civil Engineers
- 172061 = Computer Hardware Engineers
- 172071 = Electrical Engineers
- 172072 = Electronics Engineers, Except Computer

- 172081 = Environmental Engineers
- 172111 = Health and Safety Engineers, Except Mining Safety Engineers and Inspectors
- 172112 = Industrial Engineers
- 172121 = Marine Engineers and Naval Architects
- 172131 = Materials Engineers
- 172141 = Mechanical Engineers
- 172151 = Mining and Geological Engineers, Including Mining Safety Engineers
- 172161 = Nuclear Engineers
- 172171 = Petroleum Engineers
- 172199 = Engineers, All Others
- 173011 = Architectural and Civil Drafters
- 173012 = Electrical and Electronics Drafters
- 173013 = Mechanical Drafters
- 173019 = Drafters, All Others
- 173021 = Aerospace Engineering and Operations Technicians
- 173022 = Civil Engineering Technicians
- 173023 = Electrical and Electronic Engineering Technicians
- 173024 = Electro-Mechanical Technicians
- 173025 = Environmental Engineering Technicians
- 173026 = Industrial Engineering Technicians
- 173027 = Mechanical Engineering Technicians
- 173029 = Engineering Technicians, Except Drafters, All Other
- 173031 = Surveying and Mapping Technicians
- 191011 = Animal Scientists
- 191012 = Food Scientists and Technologies
- 191013 = Soil and Plant Scientists
- 191021 = Biochemists and Biophysicists
- 191022 = Microbiologists
- 191023 = Zoologists and Wildlife Biologists
- 191029 = Biological Scientists, All Other
- 191031 = Conservation Scientists
- 191032 = Foresters
- 191041 = Epidemiologists
- 191042 = Medical Scientists, Except Epidemiologists
- 191099 = Life Scientists, All Other
- 192011 = Astronomers
- 192012 = Physicists
- 192021 = Atmospheric and Space Scientists
- 192031 = Chemists
- 191032 = Materials Scientists
- 192041 = Environmental Scientist and Specialists, Including Health
- 192042 = Geoscientists, Except Hydrologists and Geographers
- 192043 = Hydrologists
- 192099 = Physical Scientists, All Other
- 193011 = Economics
- 193021 = Market Research Analysts

- 193022 = Survey Researchers
- 193031 = Clinical, Counseling, and School Psychologists
- 193032 = Industrial-Organizational and Psychologists
- 193039 = Psychologists, All Other
- 193041 = Sociologists
- 193051 = Urban and Regional Planners
- 193091 = Anthropologists and Archeologists
- 193092 = Geographers
- 193093 = Historians
- 193094 = Political Scientists
- 193099 = Social Scientists and Related Workers, All Other
- 194011 = Agricultural and Food Science Technicians
- 194021 = Biological Technicians
- 194031 = Chemical Technicians
- 194041 = Geological and Petroleum Technicians
- 194051 = Nuclear Technicians
- 194061 = Social Science Research Assistants
- 194091 = Environmental Science and Protection Technicians, Including Health
- 194092 = Forensic Science Technicians
- 194093 = Forest and Conservation Technicians
- 194099 = Life, Physical, and Social Science Technicians, All Other
- 211011 = Substance Abuse and Behavioral Disorder Counselors
- 211012 = Educational, Vocational, and School Counselors
- 211013 = Marriage and Family Therapists
- 211014 = Mental Health Counselors
- 211015 = Rehabilitation Counselors
- 211019 = Counselors, All Other
- 211021 = Child, Family, and School Social Workers
- 211022 = Medical and Public Health Social Workers
- 211023 = Mental Health and Substance Abuse Social Workers
- 211029 = Social Workers, All Other
- 211091 = Health Educators
- 211092 = Probation Officers and Correctional Treatment Specialists
- 211093 = Social and Human Service Assistants
- 211099 = Community and Social Service
  - Specialists, All Other
- 212011 = Clergy
- 212021 = Directors, Religious Activities and Education
- 212099 = Religious Workers, All Other
- 231011 = Lawyers
- 231022 = Arbitrators, Mediators, and Conciliators

- 231023 = Judges, Magistrates Judges, and Magistrates
- 232011 = Paralegals and Legal Assistants
- 232091 = Court Reporters
- 232092 = Law Clerks
- 232093 = Title Examiners, Abstractors, and Searchers
- 232099 = Legal Support Workers, All Other
- 251011 = Business Teachers, Postsecondary
- 251021 = Computer Science Teachers, Postsecondary
- 251022 = Mathematical Science Teachers, Postsecondary
- 251031 = Architecture Teachers, Postsecondary
- 251032 = Engineering Teachers, Postsecondary
- 251041 = Agricultural Sciences Teachers, Postsecondary
- 251042 = Biological Science Teachers, Postsecondary
- 251043 = Forestry and Conservation Science Teachers, Postsecondary
- 251051 = Atmospheric, Earth, Marine, and Space Sciences Teachers, Postsecondary
- 251052 = Chemistry Teachers, Postsecondary
- 251053 = Environmental Science Teachers, Postsecondary
- 251054 = Physics Teachers, Postsecondary
- 251061 = Anthropology and Archeology Teachers, Postsecondary
- 251062 = Area, Ethnic, and Cultural Studies Teachers, Postsecondary
- 251063 = Economics Teachers, Postsecondary
- 251064 = Geography Teachers, Postsecondary
- 251065 = Political Science Teachers, Postsecondary
- 251066 = Psychology Teachers, Postsecondary
- 251067 = Sociology Teachers, Postsecondary
- 251069 = Social Sciences Teachers, Postsecondary
- 251071 = Health Sciences Teachers, Postsecondary
- 251072 = Nursing Instructors and Teachers, Postsecondary
- 251081 = Education Teachers, Postsecondary
- 251082 = Library Science Teachers, Postsecondary 251111 = Criminal Justice and Law Enforcement
- Teachers, Postsecondary
- 251112 = Law Teachers, Postsecondary
- 251113 = Social Work Teachers, Postsecondary
- 251121 = Art, Drama, and Music Teachers, Postsecondary
- 251122 = Communications Teachers, Postsecondary
- 251123 = English Language and Literature Teachers, Postsecondary
- 251124 = Foreign Language and Literature Teachers, Postsecondary

- 251125 = History Teachers, Postsecondary
- 251126 = Philosophy and Religion Teachers, Postsecondary
- 251191 = Graduate Teaching Assistant
- 251192 = Home Economics Teachers,
- Postsecondary 251193 = Recreation and Fitness Studies
- Teachers, Postsecondary
- 251194 = Vocational Education Teachers, Postsecondary
- 251199 = Postsecondary Teachers, All Other
- 252011 = Preschool Teachers, Except Special Education
- 252012 = Kindergarten Teachers, Except Special Education
- 252022 = Middle School Teachers, Except Special and Vocational Education
- 252023 = Vocational Educational Teachers, Middle School
- 252031 = Secondary School Teachers, Except Special and Vocational Education
- 252032 = Vocational Education Teachers, Secondary School
- 252041 = Special Education Teachers, Preschool, Kindergarten, and Elementary School
- 252042 = Special Education Teachers, Middle School
- 252043 = Special Education Teachers, Secondary School
- 253011 = Adult Literacy, Remedial Education, and GED Teachers and Instructors
- 253021 = Self-Enrichment Education Teachers
- 253099 = Teachers and Instructors, All Other
- 254011 =Archivists
- 254012 = Curators
- 254013 = Museum Technicians and Conservators
- 254021 = Librarians
- 254031 = Library Technicians
- 259011 = Audio-Visual Collections Specialists
- 259021 = Farm and Home Management Advisors
- 259031 = Instructional Coordinators
- 259041 = Teacher Assistants
- 259099 = Education, Training, and Library Workers, All Other
- 271011 =Art Directors
- 271012 = Craft Artists
- 271013 = Fine Artists, Including Painters, Sculptors, and Illustrators
- 271014 = Multi-Media Artists and Animators
- 271019 = Artists and Related Workers, All Other
- 271021 = Commercial and Industrial Designers
- 271022 = Fashion Designers
- 271023 = Floral Designers
- 271024 = Graphic Designers
- 271025 = Interior Designers

271026 = Merchandise Displayers and Window

Trimmers

- 271027 = Set and Exhibit Designers
- 271029 = Designers, All Other
- 272011 = Actors
- 272012 = Producers and Directors
- 272021 = Athletes and Sports Competitors
- 272022 = Coaches and Scouts
- 272023 = Umpires, Referees, and Other Sports Officials
- 272031 = Dancers
- 272032 = Choreographers
- 272041 = Music Directors and Composers
- 272042 = Musicians and Singers
- 272099 = Entertainers and Performers, Sports and Related Workers, All Other
- 273011 = Radio and Television Announcers
- 273012 = Public Address System and Other Announcers
- 273021 = Broadcast News Analysts
- 273022 = Reporters and Correspondents
- 273031 = Public Relations Specialists
- 273041 = Editors
- 273042 = Technical Writers
- 273043 = Writers and Authors
- 273091 = Interpreters and Translators
- 273099 = Media and Communication Workers, All Other
- 274011 = Audio and Video Equipment Technicians
- 274012 = Broadcast Technicians
- 274013 = Radio Operators
- 274014 = Sound Engineering Technicians
- 274021 = Photographers
- 274031 = Camera Operators, Television, Video, and Motion Picture
- 274032 = Film and Video Editors
- 274099 = Media and Communication Equipment Workers, All Other
- 291011 = Chiropractors
- 291021 = Dentists
- 291022 = Oral and Maxillofacial Surgeons
- 291023 = Orthodontists
- 291024 = Prosthodontists
- 291029 = Dentists, All Other Specialists
- 291031 = Dietitians and Nutritionists
- 291041 = Optometrists
- 291051 = Pharmacists
- 291061 = Anesthesiologists
- 291062 = Family and General Practitioners
- 291063 = Internists, General
- 291064 = Obstetricians and Gynecologists
- 291065 = Pediatricians, General
- 291066 = Psychiatrists
- 291067 = Surgeons
- 291069 = Physicians and Surgeons, All Other
- 291071 = Physicians Assistants 291081 = Podiatrists 291111 = Registered Nurses 291121 = Audiologists 291122 = Occupational Therapists 291123 = Physical Therapists 291124 = Radiation Therapists 291125 = Recreational Therapists 291126 = Respiratory Therapists 291127 = Speech-Language Pathologists 291129 = Therapists, All Other 291131 = Veterinarians 291199 = Health Diagnosing and Treating Practitioners, All Other 292011 = Medical and Clinical Laboratory Technologists 292012 = Medical and Clinical Laboratory Technicians 292021 = Dental Hygienists 292031 = Cardiovascular Technologists and Technicians 292032 = Diagnostic Medical Sonographers 292033 = Nuclear Medicine Technologists 292034 = Radiologic Technologies and Technicians 292041 = Emergency Medical Technicians 292051 = Dietetic Technicians 292052 = Pharmacy Technicians 292053 = Psychiatric Technicians 292054 = Respiratory Therapy Technicians 292055 = Surgical Technologists 292056 = Veterinary Technologists and Technicians 292061 = Licensed Practical and Licensed Vocational Nurses 292071 = Medical Records and Health Information Technicians 292081 = Opticians, Dispensing 292091 = Orthodontists, Dispensing 292099 = Health Technicians, All Other 299011 = Occupational Health and Safety Specialists 299012 = Occupational Health and Safety Technicians 299091 = Athletic Trainers 299099 = Healthcare Practitioners and Technical Workers, All Other 311011 = Home Health Aides 311012 = Nursing Aides, Orderliness, and Attendants 311013 = Psychiatric Aides 311021 = Physical Therapists Assistants
- 311022 = Physical Therapists Aides
- 319011 = Massage Therapists
- 319091 = Dental Assistant

319092 = Medical Assistants	
319093 = Medical Equipment Preparers	
319094 = Medical Transcriptionists	
319095 = Pharmacy Aides	
319096 = Veterinary Assistants and Laboratory	
Animal Caretakers	
319099 = Healthcare Support Workers, All Other	
331011 = First-Line Supervisors/Managers of	
Correctional Officers	
331012 = First-Line Supervisors/Managers of	
Police and Detectives	
331021 = First-Line Supervisors/Managers of Fire -	
Fighting and Prevention Workers	
331099 = First-Line Supervisors/Managers,	
Protective Service Workers, All Other	
332011 = Fire Fighters	
332021 = Fire Inspectors and Investigators	
332022 = Forest Fire Inspectors and Prevention	
Specialists	
333011 = Bailiffs	
333012 = Correctional Officers and Jailers	
333021 = Detectives and Criminal Investigators	
333031 = Fish and Game Wardens	
333041 = Parking Enforcement Workers	
333051 = Police and Sheriff Patrol Officers	
333052 = Transit and Railroad Police	
339011 = Animal Control Workers	
339021 = Private Detectives and Investigators	
339031 = Gaming Surveillance Officers and	
Gaming Investigating	
339032 = Security Guards	
339091 = Crossing Guards	
339092 = Lifeguards, Ski Patrol, and Other	
Recreational Protective Service Workers	
339099 = Protective Service Workers, All Other	
351011 = Chefs and Head Cooks	
351011 = Chers and Head Cooks 351012 = First-Line Supervisors/Managers of Food	
Preparation and Serving Workers	
352011 = Cooks, First Food	
352012 = Cooks, Institution and Cafeteria 352013 = Cooks, Private Household	
352014 = Cooks, Restaurant	
352015 = Cooks, Short Order	
352019 = Cooks, All Other 252021 = Food Propagation Workers	
352021 = Food Preparation Workers	
353011 = Bartenders	
353021 = Combined Food Preparation and Serving	
workers, including Fast Food	
353022 = Counter Attendants, Cafeteria, Food	
Concession, and Coffee Shop	
353031 = Waiters and Waitresses	
353041 = Food Servers, Nonrestaurant	
359011 = Dining room and Cafeteria Attendants	
and Bartender Helpers	
350021 = Dishwashers	

359021 = Dishwashers

- 359031 = Hosts and Hostesses, Restaurant, Lounge, and Coffee Shop
- 359099 = Food Preparation and Serving Related Workers, All Other
- 371011 = First-Line Supervisors/Managers of Housekeeping and Janitorial Workers
- 371012 = First-Line Supervisors/Managers of Landscaping, Lawn Service, and Groundskeeping Workers
- 372011 = Janitors and Cleaners, Except Maids and Housekeeping Cleaners
- 372012 = Maids and Housekeeping Cleaners
- 372019 = Building Cleaning Workers, All Other
- 372021 = Pest Control Workers
- 373011 = Landscaping and Groundskeeping Workers
- 373012 = Pesticide Handlers, Sprayers, and Applicators, Vegetation
- 373013 = Tree Trimmers and Pruners
- 373019 = Grounds Maintenance Workers, All Other
- 391011 = Gaming Supervisors
- 391012 = Slot Key Persons
- 391021 = First-Line Supervisors/Managers of Personal Service Workers
- 392011 = Animal Trainers
- 392021 = Nonfarm Animal Caretakers
- 393011 = Gaming Dealers
- 393012 = Gaming and Sports Book Writers and Runners
- 393019 = Gaming Service Workers, All Other
- 393021 = Motion Picture Projectionists
- 393031 = Ushers, Lobby Attendants, and Ticket Takers
- 393091 = Amusement and Recreation Attendants
- 393092 = Costume Attendants
- 393093 = Locker Room, Coatroom, and Dressing Room Attendants
- 393099 = Entertainment Attendants and Related Workers, All Other
- 394011 = Embalmers
- 394021 = Funeral Attendants
- 395011 = Barbers
- 395012 = Hairdressers, Hairstylists, and Cosmetologists
- 395091 = Makeup Artists, Theatrical and Performance
- 395092 = Manicurists and Pedicurists
- 395093 = Shampooers
- 395094 = Skin Care Specialists
- 396011 = Baggage Porters and Bellhops
- 396012 = Concierges
- 396021 = Tour Guides and Escorts
- 396022 = Travel Guides
- 396031 = Flight Attendants

- 396032 = Transportation Attendants, Except Flight Attendants and Baggage Porters 399011 = Child Care Workers 399021 = Personal and Home Care Aides 399031 = Fitness Trainers and Aerobics Instructors 399032 = Recreation Workers 399041 = Residential Advisors 399099 = Personal care and Service Workers, All Other 411011 = First-Line Supervisors/Managers of Retail Sales Workers 411012 = First-Line Supervisors/managers of Non-Retail Sales Workers 412011 = Cashiers412012 = Gaming Change Persons and Booth Cashiers 412021 = Counter and Rental Clerks 412022 = Parts Salespersons 412031 = Retail Salespersons 413011 = Advertising Sales Agents 413021 = Insurance Sales agents 413031 = Securities, Commodities, and Financial Services Sales Agents 413041 = Travel Agents 413099 = Sales Representatives, Services, All Other 414011 = Sales Representatives, Wholesale and Manufacturing, Technical and Scientific Products 414012 = Sales Representatives, Wholesale and Manufacturing, Except Technical and Scientific Products 419011 = Demonstrators and Product Promoters 419012 = Models419021 = Real Estate Brokers 419022 = Real Estate Sales Agents 419031 = Sales Engineers 419041 = Telemarketers 419091 = Door-To-Door Sales Workers, News and Street Vendors, and Related Workers 419099 = Sales and Related Workers, All Other 431011 = First-Line Supervisors/Managers of Office and Administrative Support
- Workers 432011 = Switchboard Operators, Including
- Answering Service
- 432021 = Telephone Operators
- 432099 = Communications Equipment Operators, All Other
- 433011 = Bill and Account Collectors
- 433021 = Billing and Posting Clerks and Machine Operators
- 433031 = Bookkeeping, Accounting, and Auditing Clerks
- 433041 = Gaming Cage Workers

- 433051 = Payroll and Timekeeping Clerks 433061 = Procurement Clerks 433071 = Tellers434011 = Brokerage Clerks 434021 = Correspondence Clerks 434031 = Court, Municipal, and License Clerks 434041 = Credit Authorizers, Checkers, and Clerks 434051 = Customer Service Representatives 434061 = Eligibility Interviewers, Government Programs 434071 = File Clerks434081 = Hotel, Motel, and Resort Desk Clerks 434111 = Interviewers, Except Eligibility and Loan 434121 = Library Assistants, Clerical 434131 = Loan Interviewers and Clerks 434141 = New Accounts Clerks 434151 =Order Clerks 434161 = Human Resources 434171 = Receptionists and Information Clerks 434181 = Reservation and Transportation Ticket Agents and Travel Clerks 434199 = Information and Record Clerks, All Other 435011 = Cargo and Freight Agents 435021 = Couriers and Messengers 435031 = Police, Fire, and Ambulance Dispatchers 435032 = Dispatchers, Except Police, Fire, and Ambulance 435041 = Meter Readers, Utilities 435051 = Postal Service Clerks 435052 = Postal Service Mail Carriers 435053 = Postal Service Mail Sorters, Processors, and Processing Machine Operators 435061 = Production, Planning, and Expediting Clerks 435071 = Shipping, Receiving and Traffic Clerks 435081 = Stock Clerks and Order Fillers 435111 = Weighers, Measurers Checkers, and Samplers, Recordkeeping 436011 = Executive Secretaries and Administrative Assistants 436012 = Legal Secretaries436013 = Medical Secretaries 436014 = Secretaries, Except Legal, Medical, and Executive 439011 = Computer Operators 439021 = Data Entry Keyers 439022 = Word Processors 439031 = Desktop Publishers 439041 = Insurance Claims and Policy Processing Clerks
- 439051 = Mail Clerks and Mail Machine Operators, Except Postal Service

439061 = Office Clerks, General 472142 = Paperhangers472151 = Pipelayers439071 = Office Machine Operators, Except Computer 472152 = Plumbers, Pipefitters, and Steamfitters 439081 = Proofreaders and Copy Markers 472161 = Plasterers and Stucco Masons 439111 = Statistical Assistants 472171 = Reinforcing Iron and Rebar Workers 439199 = Office and Administrative Support 472181 = Roofers Workers, All Other 472211 = Sheet Metal Workers 451011 = First-Line Supervisors/Managers of 472221 = Structural Iron and Steel Workers Farming, Fishing and Forestry Workers 473011 = Helpers--Brickmasons, Blockmasons, Stonemasons, and Tile and Marble 451012 = Farm Labor 452011 = Agricultural Inspectors Setters 452021 = Animal Breeders 473012 = Helpers--Carpenters 452041 = Graders and Sorters, Agricultural 473013 = Helpers--Electricians 473014 = Helpers--Painters, Paperhangers, Products Plasterers, and Stucco 452091 = Agricultural Equipment Operators 452092 = Farmworkers and Laborers, Crop, Masons Nursery, and Greenhouse 473015 = Helpers--Piplayers, Plumbers, Pipefitters, 452093 = Farmworkers, Farm and Ranch and Steamfitters Animals 473016 = Helpers--Roofers 452099 = Agricultural Workers, All Other 473019 = Helpers, Construction Trades, All 453011 = Fishers and Related Fishing Workers Other 453021 = Hunters and Trappers 474011 = Construction and Building Inspectors 454011 = Forest and Conservation Workers 474021 = Elevator Installers and Repairers 454021 = Fallers474031 = Fence Erector 454022 = Logging Equipment Operators 474041 = Hazardous Materials Removal 454023 = Log Graders and Scalers Workers 474051 = Highway Maintenance Workers 454029 = Logging Workers, All Other 471011 = First-Line Supervisors/Managers of 474061 = Rail-Track Laying and Maintenance Construction Trades and Extraction Equipment Operators Workers 474071 = Septic Tank Servicers and Sewer Pipe 472011 = Boilermakers Cleaners 472021 = Brickmasons and Blockmasons 474091 = Segmental Pavers 474099 = Construction and Related Workers, All 472022 =Stonemasons 472031 = CarpentersOther 472041 = Carpet Installers 475011 = Derrick Operators, Oil and Gas 472042 = Floor Layers, Except Carpet, Wood and 475012 = Rotary Drill Operators, Oil and Gas 475013 = Service Unit Operators, Oil, Gas, and hard Tiles 472043 = Floor Sanders and Finishers Mining 475021 = Earth Drillers, Except Oil and Gas 472044 = Tile and Marble Setters 475031 = Explosives Workers, Ordnance 472051 = Cement Masons and Concrete Finishers 472053 = Terrazzo Workers and Finishers Handling Experts, and Blasters 472061 = Construction Laborers 475041 = Continuous Mining Machine Operators 475042 = Mine Cutting and Channeling Machine 472071 = Paving, Surfacing, and Tamping **Equipment Operators** Operators 472072 = Pile-Driver Operators 475049 = Mining Machine Operators, All Other 472073 = Operating Engineers and Other 475051 = Rock Splitters, Quarry **Construction Equipment Operators** 475061 = Roof Bolters, Mining 472081 = Drywall and Ceiling Tile Installers 475071 = Roustabouts, Oil and Gas 472082 = Tapers475081 = Helpers--Extraction Workers 472111 = Electricians475099 = Extraction Workers, All Other 472121 = Glaziers491011 = First-Line Supervisor/Managers of 472131 = Insulation Workers, Floor, Ceiling, and Mechanics, Installers, and Repairers Wall 492011 = Computer, Automated Teller, and 472132 = Insulation Workers, Mechanical Office Machine Repairers 472141 = Painters, Construction and Maintenance 492021 = Radio Mechanics

#### 492022 = Telecommunications Equipment Installers and Repairers, Except Line Installers

- 492091 = Avionics Technicians
- 492092 = Electronic Motor, Power Tool, and Related Repairs
- 492093 = Electrical and Electronics Installers and Repairers, Transportation Equipment
- 492094 = Electrical and Electronics Repairers, Commercial and Industrial Equipment
- 492095 = Electrical and Electronics Repairers, Powerhouse, Substation, and Relay
- 492096 = Electronic Equipment Installers and Repairers, Motor Vehicles
- 492097 = Electronic Home Entertainment Equipment Installers and Repairers
- 492098 = Security and Fire Alarm Systems Installers
- 493011 = Aircraft Mechanics and Service Technicians
- 493021 = Automotive Body and Related Repairers
- 493022 = Automotive Glass Installers and Repairers
- 493023 = Automotive Service Technicians and Mechanics
- 493031 = Bus and Truck Mechanics and Diesel Engine Specialists
- 493041 = Farm Equipment Mechanics
- 493042 = Mobile Heavy Equipment Mechanics, Except Engines
- 493043 = Rail Car Repairers
- 493051 = Motorboat Mechanics
- 493052 = Motorcycle Mechanics
- 493053 = Outdoor Power Equipment and Other Small Engine Mechanics
- 493091 = Bicycle Repairers
- 493092 = Recreational Vehicle Service Technicians
- 493093 = Tire Repairers and Changers
- 499011 = Mechanical Door Repairers
- 499012 = Control and valve Installers and Repairers, Except Mechanical Door
- 499021 = Heating, Air Conditioning, and
- Refrigeration Mechanics and Installers
- 499031 = Home Appliance Repairers
- 499041 = Industrial Machinery Mechanics
- 499051 = Electrical Power-Line Installers and Repairers
- 499052 = Telecommunications Line Installers and Repairers
- 499061 = Camera and Photographic Equipment Repairers
- 499062 = Medical Equipment Repairs
- 499063 = Musical Instrument Repairers and Tuners 499064 = Watch Repairers 499069 = Precision Instrument and Equipment Repairers, All Other 499091 = Coin, Vending, and Amusement Machine Servicers and Repairers 499092 = Commercial Divers 499093 = Fabric Menders, Except Garment 499094 = Locksmiths and Safe 499095 = Manufactured Building and Mobile Home Installers 499096 = Riggers499097 = Signal and Track switch Repairers 499098 = Helpers--Installation, Maintenance, and Repair Workers 499099 = Installation, Maintenance, and Repair Workers, All Other 511011 = First-Line Supervisors/Managers of Production and Operating Workers 512011 = Aircraft, Structure, Surfaces, Rigging, and Systems Assemblers 512021 = Coil Winders, Tapers, and Finishers 512022 = Electrical and Electronic Equipment Assemblers 512023 = Electromechanical Equipment Assemblers 512031 = Engine and Other Machine Assemblers 512041 = Structural Metal Fabricators and Fitters 512091 = Fiberglass Laminators and Fabricators 512092 = Team Assemblers 512093 = Timing Device Assemblers, Adjusters, and Calibrators 512099 = Assemblers and Fabricators. All Other 513011 = Bakers 513021 = Butchers and Meat Cutters 513022 = Meat, Poultry, and Fish Cutters and Trimmers 513023 = Slaughters and Meat Packers 513091 = Food and Tobacco Roasting, Baking, and Drying Machine Operators and Tenders 513092 = Food Batchmakers 513093 = Food Cooking Machine Operators and Tenders 514011 = Computer-Controlled Machine Tool Operators, Metal and plastic 514012 = Numerical Tool and process Control Programmers 514021 = Extruding and Drawing Machine Setters, Operators, and Tenders, Metal and Plastic
  - 514022 = Forging Machine Setters, Operators, and Tenders, Metal and Plastic
  - 514023 = Rolling Machine Setters, Operators, and Tenders, Metal and Plastic

- 514031 = Cutting, Punching and Press Machine Setters, Operators, and Tenders, Metal and Plastic
- 514032 = Drilling and Boring Machine Tool Setters Operators and Tenders, Metal and Plastic
- 514033 = Grinding, Lapping, Polishing and Buffering Machine Tool Setters, Operators, and Tenders, Metal and Plastic
- 514034 = Lathe and Turning Machine Tool Setters, Operators, and Tenders, Metal and Plastic
- 514035 = Milling and Planning Machine Setters, Operators, and Tenders, Metals and Plastics
- 514041 = Machinists
- 514051 = Metal-Refining Furnace Operators and Tenders
- 514052 = Pourers and Casters, Metal
- 514061 = Modelmakers, Metal and Plastic
- 514062 = Patternmakers, Metal and Plastic
- 514071 = Foundry Mold and Coremakers
- 514072 = Molding , Coremaking, and Casting Machine Setters, Operators, and Tenders, Metal and Plastic
- 514081 = Multiple Machine Tool Setters, Operators, and Tenders, metal and Plastic
- 514111 = Tool and Die Makers
- 514121 = Welders, Cutters, Solders, and Brazers
- 514122 = Welding, Soldering, and Brazing Machine Setters, Operators, and Tenders
- 514191 = Heat Treating Equipment Setters, Operators, and Tenders, Metal and Plastic
- 514192 = Lay-Out Workers, Metal and Plastic
- 514193 = Plating and Coating machine Setters, Operators, and Tenders, Metal and Plastic
- 514194 = Tool Grinders, Filers, and Sharpeners
- 514199 = Metal Workers and Plastic Workers, All Other
- 515011 = Bindery Workers
- 515012 = Bookbinders
- 515021 = Job Printers
- 515022 = Prepress Technicians and Workers
- 515023 = Printing Machine Operators
- 516011 = Laundry and Dry-Cleaning Workers
- 516021 = Pressers, Textile, Garment, and Related Materials
- 516031 = Sewing Machine Operators
- 516041 = Shoe and Leather Workers and Repairers
- 516042 = Shoe Machine Operators and Tenders
- 516051 = Sewers, Hand
- 516052 = Tailors, Dressmakers, and Custom Sewers

- 516061 = Textile Bleaching and Dyeing Machine Operators and Tenders
- 516062 = Textile Cutting Machine Setters, Operators, and Tenders
- 516063 = Textile Knitting and Weaving Machine Setters, Operators, and Tenders
- 516064 = Textile Winding, Twisting, and Drawing Out Machine Setters, Operators, and Tenders
- 516091 = Extruding and Forming Machine Setters, Operators, and Tenders, Synthetic and Glass Fibers
- 516092 = Fabric and Apparel Patternmakers
- 516093 = Upholsterers
- 516099 = Textile, Apparel, and Furnishings Workers, All Other
- 517011 = Cabinetmakers and Bench Carpenters
- 517021 = Furniture Finishers
- 517031 = Model Makers, Wood
- 517032 = Patternmakers, Wood
- 517041 = Sawing Machine Setters, Operators, and Tenders, Wood
- 517042 = Woodworking Machine Setters, Operators, and Tenders, Except Sawing
- 517099 = Woodworkers, All Other
- 518011 = Nuclear Power Reactor Operators
- 518012 = Power Distributors and Dispatchers
- 518013 = Power Plant Operators
- 518021 = Stationary Engineers and Boiler Operators
- 518031 = Water and Liquid Waste Treatment Plant and System Operators
- 518091 = Chemical Plant and System Operators
- 518092 = Gas Plant Operators
- 518093 = Petroleum Pump System Operators, Refinery Operators, and Gaugers
- 518099 = Plant and System Operators, All Other
- 519011 = Chemical Equipment Operators and Tenders
- 519012 = Separating, Filtering, Clarifying, Precipitating, and Still Machine Setters, Operators, and Tenders
- 519021 = Crushing, Grinding, and Polishing Machine Setters, Operators, and Tenders
- 519022 = Grinding and Polishing Workers,
- Hand
- 519023 = Mixing and Blending Machine Setters, Operators, and Tenders
- 519031 = Cutters and Trimmers, Hand
- 519032 = Cutting and Slicing Machine Setters, Operators, and Tenders
- 519041 = Extruding, Forming, Pressing, and Compacting Machine Setters, Operators, and Tenders

- 519051 = Furnace, Kiln, Oven, Drier, and Kettle **Operators and Tenders** 519061 = Inspectors, Testers, Sorters, Samplers, and Weighers 519071 = Jewelers and Precious Stone and Metal Workers 519081 = Dental Laboratory Technicians 519082 = Medical Appliance Technicians 519083 = Ophthalmic Laboratory Technicians 519111 = Packaging and Filling Machine **Operators and Tenders** 519121 = Coating, Painting, and Spraying Machine Setters, Operators, and Tenders 519122 = Painters, Transportation Equipment 519123 = Painting, Coating, and Decorating Workers 519131 = Photographic Process Workers 519132 = Photographic Processing Machine Operators 519141 = Semiconductor Processors 519191 = Cementing and Gluing Machine **Operators and Tenders** 519192 = Cleaning, Washing, and Metal Pickling Equipment Operators and Tenders 519193 = Cooling and Freezing Equipment Operators and Tenders 519194 = Etchers and Engravers 519195 = Molders, Shapers, and Casters, Except Metal and Plastic 519196 = Paper Goods Machine Setters, Operators, and Tenders 519197 = Tire Builders519198 = Helpers--Production Workers 519199 = Production Workers, All Other 531011 = Aircraft Cargo Handling Supervisors 531021 = First-Line Supervisors/Managers of Helpers, Laborers, and Material Movers, Hand 531031 = First-Line Supervisors/Managers of Transportation and Material-Moving Machine and Vehicle Operators 532011 = Airline Pilots, Copilots, and Flight Engineers 532012 = Commercial Pilots 532021 = Air Traffic Controllers 532022 = Airfield Operations Specialists 533011 = Ambulance Drivers and Attendants, Except Emergency Medical Technicians 533021 = Bus Drivers, Transit and Intercity 533022 = Bus Drivers, School 533031 = Driver/Sales Workers 533032 = Truck Drivers, Heavy and Tractor-Trailer 533033 = Truck Drivers, Light or Delivery Services
- 533041 = Taxi Drivers and Chauffeurs
- 533099 = Motor Vehicle Operators, All Other 534011 = Locomotive Engineers 534012 = Locomotive Firers 534013 = Rail Yard Engineers, Dinkey Operators, and Hostlers 534021 = Railroad Brake, Signal, and Switch Operators 534031 = Railroad Conductors and Yardmasters 534041 = Subway and Streetcar Operators 534099 = Rail Transportation Workers. All Other 535011 = Sailors and Marine Oilers 535021 = Captains, Mates, and Pilots of Water Vessels 535022 = Motorboat Operators 535031 = Ship Engineers 536011 = Bridge and Lock Tenders 536021 = Parking Lot Attendants 536031 = Service Station Attendants 536041 = Traffic Technicians 536051 = Transportation Inspectors 536099 = Transportation Workers, All Other 537011 = Conveyor Operators and Tenders 537021 = Crane and Tower Operators 537031 = Dredge Operators 537032 = Excavating and Loading Machine and Dragline Operators 537033 = Loading Machine Operators, Underground Mining 537041 = Hoist and Winch Operators 537051 = Industrial Truck and Tractor Operators 537061 = Cleaners of Vehicles and Equipment 537062 = Laborers and Freight, Stock, and Material Movers. Hand 537063 = Machine Feeders and Offbearers 537064 = Packers and Packagers, Hand 537071 = Gas Compressor and Gas Pumping Station Operators 537072 = Pump Operators, Except Wellhead Pumpers 537073 = Wellhead Pumpers 537081 = Refuse and Recyclable Material Collectors 537111 = Shuttle Car Operators 537121 = Tank Car, Truck, and Ship Loaders 537199 = Material Moving Workers, All Other 551011 = Air Crew Officers 551012 = Aircraft Launch and Recovery Officers 551013 = Armored Assault Vehicle Officers 551014 = Artillery and Missile Officers 551015 = Command and Control Center Officers 551016 = Infantry Officers 551017 = Special Forces Officers

- 551019 = Military Officer Special and Tactical Operations Leaders/Managers, All Other
- 552011 = First-Line Supervisors/Managers of Air Crew Members
- 552012 = First-Line Supervisors/Managers of Weapons Specialists/Crew Members
- 552013 = First-Line Supervisors/Managers of All Other Tactical Operations Specialists
- 553011 = Air Crew Members
- 553012 = Aircraft Launch and Recovery Specialists
- 553013 = Armored Assault Vehicle Crew Members
- 553014 = Artillery and Missile Crew Members
- 553015 = Command and Control Center Specialists
- 553016 = Infantry
- 553017 = Radar and Sonar Technicians
- 553018 = Special Forces
- 553019 = Military Enlisted Tactical Operations and Air/Weapons Specialists and Crew Members, All Other

Applies to: Respondents who are not currently enrolled and are employed.

Instrument code: TCURENR = 0 and KDJSTAT = 1

#### KDIND

Industry verbatim string

In what type of industry are you currently working? (Earlier we asked about your occupational area of work. Occupation refers to job title and duties, while industry refers to the more general field of employment. For example, a restaurant manager has the occupation of manager in the industry of hospitality, while a manager at a department store has the occupation of manager in the retail trade industry.) *Applies to: Respondents who are not currently enrolled and are employed.* 

Instrument code: TCURENR = 0 and KDJSTAT = 1

#### KCDINDCD

Industry coder

Occupation:

Industry:

Please fine the best category to describe the industry in which you work.

- 11 = Agriculture, forestry, fishing and hunting
- 21 = Mining
- 22 = Utilities
- 23 = Construction
- 31 = Manufacturing
- 42 = Wholesale trade
- 44 = Retail trade
- 48 = Transportation and warehousing

- 51 = Information
- 52 = Finance and Insurance
- 53 = Real estate and rental and leasing
- 54 = Professional, scientific and technical services
- 55 = Management of companies and enterprises
- 61 = Education services
- 62 = Health care and social assistance
- 71 =Arts, entertainment, and recreation
- 72 = Accommodation and food services
- 81 =Other services
- 92 = Public administration
- 561 = Administrative and support services

562 = Waste management and remediation services Applies to: Respondents who are not currently enrolled and are employed.

Instrument code: TCURENR = 0 and KDJSTAT = 1

#### **KDSIMJOB**

Held position or similar job

[If text in KDJBTL]

Did you have your current job as a/an [KDJBTL], or a similar job, either before you enrolled at [most recent school] or while you were enrolled there? [else] Did you have your current job, or a similar job, either before you enrolled at [most recent school] or while you were enrolled there?

- 0 = No
- 1 = Yes, I have a similar job to the one I had while enrolled
- 2 = Yes, I have the same job I had while I was enrolled

*Applies to: Respondents who are not currently enrolled and are employed.* 

Instrument code: TCURENR = 0 and KDJSTAT = 1

#### KDCURTYP

*Type of employer* 

Job title: [job title]

How would you describe your current employer?

- 0 =Self employed
- 1 = For-profit
- 2 = Nonprofit or not-for-profit
- 3 = Local government
- 4 =State government
- 5 = Federal government
- 6 = Military (including National Guard)

*Applies to: Respondents who are not currently enrolled and are not employed.* Instrument code: TCURENR = 0 and KDJSTAT = 1

and KDSIMJOB in (0, 1)

#### **KDHOURS**

*Hours worked weekly* [If KDSIMJOB = 2 and KCHOURS ne blank] Earlier, you told us that, while enrolled, you were working [KCHOURS] hours per week in your job as a/an [KCBTL]. On average, how many hours do you work per week in your job now? [else] On average, how many hours do you work per week in

On average, how many hours do you work per week i your job as a/an [occupation]? *Applies to: Respondents who are not currently enrolled.* Instrument code: TCURENR = 0 Recode note: If KDJTAT in (0, 2, 3, 4) then

# **KDERNAMT**

KDHOURS = 0.

Amount earned from job If there is text in KDJBTL] How much do you earn from your job as a/an [KDJBTL]? [else] How much do you earn from your job? Applies to: Respondents who are not currently enrolled. Instrument code: TCURENR = 0 Recode note: If KDJTAT in (0, 2, 3, 4) then KDERNAMT = 0.

#### **KDEARNT**

Time frame for earnings [If there is text in KDJBTL] How much do you earn from your job? 1 = Per year 2 = Per month 3 = Per week

3 = Per week4 = Per hour

Applies to: Respondents who are not currently enrolled and are employed. Instrument code: TCURENR = 0 and KDJSTAT = 1

#### **KDTOTERN**

Total earnings Calculation of KDTOTERN: If KDERNAMT = -9/blank then KDTOTERN = -9/blank If KDEARNT = -9/blank then KDTOTERN = -9/blank If KDEARNT = 1 (per year) then KDTOTERN = KDERNAMT If KDEARNT = 2 (per month) then KDTOTERN = KDERNAMT x 12 If KDEARNT = 3 (per week) then KDTOTERN = KDERNAMT x 52 If KDEARNT = 4 (per hour) then KDTOTERN = KDERNAMT x 2000 Applies to: Respondents who are not currently enrolled. Instrument code: TCURENR = 0 Recode note: If KDJSTAT in (0, 2, 3, 4) then KDTOTERN = 0.

## KDTMPSMY

Date began job [If text in KDJBTL] When did you first start your job as a/an [KDJBTL]? [else] When did you first start your job? Applies to: Respondents who are not currently enrolled and are employed. Instrument code: TCURENR = 0 and KDJSTAT = 1

## KDFIRSTJ

First job after leaving most recent school [If text in KDJBTL] Was your job as a/an [KDJBTL] the first job you had after leaving [most recent school]? [else] Was this job the first job you had after leaving [most recent school]? 0 = No

0 = No1 = Yes

Applies to: Respondents who are not currently enrolled and are not employed at the same job they had while enrolled. Instrument code: TCURENR = 0 and KDJSTAT = 1 and KDSIMJOB in (0, 1)

#### **KDSCHPLC**

School assisted in job placement [If text in KDJBTL] Did [most recent school] help you find your job as a/an [KDJBTL]? [else] Did [most recent school] help you find your job? 0 = No 1 = Yes Applies to: Respondents who are not currently enrolled and are employed.

Instrument code: TCURENR = 0 and KDJSTAT = 1

#### **KDRELMAJ**

Job related to major Would you say your job is related to your major or field of study at [most recent school]?

0 = No

1 = Yes

Applies to: Respondents who are not currently enrolled and are not employed at the same job they had while enrolled and have a major.

Instrument code: TCURENR = 0 and KDJSTAT = 1 and KDSIMJOB in (0, 1) and KCDBLMAJ in (1, 3, -9)

#### **KDRELCRS**

Job related to coursework Would you say your job is related to your coursework at [most recent school]?

0 =No

1 = Yes

Applies to: Respondents who are not currently enrolled, are not employed at the same job they had while enrolled and do not have a major. Instrument code: TCURENR = 0 and KDJSTAT = 1 and KDSIMJOB in (0, 1) and KCDBLMAJ in (0, 2)

#### **KDCONLIC**

Degree required: license [If there is text in KDJBTL] Were any of the following required by your employer as a condition for working as a/an [KDJBTL]? (Please check all that apply.) [else]

Were any of the following required by your employer as a condition for working? (Please check all that apply.)

License

0 = No1 = Yes

Applies to: Respondents who are not currently enrolled and are employed.

Instrument code: TCURENR = 0 and KDJSTAT = 1

#### **KDCONCER**

Degree required: certificate [If there is text in KDJBTL] Were any of the following required by your employer as a condition for working as a/an [KDJBTL]? (Please check all that apply.) [else] Were any of the following required by your employer as a condition for working? (Please check all that apply.) Certificate 0 = No 1 = Yes

*Applies to: Respondents who are not currently enrolled and are employed.* Instrument code: TCURENR = 0 and KDJSTAT = 1

#### **KDCONDEG**

Degree required: BA/ASSOC [If there is text in KDJBTL] Were any of the following required by your employer as a condition for working as a/an [KDJBTL]? (Please check all that apply.) [else] Were any of the following required by your employer as a condition for working? (Please check all that apply.) Degree (bachelor's or associate's degree) 0 = No 1 = YesApplies to: Respondents who are not currently enrolled

*and are employed.* Instrument code: TCURENR = 0 and KDJSTAT = 1

#### **KDCONNON**

Degree required: none [If there is text in KDJBTL] Were any of the following required by your employer as a condition for working as a/an [KDJBTL]? (Please check all that apply.) [else] Were any of the following required by your employer as a condition for working? (Please check all that apply.) None of the above 0 = No 1 = YesApplies to: Respondents who are not currently enrolled and are employed.

Instrument code: TCURENR = 0 and KDJSTAT = 1

#### **KDLICTY2**

License/certificate code-general 1 = Accounting13 = Personal services2 = Agriculture14 = Public safety3 = Arts15 = Real Estate4 = Business16 = Repair5 = Communications17 = Transportation18 =Vendor-specific 6 = Constructionbusiness/computer 7 = Counseling8 = Educationcertification 19 = food services9 = Engineering20 = Law10 = Health99 = Other11 =Insurance 12 = Manufacturing Applies to: Respondents who are not currently enrolled, are employed and were required to have a license/certificate to work. Instrument code: TCURENR = 0 and KDJSTAT = 1 and (KDCONLIC = 1 or KDCONCER = 1) **KDLICTY4** License/certificate code-specific 1 = CPA2 = Auditor3 = Broker

- 3 = Broker
- 4 = Bookkeeping
- 5 = Agriculture
- 6 = Pest control
- 7 =Forestry
- 8 = Wildlife management
- 9 = Professional arts
- 10 = Photography
- 11 = Other
- 12 = Finance
- 13 = Human resources/benefits
- 14 = Management
- 15 = Purchasing
- 16 = Communications
- 17 = Broadcast
- 18 =Architecture
- 19 = Building
- 20 = Welding
- 21 = Other
- 22 = Social Worker
- 23 = Therapist
- 24 = Counselor
- 25 = Elementary/secondary teaching
- 26 = Childcare
- 27 = Teacher aide
- 28 = Library
- 29 = Administration
- 30 = Professional engineer
- 31 =Engineer in training
- 32 = Engineering technician

33 = Medicine34 = Dentistry35 = Pharmacy36 = Chiropractic37 = Optometry38 = Podiatry39 = Registered nursing40 = Licensed practical nursing 41 = Midwiferv42 = Physical therapy43 = EMT/paramedic44 = Medical/dental technician45 = Physical therapy46 = Veterinary medicine 47 = Veterinary technician 48 =Other health 49 =Insurance 50 =Underwriter 51 = Actuary law–attorney 52 = Mediator53 = Paralegal54 = Manufacturing 55 = Cosmetology56 = Barber57 = Massage58 = Fitness/personal training 59 = Other personal services60 = Public safetv61 = Law enforcement62 = Real Estate63 = Automotive mechanic 64 = Heating/air conditioning65 = Electronics66 = Aviation67 = Jewelry/watch/lens/other fine craftsman 68 = Commercial transportation license 69 = Hazardous materials 70 = Xerox copier71 = IBM72 = Microsoft73 = Cisco74 = Other75 = Food service 76 = Attorney99 = OtherApplies to: Respondents who are not currently enrolled, are employed and were required to have a license/certificate to work. Instrument code: TCURENR = 0 and KDJSTAT = 1 and (KDCONLIC = 1 or KDCONCER = 1)

#### **KDWOTR**

Job attainment through training Would you have been able to get your current job without the training and education you have? 0 = No

1 = Yes

Applies to: Respondents who are not currently enrolled and are employed.

Instrument code: TCURENR = 0 and KDJSTAT = 1

#### **KDEMPBEN**

Employer offers benefits [If text in KDJBTL] Does your employer offer health insurance as a benefit in your job as a/an [KDJBTL]? [else] Does your current employer offer health insurance as a benefit?

0 = No

1 = Yes

Applies to: Respondents who are not currently enrolled, employed and are not self employed. Instrument code: TCURENR = 0 and KDJSTAT = 1 and KDCURTYP > 0

#### **KDRELCAR**

*Job related to career goals* Do you consider your current job to be part of a career you are pursuing in your occupation or industry?

0 = No

1 =Yes *Applies to: Respondents who are not currently enrolled and are employed.* Instrument code: TCURENR = 0 and KDJSTAT = 1

#### **KDINTERN**

*Had an internship or practicum* Did you participate in an internship or practicum when you were last enrolled at [most recent school]?

0 = No1 = Yes

Applies to: Respondents who are not currently enrolled and are employed. Instrument code: TCURENR = 0 and KDJSTAT = 1

#### KDSEARCH

Looking for a job Are you looking for a job? 0 = No 1 = Yes Applies to: Respondents who are not currently enrolled and are not employed. Instrument code: TCURENR = 0 and KDJSTAT not in (1, -3) **KDNUMOUT** Number of spells of unemployment [If KDJSTAT=1] Next we'd like to ask you about any spells of unemployment, lasting 3 months or more, that you may have had since you were last enrolled at [most recent school].

How many times have you been unemployed (for a period of at least 3 months) and looking for a job? [If KDJSTAT <> 1]

We'd like to ask you about any spells of unemployment lasting 3 months or more, that you may have had since you were last enrolled at [most recent school]. How many times have you been unemployed (for a period of at least 3 months) and looking for a job? Pops up says: Please verify: You have been unemployed for at least 3 months times?

0 = 0 spells of unemployment 1 = 1 spells of unemployment 2 = 2 spells of unemployment 3 = 3 spells of unemployment 4 = 4 spells of unemployment 5 = 5 spells of unemployment 6 = 6 spells of unemployment 7 = 7 spells of unemployment 8 = 8 spells of unemployment 10 = 10 spells of unemployment Applies to: Respondents who are not currently enrolled.

Instrument code: TCURENR = 0

#### **KDUNTIMY**

Longest spell of unemployment: year What was the longest period of unemployment you have had since you left [most recent school]? Years: Observed range: 1 - 5Applies to: Respondents who are not currently enrolled and had more than one spell of unemployment. Instrument code: TCURENR = 0 and KDNUMONT > 1

#### **KDUNTIMM**

Longest spell of unemployment: months What was the longest period of unemployment you have had since you Left [most recent school]? Months: Observed range: 1 - 11Applies to: Respondents who are not currently enrolled and had more than one spell of unemployment. Instrument code: TCURENR = 0 and KDNUMONT > 1

# Section E: Background

#### KEHISP

Respondent of Hispanic/Latino origin In the next section, we would like to ask some questions about your background. Are you of either Hispanic or Latino origin? 0 = No1 = YesApplies to: All respondents

#### **KEHISA-KEHISD**

Are you of... (Please check all that apply.) 0 = No 1 = Yes **KEHISA**—Cuban decent **KEHISB**—Mexican-American, or Chicano descent **KEHISC**—Puerto Rican descent **KEHISD**—Some other Spanish, Hispanic or Latino origin 0 = No 1 = Yes Applies to: Respondents of Hispanic or Latino origin. Instrument code: KEHISP = 1

#### KERACEA-KERACEE

What is your race? (Please check one or more.) 0 = No 1 = Yes **KERACEA**—White **KERACEB**—Black or African American **KERACED**—American Indian or Alaskan Native **KERACEE**—Native Hawaiian or other Pacific Islander *Applies to: All respondents.* 

#### **KEUSBORN**

Respondent born in the U.S. Were you born in the United States? 0 = No 1 = Yes Applies to: All respondents.

#### KECITZN

Citizenship status

Are you a U.S. citizen?

- 1 = Yes
- 2 = No Resident alien, permanent resident, or other eligible non-citizen; hold a temporary, resident's card
- 3 = No Student visa, in the country on an F1 or F2 visa, or on a J1 or J2 exchange visitor visa Applies to: All respondents.

Recode note: If KEUSBORN = 1 then KECITZN = 1.

# **KEVOTE**

Registered to vote Are you registered to vote in U.S. elections? 0 = No1 = YesApplies to: Respondents age 18 and over. Instrument code: TAGE > 17 Recode note: If KECITZN > 1 then KEVOTE = 0.

#### KEPRVST

Vote in last presidential election Did you vote in the last presidential election? 0 = No 1 = Yes Applies to: US citizens who are registered to vote. Instrument code: KEVOTE in (1, -9) and TAGE > 17

# KEMARR

Current marital status What is your current marital status? 1 = Single, never married 2 = Married 3 = Separated 4 = Divorced 5 = Widowed Applies to: All respondents KEPARST Parent's marital status What is your parents'/guardians' marital status? 1 = Married/remarried

- 2 = Single
- 3 = Divorced/separated
- 4 = Widowed

Applies to: Respondents less than 24 years of age with parents.

Instrument code: (TAGE < 24) and (KCPRPAF = 0 and KCPAF2 = 0)

#### **KEPARINC**

Parents income in 2004 What was your parents'/guardians'/income in calendar year 2004?

1 =Under \$30,000

- 2 = \$30,000 to \$59,999
- 3 = \$60,000 to \$89,999
- 4 = \$90,000 and above
- 5 = Don't know

*Applies to: Respondents less than 24 years of age with parents.* 

Instrument code: (TAGE < 24) and (KCPRPAF = 0) and KCPAF2 = 0

#### **KESIBCOL**

Siblings in college Do you have any brothers or sisters enrolled in college or in a vocational/trade school now?

0 = No

1 = Yes

Applies to: Respondents less than 24 years of age. Instrument code: TAGE < 24

#### KESIBCL

Siblings in college before respondent Did any of your brothers or sisters go to college or to a vocational/trade school before you did?

0 = No

1 = Yes

*Applies to: Respondents less than 24 years of age.* Instrument code: TAGE < 24

#### **KEHOUSC**

Number in household How many people are currently living in your household not including [KEMARR = 2] yourself or your spouse? / [else] yourself? By household, I mean the place you live when you're not in school. Observed range: 1 – 20 Applies to: All respondents.

#### **KEDEPS**

Has dependent children [If KEMARR = 2] Do you or your spouse have any children that you support financially? [If KEMARR  $\leq 2$ ] Do you have any children that you support financially? 0 = No 1 = YesApplies to: All respondents.

#### **KEDEP2**

Number of dependent children How many? Observed range: 1-8Applies to: All respondents. Recode note: if KEDEPS = 0 then KEDEP2 = 0.

#### KEDAGE

Age of youngest dependent child [If KEDEP2 GT 1] What is the age of your youngest child? [else] How old is your child? [KEDEP2 GT 1] 0 = Less than one year of age Applies to: Respondents with at least one dependent child. Instrument code: KEDEPS > 0

#### KEINCOM

*Earnings in 2004* What was your income from all sources (including income from work, investment income, alimony, etc) prior to taxes and deductions for calendar year 2004? [If KEMARR=(2-5) (Please exclude your spouse's income.)]

1 = No income 2 = Less than \$1,000 3 = \$1,000-\$2,499 4 = \$2,500-\$4,999 5 = \$5,000-\$9,999 6 = \$10,000-\$14,999 7 = \$15,000-19,999 8 = \$20,000-\$29,999 9 = \$30,000-\$49,999 10 = \$50,000 and above *Applies to: All respondents.* 

#### KEINCSP

*Spouse's earnings in 2004* How much would you estimate your spouse earned from all sources prior to taxes and deductions in calendar year 2004?

1 = No income 2 = Less than \$1,000 3 = \$1,000-\$2,499 4 = \$2,500-\$4,999 5 = \$5,000-\$9,999 6 = \$10,000-\$14,999 7 = \$15,000-19,999 8 = \$20,000-\$29,999 9 = \$30,000-\$49,999 10 = \$50,000 and above *Applies to: Married respondents* Instrument code: KEMARR = 2 **KEUNTAX**  Received: untaxed benefits in 2004 [If KEMARR = 2 then] In 2004, did you or your spouse receive any untaxed income or Benefits, such as TANF (AFDC), Social Security, worker's compensation, Disability payments, or child support? [else] In 2004, did you receive any untaxed income or benefits, such as TANF (AFDC), Social Security, worker's compensation, disability payments, food stamps, or child support? 0 = No1 = Yes

Applies to: All respondents.

#### KETANF, KESOCSEC, KEWRKCMP, KEDISAB, KESTMPS, KECHILD, KETAXTYX

[If KEMARR = 2 then] Which if the following did you or your spouse receive in 2004? (Please check all that apply.) [else] Which of the following did you receive in 2004? (Please check all that apply.) 0 = No

0 = NO
1 = Yes
KETANF TANF (AFDC)
KESOCSEC—Social Security benefits
KEWRKCMP—worker's compensation
KEDISAB—Disability payments
KESTMPS—Food stamps
KECHILD—Child support
KETAXTYX—None of the above
Applies to: Respondents who received untaxed benefits.
Instrument code: KEUNTAX > 0

#### **KEHOUSE**

Own home or pay rent Do you own a home or are you paying rent? 0 = Neither 1 = Own home (or pay mortgage) 2 = Pay rent Applies to: Respondents who do not live on a college campus. Instrument code: KESCHRES in (2, 3)

#### KEMTGAMT

Monthly rent or mortgage payment amount How much is your monthly mortgage or rent payment? Applies to: Respondents who do not live on a college campus.

Instrument code: KESCHRES in (2, 3)

Recode note: If KEHOUSE = 0 then KEMTGAMT = 0.

#### **KECARLON**

Have a car payment Do you make loan or lease payments for a car, truck, motorcycle, or other vehicle? 0 = No

1 = Yes Applies to: All Respondents.

## KECARAMT

*Car payment amount* How much do you pay for your auto loan or lease each month? *Applies to: All respondents.* Recode note: If KECARLON = 0 then KECARAMT = 0

#### **KENUMCRD**

Number of credit cards in own name How many credit cards do you have in your own name that are billed to you? Observed range: 1 – 18 Applies to: All respondents.

# KEPAYOFF

Payoff or carry credit balance [If KENUMCRD=1] Do you usually pay off your credit card balance each month, or carry the balance over from month to month? [else] Do you usually pay off your credit card balances each month, or carry Balances over from month to month? 1 = Pay off balances

2 = Carry balances *Applies to: Respondents with credit card(s).* Instrument code: KENUMCRD > 0

#### KECRDBAL

Balance due on all credit cards [If KENUMCRD=1] What was the balance on your credit card according to your last statement? [else] What was the balance of all your credit cards combined according to your last statements? Applies to: Respondents with credit card(s). Instrument code: KENUMCRD > 0 Recode note: If KEPAYOFF = 1 then KECRDBAL = 0.

#### KESPLV

Spouse's education level

What is your spouse's highest level of education?

- 1 = Did not complete high school
- 2 = High school diploma or equivalent
- 3 = Vocational/technical training
- 4 = Less than 2 years of college
- 5 =Associate's degree
- 6 = 2 or more years of college but no degree
- 7 = Bachelor's degree
- 8 = Master's degree or equivalent
- 9 = Professional degree (only includes the following degree programs: chiropractic, dentistry, law, medicine, optometry, osteopathic medicine, pharmacy, podiatry, divinity/theology, or veterinary medicine)
- 10 = Doctoral degree (PhD, EdD, etc) or equivalent 11 = Don't know

*Applies to: Married respondents.* Instrument code: KEMARR = 2

#### **KESPCOL**

Spouse in college Did your spouse attend college or graduate school during the 0 = No 1 = Yes, full-time 2 = Yes, part-time Applies to: Married respondents. Instrument code: KEMARR = 2

#### KESPLN

Spouse's student loans Does your spouse currently have student loans? 0 = No1 = YesApplies to: Married respondents. Instrument code: KEMARR = 2

#### **KESPAMT**

Spouse's student loan amount What is the current amount of your spouse's student loans? Applies to: Married respondents. Instrument code: KEMARR = 2 Recode note: If KESPLN = 0 then KESPAMT = 0.

#### KESPLNPY

Spouse's monthly payment of student loans What are the monthly payments of your spouse's student loans? Applies to: Married respondents. Instrument code: KEMARR = 2 Recode note: If KESPLN = 0 then KESPAMT = 0. **KECOMSRV** Community service/volunteer in last year

# Have you performed any community service or

volunteer work in the

last 12 months?

Please do not include charitable donations (such as food, clothing,

money, etc.), paid community service, or court-ordered service?

0 = No

1 = Yes Applies to: All respondents.

#### **KEVLTA-KEVLTG, KEVLTX**

What type of community service or volunteer work did you perform?

(Please check all that apply.)

- 0 = No
- 1 = Yes
  - **KEVLTA**—Tutoring, other education-related work with kids

**KEVLTB**—Other work with kids (coaching, sports, Big Brother/Sister. etc.)

**KEVLTC**—Fundraising (political and non-political)

KEVLTD—Homeless shelter/soup kitchen

**KEVLTE**—Neighborhood improvement/cleanup/Habitat for Humanity

**KEVLTF**—Health services/hospital, nursing home, group home

**KEVLTG**—Service to the church **KEVLTX**—Other

Applies to: Respondents who volunteered in the past 12 months.

Instrument code: KECOMSRV = 1

#### **KEVLHRS**

Number of hours volunteered per month On average, how many hours did you volunteer more than one time in the past 12 months? Hours Applies to: Respondents who volunteered more than one time in the past 12 months. Instrument code: KECOMSRV = 1 and KEVLONE = 0

#### **KEVLONE**

One time volunteer event On average, how many hours did you volunteer each month during the last year?

One time event

0 = No

1 = Yes

Applies to: Respondents who volunteered in the past 12 months.

Instrument code: KECOMSRV = 1 Recode note: If KEVLHRS > 0 then KEVLONE = 0.

#### **KESCHVA-KESCHVC, KESCHVX**

How did you become involved in your community service or volunteer work?

(Please check all that apply.)

0 = No

1 = Yes

- **KESCHVA**—It was a school requirement **KESCHVB**—I participated through my fraternity, sorority, or another campus organization
- **KESCHVC**—I was asked to participate by a faculty member or another student

KESCHVX—Other

*Applies to: Respondents who volunteered in the past 12 months.* 

Instrument code: KECOMSRV = 1

#### KERTSVA-KERTSVH

Please indicate whether you strongly agree, agree, disagree, or strongly disagree with the following statements concerning your community service or volunteer work activities. If the item does not apply to your situation, choose "not applicable"

- 1 = Strongly Agree
- 2 = Agree
- 3 = Disagree
- 4 = Strongly Disagree
- 5 = Not Applicable
  - **KERTSVA**—It helped me choose a career
  - **KERTSVB**—It directed me to additional training and education
  - **KERTSVC**—It provided networking opportunities
  - **KERTSVD**—It revealed how to apply my knowledge, skills, and/or interests to real world experience
  - **KERTSVE**—It expanded my skills (leadership, communication, etc.)
  - **KERTSVF**—It's and important part/addition to my resume

**KERTSVG**—It helped me obtain an internship or full-time job, either directly or indirectly

**KERTSVH**—It clarified my choice of majors Applies to: Respondents who volunteered in the past 12 months.

Instrument code: KECOMSRV = 1

#### **KEDISSEN**

*Disability: long-lasting sensory condition* The next few questions will help us better understand the educational services available for people with disabilities.

Do you have a long-lasting condition (6 months or more) such as Blindness, deafness, or a severe vision or hearing impairment?

0 = No

1 = Yes

Applies to: All respondents.

#### **KEDISMOB**

*Disability: condition that limits physical activities* Do you have a long-lasting (6 months or more) condition that substantially limits one or more basic physical activities such as walking, climbing stairs, reaching, lifting, or carrying?

0 = No

1 = Yes

Applies to: All respondents.

#### **KEDISOTH**

*Disability: other condition lasting six months or more* Excluding any disabilities already mentioned, do you have any other physical, mental, emotional, or learning condition that has lasted six months or more? (By this we mean any condition that limits your ability to learn, Remember, or concentrate; to dress, bathe, or get around the house; or to get to school, around campus, or to work.)

0 = No1 = Yes

Applies to: All respondents.

#### **KEHIGHED**

Highest education level expected

What is the highest level of education you ever expect to complete?

- 1 = Bachelor's degree -4 year program
- 2 =Associate's degree
- 3 = Undergraduate certificate or diploma (occupational or technical program)
- 4 = No degree or certificate expected
- 5 = Professional degree (only includes the following programs: chiropractic, dentistry, law, medicine, optometry, osteopathic medicine, pharmacy, podiatry, divinity, theology, or veterinary medicine)
- 6 = Master's degree
- 7 = Doctoral degree
- 8 = Post-baccalaureate certificate
- 10 = Post-master's certificate
- 12 = Bachelor's degree -5 year program

Applies to: All respondents.

#### KEPLNTCH

*Plan on teaching K-12* Do you plan on becoming a teacher at the K-12 (kindergarten through grade 12) level?

- 1 = Definitely yes
- 2 =Probably yes
- 3 =Probably not

4 = Definitely not Applies to: All respondents.

#### KEPLINF KEWLOFF KESTEADY KELEADR KECLSFAM KEAREA KELEISUR KEKIDS KEIMPNON

Please indicate which of the following personal goals are very important to you. (Please check all that apply.) 0 = No

1 = Yes

KEPLINF—Influencing the political structure KEWLOFF—Being very well-off financially KESTEADY—Being able to find steady work KELEADR—Being a leader in the community KECLSFAM—Living close to parents and

relatives

- **KEAREA**—Getting away from the area where you grew up
- KELEISUR—Having leisure time to enjoy interests
- KEKIDS—Having children
- **KEIMPNON**—None of the above

Applies to: All respondents.

# Appendix F Facsimile of Reinterview Data Collection Instrument

Section B: History	F-3
Section C: Characteristics	F-5
Section D: Employment	F-9
Section E: Background	F-11

# **Section B: History**

#### **KBCNT01 and R KBCNT01**

Taken break from school 1 of more than 4 months [If (y baseyr = 1 and y ftbqst = 1) or y baseyr = 0 then] if KBSTLENR = 1 then Since July 2002, have you taken summers and school breaks? else if KBSTLENR = 0 then Since July 2002, had you taken off more than 4 months from [KBSCH01] other than for summers and school breaks? else Since July 2002, did you take off more than 4 months from [KBSCH01] other than for summers and school breaks? end if [ELSE] if KBSTLENR = 1 then Since July 2003, have you taken off more than 4 months from [KBSCH01] other than for summers and school breaks? elseif KBSTLENR = 0Since July 2003, had you taken off more than 4 months from [KBSCH01] other than for summers and school breaks? else Since July 2003, did you take off more than 4 months from [KBSCH01] other than for summers and school breaks? end if end if 0 = No1 = YesApplies to: All respondents.

# Section C: Characteristics

#### KCDBLMAJ and R KCDBLMAJ

Major declared/undeclared [TCURENR=1] Have vou declared a major vet at [KBMRSCH1?

[TCURENR =0] Had you already declared a major when you were last enrolled at [KBMRSCH]?

0 = Not in a degree program

1 =Yes, I have/had declared a major

2 = No, I have/had not declared a major yet

3 =Yes, I have/had declared a double major

*Applies to: Respondents who have been enrolled since* the base year.

Instrument code: KBSTLENR not in (2,-9) and **KBANY** 

not in (0,-9)

#### KCMAJ1C2 and R KCMAJ1C2

Primary major - general category

- 1 = Agriculture/natural resources/related
- 2 = Architecture and related services
- 3 =Area/ethnic/cultural/gender studies
- 4 = Arts-visual and performing
- 5 = Biological and biochemical sciences
- 6 = Business/management/marketing/related

7 = Communication/journalism/comm. tech

- 8 = Computer/info sciences/support tech
- 9 =Construction trades
- 10 = Education
- 11 = Engineering technologies/technicians
- 12 = English language and literature/letters
- 13 = Family/consumer sciences, human sciences
- 14 = Foreign languages/literature/linguistics
- 15 = Health professions and studies
- 16 = Legal professions and studies
- 17 = Library science
- 18 = Mathematics and statistics
- 19 = Mechanical/repair technologies/techs
- 20 = Multi/interdisciplinary studies
- 21 = Parks/recreation/leisure/fitness studies
- 22 = Precision production
- 23 = Personal and culinary services
- 24 = Philosophy, religion & theology
- 25 = Physical sciences
- 26 = Psychology
- 27 = Public administration/social services
- 28 = Science technologies/technicians
- 29 = Security & protective services
- 30 = Social sciences and history (except psychology)
- 31 = Transportation & materials moving
- 32 = Other

98 = Not in a degree program99 = UndeclaredApplies to: Respondents who have been enrolled since the base year. Instrument code: KBSTLENR not in (2,-9) and KBANY not in (0, -9)If KCDG in (4, 9) then KCMAJ1C2 = 98.

#### KCMAJ1C4 and R KCMAJ1C4

Primary major - specific category 98 = Not in a degree program99 = Undeclared101 =Agricultural and related sciences 102 = Natural resources and conservation 201 = Architecture and related sciences 301 = Area/ethnic/cultural/gender studies 401 = Art history, criticism and conservation 402 = Design & applied arts403 = Drama/theatre arts and stagecraft404 = Fine and studio art 405 = Music406 = Music history, literature, and theory 407 = Visual and performing arts, other 408 =Commercial and advertising art 409 = Dance501 = biochem/biophysics/molecular biology 502 = Botany/plant biology 503 = Genetics504 = Microbiological sciences & immunology 505 = Physiology, pathology & related sciences 506 = Zoology/animal biology 507 = Biological and biomedical sciences, other 601 = Accounting and related services 602 = Business admin/management/operations 603 = Business operations support/assistance 604 = Finance/financial management services 605 = Human resources management and services 606 = Marketing

- 607 = Business/mgt/marketing/related. Other
- 608 = Management information systems/services
- 701 = Communication/journalism/related pgms
- 702 =Communication technologies
- 801 = Computer/info tech administration/mgmt
- 802 = Computer programming
- 803 =Computer science
- 804 = Computer software and media applications
- 805 = Computer systems analysis
- 806 = Computer systems networking/telecom
- 807 = Data entry/microcomputer applications
- 808 = Data processing

809 = Information science/studies 810 =Computer/info sci/support svcs, other 901 = Construction trades1001 = Curriculum and instruction 1002 = Educational/administration/supervision 1003 = Educational/instructional media design 1004 = Special education and teaching 1005 = Student counseling/personnel services 1006 = Education, other1007 = Early childhood education and teaching 1008 = Elementary education and teaching 1009 = Secondary education and teaching 1010 = Adult and continuing education/teaching 1011 = Teacher ed: specific levels. Other 1012 = Teacher ed: specific subject areas 1013 = Bilingual & multicultural education 1014 = Ed assessment 1015 = Higher education 1101 = Biomedical/medical engineering 1102 = Chemical engineering1103 =Civil engineering 1104 = Computer engineering 1105 = Electrical/electronics/comms engineering 1106 = Engineeringtechnologies/technicians 1107 =Environmental/environmental health eng 1108 = Mechanical engineering 1109 =Engineering, other 1201 = English language and literature/letters 1301 = Family/consumer sciences, human sciences 1401 = Foreign languages/literature/linguistics 1501 = Alternative/complementary medicine/sys 1502 = Chiropractic1503 = Clinical/medical lab sciences/allied 1504 = Dental support services/allied 1505 = Dentistrv1506 = Health & medical administrative services 1507 = Health/medical services/allied health 1508 = Health/medical technicians/technologists 1509 = Medicine, including psychiatry 1510 = Mental/social health services and allied 1511 = Nursing1512 = Optometry1513 = Osteopathic medicine/osteopathy 1514 = Pharmacy/pharmaceutical sciences/admin 1515 = Podiatric medicine/podiatry 1516 =Public health 1517 = Rehabilitation & therapeutic professions 99. 1518 = Veterinary medicine 1519 = Health/related clinical services, other 1601 = Law1602 = Legal support services1603 = Legal professions and studies, other

1701 = Library science

1801 = Mathematics1802 =Statistics 1901 = Mechanical/repair technologies/techs 2001 = Multi/interdisciplinary studies 2101 = Parks, recreation and leisure studies 2102 = Health and physical education /fitness 2201 = Precision production 2301 = Culinary arts and related services 2302 = Personal services, other 2401 = Philosophy2402 = Religion/religious studies 2403 = Theology2501 = Astronomy & astrophysics 2502 = Atmospheric sciences and meteorology 2503 = Chemistry2504 = Geological & earth sciences/geosciences2505 = Physics2506 = Physical sciences, other 2601 = Behavioral psychology 2602 = Clinical psychology2603 = Education/school psychology 2604 = Psychology, other2701 = Public administration 2702 =Social work 2703 = Public administration & social svcs other 2801 = Science technologies/technicians 2901 = Corrections2902 = Criminal justice 2903 = Fire protection 3001 = Anthropology (except psychology) 3002 =Archeology 3003 = Criminology3004 = Demography & population3005 = Economics3006 = Geography & cartography 3007 = History3008 = International relations & affairs 3009 = Political science & government 3010 =Sociology 3011 = Urban studies/affairs 3012 = Social sciences, other 3101 = Transportation & materials moving 3201 = OtherApplies to: Respondents who have enrolled since the base year. Instrument code: KBSTLENR not in (2, -9) and KBANY not in (0, -9)Recode note: If KCDBLMAJ = 2 then KCMAJ1C4 = If KCDG in (4, 9) then KCMAJ1C4 = 98.

#### KCMAJCHG and R\_KCMAJCHG

Frequency of formal changes in major

[TCURENR=1]

Since declaring your major the first time, how many times have you formally change your major since enrolling at [KBMRSCH]?

[TCURENR=0]

Since declaring your major the first time, how many times did you formally change your major while you were enrolled at [KBMRSCH]?

0 = Never

1 = One time

2 = More than one time

Applies to Respondents who have been enrolled since the base year and declared at least one major. Instrument code: KBSTLENR not in (2, -9) and KBANY not in (0, -9) and KCDBLMAJ in (1, 3, -9)

## KCNUMJOB and R\_ KCNUMJOB

Number of jobs during academic year [TCURENR=1]

The next few questions focus on any jobs you have for pay while enrolled at [most recent school]. How many jobs were you working during your most recent term there?

[TCURENR=0]

The next few questions focus on any jobs you had for pay during your last term of enrollment at [at most recent school].

How many jobs did you have at that time? job(s)

0 = I did work for pay

1 = I worked one job at a time

2 = I usually worked more than one job at the same time

Applies to: Respondents who have been enrolled since the base year.

Instrument code: KBSTLENR not in (2, -9) and KBANY not in (0, -9)

#### KCERNAMT and R\_ KCERNAMT

Amount earned during school year

[KCNUMJOB=1 and TCURENR=1]

How much have you earned from your job during the 2004-2005 school year? Please exclude summer employment unless you were enrolled and working during the summer.

[KCNUMJOB gt 1 and TCURENR=1]

How much have you earned from all your jobs during the 2004-2005 school year? Please exclude summer employment unless you were enrolled and working during the summer.

[KCNUMJOB=1 and TCURENR=0]

How much did you earn from all your jobs you held during the last school year in which you were enrolled at [most recent school]?

Please exclude summer employment unless you were enrolled and working during the summer.

[KCNUMJOB gt 1 and TCURENR=0]

How much did you earn from all the jobs held during the last school year in which you were enrolled at [most recent school]?

Please exclude summer employment unless you were enrolled and working during the summer.

Applies to: Respondents who have been enrolled since the base year.

Instrument code: KBSTLENR not in (2, -9) and KBANY not

in (0, -9)

Recode note: If KCNUMJOB = 0 then KCERNAMT = 0.

# KCEARNT and R\_KCEARNT

*Time frame for school year earnings* [KCNUMJOB=1 and TCURENR=1] How much have you earned from your job during the 2004-2005 school year? Please exclude summer employment unless you were enrolled and working during the summer.

[KCNUMJOB gt 1 and TCURENR=1]

How much have you earned from all your jobs during the 2004-2005 school year? Please exclude summer employment unless you were enrolled and working during the summer.

[KCNUMJOB=1 and TCURENR=0]

How much did you earn from all your jobs you held during the last school year in which you were enrolled at [most recent school]?

Please exclude summer employment unless you were enrolled and working during the summer.

[KCNUMJOB gt 1 and TCURENR=0]

How much did you earn from all the jobs held during the last school year in which you were enrolled at [most recent school]?

Please exclude summer employment unless you were enrolled and working during the summer.

- 1 = For the entire school year
- 2 = Per term/semester
- 3 = Per month
- 4 = Per week
- 5 = Per hour

Applies to: Respondents who have been enrolled since the base year

and were employed.

Instrument code: KBSTLENR not in (2, -9) and KBANY not

in (0, -9) and KCNUMJOB > 0

#### KCPRPAA and R\_KCPARPAA– KCPRPAB and R\_KCPARPAB KCPAF2 and R KCPAF2

[TCURENR=1] Which of the following do your parents/guardians help you pay? (Please check all that apply.) [TCURENR=0] Which of the following did your parents/guardians help you pay when you were last enrolled at [most recent school]? (Please check all that apply.) 0 = No1 = YesKCPRPAA and R\_KCPARPAA—Tuition and fees KCPRPAB and R KCPARPAB—Other educational expenses such as books and supplies KCPRPAC and R KCPARPAC—Housing costs, including utilities KCPRPAD and R KCPARPAD—Other living expenses such as food (meal plan) and transportation KCPRPAE and R KCPARPAE—None of the above - no financial assistance from parents KCPAF2 and R KCPAF2—None of the above - both parents/guardians were deceased Applies to: Respondents under the age of 30 with parents who have been enrolled since the base year. Instrument code: TAGE < 30 and KCPRPAF = 0 and **KBSTLENR** not in (2, -9) and KBANY not in (0, -9)

# **Section D: Employment**

#### KDOC2C2 and R\_KDOC2C2

Occupation general category

- 11 = Management Occupations
- 13 = Business and Financial Operations Occupations
- 15 = Computer and Mathematical Occupations
- 17 = Architecture and Engineering Occupations
- 19 = Life, Physical and Social Science Occupations
- 21 = Community and Social Services Occupations
- 23 = Legal Occupations
- 25 = Education, Training, and Library Occupations
- 27 = Arts, Design, Entertainment, Sports, and Media Occupations
- 29 = Healthcare Practitioners and Technical Occupations
- 31 = Healthcare Support Occupations
- 33 = Protective Service Occupations
- 35 = Food Preparations and Serving Related Occupations
- 37 = Building and Grounds Cleaning and Maintenance Occupations
- 39 = Personal Care and Service Occupations
- 41 = Sales and Related Occupations
- 43 = Office and Administrative Support Occupations
- 45 = Farming, Fishing, and Forestry Occupations
- 47 =Construction and Extraction Occupations
- 49 = Installation, Maintenance, and Repair Occupations
- 51 = Production Occupations
- 53 = Transportation and Material Moving Occupations
- 55 = Military Specific Occupations

Applies to: Respondents who are not currently enrolled and are employed.

Instrument code: TCURENR = 0 and KDJSTAT = 1

# KCDINDCD and R\_KDINDCD

- Industry coder
- Occupation:

Industry:

Please fine the best category to describe the industry in which you work.

- 11 = Agriculture, forestry, fishing and hunting
- 21 = Mining
- 22 = Utilities
- 23 = Construction
- 31 = Manufacturing
- 42 = Wholesale trade
- 44 = Retail trade
- 48 = Transportation and warehousing
- 51 = Information
- 52 = Finance and Insurance
- 53 = Real estate and rental and leasing
- 54 = Professional, scientific and technical services
- 55 = Management of companies and enterprises
- 61 = Education services
- 62 = Health care and social assistance
- 71 =Arts, entertainment, and recreation
- 72 = Accommodation and food services
- 81 = Other services
- 92 = Public administration
- 561 = Administrative and support services
- 562 = Waste management and remediation services

Applies to: Respondents who are not currently enrolled and are employed.

Instrument code: TCURENR = 0 and KDJSTAT = 1

#### KDCONLIC and R\_ KDCONLIC

Degree required: license [If there is text in KDJBTL] Were any of the following required by your employer as a condition for working as a/an [KDJBTL]? (Please check all that apply.) [else] Were any of the following required by your employer as a condition for working? (Please check all that apply.) License 0 = No 1 = YesApplies to: Respondents who are not currently enrolled and are employed. Instrument code: TCURENR = 0 and KDJSTAT = 1

#### KDCONCER and R\_ KDCONCER

Degree required: certificate [If there is text in KDJBTL] Were any of the following required by your employer as a condition for working as a/an [KDJBTL]? (Please check all that apply.) [else] Were any of the following required by your employer as a condition for working? (Please check all that apply.) Certificate 0 = No 1 = YesApplies to: Respondents who are not currently enrolled and are employed.

Instrument code: TCURENR = 0 and KDJSTAT = 1

#### KDCONDEG and R KDCONDEG

Degree required: BA/ASSOC[If there is text in KDJBTL] Were any of the following required by your employer as a condition for working as a/an [KDJBTL]? (Please check all that apply.) [else] Were any of the following required by your employer as a condition for working? (Please check all that apply.) Degree (bachelor's or associate's degree) 0 = No1 = Yes

*Applies to: Respondents who are not currently enrolled and are employed.* Instrument code: TCURENR = 0 and KDJSTAT = 1

#### KDCONNON and R\_ KDCONNON

Degree required: none [If there is text in KDJBTL] Were any of the following required by your employer as a condition for working as a/an [KDJBTL]? (Please check all that apply.) [else] Were any of the following required by your employer as a condition for working? (Please check all that apply.) None of the above 0 = No 1 = YesApplies to: Respondents who are not currently enrolled and are employed.

Instrument code: TCURENR = 0 and KDJSTAT = 1

# Section E: Background

#### **KEUSBORN and R\_KEUSEBORN**

Respondent born in the U.S. Were you born in the United States? 0 = No 1 = Yes Applies to: All respondents.

#### KEHOUSC and R\_ KEHOUSC

Number in household How many people are currently living in your household not including [KEMARR = 2] yourself or your spouse? / [else] yourself? By household, I mean the place you live when you're not in school. Observed range: 1 – 20 Applies to: All respondents.

#### KEINCOM and R\_KEINCOM

Earnings in 2004

What was your income from all sources (including income from work, investment income, alimony, etc) prior to taxes and deductions for calendar year 2004? [If KEMARR=(2-5) (Please exclude your spouse's income.)]

1 = No income 2 = Less than \$1,000 3 = \$1,000-\$2,499 4 = \$2,500-\$4,999 5 = \$5,000-\$9,999 6 = \$10,000-\$14,999 7 = \$15,000-19,999 8 = \$20,000-\$29,999 9 = \$30,000-\$49,999 10 = \$50,000 and above Applies to: All respondents.

# KECOMSRV and R\_KECOMSRV

*Community service/volunteer in last year* Have you performed any community service or volunteer work in the last 12 months? Please do not include charitable donations (such as food, clothing, money, etc.), paid community service, or court-ordered service?

```
0 = No
1 = Yes
Applies to: All respondents.
```

## KERTSVA and R\_ KERTSVCA-KERTSVH and R\_ KERTSVCH

Please indicate whether you strongly agree, agree, disagree, or strongly disagree with the following statements concerning your community service or volunteer work activities. If the item does not apply to your situation, choose "not applicable" It helped me choose a career

elped me choose a call  $1 - \Omega$ 

- 1 =Strongly Agree
- 2 = Agree
- 3 = Disagree
- 4 = Strongly Disagree
- 5 = Not Applicable
  - **KERTSVA and R\_ KERTSVCA**—Rate volunteer: career choice
  - **KERTSVB and R\_ KERTSVCB**—Rate volunteer: additional education

KERTSVC and R\_KERTSVCC—Rate volunteer: networking

**KERTSVD and R\_KERTSVCD**—Rate volunteer: apply my skills to the real world

**KERTSVE and R\_KERTSVCE**—Rate volunteer: skill expansion

**KERTSVF and R\_ KERTSVCF**—Rate volunteer: resume

**KERTSVG and R\_ KERTSVCG**—Rate volunteer: obtain job

**KERTSVH and R\_ KERTSVCH**—*Rate* volunteer: choice of majors Applies to: Respondents who volunteered in the past 12

months.

Instrument code: KECOMSRV = 1

#### **KEPLNTCH and R\_KEPLNTCH**

Plan on teaching K-12 Do you plan on becoming a teacher at the K-12 (kindergarten through grade 12) level? 1 = Definitely yes 2 = Probably yes 3 = Probably not 4 = Definitely not Applies to: All respondents.