

FPDS-NG Federal Procurement Report FY 2006

Section I

Total Federal Views

Table of Contents

Forward

Section I: Total Federal Views

Procurement History by Quarter Actions

Procurement History by Quarter Dollars

Small Business Ownership Report by Ethnic Group

Small Business Ownership Report by Type of Contractor

Preference Goaling Achievements Report on Method of Awards Small Business

Preference Goaling Achievements Report on Method of Awards – Small Disadvantaged Business

Federal Contract Actions and Dollars by Executive Department and Agency

Contract Actions by Dollar Value

Contract Dollars by Executive Dept and Agencies Bar Graphs - Civilian and Defense

Procurements Performed Outside U.S.

Research and Development Summary by R&D Category – Actions and Dollars

Other Services and Construction Summary by Service Category

Supplies and Equipment Summary by PSC

NAICS Summary by NAICS Code

Small Business Goaling Report

Appendix

FEDERAL PROCUREMENT DATA SYSTEM - NEXT GENERATION

FOREWARD

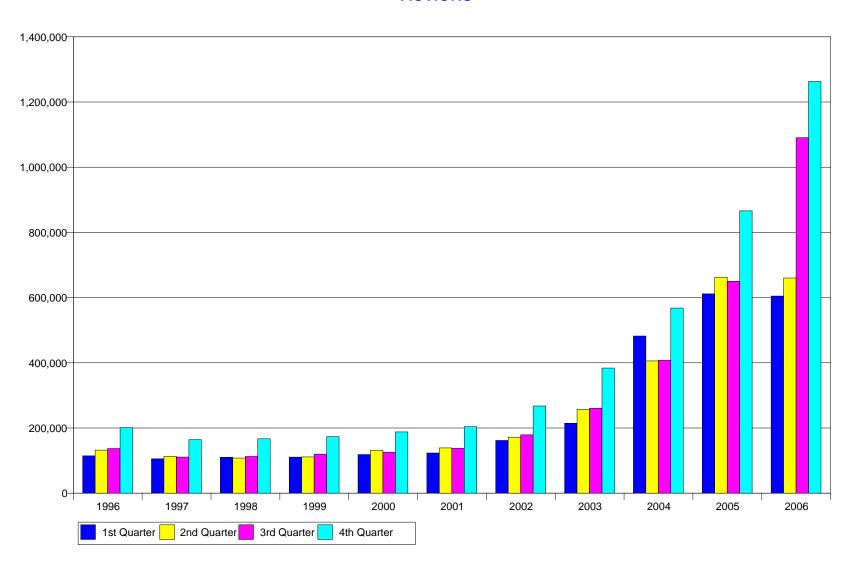
Public Law 93-400 requires that the Office of Management and Budget (OMB), Office of Federal Procurement Policy (OFPP), "...establish a system for collecting, developing, and disseminating the procurement data which takes into account the needs of the Congress, the executive branch, and the public sector." Under the guidance of OFPP, design of the Federal Procurement Data System (FPDS) was completed in early 1978 and data collection began October 1, 1978. The Federal Procurement Data Center provides a central point to respond to the requirements of the legislative, executive, and judicial branches of the Government as well as the private sector.

Beginning October 1, 2003 Global Computer Enterprises, Inc. became the owner and operator of the Federal Procurement Data System – Next Generation (FPDS-NG) for FY 2004 data and subsequent fiscal years. Historically the Federal Procurement Data Center produced reports that examined the various aspects and impacts of the Federal acquisition process. Now this information is available through the enhanced reporting capabilities of the FPDS-NG. This data can be used for geographical analysis, market analysis, and analysis of the impact of congressional and presidential initiatives in socio-economic areas such as small business. The data is also a reliable basis for measuring and assessing the impact of the Federal acquisition policy and management improvement.

Special reports to meet specific data requirements are available through GCE's reporting system. Basic acquisition data will be published electronically each fiscal year providing the same types of data available in past years through the Federal Procurement Report. Reports are available on GCE's Web Site https://www.fpds.gov.

Federal Procurement Data System - Next Generation FEDERAL PROCUREMENT HISTORY BY QUARTER Actions Reported Individually Fiscal Year 1996 To Fiscal Year 2006

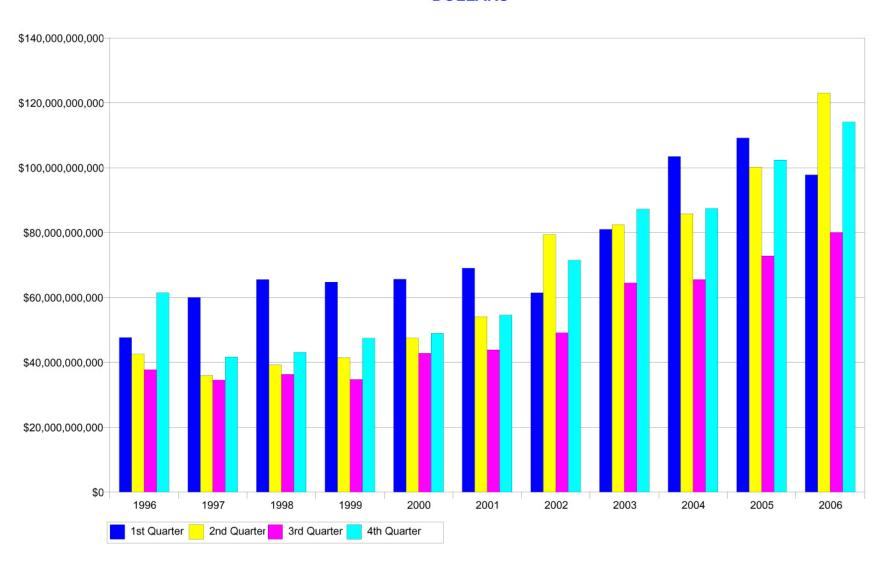
ACTIONS



Federal Procurement Data System - Next Generation FEDERAL PROCUREMENT HISTORY BY QUARTER

Actions Reported Individually
Fiscal Year 1996 To Fiscal Year 2006

DOLLARS



SMALL BUSINESS OWNERSHIP REPORT

Number of New Businesses by Ethnic Group

	WOMEN-OWNED SMALL BUSINESS FIRMS	WOMEN-OWNED SMALL DISADVANTAGED BUSINESS FIRMS	SMALL DISADVANTAGED BUSINESS FIRMS
TOTAL DOD	1,731	177	920
ASIAN INDIAN AMERICAN	2	0	13
ASIAN PACIFIC AMERICAN	14	9	36
BLACK AMERICAN	47	18	114
HISPANIC AMERICAN	49	29	96
NATIVE AMERICAN	13	6	87
NO REPRESENTATION	1,607	115	587
	WOMEN-OWNED SMALL BUSINESS FIRMS	WOMEN-OWNED SMALL DISADVANTAGED BUSINESS FIRMS	SMALL DISADVANTAGED BUSINESS FIRMS
TOTAL CIVILIAN	SMALL BUSINESS	SMALL DISADVANTAGED	DISADVANTAGED
TOTAL CIVILIAN ASIAN INDIAN AMERICAN	SMALL BUSINESS FIRMS	SMALL DISADVANTAGED BUSINESS FIRMS	DISADVANTAGED BUSINESS FIRMS
	SMALL BUSINESS FIRMS 6,929	SMALL DISADVANTAGED BUSINESS FIRMS 311	DISADVANTAGED BUSINESS FIRMS 1,599
ASIAN INDIAN AMERICAN	SMALL BUSINESS FIRMS 6,929	SMALL DISADVANTAGED BUSINESS FIRMS 311 6	DISADVANTAGED BUSINESS FIRMS 1,599 31
ASIAN INDIAN AMERICAN ASIAN PACIFIC AMERICAN	SMALL BUSINESS FIRMS 6,929 88 100	SMALL DISADVANTAGED BUSINESS FIRMS 311 6 31	DISADVANTAGED BUSINESS FIRMS 1,599 31 54
ASIAN INDIAN AMERICAN ASIAN PACIFIC AMERICAN BLACK AMERICAN	SMALL BUSINESS FIRMS 6,929 88 100 215	SMALL DISADVANTAGED BUSINESS FIRMS 311 6 31 22	DISADVANTAGED BUSINESS FIRMS 1,599 31 54 97

SMALL BUSINESS OWNERSHIP REPORT

Number of New Businesses by Type of Contractor

	WOMEN-OWNED SMALL BUSINESS FIRMS	WOMEN-OWNED SMALL DISADVANTAGED BUSINESS FIRMS	OTHER SMALL DISADVANTAGED BUSINESS FIRMS
TOTAL FEDERAL	8,660	488	2,519
AGRICULTURE, DEPARTMENT OF	332	25	126
BROADCASTING BOARD OF GOVERNORS	14	0	2
COMMERCE, DEPARTMENT OF	96	3	22
COMMODITY FUTURES TRADING COMMISSION	1	0	0
CORPORATION FOR NATIONAL AND COMMUNITY SERVICE	7	0	0
COURT SERVICES AND OFFENDER SUPERVISION AGENCY	3	3	5
DEFENSE, DEPARTMENT OF	1,731	177	920
EDUCATION, DEPARTMENT OF	234	9	12
ENERGY, DEPARTMENT OF	31	3	12
ENVIRONMENTAL PROTECTION AGENCY	57	11	40
EQUAL EMPLOYMENT OPPORTUNITY COMMISSION	30	0	0
EXECUTIVE OFFICE OF THE PRESIDENT	4	0	0
FEDERAL ELECTION COMMISSION	0	0	1
GENERAL SERVICES ADMINISTRATION	380	16	105
HEALTH AND HUMAN SERVICES, DEPARTMENT OF	380	35	67
HOMELAND SECURITY, DEPARTMENT OF	283	44	88
HOUSING AND URBAN DEVELOPMENT, DEPARTMENT OF	12	3	6
INTERIOR, DEPARTMENT OF THE	461	39	167
JUSTICE, DEPARTMENT OF	218	11	74
LABOR, DEPARTMENT OF	24	2	2
MILLENIUM CHALLENGE CORPORATION	9	4	4
NATIONAL AERONAUTICS AND SPACE ADMINISTRATION	19	1	10
NATIONAL ARCHIVES AND RECORDS ADMINISTRATION	2	0	0
NATIONAL LABOR RELATIONS BOARD	2	0	0
NATIONAL SCIENCE FOUNDATION	2	0	0
NATIONAL TRANSPORTATION SAFETY BOARD	2	0	0
OFFICE OF PERSONNEL MANAGEMENT	4	0	0
RAILROAD RETIREMENT BOARD	1	0	0
SECURITIES AND EXCHANGE COMMISSION	2	0	1
SMALL BUSINESS ADMINISTRATION	5	0	3

	WOMEN-OWNED SMALL BUSINESS FIRMS	WOMEN-OWNED SMALL DISADVANTAGED BUSINESS FIRMS	OTHER SMALL DISADVANTAGED BUSINESS FIRMS
TOTAL FEDERAL	8,660	488	2,519
SMITHSONIAN INSTITUTION	10	1	3
SOCIAL SECURITY ADMINISTRATION	17	0	6
STATE, DEPARTMENT OF	99	6	64
TRANSPORTATION, DEPARTMENT OF	23	3	5
TREASURY, DEPARTMENT OF THE	63	4	16
UNITED STATES TRADE AND DEVELOPMENT AGENCY	6	0	0
VETERANS AFFAIRS, DEPARTMENT OF	4,096	88	758

REPORT ON ANNUAL PROCUREMENT PREFERENCE GOALING ACHIEVEMENTS

Report on Method of Awards - Small Business Concerns

	NONCO	MPETITIVE	RESTRIC	CTED COMP	UNRESTR	RICTED COMP
	Number of Actions	Dollars	Number of Actions	Dollars	Number of Actions	Dollars
TOTAL FEDERAL	477,736	\$19,577,922,343	266,696	\$21,331,631,930	527,935	\$23,425,963,962
AGENCY FOR INTERNATIONAL DEVELOPMENT (7200)	13	\$375,212	0	\$0	201	\$44,339,540
AGRICULTURE, DEPARTMENT OF (1200)	6,838	\$360,312,303	9,726	\$359,384,963	10,828	\$810,406,949
BROADCASTING BOARD OF GOVERNORS (9568)	335	\$1,994,594	1	\$14,400	657	\$3,252,740
COMMERCE, DEPARTMENT OF (1300)	3,564	\$173,070,436	2,581	\$311,036,368	4,071	\$134,341,842
COMMODITY FUTURES TRADING COMMISSION (9507)	10	\$903,711	13	\$167,595	19	\$221,330
CONSUMER PRODUCT SAFETY COMMISSION (6100)	222	\$2,972,448	4	\$64,813	28	\$348,052
CORPORATION FOR NATIONAL AND COMMUNITY SERVICE (9577)	26	\$3,072,462	3	\$7,032	32	\$809,189
COURT SERVICES AND OFFENDER SUPERVISION AGENCY (9594)	60	\$3,166,114	2	\$10,710	143	\$1,994,995
DEFENSE NUCLEAR FACILITIES SAFETY BOARD (9516)	25	\$1,908,797	0	\$0	6	\$34,665
DEFENSE, DEPARTMENT OF (9700)	116,816	\$12,331,544,662	202,475	\$15,318,907,785	223,827	\$18,379,908,669
EDUCATION, DEPARTMENT OF (9100)	1,366	\$24,982,949	200	\$19,113,830	392	\$13,309,576
ENERGY, DEPARTMENT OF (8900)	2,027	\$375,731,911	1,707	\$406,341,899	546	\$82,811,481
ENVIRONMENTAL PROTECTION AGENCY (6800)	2,726	\$87,798,149	2,160	\$303,087,170	1,173	\$27,827,544
EQUAL EMPLOYMENT OPPORTUNITY COMMISSION (4500)	407	\$4,394,846	14	\$832,920	6	\$12,800
EXECUTIVE OFFICE OF THE PRESIDENT (1100)	84	\$1,635,264	22	\$961,329	100	\$3,571,435
FEDERAL COMMUNICATIONS COMMISSION (2700)	159	\$22,118,983	0	\$0	0	\$0
FEDERAL ELECTION COMMISSION (9506)	51	\$298,458	0	\$0	313	\$451,885
FEDERAL ENERGY REGULATORY COMMISSION (8961)	20	\$868,908	0	\$0	5	\$480,473
FEDERAL HOUSING FINANCE BOARD (9540)	7	\$192,940	0	\$0	0	\$0
FEDERAL MARITIME COMMISSION (6500)	3	\$62,187	4	\$5,499	15	\$111,754
FEDERAL TRADE COMMISSION (2900)	102	\$6,412,024	3	\$1,089,000	14	\$211,508
GENERAL SERVICES ADMINISTRATION (4700)	31,211	\$1,085,332,869	2,211	\$165,466,592	225,771	\$511,813,684
HEALTH AND HUMAN SERVICES, DEPARTMENT OF (7500)	9,349	\$674,953,685	4,514	\$736,905,176	7,946	\$542,467,961
HOMELAND SECURITY, DEPARTMENT OF (7000)	11,366	\$1,390,528,642	6,740	\$593,505,530	9,846	\$627,968,752
HOUSING AND URBAN DEVELOPMENT, DEPARTMENT OF (8600)	1,021	\$139,921,659	1,091	\$199,335,552	203	\$100,013,162
INTERIOR, DEPARTMENT OF THE (1400)	13,736	\$631,380,696	10,664	\$355,378,850	10,730	\$399,942,732
J. F. KENNEDY CENTER FOR THE PERFORMING ARTS (3352)	19	\$116,084	0	\$0	4	\$330,055
JUSTICE, DEPARTMENT OF (1500)	9,292	\$250,064,735	9,552	\$321,023,518	13,059	\$344,968,066
LABOR, DEPARTMENT OF (1600)	1,267	\$100,599,544	649	\$262,732,834	1,026	\$127,098,408
MERIT SYSTEMS PROTECTION BOARD (4100)	11	\$50,727	1	\$15,240	18	\$320,568
MILLENIUM CHALLENGE CORPORATION (9543)	18	\$1,489,929	11	\$1,930,394	72	\$6,887,496
NATIONAL AERONAUTICS AND SPACE ADMINISTRATION (8000)	1,566	\$231,963,014	4,538	\$991,700,417	2,713	\$344,287,416
NATIONAL ARCHIVES AND RECORDS ADMINISTRATION (8800)	125	\$9,624,492	49	\$3,650,169	164	\$6,749,674
NATIONAL CAPITAL PLANNING COMMISSION (9502)	3	\$243,360		\$24,100	8	\$121,784
NATIONAL ENDOWMENT FOR THE ARTS (5920)	6	\$55,923	16	\$326,551	0	\$0
NATIONAL GALLERY OF ART (3355)	0	\$0	1	\$26,545	2	\$71,000
NATIONAL LABOR RELATIONS BOARD (6300)	6	\$275,442	35	\$1,540,164	149	\$4,366,216
NATIONAL MEDIATION BOARD (9524)	0	\$0	1	\$109,200	1	\$1,900
NATIONAL SCIENCE FOUNDATION (4900)	131	\$7,480,987	9	\$2,859,548	10	\$2,571,332
NATIONAL TRANSPORTATION SAFETY BOARD (9508)	33	\$886,843	8	\$190,339	0	\$0
NUCLEAR REGULATORY COMMISSION (3100)	199	\$13,543,596	142	\$10,120,638	182	\$2,447,223
OCCUPATIONAL SAFETY AND HEALTH REVIEW COMMISSION (9514)	0	\$0	3	\$366,285	0	\$0
OFFICE OF PERSONNEL MANAGEMENT (2400)	217	\$7,981,331	126	\$11,563,682	963	\$23,875,601

PEACE CORPS (1145)	58	\$2,063,845	6	\$493,025	69	\$1,495,303
RAILROAD RETIREMENT BOARD (6000)	27	\$512,700	16	\$790,205	130	\$3,848,878
SECURITIES AND EXCHANGE COMMISSION (5000)	132	\$13,737,171	12	\$2,218,419	62	\$5,055,488
SELECTIVE SERVICE SYSTEM (9000)	33	\$113,768	0	\$0	4	\$48,869
SMALL BUSINESS ADMINISTRATION (7300)	200	\$22,584,222	105	\$6,690,713	138	\$16,121,567
SMITHSONIAN INSTITUTION (3300)	91	\$22,478,504	81	\$25,483,330	68	\$48,277,344
SOCIAL SECURITY ADMINISTRATION (2800)	450	\$38,287,129	995	\$38,753,925	292	\$6,911,608
STATE, DEPARTMENT OF (1900)	2,963	\$285,847,262	525	\$62,163,940	3,280	\$109,482,436
TRANSPORTATION, DEPARTMENT OF (6900)	1,834	\$111,751,140	557	\$105,336,877	832	\$171,651,456
TREASURY, DEPARTMENT OF THE (2000)	4,132	\$326,502,755	958	\$35,501,826	2,117	\$175,535,954
UNITED STATES TRADE AND DEVELOPMENT AGENCY (1153)	24	\$3,207,872	0	\$0	137	\$4,361,408
VETERANS AFFAIRS, DEPARTMENT OF (3600)	253,355	\$800,525,061	4,164	\$674,403,030	5,563	\$332,424,197

REPORT ON ANNUAL PROCUREMENT PREFERENCE GOALING ACHIEVEMENTS

Report on Method of Awards - Small Disadvantaged Business Concerns

	NONCO	MPETITIVE	RESTRIC	CTED COMP	UNRESTR	RICTED COMP
	Number of Actions	Dollars	Number of Actions	Dollars	Number of Actions	Dollars
TOTAL FEDERAL	69,925	\$9,212,780,284	43,758	\$6,036,266,271	38,223	\$3,547,113,667
AGENCY FOR INTERNATIONAL DEVELOPMENT (7200)	1	\$17,630	0	\$0	56	\$14,828,423
AGRICULTURE, DEPARTMENT OF (1200)	2,058	\$195,531,780	733	\$42,969,821	656	\$76,864,323
BROADCASTING BOARD OF GOVERNORS (9568)	7	\$-4,927	0	\$0	22	\$260,109
COMMERCE, DEPARTMENT OF (1300)	1,119	\$108,778,695	619	\$94,442,066	318	\$19,109,206
COMMODITY FUTURES TRADING COMMISSION (9507)	0	\$0	0	\$0	7	\$89,500
CONSUMER PRODUCT SAFETY COMMISSION (6100)	11	\$626,499	0	\$0	0	\$0
CORPORATION FOR NATIONAL AND COMMUNITY SERVICE (9577)	13	\$3,008,797	0	\$0	1	\$-207
COURT SERVICES AND OFFENDER SUPERVISION AGENCY (9594)	16	\$2,050,599	0	\$0	9	\$78,617
DEFENSE NUCLEAR FACILITIES SAFETY BOARD (9516)	5	\$1,397,019	0	\$0	0	\$0
DEFENSE, DEPARTMENT OF (9700)	36,254	\$6,044,315,735	34,046	\$4,345,690,417	21,818	\$2,734,423,990
EDUCATION, DEPARTMENT OF (9100)	90	\$15,497,482	38	\$3,971,149	38	\$984,532
ENERGY, DEPARTMENT OF (8900)	1,052	\$148,639,840	273	\$53,689,765	83	\$23,723,581
ENVIRONMENTAL PROTECTION AGENCY (6800)	741	\$59,177,626	262	\$34,506,496	132	\$5,421,992
EQUAL EMPLOYMENT OPPORTUNITY COMMISSION (4500)	19	\$252,200	12	\$686,388	0	\$0
EXECUTIVE OFFICE OF THE PRESIDENT (1100)	6	\$63,692	1	\$18,331	8	\$76,291
FEDERAL COMMUNICATIONS COMMISSION (2700)	23	\$1,611,156	0	\$0	0	\$0
FEDERAL ELECTION COMMISSION (9506)	2	\$25,150	0	\$0	6	\$37,623
FEDERAL ENERGY REGULATORY COMMISSION (8961)	0	\$0	0	\$0	1	\$0
FEDERAL MARITIME COMMISSION (6500)	1	\$50,000	0	\$0	0	\$0
FEDERAL TRADE COMMISSION (2900)	17	\$1,788,537	1	\$39,000	0	\$0
GENERAL SERVICES ADMINISTRATION (4700)	4,006	\$310,657,039	615	\$61,326,535	9,850	\$65,962,807
HEALTH AND HUMAN SERVICES, DEPARTMENT OF (7500)	1,523	\$194,442,544	1,524	\$290,660,707	871	\$69,233,727
HOMELAND SECURITY, DEPARTMENT OF (7000)	1,957	\$464,982,437	969	\$196,266,913	687	\$105,328,046
HOUSING AND URBAN DEVELOPMENT, DEPARTMENT OF (8600)	666	\$107,888,037	387	\$155,115,233	48	\$49,681,663
INTERIOR, DEPARTMENT OF THE (1400)	3,584	\$387,687,223	960	\$65,208,188	699	\$44,897,694
J. F. KENNEDY CENTER FOR THE PERFORMING ARTS (3352)	13	\$95,686	0	\$0	0	\$0
JUSTICE, DEPARTMENT OF (1500)	614	\$112,167,749	470	\$30,707,108	735	\$7,210,267
LABOR, DEPARTMENT OF (1600)	431	\$70,765,372	161	\$78,024,148	261	\$35,054,703
MERIT SYSTEMS PROTECTION BOARD (4100)	2	\$13,800	0	\$0	2	\$139,345
MILLENIUM CHALLENGE CORPORATION (9543)	7	\$746,890	2	\$1,392,426	4	\$179,270
NATIONAL AERONAUTICS AND SPACE ADMINISTRATION (8000)	581	\$145,209,120	1,498	\$333,245,461	371	\$69,060,858
NATIONAL ARCHIVES AND RECORDS ADMINISTRATION (8800)	14	\$1,189,363	3	\$30,748	13	\$678,792
NATIONAL LABOR RELATIONS BOARD (6300)	3	\$326,095	1	\$178,214	7	\$1,643,660
NATIONAL SCIENCE FOUNDATION (4900)	64	\$5,202,564	3	\$1,676,158	0	\$0
NATIONAL TRANSPORTATION SAFETY BOARD (9508)	3	\$296,440	5	\$19,500	0	\$0
NUCLEAR REGULATORY COMMISSION (3100)	93	\$10,282,956	18	\$2,235,269	49	\$519,489
OFFICE OF PERSONNEL MANAGEMENT (2400)	22	\$736,356	42	\$2,356,563	18	\$6,558,106
PEACE CORPS (1145)	5	\$420,760	0	\$0	2	\$3,950
RAILROAD RETIREMENT BOARD (6000)	2	\$22,174	9	\$510,183	15	\$710,020
SECURITIES AND EXCHANGE COMMISSION (5000)	12	\$995,010	1	\$7,969	14	\$1,768,349
SELECTIVE SERVICE SYSTEM (9000)	1	\$5,188	0	\$0	0	\$0
SMALL BUSINESS ADMINISTRATION (7300)	142	\$18,168,836	25	\$4,697,206	30	\$11,259,330
SMITHSONIAN INSTITUTION (3300)	43	\$19,957,066	33	\$1,948,941	6	\$303,813
SOCIAL SECURITY ADMINISTRATION (2800)	155	\$22,457,842	60	\$7,884,442	46	\$3,787,383

STATE, DEPARTMENT OF (1900)	1,192	\$158,231,584	130	\$31,914,228	767	\$28,918,273
TRANSPORTATION, DEPARTMENT OF (6900)	542	\$59,155,952	167	\$57,189,077	94	\$15,051,974
TREASURY, DEPARTMENT OF THE (2000)	912	\$103,045,304	131	\$8,679,709	137	\$8,213,779
UNITED STATES TRADE AND DEVELOPMENT AGENCY (1153)	6	\$533,333	0	\$0	11	\$136,354
VETERANS AFFAIRS, DEPARTMENT OF (3600)	11,895	\$434,270,055	559	\$128,977,910	331	\$144,914,035

Federal Contract Actions and Dollars by Executive Department and Agency Actions Reported - Fiscal Year 2006 Through Fourth Quarter

		All Rep	orted Actions			Actions Rep	oorted Individually	Actions Reported in Summary				
	Number of Actions	Percent of Actions	Dollars	Percent of Dollars	Number of Actions	Percent of Actions	Dollars	Percent of Dollars	Number of Actions	Percent of Actions	Dollars	Percent of Dollars
Total Federal	3,680,355	100.000 %	\$415,003,495,868	100.000 %	3,618,892	100.000 %	\$414,996,595,765	100.000 %	61,463	100.000 %	\$6,900,103	100.000 %
AGENCY FOR INTERNATIONAL DEVELOPMENT (1152)	20	0.001 %	\$541,228	0.000 %	20	0.001 %	\$541,228	0.000 %	0	0.000 %	\$0	0.000 %
AGENCY FOR INTERNATIONAL DEVELOPMENT (7200)	747	0.020 %	\$243,783,631	0.059 %	747	0.021 %	\$243,783,631	0.059 %	0	0.000 %	\$0	0.000 %
AGRICULTURE, DEPARTMENT OF (1200)	53,753	1.461 %	\$3,934,507,337	0.948 %	46,953	1.297 %	\$3,934,493,306	0.948 %	6,800	11.064 %	\$14,031	0.203 %
BROADCASTING BOARD OF GOVERNORS (9568)	2,727	0.074 %	\$38,126,050	0.009 %	2,727	0.075 %	\$38,126,050	0.009 %	0	0.000 %	\$0	0.000 %
COMMERCE, DEPARTMENT OF (1300)	25,411	0.690 %	\$1,999,356,672	0.482 %	25,411	0.702 %	\$1,999,356,672	0.482 %	0	0.000 %	\$0	0.000 %
COMMITTEE FOR PRCH FROM BLIND & OTHER SEVERELY HANDICAPPED (9518)	7	0.000 %	\$264,264	0.000 %	7	0.000 %	\$264,264	0.000 %	0	0.000 %	\$0	0.000 %
COMMODITY FUTURES TRADING COMMISSION (9507)	265	0.007 %	\$9,675,963	0.002 %	265	0.007 %	\$9,675,963	0.002 %	0	0.000 %	\$0	0.000 %
CONSUMER PRODUCT SAFETY COMMISSION (6100)	702	0.019 %	\$9,951,362	0.002 %	702	0.019 %	\$9,951,362	0.002 %	0	0.000 %	\$0	0.000 %
CORPORATION FOR NATIONAL AND COMMUNITY SERVICE (9577)	1,002	0.027 %	\$43,342,657	0.010 %	1,002	0.028 %	\$43,342,657	0.010 %	0	0.000 %	\$0	0.000 %
COURT SERVICES AND OFFENDER SUPERVISION AGENCY (9594)	475	0.013 %	\$13,522,095	0.003 %	475	0.013 %	\$13,522,095	0.003 %	0	0.000 %	\$0	0.000 %
DEFENSE NUCLEAR FACILITIES SAFETY BOARD (9516)	89	0.002 %	\$3,113,309	0.001 %	89	0.002 %	\$3,113,309	0.001 %	0	0.000 %	\$0	0.000 %
DEFENSE, DEPARTMENT OF	1,301,937	35.375 %	\$295,624,556,997	71.234 %	1,301,937	35.976 %	\$295,624,556,997	71.235 %	0	0.000 %	\$0	0.000 %

		All Rep	oorted Actions			Actions Re	ported Individually		Į.	Actions Repo	orted in Summary	у
	Number of Actions	Percent of Actions	Dollars	Percent of Dollars	Number of Actions	Percent of Actions	Dollars	Percent of Dollars	Number of Actions	Percent of Actions	Dollars	Percent of Dollars
Total Federal	3,680,355	100.000 %	\$415,003,495,868	100.000 %	3,618,892	100.000 %	\$414,996,595,765	100.000 %	61,463	100.000 %	\$6,900,103	100.000 %
EDUCATION, DEPARTMENT OF (9100)	4,745	0.129 %	\$1,415,362,122	0.341 %	4,745	0.131 %	\$1,415,362,122	0.341 %	0	0.000 %	\$0	0.000 %
ENERGY, DEPARTMENT OF (8900)	10,703	0.291 %	\$22,677,293,811	5.464 %	10,703	0.296 %	\$22,677,293,811	5.464 %	0	0.000 %	\$0	0.000 %
ENVIRONMENTAL PROTECTION AGENCY (6800)	21,720	0.590 %	\$1,571,762,771	0.379 %	21,720	0.600 %	\$1,571,762,771	0.379 %	0	0.000 %	\$0	0.000 %
EQUAL EMPLOYMENT OPPORTUNITY COMMISSION (4500)	3,787	0.103 %	\$53,989,729	0.013 %	3,787	0.105 %	\$53,989,729	0.013 %	0	0.000 %	\$0	0.000 %
EXECUTIVE OFFICE OF THE PRESIDENT (1100)	815	0.022 %	\$35,287,019	0.009 %	815	0.023 %	\$35,287,019	0.009 %	0	0.000 %	\$0	0.000 %
FEDERAL COMMUNICATIONS COMMISSION (2700)	1,002	0.027 %	\$85,200,651	0.021 %	1,002	0.028 %	\$85,200,651	0.021 %	0	0.000 %	\$0	0.000 %
FEDERAL ELECTION COMMISSION (9506)	699	0.019 %	\$5,117,126	0.001 %	699	0.019 %	\$5,117,126	0.001 %	0	0.000 %	\$0	0.000 %
FEDERAL ENERGY REGULATORY COMMISSION (8961)	252	0.007 %	\$10,053,928	0.002 %	252	0.007 %	\$10,053,928	0.002 %	0	0.000 %	\$0	0.000 %
FEDERAL HOUSING FINANCE BOARD (9540)	38	0.001 %	\$4,215,354	0.001 %	38	0.001 %	\$4,215,354	0.001 %	0	0.000 %	\$0	0.000 %
FEDERAL MARITIME COMMISSION (6500)	100	0.003 %	\$787,513	0.000 %	100	0.003 %	\$787,513	0.000 %	0	0.000 %	\$0	0.000 %
FEDERAL TRADE COMMISSION (2900)	507	0.014 %	\$22,469,583	0.005 %	507	0.014 %	\$22,469,583	0.005 %	0	0.000 %	\$0	0.000 %
GENERAL SERVICES ADMINISTRATION (4700)	754,370	20.497 %	\$12,161,320,396	2.930 %	754,370	20.845 %	\$12,161,320,396	2.930 %	0	0.000 %	\$0	0.000 %
HEALTH AND HUMAN SERVICES, DEPARTMENT OF (7500)	70,692	1.921 %	\$11,858,150,341	2.857 %	70,692	1.953 %	\$11,858,150,341	2.857 %	0	0.000 %	\$0	0.000 %
HOMELAND SECURITY, DEPARTMENT OF (7000)	74,116	2.014 %	\$15,370,750,546	3.704 %	74,116	2.048 %	\$15,370,750,546	3.704 %	0	0.000 %	\$0	0.000 %
HOUSING AND URBAN DEVELOPMENT, DEPARTMENT OF (8600)	3,908	0.106 %	\$1,072,450,061	0.258 %	3,908	0.108 %	\$1,072,450,061	0.258 %	0	0.000 %	\$0	0.000 %
INTERIOR, DEPARTMENT OF THE (1400)	83,917	2.280 %	\$4,636,637,176	1.117 %	83,917	2.319 %	\$4,636,637,176	1.117 %	0	0.000 %	\$0	0.000 %

		All Rep	oorted Actions			Actions Rep	oorted Individually		Į.	Actions Repo	orted in Summary	/
	Number of Actions	Percent of Actions	Dollars	Percent of Dollars	Number of Actions	Percent of Actions	Dollars	Percent of Dollars	Number of Actions	Percent of Actions	Dollars	Percent of Dollars
Total Federal	3,680,355	100.000 %	\$415,003,495,868	100.000 %	3,618,892	100.000 %	\$414,996,595,765	100.000 %	61,463	100.000 %	\$6,900,103	100.000 %
INTERNATIONAL TRADE COMMISSION (3400)	9	0.000 %	\$515,508	0.000 %	9	0.000 %	\$515,508	0.000 %	0	0.000 %	\$0	0.000 %
J. F. KENNEDY CENTER FOR THE PERFORMING ARTS (3352)	106	0.003 %	\$10,900,125	0.003 %	106	0.003 %	\$10,900,125	0.003 %	0	0.000 %	\$0	0.000 %
JUSTICE, DEPARTMENT OF (1500)	92,672	2.518 %	\$4,362,319,836	1.051 %	92,672	2.561 %	\$4,362,319,836	1.051 %	0	0.000 %	\$0	0.000 %
LABOR, DEPARTMENT OF (1600)	8,492	0.231 %	\$1,740,450,660	0.419 %	8,492	0.235 %	\$1,740,450,660	0.419 %	0	0.000 %	\$0	0.000 %
MERIT SYSTEMS PROTECTION BOARD (4100)	152	0.004 %	\$2,545,034	0.001 %	152	0.004 %	\$2,545,034	0.001 %	0	0.000 %	\$0	0.000 %
MILLENIUM CHALLENGE CORPORATION (9543)	344	0.009 %	\$56,775,265	0.014 %	344	0.010 %	\$56,775,265	0.014 %	0	0.000 %	\$0	0.000 %
NATIONAL AERONAUTICS AND SPACE ADMINISTRATION (8000)	26,149	0.711 %	\$13,105,019,538	3.158 %	26,149	0.723 %	\$13,105,019,538	3.158 %	0	0.000 %	\$0	0.000 %
NATIONAL ARCHIVES AND RECORDS ADMINISTRATION (8800)	1,295	0.035 %	\$125,942,541	0.030 %	1,295	0.036 %	\$125,942,541	0.030 %	0	0.000 %	\$0	0.000 %
NATIONAL CAPITAL PLANNING COMMISSION (9502)	46	0.001 %	\$1,232,574	0.000 %	46	0.001 %	\$1,232,574	0.000 %	0	0.000 %	\$0	0.000 %
NATIONAL ENDOWMENT FOR THE ARTS (5920)	53	0.001 %	\$1,720,609	0.000 %	53	0.001 %	\$1,720,609	0.000 %	0	0.000 %	\$0	0.000 %
NATIONAL GALLERY OF ART (3355)	34	0.001 %	\$2,981,565	0.001 %	34	0.001 %	\$2,981,565	0.001 %	0	0.000 %	\$0	0.000 %
NATIONAL LABOR RELATIONS BOARD (6300)	391	0.011 %	\$18,081,327	0.004 %	391	0.011 %	\$18,081,327	0.004 %	0	0.000 %	\$0	0.000 %
NATIONAL MEDIATION BOARD (9524)	25	0.001 %	\$351,456	0.000 %	25	0.001 %	\$351,456	0.000 %	0	0.000 %	\$0	0.000 %
NATIONAL SCIENCE FOUNDATION (4900)	1,252	0.034 %	\$394,318,785	0.095 %	1,252	0.035 %	\$394,318,785	0.095 %	0	0.000 %	\$0	0.000 %
NATIONAL TRANSPORTATION SAFETY BOARD (9508)	289	0.008 %	\$7,147,983	0.002 %	289	0.008 %	\$7,147,983	0.002 %	0	0.000 %	\$0	0.000 %
NUCLEAR REGULATORY COMMISSION (3100)	1,997	0.054 %	\$131,172,569	0.032 %	1,997	0.055 %	\$131,172,569	0.032 %	0	0.000 %	\$0	0.000 %

		All Rep	orted Actions			Actions Rep	oorted Individually		A	ctions Repo	orted in Summar	y
	Number of Actions	Percent of Actions	Dollars	Percent of Dollars	Number of Actions	Percent of Actions	Dollars	Percent of Dollars	Number of Actions	Percent of Actions	Dollars	Percent of Dollars
Total Federal	3,680,355	100.000 %	\$415,003,495,868	100.000 %	3,618,892	100.000 %	\$414,996,595,765	100.000 %	61,463	100.000 %	\$6,900,103	100.000 %
OCCUPATIONAL SAFETY AND HEALTH REVIEW COMMISSION (9514)	4	0.000 %	\$366,200	0.000 %	4	0.000 %	\$366,200	0.000 %	0	0.000 %	\$0	0.000 %
OFFICE OF PERSONNEL MANAGEMENT (2400)	6,582	0.179 %	\$371,548,890	0.090 %	6,582	0.182 %	\$371,548,890	0.090 %	0	0.000 %	\$0	0.000 %
PEACE CORPS (1145)	871	0.024 %	\$23,797,278	0.006 %	871	0.024 %	\$23,797,278	0.006 %	0	0.000 %	\$0	0.000 %
RAILROAD RETIREMENT BOARD (6000)	506	0.014 %	\$11,498,517	0.003 %	506	0.014 %	\$11,498,517	0.003 %	0	0.000 %	\$0	0.000 %
SECURITIES AND EXCHANGE COMMISSION (5000)	565	0.015 %	\$95,332,236	0.023 %	565	0.016 %	\$95,332,236	0.023 %	0	0.000 %	\$0	0.000 %
SELECTIVE SERVICE SYSTEM (9000)	265	0.007 %	\$2,525,942	0.001 %	265	0.007 %	\$2,525,942	0.001 %	0	0.000 %	\$0	0.000 %
SMALL BUSINESS ADMINISTRATION (7300)	951	0.026 %	\$78,887,447	0.019 %	951	0.026 %	\$78,887,447	0.019 %	0	0.000 %	\$0	0.000 %
SMITHSONIAN INSTITUTION (3300)	658	0.018 %	\$205,381,191	0.049 %	658	0.018 %	\$205,381,191	0.049 %	0	0.000 %	\$0	0.000 %
SOCIAL SECURITY ADMINISTRATION (2800)	7,104	0.193 %	\$795,283,546	0.192 %	7,104	0.196 %	\$795,283,546	0.192 %	0	0.000 %	\$0	0.000 %
STATE, DEPARTMENT OF (1900)	108,366	2.944 %	\$4,853,571,338	1.170 %	53,703	1.484 %	\$4,846,685,266	1.168 %	54,663	88.936 %	\$6,886,072	99.797 %
TRANSPORTATION, DEPARTMENT OF (6900)	10,712	0.291 %	\$1,451,471,663	0.350 %	10,712	0.296 %	\$1,451,471,663	0.350 %	0	0.000 %	\$0	0.000 %
TREASURY, DEPARTMENT OF THE (2000)	48,080	1.306 %	\$3,910,272,223	0.942 %	48,080	1.329 %	\$3,910,272,223	0.942 %	0	0.000 %	\$0	0.000 %
UNITED STATES TRADE AND DEVELOPMENT AGENCY (1153)	172	0.005 %	\$7,865,667	0.002 %	172	0.005 %	\$7,865,667	0.002 %	0	0.000 %	\$0	0.000 %
VETERANS AFFAIRS, DEPARTMENT OF (3600)	943,707	25.642 %	\$10,332,628,665	2.490 %	943,707	26.077 %	\$10,332,628,665	2.490 %	0	0.000 %	\$0	0.000 %

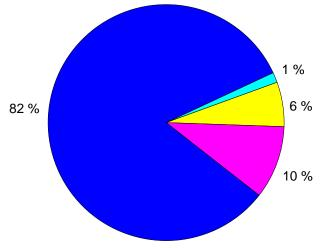
Appendix:

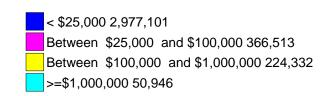
Summary data is being phased out. If the summary data is zero then the agency reported all actions individually and did not submit a summary report.

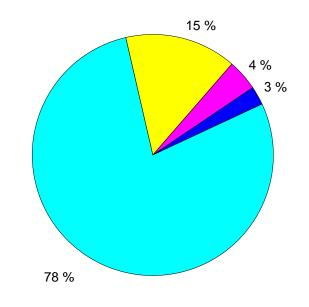
Federal Procurement Data System - Next Generation CONTRACT ACTIONS BY DOLLAR VALUE

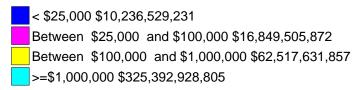
Actions Reported Individually - Fiscal Year 2006 Through Fourth Quarter

Number of Actions for Action Dollar Ranges



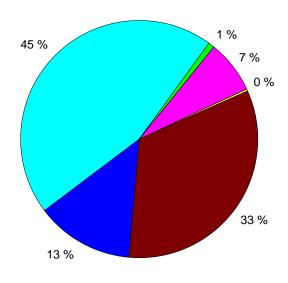





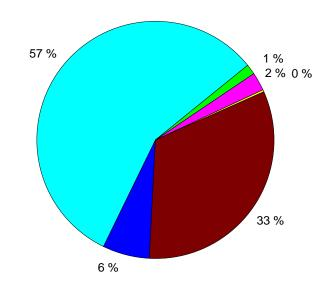


Contract actions under \$25,000 showing type of action

Number of Actions for Action Dollar Ranges



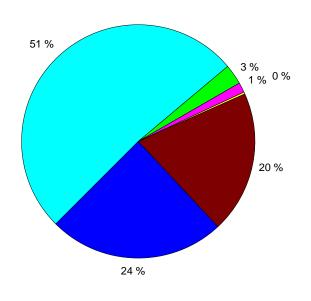


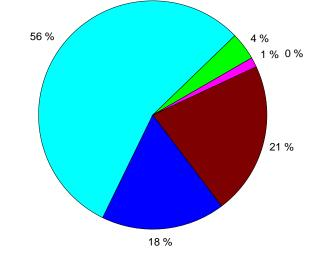





Contract actions greater than or equal to \$25,000 and less than \$100,000 showing type of actions

Number of Actions for Action Dollar Ranges



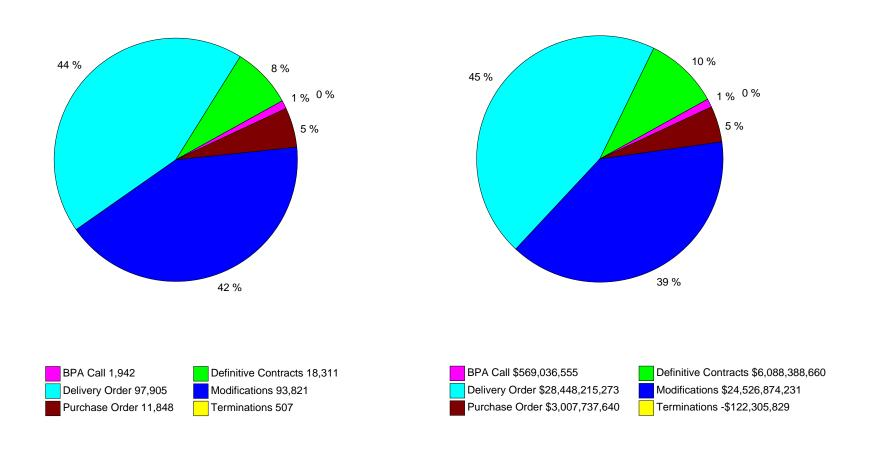






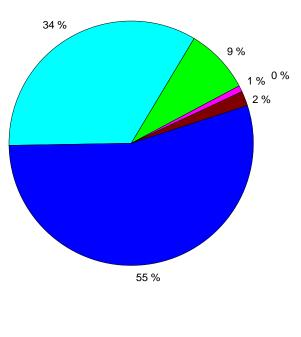
Contract actions greater than or equal to \$100,000 and less than \$1,000,000 showing type of actions


Number of Actions for Action Dollar Ranges

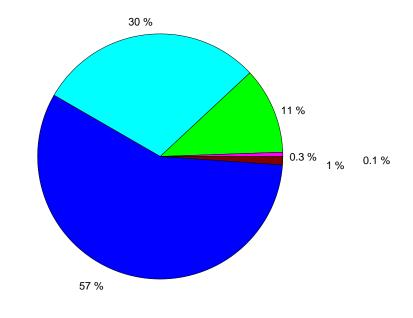


Contract actions over \$1,000,000 showing type of actions

Number of Actions for Action Dollar Ranges





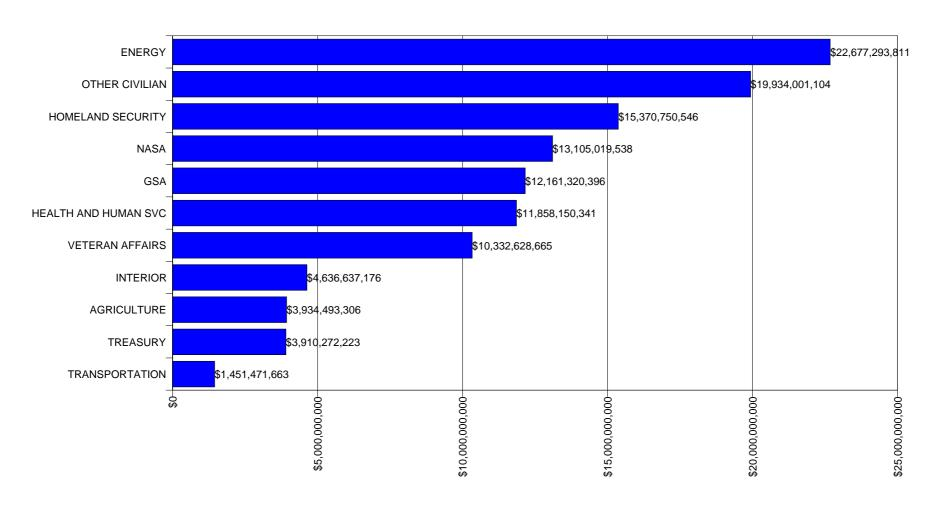




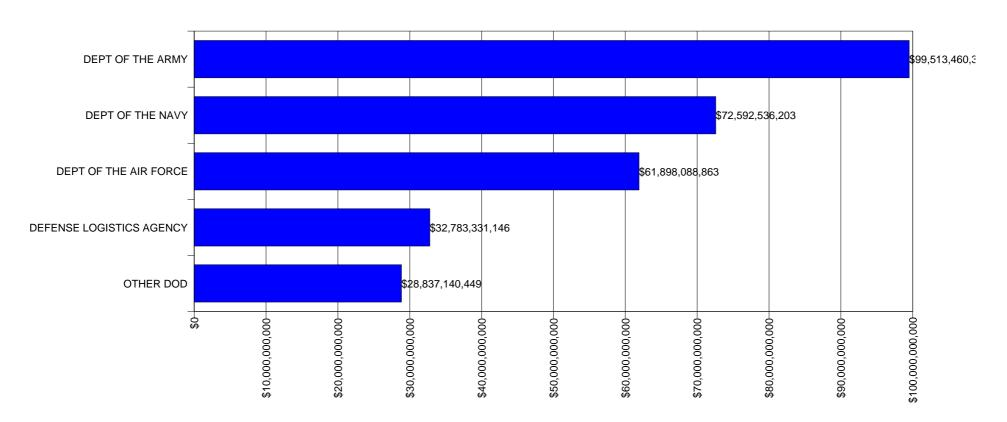
CONTRACT DOLLARS BY EXECUTIVE DEPARTMENTS AND AGENCIES

Actions Reported Individually - Fiscal Year 2006 Through Fourth Quarter

CIVILIAN AGENCIES TOTAL DOLLARS \$119,372,038,767



DEPARTMENT OF DEFENSE TOTAL DOLLARS \$295,624,556,997



PROCUREMENTS PERFORMED OUTSIDE U.S. AND U.S. TERRITORIES BY CONTINENT

Actions Reported individually - Fiscal Year 2006 Through Fourth Quarter

Continent/Island Group Name	Dollars
Total	\$41,556,597,105
ASIA	\$30,392,829,195
WESTERN EUROPE	\$5,915,858,106
NORTH AMERICA	\$1,509,470,881
AFRICA	\$1,079,987,123
EASTERN EUROPE	\$907,059,957
PACIFIC OCEAN / AUSTRALIA	\$817,336,062
SOUTH AND CENTRAL AMERICA	\$479,526,468
CARIBBEAN	\$241,399,645
ANTARCTICA	\$165,317,821
INDIAN OCEAN	\$47,811,848

AFRICA

Country Name	Dollars
Total	\$1,079,987,123
SUDAN	\$201,397,884
GABON	\$175,296,695
DJIBOUTI	\$156,417,044
SOUTH AFRICA	\$130,421,028
KENYA	\$92,880,567
EGYPT	\$92,335,966
LIBERIA	\$27,791,470
MOZAMBIQUE	\$26,682,408
SENEGAL	\$20,748,927
ZAMBIA	\$15,988,256
MALI	\$14,064,153
NIGERIA	\$11,098,150
GHANA	\$10,639,356
RWANDA	\$7,758,799
MALAWI	\$7,096,645
UGANDA	\$6,744,028
TANZANIA	\$6,291,132
ETHIOPIA	\$6,116,665
ZIMBABWE	\$5,857,776
MOROCCO	\$5,467,215
ALGERIA	\$4,012,770
SIERRA LEONE	\$3,838,302
GUINEA	\$3,674,527

Country Name	Dollars
Total	\$1,079,987,123
BOTSWANA	\$3,632,003
TOGO	\$3,566,613
CENTRAL AFRICAN REPUBLIC	\$3,184,885
BURKINA FASO	\$2,944,632
NIGER	\$2,787,314
CONGO, DEMOCRATIC REPUBLIC OF THE (KINSHASA)	\$2,767,479
ANGOLA	\$2,706,378
COTE DIVOIRE	\$2,637,980
NAMIBIA	\$2,618,600
SWAZILAND	\$2,603,522
GAMBIA,THE	\$2,595,555
CAMEROON	\$2,591,335
CHAD	\$2,259,597
LESOTHO	\$1,817,000
BENIN	\$1,775,154
LIBYA	\$1,773,162
BURUNDI	\$1,647,444
CONGO,REPUBLIC OF THE (BRAZZAVILLE)	\$1,123,532
TUNISIA	\$785,632
CAPE VERDE	\$625,785
MAURITANIA	\$519,417
EQUATORIAL GUINEA	\$236,068
ERITREA	\$94,409
WESTERN SAHARA [UNDETERMINED]	\$39,944
SAO TOME AND PRINCIPE	\$29,606
GUINEA-BISSAU	\$4,315

ANTARCTICA

Country Name	Dollars
Total	\$165,317,821
ANTARCTICA	\$165,235,571
SAINT HELENA [UNITED KINGDOM]	\$74,250
BOUVET ISLAND [NORWAY]	\$8,000

ASIA

Country Name	Dollars
Total	\$30,392,829,195
IRAQ	\$13,485,827,280
KUWAIT	\$4,490,638,957
AFGHANISTAN	\$3,015,403,766
SOUTH KOREA	\$2,710,438,601
JAPAN	\$2,572,179,693
SAUDI ARABIA	\$798,947,699

Country Name	Dollars
Total	\$30,392,829,195
UNITED ARAB EMIRATES	\$649,133,818
BAHRAIN	\$482,287,455
JORDAN	\$417,107,211
RUSSIA	\$394,540,083
TURKEY	\$262,077,872
QATAR	\$201,114,975
PAKISTAN	\$185,700,707
ISRAEL	\$175,901,598
INDONESIA	\$72,896,258
OMAN	\$66,774,972
GEORGIA	\$56,415,800
SINGAPORE	\$44,352,257
THAILAND	\$35,897,373
UKRAINE	\$35,722,247
KYRGYZSTAN	\$35,025,804
MALAYSIA	\$27,095,617
CHINA	\$24,653,809
INDIA	\$21,151,356
TAIWAN,PROVINCE OF CHINA	\$20,223,746
TURKMENISTAN	\$19,085,650
KAZAKHSTAN	\$15,160,541
AZERBAIJAN	\$14,537,594
TAJIKISTAN	\$13,831,216
HONG KONG	\$7,562,683
VIETNAM	\$6,472,401
CAMBODIA	\$6,461,940
BELARUS	\$4,904,310
LEBANON	\$4,208,245
BANGLADESH	\$3,877,303
LAOS	\$3,677,819
ARMENIA	\$3,547,322
SRI LANKA	\$3,180,207
BURMA (MYANMAR)	\$3,168,391
MONGOLIA	\$2,923,152
YEMEN	\$2,696,816
NEPAL	\$2,009,991
IRAN	\$1,646,051
NORTH KOREA	\$838,475
SYRIA	\$609,813
MACAU	\$47,350
UZBEKISTAN	\$-9,127,026

CARIBBEAN

Country Name	Dollars
Total	\$241,399,645
CUBA	\$134,999,157
BAHAMAS,THE	\$42,731,656
HAITI	\$18,070,864
JAMAICA	\$14,525,947
ANGUILLA [UNITED KINGDOM]	\$10,012,393
ANTIGUA AND BARBUDA	\$9,634,304
NETHERLANDS ANTILLES [NETHERLANDS]	\$3,656,055
DOMINICAN REPUBLIC	\$2,330,166
BARBADOS	\$2,124,018
TRINIDAD AND TOBAGO	\$1,189,984
DOMINICA	\$1,124,187
BRITISH VIRGIN ISLANDS [UNITED KINGDOM]	\$723,676
SAINT KITTS AND NEVIS	\$121,178
MONTSERRAT [UNITED KINGDOM]	\$121,141
GRENADA	\$99,177
CAYMAN ISLANDS [UNITED KINGDOM]	\$56,029
SAINT LUCIA	\$42,265
MARTINIQUE [FRANCE]	\$22,265
SAINT VINCENT AND THE GRENADINES	\$7,556
ARUBA [NETHERLANDS]	\$-192,372

EASTERN EUROPE

Country Name	Dollars
Total	\$907,059,957
GREECE	\$498,824,617
BOSNIA AND HERZEGOVINA	\$91,599,509
ROMANIA	\$83,845,692
CROATIA	\$53,373,426
SERBIA	\$38,611,947
MACEDONIA	\$23,659,793
SLOVAKIA	\$19,814,851
HUNGARY	\$18,669,070
ALBANIA	\$13,542,176
CZECH REPUBLIC	\$12,998,132
CYPRUS	\$10,942,560
POLAND	\$9,630,421
FINLAND	\$7,920,695
BULGARIA	\$5,915,290
LITHUANIA	\$5,862,833
MOLDOVA	\$4,855,107
LATVIA	\$4,041,390
SLOVENIA	\$1,611,393
ESTONIA	\$1,267,910

Country Name	Dollars
Total	\$907,059,957
MONTENEGRO	\$73,143

INDIAN OCEAN

Country Name	Dollars
Total	\$47,811,848
BRITISH INDIAN OCEAN TERRITORY [UNITED KINGDOM]	\$38,056,434
MADAGASCAR	\$5,207,635
SEYCHELLES	\$1,181,621
EUROPA ISLAND [FRANCE]	\$1,125,000
COMOROS	\$1,111,062
FRENCH SOUTHERN AND ANTARCTIC LANDS [FRANCE]	\$857,948
MAURITIUS	\$263,925
BASSAS DA INDIA [FRANCE]	\$8,223

NORTH AMERICA

Country Name	Dollars
Total	\$1,509,470,881
CANADA	\$1,390,853,423
GREENLAND [DENMARK]	\$93,032,405
MEXICO	\$24,997,571
BERMUDA [UNITED KINGDOM]	\$587,482

PACIFIC OCEAN / AUSTRALIA

Country Name	Dollars
Total	\$817,336,062
KIRIBATI	\$623,664,525
AUSTRALIA	\$125,756,322
PHILIPPINES	\$54,150,448
NEW ZEALAND	\$8,996,442
VANUATU	\$1,125,225
PAPUA NEW GUINEA	\$837,326
FIJI	\$603,244
TONGA	\$496,088
CORAL SEA ISLANDS [AUSTRALIA]	\$435,524
BRUNEI	\$403,260
SOLOMON ISLANDS	\$345,212
NIUE [NEW ZEALAND]	\$249,359
SPRATLY ISLANDS [UNDETERMINED]	\$101,880
SAMOA	\$70,904
NEW CALEDONIA [FRANCE]	\$49,594
ASHMORE AND CARTIER ISLANDS	\$43,000
PITCAIRN ISLANDS [UNITED KINGDOM]	\$5,058
TOKELAU [NEW ZEALAND]	\$2,651

SOUTH AND CENTRAL AMERICA

Country Name	Dollars
Total	\$479,526,468
COLOMBIA	\$194,457,795
VENEZUELA	\$77,636,335
BELIZE	\$43,577,275
ECUADOR	\$37,583,460
PERU	\$23,560,178
HONDURAS	\$21,791,893
PANAMA	\$14,641,878
BRAZIL	\$13,122,582
EL SALVADOR	\$12,397,209
NICARAGUA	\$7,359,318
GUATEMALA	\$6,479,806
BOLIVIA	\$6,257,285
COSTA RICA	\$4,639,407
PARAGUAY	\$3,497,891
GUYANA	\$3,383,892
ARGENTINA	\$3,169,051
URUGUAY	\$2,952,092
CHILE	\$1,949,948
SURINAME	\$1,067,291
FALKLAND ISLANDS (ISLAS MALVINAS) [UNITED KINGDOM]	\$1,884

WESTERN EUROPE

Country Name	Dollars
Total	\$5,915,858,106
GERMANY	\$2,570,811,597
UNITED KINGDOM	\$1,013,217,346
ITALY	\$856,251,740
SWITZERLAND	\$282,301,868
NETHERLANDS	\$220,517,388
SWEDEN	\$206,661,043
SPAIN	\$185,340,043
FRANCE	\$183,116,386
BELGIUM	\$119,641,873
LUXEMBOURG	\$107,006,059
PORTUGAL	\$45,724,826
NORWAY	\$41,322,020
AUSTRIA	\$35,543,177
DENMARK	\$25,899,203
ICELAND	\$15,869,370
IRELAND	\$4,617,040
MALTA	\$1,358,956
GIBRALTAR [UNITED KINGDOM]	\$491,829

Country Name	Dollars
Total	\$5,915,858,106
HOLY SEE (VATICAN CITY)	\$122,700
ANDORRA	\$32,885
GUERNSEY	\$12,000
SAN MARINO	\$8,993
JAN MAYEN [NORWAY]	\$-10,235

RESEARCH AND DEVELOPMENT SUMMARY - BY R & D CATEGORY

			Year to Date	
		Number of Actions	Dollars	
TOTAL F	EDERAL RESEARCH AND DEVELOPMENT	76,870	\$51,076,083,766	
AA	AGRICULTURE RandD	174	\$16,512,544	
AB	COMMUNITY SERVICE/DEV. RandD	375	\$219,759,951	
AC	DEFENSE SYSTEMS RandD	17,474	\$22,220,922,390	
AD	DEFENSE (OTHER) RandD	31,277	\$10,632,062,260	
AE	ECONOMIC GROWTH/PRODUCTIVITY RandD	375	\$135,844,535	
AF	EDUCATION RandD	503	\$195,232,246	
AG	ENERGY RandD	555	\$932,488,912	
AH	ENVIRONMENTAL PROTECTION RandD	1,223	\$80,608,574	
AJ	GEN. SCIENCE/TECHNOLOGY RandD	4,392	\$2,727,699,235	
AK	HOUSING RandD	244	\$470,056,291	
AL	INCOME SECURITY RandD	307	\$27,164,700	
AM	INTERNATIONAL AFFAIR/COOPERAT RandD	33	\$2,512,556	
AN	MEDICAL RandD	5,549	\$1,429,252,864	
AP	NATURAL RESOURCES RandD	338	\$19,073,343	
AQ	SOCIAL SERVICES RandD	256	\$11,508,382	
AR	SPACE RandD	5,039	\$5,801,420,739	
AS	TRANSPORTATION (MODAL) RandD	740	\$67,047,835	
AT	TRANSPORTATION (OTHER) RandD	299	\$31,498,472	
AU	TRANSPORTATION (OBSOLETE GROUP)	2	\$149,594	
AV	MINING RandD	24	\$319,076	
AZ	OTHER RESEARCH/DEVELOPMENT	7,691	\$6,054,949,267	

OTHER SERVICES AND CONSTRUCTION - SUMMARY BY SERVICE CATEGORY

		Year to Date	
		Number of Actions	Dollars
TOTAL	FEDERAL OTHER SERVICES AND CONSTRUCTION	1,010,293	\$193,708,357,604
В	SPECIAL STUDIES/ANALYSIS, NOT RandD	16,866	\$3,404,850,067
С	ARCHITECT/ENGINEER SERVICES	28,845	\$5,085,013,879
D	ADP AND TELECOMMUNICATIONS	81,065	\$23,050,486,820
F	NATURAL RESOURCES MANAGEMENT	22,963	\$3,941,512,688
G	SOCIAL SERVICES	7,789	\$640,852,993
Н	QUALITY CONTROL, TEST, INSPECTION	6,595	\$1,149,255,387
J	MAINT, REPAIR, REBUILD EQUIPMENT	185,762	\$12,767,526,200
K	MODIFICATION OF EQUIPMENT	3,088	\$1,369,222,395
L	TECHNICAL REPRESENTATIVE SVCS.	4,150	\$1,814,227,078
М	OPERATION OF GOVT OWNED FACILITY	8,561	\$20,338,337,588
N	INSTALLATION OF EQUIPMENT	6,939	\$587,999,591
Р	SALVAGE SERVICES	1,499	\$448,834,437
Q	MEDICAL SERVICES	46,552	\$10,132,660,115
R	SUPPORT SVCS (PROF, ADMIN, MGMT)	205,641	\$50,925,420,919
S	UTILITIES AND HOUSEKEEPING	93,624	\$13,325,341,808
Т	PHOTO, MAP, PRINT, PUBLICATION	6,239	\$306,978,779
U	EDUCATION AND TRAINING	27,358	\$2,431,319,446
V	TRANSPORT, TRAVEL, RELOCATION	34,369	\$7,166,141,246
W	LEASE/RENT EQUIPMENT	26,385	\$646,594,881
Х	LEASE/RENT FACILITIES	96,430	\$3,975,350,992
Υ	CONSTRUCT OF STRUCTURES/FACILITIES	33,458	\$18,472,548,477
Z	MAINT, REPAIR, ALTER REAL PROPERTY	66,115	\$11,727,881,817

SUPPLIES AND EQUIPMENT - SUMMARY BY PSC GROUP

		Year to Date		
		Number of Actions	Dollars	
TOTAL	FEDERAL SUPPLIES AND EQUIPMENT	2,474,849	\$169,685,604,678	
10	WEAPONS	7,901	\$2,367,068,947	
11	NUCLEAR ORDNANCE	150	\$231,489,052	
12	FIRE CONTROL EQPT.	2,170	\$1,600,399,778	
13	AMMUNITION AND EXPLOSIVES	4,236	\$4,566,568,421	
14	GUIDED MISSLES	1,916	\$6,527,078,121	
15	AIRCRAFT/AIRFRAME STRUCTURE COMPTS	21,023	\$23,012,613,744	
16	AIRCRAFT COMPONENTS/ACCESSORIES	24,925	\$4,604,645,986	
17	AIRCRAFT LAUNCH/LAND/GROUND HANDLE	2,523	\$563,381,837	
18	SPACE VEHICLES	508	\$3,813,508,505	
19	SHIPS, SMALL CRAFT, PONTOON, DOCKS	4,023	\$8,443,104,654	
20	SHIP AND MARINE EQUIPMENT	4,450	\$789,650,786	
22	RAILWAY EQUIPMENT	129	\$5,251,501	
23	MOTOR VEHICLES, CYCLES, TRAILERS	39,761	\$9,771,657,521	
24	TRACTORS	698	\$31,125,093	
25	VEHICULAR EQUIPMENT COMPONENTS	18,877	\$1,141,830,724	
26	TIRES AND TUBES	1,636	\$160,530,726	
28	ENGINES AND TURBINES AND COMPONENT	11,301	\$4,876,535,555	
29	ENGINE ACCESSORIES	10,478	\$604,621,939	
30	MECHANICAL POWER TRANSMISSION EQPT	9,796	\$219,392,503	
31	BEARINGS	8,234	\$232,254,067	
32	WOODWORKING MACHINERY AND EQPT	386	\$7,157,217	
34	METALWORKING MACHINERY	6,760	\$192,953,704	
35	SERVICE AND TRADE EQPT	3,201	\$59,211,073	
36	SPECIAL INDUSTRY MACHINERY	8,626	\$275,342,773	
37	AGRICULTURAL MACHINERY AND EQPT	5,860	\$20,749,279	
38	CONSTRUCT/MINE/EXCAVATE/HIGHWY EQPT	3,657	\$366,187,152	
39	MATERIALS HANDLING EQPT	6,083	\$1,194,263,976	
40	ROPE, CABLE, CHAIN, FITTINGS	2,311	\$42,234,857	
41	REFRIG, AIR CONDIT/CIRCULAT EQPT	8,308	\$207,226,024	
42	FIRE/RESCUE/SAFETY; ENVIRO PROTECT	15,384	\$723,934,304	
43	PUMPS AND COMPRESSORS	8,713	\$226,548,210	
44	FURNACE/STEAM/DRYING; NUCL REACTOR	1,873	\$1,173,427,105	
45	PLUMBING, HEATING, WASTE DISPOSAL	7,355	\$76,223,805	
46	WATER PURIFICATION/SEWAGE TREATMENT	1,253	\$101,817,220	
47	PIPE, TUBING, HOSE, AND FITTINGS	21,269	\$263,964,248	
48	VALVES	12,049	\$235,862,374	

		Year to Date		
		Number of Actions	Dollars	
TOTAL	FEDERAL SUPPLIES AND EQUIPMENT	2,474,849	\$169,685,604,678	
49	MAINT/REPAIR SHOP EQPT	9,678	\$774,103,684	
51	HAND TOOLS	232,854	\$265,767,516	
52	MEASURING TOOLS	5,033	\$24,185,579	
53	HARDWARE AND ABRASIVES	75,721	\$1,059,669,413	
54	PREFAB STRUCTURES/SCAFFOLDING	5,105	\$401,954,578	
55	LUMBER, MILLWORK, PLYWOOD, VENEER	3,397	\$64,020,235	
56	CONSTRUCTION AND BUILDING MATERIAL	42,163	\$1,032,818,154	
58	COMM/DETECT/COHERENT RADIATION	40,450	\$12,505,764,844	
59	ELECTRICAL/ELECTRONIC EQPT COMPNTS	57,666	\$3,856,608,392	
60	FIBER OPTIC	1,954	\$53,186,791	
61	ELECTRIC WIRE, POWER DISTRIB EQPT	25,771	\$1,066,971,732	
62	LIGHTING FIXTURES, LAMPS	8,568	\$149,438,953	
63	ALARM, SIGNAL, SECURITY DETECTION	3,961	\$570,077,013	
65	MEDICAL/DENTAL/VETERINARY EQPT/SUPP	831,287	\$12,645,135,453	
66	INSTRUMENTS AND LABORATORY EQPT	65,539	\$3,174,262,247	
67	PHOTOGRAPHIC EQPT	5,452	\$167,494,220	
68	CHEMICALS AND CHEMICAL PRODUCTS	19,986	\$433,693,046	
69	TRAINING AIDS AND DEVICES	4,825	\$1,519,792,750	
70	ADP EQPT/SOFTWARE/SUPPLIES AND EQPT	115,985	\$8,210,493,279	
71	FURNITURE	62,711	\$1,168,155,447	
72	HOUSEHOLD/COMMERC FURNISH/APPLIANCE	10,070	\$183,603,661	
73	FOOD PREPARATION/SERVING EQPT	12,709	\$182,309,446	
74	OFFICE MACH/TEXT PROCESS/VISIB REC	9,504	\$214,959,715	
75	OFFICE SUPPLIES AND DEVICES	157,763	\$617,750,305	
76	BOOKS, MAPS, OTHER PUBLICATIONS	13,101	\$529,891,416	
77	MUSICAL INST/PHONOGRAPH/HOME RADIO	1,358	\$15,686,381	
78	RECREATIONAL/ATHLETIC EQPT	5,406	\$73,364,458	
79	CLEANING EQPT AND SUPPLIES	46,132	\$74,861,834	
80	BRUSHES, PAINTS, SEALERS, ADHESIVES	62,353	\$103,409,034	
81	CONTAINERS/PACKAGING/PACKING SUPPL	29,003	\$442,576,600	
83	TEXTILE/LEATHER/FUR; TENT; FLAG	6,437	\$367,470,887	
84	CLOTHING/INDIVIDUAL EQPT, INSIGNIA	21,477	\$3,133,213,320	
85	TOILETRIES	5,550	\$39,675,123	
87	AGRICULTURAL SUPPLIES	1,780	\$47,392,373	
88	LIVE ANIMALS	1,181	\$18,006,537	
89	SUBSISTENCE	111,235	\$9,618,463,612	
91	FUELS, LUBRICANTS, OILS, WAXES	9,073	\$13,612,128,935	
93	NONMETALLIC FABRICATED MATERIALS	4,853	\$234,630,349	
94	NONMETALLIC CRUDE MATERIALS	346	\$292,322,614	
95	METAL BARS, SHEETS, SHAPES	6,007	\$165,267,076	
96	ORES, MINERALS AND PRIMARY PRODUCTS	1,004	\$1,172,330,637	
99	MISCELLANEOUS	52,134	\$10,644,192,813	

Е	PURCHASE OF STRUCTURES/FACILITIES	444	\$28,691,443
E1	PURCHASE BUILDINGS	229	\$11,890,666
E2	PURCHASE FACILITY NOT A BUILDING	205	\$11,059,503
E3	PURCH RESTORATION OF REAL PROPERTY	10	\$5,741,275

NORTH AMERICAN INDUSTRY CLASSIFICATION SYSTEM (NAICS) CODE SUMMARY BY NAICS GROUP

NAICS	Actions	Dollars
TOTAL FEDERAL - YEAR TO DATE	3,141,991	\$326,984,544,476
11 AGRICULTURE, FORESTRY, FISHING AND HUNTING	8,913	\$370,361,086
111 CROP PRODUCTION	1,010	\$75,025,358
112 ANIMAL PRODUCTION	1,146	\$60,882,525
113 FORESTRY AND LOGGING	511	\$15,921,901
114 FISHING, HUNTING AND TRAPPING	112	\$1,871,164
115 SUPPORT ACTIVITIES FOR AGRICULTURE AND FORESTRY	6,134	\$216,660,137
21 MINING	2,567	\$359,072,605
211 OIL AND GAS EXTRACTION	580	\$277,035,126
212 MINING (EXCEPT OIL AND GAS)	1,597	\$64,780,672
213 SUPPORT ACTIVITIES FOR MINING	390	\$17,256,808
22 UTILITIES	10,571	\$3,097,317,811
221 UTILITIES	10,571	\$3,097,317,811
23 CONSTRUCTION	89,819	\$23,946,764,323
233 BUILDING, DEVELOPING, AND GENERAL CONTRACTING	6,535	\$1,036,456,118
234 HEAVY CONSTRUCTION	1,463	\$602,677,273
235 SPECIAL TRADE CONTRACTORS	2,505	\$164,088,944
236 CONSTRUCTION OF BUILDINGS	32,037	\$14,110,237,538
237 HEAVY AND CIVIL ENGINEERING CONSTRUCTION	15,225	\$5,475,479,289
238 SPECIALTY TRADE CONTRACTORS	32,054	\$2,557,825,161
31 MANUFACTURING (FOOD, TEXTILE, APPAREL, LEATHER)	62,130	\$6,325,023,455
311 FOOD MANUFACTURING	10,046	\$2,715,107,840
312 BEVERAGE AND TOBACCO PRODUCT MANUFACTURING	1,746	\$246,230,143
313 TEXTILE MILLS	8,620	\$206,510,462
314 TEXTILE PRODUCT MILLS	9,009	\$841,294,937
315 APPAREL MANUFACTURING	11,035	\$2,113,651,267
316 LEATHER AND ALLIED PRODUCT MANUFACTURING	21,674	\$202,228,807
32 MANUFACTURING (PAPER, PRINTING, PETROLEUM, COAL, CHEMICAL, PLASTICS, RUBBER, NONMETALIC MINERAL)	197,851	\$15,589,216,594
321 WOOD PRODUCT MANUFACTURING	3,722	\$238,543,045
322 PAPER MANUFACTURING	23,309	\$326,174,563
323 PRINTING AND RELATED SUPPORT ACTIVITIES	7,453	\$147,789,402
324 PETROLEUM AND COAL PRODUCTS MANUFACTURING	3,524	\$9,194,405,058
325 CHEMICAL MANUFACTURING	118,942	\$4,993,924,097
326 PLASTICS AND RUBBER PRODUCTS MANUFACTURING	20,117	\$477,940,553

327 NONMETALLIC MINERAL PRODUCT MANUFACTURING	20,784	\$210,439,876
33 MANUFACTURING (METALS, MACHINERY, COMPUTER, ELECTRONICS ELECTRICAL TRANSPORTATION EQUIPMENT, FURNITURE, MISCELLANEOUS)	1,091,060	\$78,207,537,297
331 PRIMARY METAL MANUFACTURING	9,094	\$737,516,662
332 FABRICATED METAL PRODUCT MANUFACTURING	233,102	\$6,976,246,081
333 MACHINERY MANUFACTURING	107,200	\$4,649,970,029
334 COMPUTER AND ELECTRONIC PRODUCT MANUFACTURING	137,032	\$19,308,570,449
335 ELECTRICAL EQUIPMENT, APPLIANCE, AND COMPONENT MANUFACTURING	30,595	\$1,502,493,936
336 TRANSPORTATION EQUIPMENT MANUFACTURING	158,984	\$40,112,689,140
337 FURNITURE AND RELATED PRODUCT MANUFACTURING	57,344	\$1,134,780,778
339 MISCELLANEOUS MANUFACTURING	357,709	\$3,785,270,224
42 WHOLESALE TRADE	636,866	\$24,492,240,177
421 WHOLESALE TRADE, DURABLE GOODS	32,973	\$676,172,337
422 WHOLESALE TRADE, NONDURABLE GOODS	6,770	\$209,483,311
423 MERCHANT WHOLESALERS, DURABLE GOODS	377,977	\$4,513,073,113
424 MERCHANT WHOLESALERS, NONDURABLE GOODS	217,912	\$19,082,301,790
425 WHOLESALE ELECTRONIC MARKETS AND AGENTS AND BROKERS	1,234	\$11,209,626
44 RETAIL TRADE (MOTOR VEHICLE, FURNITURE, ELECTRONICS, BUILDING MATERIAL, FOOD, HEALTH, GASOLINE, CLOTHING)	144,107	\$3,463,849,076
441 MOTOR VEHICLE AND PARTS DEALERS	7,504	\$460,284,049
442 FURNITURE AND HOME FURNISHINGS STORES	1,866	\$32,887,812
443 ELECTRONICS AND APPLIANCE STORES	32,046	\$2,466,468,347
444 BUILDING MATERIAL AND GARDEN EQUIPMENT AND SUPPLIES DEALERS	95,691	\$235,165,487
445 FOOD AND BEVERAGE STORES	1,243	\$215,602,955
446 HEALTH AND PERSONAL CARE STORES	3,607	\$14,071,064
447 GASOLINE STATIONS	548	\$9,114,967
448 CLOTHING AND CLOTHING ACCESSORIES STORES	1,602	\$30,254,394
45 RETAIL TRADE (SPORTING GOODS GENERAL MERCHANDISE, MISCELLANEOUS)	111,166	\$1,273,163,584
451 SPORTING GOODS, HOBBY, BOOK, AND MUSIC STORES	1,860	\$87,481,507
452 GENERAL MERCHANDISE STORES	5,046	\$38,924,581
453 MISCELLANEOUS STORE RETAILERS	100,799	\$1,064,034,614
454 NONSTORE RETAILERS	3,461	\$82,722,882
48 TRANSPORTATION	23,484	\$6,091,187,327
481 AIR TRANSPORTATION	6,416	\$3,337,973,906
482 RAIL TRANSPORTATION	55	\$599,324
483 WATER TRANSPORTATION	2,901	\$848,579,945
484 TRUCK TRANSPORTATION	3,522	\$443,601,483
485 TRANSIT AND GROUND PASSENGER TRANSPORTATION	2,891	\$174,688,646
400 DIDELINE TRANSPORTATION	0.0	\$22,000,20 7
486 PIPELINE TRANSPORTATION	88	\$22,909,207

487 SCENIC AND SIGHTSEEING TRANSPORTATION	89	\$1,240,779
488 SUPPORT ACTIVITIES FOR TRANSPORTATION	7,522	\$1,261,594,038
488 SUPPORT ACTIVITIES FOR TRAINSPORTATION	7,522	\$1,261,394,036
49 POSTAL SERVICE, COURIER/MESSANGER, WAREHOUSING	6,957	\$294,424,713
491 POSTAL SERVICE	553	\$20,404,872
492 COURIERS AND MESSENGERS	5,022	\$67,144,383
493 WAREHOUSING AND STORAGE	1,382	\$206,875,458
51 INFORMATION	54,755	\$7,586,181,140
511 PUBLISHING INDUSTRIES (EXCEPT INTERNET)	12,960	\$1,308,422,659
512 MOTION PICTURE AND SOUND RECORDING INDUSTRIES	1,253	\$96,338,824
513 BROADCASTING AND TELECOMMUNICATIONS	4,265	\$1,028,591,580
514 INFORMATION SERVICES AND DATA PROCESSING SERVICES	2,292	\$1,098,494,795
515 BROADCASTING (EXCEPT INTERNET)	1,093	\$31,746,881
516 INTERNET PUBLISHING AND BROADCASTING	382	\$21,700,348
517 TELECOMMUNICATIONS	24,197	\$2,336,220,236
518 INTERNET SERVICE PROVIDERS, WEB SEARCH PORTALS, AND DATA PROCESSING SERVICES	6,741	\$1,430,758,347
519 OTHER INFORMATION SERVICES	1,572	\$233,907,471
52 FINANCE AND INSURANCE	3,267	\$3,514,245,341
521 MONETARY AUTHORITIES - CENTRAL BANK	8	\$81,244
522 CREDIT INTERMEDIATION AND RELATED ACTIVITIES	957	\$135,273,406
523 SECURITIES, COMMODITY CONTRACTS, AND OTHER FINANCIAL INVESTMENTS AND RELATED ACTIVITIES	590	\$375,854,350
524 INSURANCE CARRIERS AND RELATED ACTIVITIES	909	\$2,996,054,766
525 FUNDS, TRUSTS, AND OTHER FINANCIAL VEHICLES	803	\$6,981,576
SO DEAL FOTATE AND DENTAL AND LEACING	400.070	\$2.255.005.000
53 REAL ESTATE AND RENTAL AND LEASING	100,972	\$3,355,865,266
531 REAL ESTATE	80,301	\$2,678,835,272
532 RENTAL AND LEASING SERVICES	20,619	\$675,623,439
533 LESSORS OF NONFINANCIAL INTANGIBLE ASSETS (EXCEPT COPYRIGHTED WORKS)	52	\$1,406,556
		\$00 C47 440 704
54 PROFESSIONAL, SCIENTIFIC, AND TECHNICAL SERVICES	294.114	390.617.118.731
54 PROFESSIONAL, SCIENTIFIC, AND TECHNICAL SERVICES 541 PROFESSIONAL, SCIENTIFIC, AND TECHNICAL SERVICES	294,114 294,114	\$90,617,118,731 \$90,617,118,731
541 PROFESSIONAL, SCIENTIFIC, AND TECHNICAL SERVICES	294,114	\$90,617,118,731
	•	
541 PROFESSIONAL, SCIENTIFIC, AND TECHNICAL SERVICES 55 MANAGEMENT OF COMPANIES AND ENTERPRISES 551 MANAGEMENT OF COMPANIES AND ENTERPRISES 56 ADMINISTRATIVE AND SUPPORT AND WASTE MANAGEMENT	294,114 24	\$90,617,118,731 \$3,321,650
541 PROFESSIONAL, SCIENTIFIC, AND TECHNICAL SERVICES 55 MANAGEMENT OF COMPANIES AND ENTERPRISES 551 MANAGEMENT OF COMPANIES AND ENTERPRISES 56 ADMINISTRATIVE AND SUPPORT AND WASTE MANAGEMENT AND REMEDIATION SERVICES	294,114 24 24 147,007	\$90,617,118,731 \$3,321,650 \$3,321,650 \$38,313,760,919
541 PROFESSIONAL, SCIENTIFIC, AND TECHNICAL SERVICES 55 MANAGEMENT OF COMPANIES AND ENTERPRISES 551 MANAGEMENT OF COMPANIES AND ENTERPRISES 56 ADMINISTRATIVE AND SUPPORT AND WASTE MANAGEMENT	294,114 24 24	\$90,617,118,731 \$3,321,650 \$3,321,650
541 PROFESSIONAL, SCIENTIFIC, AND TECHNICAL SERVICES 55 MANAGEMENT OF COMPANIES AND ENTERPRISES 551 MANAGEMENT OF COMPANIES AND ENTERPRISES 564 ADMINISTRATIVE AND SUPPORT AND WASTE MANAGEMENT AND REMEDIATION SERVICES 561 ADMINISTRATIVE AND SUPPORT SERVICES 562 WASTE MANAGEMENT AND REMEDIATION SERVICES	294,114 24 24 147,007 114,985 32,022	\$90,617,118,731 \$3,321,650 \$3,321,650 \$38,313,760,919 \$29,839,703,413 \$8,474,057,506
541 PROFESSIONAL, SCIENTIFIC, AND TECHNICAL SERVICES 55 MANAGEMENT OF COMPANIES AND ENTERPRISES 551 MANAGEMENT OF COMPANIES AND ENTERPRISES 56 ADMINISTRATIVE AND SUPPORT AND WASTE MANAGEMENT AND REMEDIATION SERVICES 561 ADMINISTRATIVE AND SUPPORT SERVICES 562 WASTE MANAGEMENT AND REMEDIATION SERVICES 61 EDUCATIONAL SERVICES	294,114 24 24 147,007 114,985 32,022 22,778	\$90,617,118,731 \$3,321,650 \$3,321,650 \$38,313,760,919 \$29,839,703,413 \$8,474,057,506 \$3,800,742,895
541 PROFESSIONAL, SCIENTIFIC, AND TECHNICAL SERVICES 55 MANAGEMENT OF COMPANIES AND ENTERPRISES 551 MANAGEMENT OF COMPANIES AND ENTERPRISES 56 ADMINISTRATIVE AND SUPPORT AND WASTE MANAGEMENT AND REMEDIATION SERVICES 561 ADMINISTRATIVE AND SUPPORT SERVICES 562 WASTE MANAGEMENT AND REMEDIATION SERVICES	294,114 24 24 147,007 114,985 32,022	\$90,617,118,731 \$3,321,650 \$3,321,650 \$38,313,760,919 \$29,839,703,413 \$8,474,057,506
541 PROFESSIONAL, SCIENTIFIC, AND TECHNICAL SERVICES 55 MANAGEMENT OF COMPANIES AND ENTERPRISES 551 MANAGEMENT OF COMPANIES AND ENTERPRISES 56 ADMINISTRATIVE AND SUPPORT AND WASTE MANAGEMENT AND REMEDIATION SERVICES 561 ADMINISTRATIVE AND SUPPORT SERVICES 562 WASTE MANAGEMENT AND REMEDIATION SERVICES 61 EDUCATIONAL SERVICES	294,114 24 24 147,007 114,985 32,022 22,778	\$90,617,118,731 \$3,321,650 \$3,321,650 \$38,313,760,919 \$29,839,703,413 \$8,474,057,506 \$3,800,742,895

622 HOSPITALS	7,518	\$419,280,626
623 NURSING AND RESIDENTIAL CARE FACILITIES	5,698	\$246,096,720
624 SOCIAL ASSISTANCE	3,136	\$217,820,225
71 ARTS, ENTERTAINMENT, AND RECREATION	3,901	\$150,583,482
711 PERFORMING ARTS, SPECTATOR SPORTS, AND RELATED INDUSTRIES	2,616	\$66,942,306
712 MUSEUMS, HISTORICAL SITES, AND SIMILAR INSTITUTIONS	347	\$70,065,907
713 AMUSEMENT, GAMBLING, AND RECREATION INDUSTRIES	938	\$13,575,269
72 ACCOMMODATION AND FOOD SERVICES	19,577	\$1,287,301,276
721 ACCOMMODATION	11,740	\$545,415,469
722 FOOD SERVICES AND DRINKING PLACES	7,837	\$741,885,807
81 OTHER SERVICES (EXCEPT PUBLIC ADMINISTRATION)	39,737	\$3,244,928,155
811 REPAIR AND MAINTENANCE	28,858	\$2,933,927,988
812 PERSONAL AND LAUNDRY SERVICES	4,779	\$169,136,477
813 RELIGIOUS, GRANTMAKING, CIVIC, PROFESSIONAL, AND SIMILAR ORGANIZATIONS	5,922	\$139,805,206
814 PRIVATE HOUSEHOLDS	178	\$2,058,484
92 PUBLIC ADMINISTRATION	14,011	\$8,558,650,626
921 EXECUTIVE, LEGISLATIVE, AND OTHER GENERAL GOVERNMENT SUPPORT	7,831	\$7,338,405,260
922 JUSTICE, PUBLIC ORDER, AND SAFETY ACTIVITIES	2,415	\$240,145,761
923 ADMINISTRATION OF HUMAN RESOURCE PROGRAMS	1,158	\$52,001,144
		\$56,073,021
924 ADMINISTRATION OF ENVIRONMENTAL QUALITY PROGRAMS	566	¥***,*****,*=*
924 ADMINISTRATION OF ENVIRONMENTAL QUALITY PROGRAMS 925 ADMINISTRATION OF HOUSING PROGRAMS, URBAN PLANNING, AND COMMUNITY DEVELOPMENT	122	\$7,252,109
925 ADMINISTRATION OF HOUSING PROGRAMS, URBAN		
925 ADMINISTRATION OF HOUSING PROGRAMS, URBAN PLANNING, AND COMMUNITY DEVELOPMENT	122	\$7,252,109

Small Business Goaling Report
Fiscal Year 2006
This report dispays the dollars, actions, and percentages for small business contracts. The goaling exclusions apply to this report. This report is run by funding agency.

As of July-01-2007

Column C				1																		1		
THE PARTY OF THE P		_	-				Sm	Sm	Smi				Vete	Vete	Vete	Q M	Q		₩ _o	W ₀	Wo			
THE PARTY OF THE P		o ta	o' a			Sma	a B	=	all D			8(a	eran	ž	or an	ned g	m & &	φ.	men	men	men			_
THE PARTY OF THE P		Ϋ́	S	Sm	Sn	=	isa	Disa	Disa	8	8) Pro	Ş	Q	Q	Sm	Sm	Q Z	o o	Q Q	Q.	er.	O ea	B E
THE PARTY OF THE P		=	=	<u>=</u>	<u> </u>	ű.	dva	dva	dvai	P	, j	осес	ned	n e	ned	all E	= 6 6	n e	nec	nec	9	E G	- 6	ush fie
THE PARTY OF THE P		Bus	Su s	Sus	Bus	108	ıtaç	ntag	ntag	900	8	dure	ST	S	ST	Susi	isal Bus	d Sn	S	S	8	E E	Bus H H	188 198
See		ne s	ne	nes	in ea	P	<u>8</u>	ě.	2 2	g	Ē	Pe	■	=	թ ≣	nes	in ed	P ≡ oi	1 <u>8</u>	重	ջ≝	nes	IBZ.	P BZ
THE COLORS AND ALL AND		> □	- 56 - 10	ö ≽	is D	70	Bus	Bus	Bus	ě	ő D	rcer	A S	e s	Bus	S √S	% D 8 √	Bus	A Bus	Bus	Bus	S A	one is D	rce
THE COLORS AND ALL AND		윤를	<u> </u>	뜮	<u>€</u>	1	ctic	olla	ine	ĕ	읇	ntag	ct in	0 in	ine	tera	o tera	sine	ctic	olla	ntag	Sm	Sm ™S	ntag Sm
See		n oi e	ole ars	20	2	ĕ		8.8	ye ss	ns	3	75	 S	3 %	je ss	w	3 "	ge ss ⊐	ns ss	SS	e s	ns =	175	
Mode Septiminary Fig. 19. 1. 1. 1. 1. 1. 1. 1. 1. 1. 1. 1. 1. 1.													95,876			20,518							\$4,712,950,004.75	2.0059%
The second of the control of the con	HOMELAND SECURITY, DEPARTMENT OF (7000)				\$4,410,173,942,36	31.6032%		\$1,497,052,836,21	10.7278% 4.2	66 3	\$863.300.161.89		5.574			1.171							\$460.271.935.79	3.2983%
The part of the	NATIONAL AERONAUTICS AND SPACE ADMINISTRATION (8000)															372								
The content of the																								
See Control of the Co																								
Column C	JUSTICE, DEPARTMENT OF (1500)	93,181	\$4,266,357,552.13	46,632	\$1,570,551,827.11	36.8125%	3,193	\$240,272,237.43	5.6318% 882	2 5	\$159,366,801.87	3.7354%	3,318	\$140,821,191.04	3.3007%		\$35,036,741.93	0.8212%	8,406	\$248,286,695.38	5.8196%	870	\$50,644,790.24	1.1871%
Septiminary of the control of the co	AGRICULTURE, DEPARTMENT OF (1200)															930								
SERVICTORY OF COMPANY OF THE PARTY OF THE PA							3 037	\$440,026,948.79 \$307 497 298 56		198 5	\$317,698,232.47 \$228,626,556,20													
SECULATION OF THE PARTY OF THE	COMMERCE, DEPARTMENT OF (1300)	25,810	\$2,097,398,066.11	15,416	\$1,041,420,608.32	49.6530%	3,089	\$347,696,161.72	16.5775% 1,7	42	\$163,419,144.54	7.7915%		\$91,076,699.18	4.3424%	361	\$38,420,362.83	1.8318%	2,960	\$221,853,467.90	10.5776%	827	\$44,094,338.14	2.1023%
STATE Column Co													990				\$12,056,751.45					362		
SECRETARY AND ALL ALL ALL ALL ALL ALL ALL ALL ALL AL				9.759									706				\$18.315.872.83					390		
Column C	TRANSPORTATION, DEPARTMENT OF (6900)	11,967	\$1,478,177,123.45	6,103	\$607,719,336.18	41.1128%	1,583	\$238,489,255.17	16.1340% 1,0	56 5	\$182,048,283.23	12.3157%	634	\$50,162,498.64	3.3935% 2	204	\$27,966,073.36	1.8919%	1,130	\$118,893,036.48	8.0432%	421	\$111,161,029.03	7.5201%
A COLUMN	EDUCATION, DEPARTMENT OF (9100)												169			56						53		
THE OF THE PROPERTY AND ADDRESS OF THE PROPERTY OF THE PROPERTY AND ADDRESS OF THE PRO	HOUSING AND URBAN DEVELOPMENT, DEPARTMENT OF (8600) SOCIAL SECURITY ADMINISTRATION (2800)												5/2 463									122		
STATE OF PROPERTY OF STATE OF	OFFICE OF PERSONNEL MANAGEMENT (2400)	7,499	\$542,660,064.19	2,884	\$157,048,194.12	28.9404%	661	\$38,711,671.07	7.1337% 141	1 5	\$18,902,019.19	3.4832%	200	\$7,943,517.67	1.4638%	15	\$1,074,466.60	0.1980%	1,141	\$48,145,268.48	8.8721%	50	\$5,785,671.17	1.0662%
Control of Control o	FEDERAL EMERGENCY MANAGEMENT AGENCY (5800)												71			3			133					
## STATE OF THE PROPERTY OF TH													49	\$6,365,762.91		7	\$/2/,199.00 \$1.055.590 00		139					
Column C	SMITHSONIAN INSTITUTION (3300)	3,540	\$197,698,638.16	2,218	\$112,601,518.43	56.9561%	164	\$31,081,529.08	15.7217% 73		\$7,602,228.40	3.8454%	37	\$1,610,172.71	0.8145%	20	\$929,272.00	0.4700%	171	\$12,246,476.37	6.1945%		\$3,630,200.87	1.8362%
CALL PARTICULAR DELIVERY AND ALL PROPERTY OF THE PARTICULAR DELIVE	EXECUTIVE OFFICE OF THE PRESIDENT (1100)												116			7						8		
Teach Agent Agen	AGENCY FOR INTERNATIONAL DEVFLOPMENT (1152)	2,037		25			345 7						7			2								
March Marc	NATIONAL ARCHIVES AND RECORDS ADMINISTRATION (8800)		\$116,321,213.67		\$32,795,419.60	28.1938%		\$11,550,094.70	9.9295% 40		\$4,608,192.20	3.9616%	62	\$7,681,241.75	6.6035%	14	\$2,446,132.90	2.1029%	83	\$3,867,461.41	3.3248%		\$1,017,513.84	0.8747%
COMPACAMENT COMMENTAL TO STATE OF THE PARTY	SECURITIES AND EXCHANGE COMMISSION (5000)												37			7						9		
March Appendix (Fig. 1970)													85 56			25 7						11		
004. DEFENDENCI COMPANDE COMPANY COMPA	SMALL BUSINESS ADMINISTRATION (7300)	-10				67.0509%	264						45		5.9772%	14						38		
Company Comp	EQUAL EMPLOYMENT OPPORTUNITY COMMISSION (4500)					21.7466%	74						238		1.1574%	97						14		
Company Comp	PEACE CORPS (1145)	1,046	\$48,079,759.76	355	\$29,120,358.16	60.5668%	36	\$1,049,108.30	2.1820% 11	- 3	\$102,519.28	0.2132%	24	\$278,127.73	0.5785%		\$42,000.00	0.0874%	43	\$1,431,940.26	2.9783%	1	\$3,624.82	0.0075%
LIABAD COMPANDON 10 15 16 16 17 17 16 17 16 17 17	ADVISORY COMMISSION ON INTERGOVERNMENTAL RELATIONS (5500)	59	\$44,460,605.00	33	\$584,027.00	1.3136%	9	\$141,143.00	0.3175% 0		\$0.00	0.0000%	12	\$93,967.00	0.2113%	7	\$78,766.00	0.1772%	4	\$62,207.00	0.1399%	4	\$64,950.00	0.1461%
EGILLA TOPIC CAMBRIGO, 1990. 100	CORPORATION FOR NATIONAL AND COMMUNITY SERVICE (9577)	929											68			14				\$1,318,754.50				
## LODG AND PROPERTY OF THE PR	MILLENIUM CHALLENGE CORPORATION (9543) FEDERAL TRADE COMMISSION (2900)	500					18 39		9.8843% 13 15.8658% 27				15 32			15			63	\$2,673,231.37 \$2,327,706.58		18		
CLONG, AGEN PRINTED SOME INCOMES EXPONENCES 100	THE LEGISLATIVE BRANCH (0000)	1-93	\$20,499,155.59	64	\$12,142,542.04	59.2344%	12	\$5,749,422.00	28.0471% 3	0	\$281,299.00	1.3722%	2	\$119,752.00	0.5842%)	\$0.00	0.0000%	8	\$243,262.50	1.1867%	2	\$258,397.00	1.2605%
COMPATION LITTLE AND FIG. 1 1, 146, 147, 147, 147, 147, 147, 147, 147, 147						41.6923%	67						69			56		2.8072%	19					
ALSON EPISSENT FOUND AND STATE OF THE PROPERTY OF THE PROPERTY OF THE PROPERTY COMMISSION OF THE PROPE	OCCUPATIONAL SAFETY AND HEALTH REVIEW COMMISSION (9514)	70		45			2						19 4)					1.4696%	0		
COMMAND PRODUCT SAFETY COMMINGS 1997 1994 1486 189 1995 1896 1997 19	RAILROAD RETIREMENT BOARD (6000)	506	\$11,686,617.77				28		13.1566% 1				18	\$734,307.56	6.2833%	2		0.3337%	39		17.5388%	8		7.9018%
HERD STATES THANKE AND DEVELOPMENT AGENCY (119) 179 179 179 179 179 179 179	J. F. KENNEDY CENTER FOR THE PERFORMING ARTS (3352)	106	\$10,981,514.90				19						2			1			1 142					
EREML, ENERGY REGILLATION COMMENTS. FERST METERS SETTING SETT	UNITED STATES TRADE AND DEVELOPMENT AGENCY (1153)						16					0.0000%	2			1						1		
MICHAEL PROMOTION SET 1997 (1997) 1997 (19	COMMODITY FUTURES TRADING COMMISSION (9507)						17						9									5		
EXPAND LIGHT SERVEY FORM (1991) 15 15 15 15 15 15 15	FEDERAL ENERGY REGULATORY COMMISSION (8961) NATIONAL TRANSPORTATION SAFETY ROARD (9508)				\$4,637,200.07 \$3,432,549,84		3						5 20	\$475,622.00		3	\$463,372.00 \$52 343 03	4.8079%	18			6		
ACCORDING AND 100	FEDERAL ELECTION COMMISSION (9506)		\$5,116,362.68				52	\$87,245.28	1.7052% 0		\$0.00		11			Ó	\$0.00		40		3.1383%	1		
EREFT SERVICES SERVICES AND ALL SERVICES	DEFENSE NUCLEAR FACILITIES SAFETY BOARD (9516)	89		53			8				\$1,022,019.36		6			2			3					
ELECTIVE SEPTICE SYSTEM (PRIOR) 288 J.47.72.77 7 8 388.47.28 2 1 1 1 1 1 1 1 1 1 1 1 1 1 1 1 1 1 1		154		45			4						4)			3			0		
NETOME EDOMESTER FOR THE ATTS (1990) 15 1,796,773.41 2 13,53,90.40 85,107.1 2 13,53,90.40 85,107.1 1 14,00.00 1,000.00 1,	SELECTIVE SERVICE SYSTEM (9000)	266	\$2,473,723.77	78	\$368,279.35	14.8877%	3	\$71,017.00	2.8709% 0		\$0.00	0.0000%	6	\$47,394.79	1.9159%	ó	\$0.00	0.0000%	8	\$85,318.97	3.4490%	2	\$3,813.00	0.1541%
DEPMARPHEN PRINTED CPEEC (1980) 12 15.55735.75 1886.552.77 17.746% 2 18.65735.73 18.746% 2 18.65735.73 18.746735.73 18.746735.73 18.746735.73 18.746735.73 18.746735.73		148		81			12	\$181,904.55	9.6357% 12		\$181,904.55		6)			20			13		5.5039%
EDERLA MARTINE COMMISSION (950) 95 \$13.46.570.4 95 \$15.69.670.8 12		12		6			6						6 n			2			4			0		
EDERIAL LORDAR FEMACE BLADMEN (1940) [72] \$1,154.187.03 48] \$184.08.10 70.004% 8 500.789.76 17.986% 2 180.00 10.000% 1 10.	FEDERAL MARITIME COMMISSION (6500)	95		30			1	\$50,000.00	3.7131% 1				7		2.2650%				3		0.5521%	1		
EDRIAL LABOR RELATIONS AUTHORITY (5400) 0 0 \$1.33.477 92 9 \$822.91.50 1 \$61.11% 0 \$0.00 0.0000% 0 \$0.0000% 0 \$0.0000% 0 \$0.0000% 0 \$0.0000% 0 \$0.0000% 0 \$0.0000% 0 \$0.0000% 0 \$0.0000% 0 \$0.0000% 0 \$0.0000% 0 \$0.0000% 0 \$0.0000% 0 \$0.00000% 0 \$0.0000% 0 \$0.0000% 0 \$0.0000% 0 \$0.0000% 0 \$0.0000000% 0 \$0.000000% 0 \$0.0000000000	NATIONAL CAPITAL PLANNING COMMISSION (9502)	46		12			0						0						2					
EIGENEAL PRINAVOLAL RESTRUTIONS EXAMANTON COUNCE, (6862) 3 \$ 1,007 422-38 2 \$ 447794.36 424 179% 0 \$ 0.000 0,0000% 0 \$ 0.00000% 0 \$ 0.0000% 0 \$ 0.00000% 0 \$ 0.0000% 0 \$ 0.0000% 0 \$ 0.000	FEDERAL LABOR RELATIONS AUTHORITY (5400)	20		9			0						2)			3					
NAMICLAPPED (9819) 14 \$8527,965.00 14 \$827,965.00 14 \$827,965.00 150,0000%; 1 \$17,855.00 1.8821%; 0 \$8.00 0.0000%; 0 \$8.00 0.0000%; 0 \$8.00 0.0000%; 1 \$17,839.51 12.8825%; 0 \$8.00 0.0000%; 1 \$17,839.51 12.8825%; 0 \$8.00 0.0000%; 1 \$17,839.51 12.8825%; 0 \$8.00 0.0000%; 1 \$17,839.51 12.8825%; 0 \$8.00 0.0000%; 0 \$	FEDERAL FINANCIAL INSTITUTIONS EXAMINATION COUNCIL (9562)			2									0)			1					
FFECE OF SPECIAL COUNSEL (201) 141 \$856,539.51 6 6 \$200,168.55 34.1159%; 7 \$858,823.95 6.9161%; 3 \$83,157.90 9.7771%; 4 \$89,882.95 4.0100,000%; 0 \$0.00 0.0000%; 1 \$11,44.45 128.910%; 0 \$0.00 0.0000%; 0 \$0.00 0	COMMITTEE FOR PRCH FROM BLIND & OTHER SEVERELY	.,	8027 40E 00	14	£027 40E 00	100 00000		\$17.455.00	1 00210/ 0	l.	en on	0.00009/	0	60.00	0.00000/	,	\$0.00	0.000009	4	£117.420.E1	12 66222	0	en no	0.00000/
ATOMAL DECAYLON BOARD (9594) 27	OFFICE OF SPECIAL COUNSEL (6201)	141		66			7						4)			12			0		
OARD (9832) 92 \$588,229.54 42 \$115,81.55 19.6457% 0 \$0.00 0.0000% 4 \$0.00 0.0000% 0 \$0.0000% 0 \$0.00 0.0000% 0 \$0.00 0.0000% 0 \$0.00000% 0 \$0.0000% 0 \$0.0000% 0 \$0.00000% 0 \$0.000	NATIONAL MEDIATION BOARD (9524)	27		1			0						0)			0					
HE ADDICAL BRANCH 1000	ARCHITECTURAL AND TRANSPORTATION BARRIERS COMPLIANCE	92	\$588 22Q 54	42	\$115 561 55	19 6457%	0	\$0.00	0.000096	l,	sn nn	0.0000%	4	so oo	0.0000%	1	\$0.00	0.00009/	٥	\$50 595 nn	8 60129/	0	so oo	0.000096
## IERNATIONAL TRADE COMMISSION (1400) 9 \$477,507.55 1 \$0.00 0.0000%, 0 \$0.0000%, 0 \$0.00 0.0000%, 0 \$0.00 0.0000%, 0 \$0.00 0.0000%, 0 \$0.0000%, 0 \$0.00 0.0000%, 0 \$0.00 0.0000%, 0 \$0.00 0.0000%, 0 \$0.0000%, 0 \$0.00 0.0000%, 0 \$0.0000%, 0 \$0.00 0.0000%, 0 \$0.00 0.0000%, 0 \$0.00 0.0000%, 0 \$0.00 0.0000%, 0 \$0.00 0.0000%, 0 \$0.00 0.0000%, 0 \$0.00 0.0000%, 0 \$0.00 0.0000%, 0 \$0.00 0.0000%, 0 \$0.00 0.0000%, 0 \$0.00 0.0000%, 0 \$0.00 0.0000%, 0 \$0.00 0.0000%, 0 \$0.00 0.0000%, 0 \$0.00000%, 0 \$0.0000%, 0 \$0.00000%, 0 \$0.0000%, 0 \$0.0000%, 0 \$0.0000%	THE JUDICIAL BRANCH (1000)	11		11			11			- 1			0)			2			0		
ARM CREDIT ADMINSTRATION (780) 48 \$899.018.18 29 \$822.838.53 \$9.8514.18 4 \$9.775.00 2.586%.13 \$9.135.00 2.486%.15 \$8.65.00 6.7516%.3 \$9.135.00 2.486%.2 2 \$8.703.00 1.7231%.0 \$9.000 0.0000%. 18. COLUNT OF VETERAN APPEALS (989) 2 \$80.000 0.0000%.2 2 \$80.0000 0.0000%.2 2 \$80.0000 0.0000%	INTERNATIONAL TRADE COMMISSION (3400)	9	\$475,507.53	1	\$0.00	0.0000%		\$0.00	0.0000% 0		\$0.00	0.0000%	0	\$0.00	0.0000%		\$0.00	0.0000%	0	\$0.00	0.0000%	0	\$0.00	0.0000%
EMALOCAMISSION (9572) 8 \$220,085.50 7 \$283,085.44 96.9222** 0 \$0.00 0,0000** 1 \$8,040.00 0,0000** 1 \$8,040.00 0,0000** 1 \$8,040.00 0,0000** 0 \$0.00 0,0000** 0	ABRIAHAM LINCOLN BICENTENNIAL COMMISSION (0938)	3		20		0.0000%						0.0000%	0			3			0			0		
S. COLIFI FOR INFERENCE (1983) 2 \$820,733.47 2 \$820,733.47 2 \$820,733.47 2 \$820,733.47 0.00000% 0 0.0000	DENALI COMMISSION (9572)	8	\$292,083.50	7	\$283,093.64	96.9222%	0	\$0.00	0.0000% 0	4	\$0.00	0.0000%	1	\$8,040.00	2.7526%	<u> </u>	\$0.00	0.0000%	3	\$2,864.00	0.9805%		\$0.00	0.0000%
\$257. B\$4.1253.	U.S. COURT OF VETERAN APPEALS (9593)	2	\$280,703.47	2	\$280,703.47	100.0000%	0	\$0.00	0.0000% 0	-	\$0.00	0.0000%	1	\$243,053.00	86.5871%		\$0.00	0.0000%	0	\$0.00	0.0000%	0	\$0.00	0.0000%
EDERAL RESERVEY SYSTEM BOARD OF GOVERNORS (9599) 3 \$150,480.00 0 50.00 0.0000% 0 50.0000% 0 50.0000% 0 50.00 0.0000% 0 50.00 0.0000% 0 50.00 0.0000% 0 50.0000% 0 50.0000% 0 50.0000% 0 50.000	(9527)	61	\$265,068.64	22	\$128,325.75	48.4123%	0	\$0.00	0.0000%	2	\$0.00	0.0000%	1	\$878.00	0.3312%)	\$0.00	0.0000%	5	\$38,316.55	14.4553%	0	\$0.00	0.0000%
ASSINGTON METROPOLITAN AREA TRANSIT ALTHORITY (4609) 1 \$44,30.0.0 1 \$44,30.0.0 1 \$54,30.0.0 1 \$50.000 \$5.0.	FEDERAL RESERVE SYSTEM, BOARD OF GOVERNORS (9559)	3	\$150,480.00	0	\$0.00	0.0000%		\$0.00	0.0000% 0		\$0.00	0.0000%	0	\$0.00	0.0000%		\$0.00	0.0000%	0	\$0.00	0.0000%		\$0.00	0.0000%
BBRATY OF CONGRESS (3000) 12 \$28,851.00 5 \$8,651.00 32.5486% 1 \$9,651.00 \$22.5486% 0 \$0.00 0.0000% 2 \$0.00 0.0000% 0 \$0.00 0.0000% 1 \$0.00 0.0000% 1 \$9,651.00 \$25.486% 0 \$0.00 0.0000% 0 \$0.00 0.0000% 0 \$0.00 0.0000% 1 \$0.00 0.0000% 0 \$0.000 0.0000% 0 \$0.00 0.0000% 0 \$0.00 0.0000% 0 \$0.00 0.0000% 0 \$0.00 0.0000% 0 \$0.00 0.0000% 0	COURT SECURITY (1025)	1	\$144,433.14	1	\$144,433.14		1	\$144,433.14		- 1	\$144,433.14		0				\$0.00		0					
FFECE OF COVERNMENT ETHICS (9549) 2 \$88,875.08 2 \$88,875.08 100,0000% 0 \$0.00 0,00	WASHINGTON METROPOLITAN AREA TRANSIT AUTHORITY (4609) LIBRARY OF CONGRESS (0300)			5			1	\$9,651.00					2						1					
SCOLAT OF APPEALS FOR THE FEDERAL CROLIT (1003) 1 \$7.600.00 1 \$5.600.00 1 \$5.600.00 10.0000% 0 \$0.00 0.0000% 0 \$0.0000% 0	OFFICE OF GOVERNMENT ETHICS (9549)	2	\$28,875.08	2	\$28,875.08	100.0000%	0	\$0.00	0.0000% 0		\$0.00	0.0000%	0	\$0.00	0.0000%		\$0.00	0.0000%	1	\$0.00	0.0000%	0	\$0.00	0.0000%
S. COLET OF MTERNATIONAL TRADE (1004) S. 84.882.20 S. 84.882.20 100.0000% 2 81.05.70 24.7974% 0 80.00 0.0000% 0 80.00 0.0000% 0 80.00 0.0000% 3 84.882.20 100.0000% 0 80.00 0.	FEDERAL MINE SAFETY AND HEALTH REVIEW COMMISSION (9504)			1									0						0					
EDERAL PURIL DEFENDERS (1923) 1 \$1.494.23 0 \$5.0.0 0.0000% 0 \$5.0.0 0.00000% 0 \$5.0.0 0.00000% 0 \$5.0.0 0.0000% 0 \$5.0.0 0.00	U.S. COURT OF APPEALS FOR THE FEDERAL CIRCUIT (1003) U.S. COURT OF INTERNATIONAL TRADE (1004)	3		3									0)			3					
EDERAL MEDIATION AND CONCILATION SERVICE (8300) 1 \$0.00 1 \$0.00 1 \$0.00 0 \$0.000 % 0 \$0.00 0 \$0.000 % 0 \$0.00	FEDERAL PUBLIC DEFENDERS (1023)	1	\$1,494.23	0	\$0.00	0.0000%		\$0.00	0.0000% 0	0	\$0.00	0.0000%	0	\$0.00	0.0000%)	\$0.00	0.0000%	0	\$0.00	0.0000%	0	\$0.00	0.0000%
#ERAGENYCOUNCL (NT HE HOMELESS (4895) 1 80.00 0 50.00 0.0000 % 0 80.0000 % 0 80.00 0.0000 % 0 80.00 0.0000 % 0 80.00 0.0000 % 0 80.00 0.0000 % 0 80.00 0.0000 % 0 80.00 0.0000 % 0 80.000 0.0000 % 0 80.000 0.0000 % 0 80.0000 % 0 80.0000 % 0 80.000 % 0 80.0000 % 0		1		1			1						0						1			1		
NTED STATES INFORMATION AGENCY (6700) 1 \$0.000 1 \$0.000 0 \$0.000 0 0 0.0000 % 0 \$0.00 0.0000 % 0 \$0.00 0.0000 % 0 \$0.00 0.0000 % 1 \$0.00 0.0000 % 0 \$0.00 0.0000 %	INTERAGENCY COUNCIL ON THE HOMELESS (4865)	1		0			0						0)			0			0		
otal [5,469,766 [8340,212,001,110.44 [3,330,826 [877,670,193,958.17] [22,82994, [269,215 [822,990,411,137.29 [6,7577%] 89,017] [812,478,606,432.50 [3,6679%] [429,728 [86,748,070,953.87] [2.5714%] [72,556 [82,959,810,185.99] [0.8700%] [459,162 [811,616,080,319.49] [3,4144%] [157,705 [87,162,086,648.55] [2.1052%]	UNITED STATES INFORMATION AGENCY (6700)	1	\$0.00	1	\$0.00	0.0000 %	0	\$0.00	0.0000 % 0		\$0.00	0.0000 %	0	\$0.00	0.0000 %		\$0.00	0.0000 %		\$0.00	0.0000 %	0	\$0.00	0.0000 %
	Total	5,469,786	\$340,212,001,110.44	3,330,826	\$77,670,193,958.17	22.8299%	269,215	\$22,990,411,137.29	6.7577% 89,	017	\$12,478,606,432.50	3.6679%	429,728	\$8,748,070,953.87	2.5714%	72,556	\$2,959,810,185.99	0.8700%	459,162	\$11,616,080,319.4	9 3.4144%	157,705	\$7,162,086,648.55	2.1052%

This is a Department level report that displays Small Business data for a specified date range by Funding Agency.

Data for this report is calculated as follows:

Total Small Business Eligible Actions: This column is an aggregation of Number of Actions, after exclusions are applied.

Total Small Business Eligible Dollars: This column is an aggregation of Dollars Obligated, after exclusions are applied.

Small Business Actions: This column is an aggregation of Number of Actions when the "Contracting Officer's Business Size Selection is equal to "Small Business." Small Business Bollars: This column is an aggregation of Dollars Obligated when the Contracting Officer's Business Size Selection is equal to "Small Business." Small Business Percentage of Dollars Obligated: This column is computed a follows: Small Business Delars/Total Business Eligible Business Eligible Delars.

Small Disadvantaged Business Actions: This column is an aggregation of Number of Actions when the 'Contracting Officer's Business Size Selection' is equal to 'Small Business' AND the vendor's business type is SDB or 8(a). Small Businessing Business Business: This column is an aggregation of Dollars Obligated when the 'Contracting Officer's Business Size Selection' is equal to 'Small Business' AND the vendor's business type is SDB or 8(a). Small Businessing Business Position Size Business Size Selection' is equal to 'Small Business' AND the vendor's business Size Selection' is equal to 'Small Business' AND the vendor's business Size Selection' is equal to 'Small Business' AND the vendor's business Size Selection' is equal to 'Small Business' AND the vendor's business Size Selection' is equal to 'Small Business' AND the vendor's business Size Selection' is equal to 'Small Business' AND the vendor's business Size Selection' is equal to 'Small Business' AND the vendor's business Size Selection' is equal to 'Small Business' AND the vendor's business Size Selection' is equal to 'Small Business' AND the vendor's business Size Selection' is equal to 'Small Business' AND the vendor's business Size Selection' is equal to 'Small Business' AND the vendor's business Size Selection' is equal to 'Small Business' AND the vendor's business' AND the vendor's business Size Selection' is equal to 'Small Business' AND the vendor's business' AND the

8(a) Procedure Actions: This column is an aggregation of Number of Actions when the "Type of Set Aside" is one of the following values: 8(a) Sole Source, 8(a) Competed, 8(a) HUBZone. 8(a) Procedure Dollars: This column is an aggregation Dollars Chiligated when "Type of Set Aside is one of the following values: 8(a) Sole Source, 8(a) Competed, 8(a) HUBZone. 8(a) Procedure Pollars: That Short Business Edgible Dollarises Edgible Edgible Dollarises Edgible Dollarises Edgible Dollarises Edgible Dollarises Edgible Dollarises Edgible Dollarises E

Veteran Owned Small Business Actions: This column is an aggregation of Number of Actions when the 'Contracting Officer's Selection of Business Size' is equal to 'Small Business AND the vendor's business type is Veteran Owned.

Veteran Owned Small Business Dollars: This column is an aggregation of Dollars Obligated when the 'Contracting Officer's Selection of Business Size is equal to 'Small Business' AND the vendor's business type is Veteran Owned.

Veteran Owned Small Business Percentage of Dollars Obligated: This column is computed as follows: Veteran Owned Small Business Dollars: Small Business Percentage of Dollars Obligated: This column is computed as follows: Veteran Owned Small Business Dollars Total Small Business Percentage of Dollars Obligated: This column is computed as follows: Veteran Owned Small Business Dollars: Small Business Percentage of Dollars Obligated: This column is computed as follows: Veteran Owned Small Business Dollars: This column is an aggregation of Number of Actions When the Contracting Officer's Selection of Business Size is equal to 'Small Business' AND the vendor's business type is Veteran Owned.

Veteran Owned Small Business Percentage of Dollars Obligated: This column is an aggregation of Number of Percentage of Number of Number of Percentage of Number of Numb

Service Disabled Veteran Owned Small Business Actions: This column is an aggregation of Number of Actions when the "Contracting Officer's Selection of Business Size" is equal to "Small Business" AND the vendor's business type is Service Disabled Veteran Owned.

Service Disabled Veteran Owned Small Business Distances Business Size of Distances Size of Distances Size of Search Contracting Officer's Selection of Business Size is equal to "Small Business" AND the vendor's business type is Service Disabled Veteran Owned.

Service Disabled Veteran Owned Small Business Precreatings of Distances Distances Distances Distances English Distances

Women Owned Small Business Actions: This column is an aggregation of Number of Actions when Contracting Officer's Selection of Business (Sax' is equal to "Small Business" AND the vendor's business type is Women Owned Amall Business Delars: This column is an aggregation of Dollars Obligated when the 'Contracting Officer's Selection of Business Size' is equal to "Small Business" AND the vendor's business type is Women Owned Women Owned Small Business Dollars: This column is an aggregation of Dollars Obligated. This column is an aggregation of Dollars Obligated in Small Business Size is equal to "Small Business Size" is equal to "Small Business" AND the vendor's business bype is Women Owned Owned Small Business Size is equal to "Small Business" and "Small Business Small Business

Certified HLEZone Small Business Actions: This column is an aggregation of Number of Actions when the 'Contracting Officer's Selection of Business Size' is equal to "Small Business" AND the vendor's business type is HLEZone Certified.

Certified HLEZone Small Business Dollars: This column is an aggregation of Dollars Obligated when the when Contracting Officer's Selection of Business Date is equal to "Small Business FAD" the vendor's business type is Certified HLEZone.

Certified HLEZone Small Business Proceinage of Dollars Obligated: This column is computed as tollows: Certified HLEZone Small Business Display: Total Small Business (Epidiple Dollars.

- 8(a) procedures calculations include delivery orders issued against an IDV where the IDV type set aside is 8(a) competed, 8(a) sole source, or (8(a) with HUBZone. For DoD, NASA, and United States Coast Guard, Historically Black Colleges or Universities (HBCU) and Minority Institutions (MI) are included in the Small Disadvan

The following (goaling) exclusions apply to the Small Business Goaling Report

- Javits-Wagner-O'Day Program (JWOD, Sheltered Workshop): Awards that have a contractor with a CCR based Sheltered Workshop designation Flag equal to "Y" are excluded. UNCOR: Exclude the UNCOR DUNS numbers specified in the APPENDIX A.

- UNLOUN: Exclusion the UNLOUN LINES numbers appendix in the APPENDIX A.
 American Institute in Takens: Awards with the American Institute in Takens designated as the contractor for the award and determined by a DUNS number of 1161174503.
 Contracts performed outside of the United States. Awards performed outside of the US are designated when the country in the place of performance is NOT the United States.
 Acquisitions by agencies on behalf of foreign governments or entitles or international organizations: Awards in which the contract for foreign entity is yes are excluded from the report.
 Contracts funded predominately with agency generated sources. Accordingly, the following Federal Government agencies are excluded:
- FDIC. 5100
- Postal Service, 1800 Bureau Of Engraving And Printing, 2041
- United States Mint 2044
- United States Mint, 2044 Office Of The Comptroller Of The Currency, 2046 Office Of Thrift Supervision, 2047 Transportation Security Administration, 6965; 7013 Federal Aviation Administration, 6920

- Tennessee Valley Authority 6400
- Administrative Office of the US Courts, 1027 Architect of the Capitol, 0100
- Bankruptcy Courts, 1021
- Datinguicy Courts, 1021 Central Intelligence Agency, 5600 Congressional Budget Office, 0800 Court Services and Offender Supervision Agency, 9594 Pretrial Services Agency, 959P
- Federal Judicial Center, 1028
- Overseas Private Investment Corporation, 7100
 Supreme Court of US, 1001
 US Courts of Appeals-Judicial Circuits, 1002
 US District and Territorial Courts, 1012

- Contracts awarded for the Defense Commissary Agency, (Awards with a Reason Not Competed value of "RES" for Resale). Product Service codes for Leases in the format X***. Product Service codes for Littles \$112 (Electric).

- Tricare DODAAC H94002. (based on Contracting Office Code)
- Grants, Credit Cards, Personal Service Contracts that are issued under 5U.S.C.3109 (FAR Part 37). SF 281 data is not included in this report

APPENDIX A - List of DLINS - LINICOR/Federal Prison Industries

014723167 177021870

025866133 178845053 027435366 183606490

042811430 185501798 056435894 185930542 057272486 187651752

060771920 199234480

068638951 618879423

072724859 622178747 075399977 624770475

085119121 626627459

086854069 626979314

088695218 794034553 096356964 801970971 098736291 801977273

103385519 801983800

118882161 801984964 126924018 801991969

127300429 883387995 127607732 932169972

120704260 032703250

147374714 933631806 148033947 933631814

148071236 933631939 152000998 942195132 161114251

Appendix: Total Federal Views

Procurement History by Quarter Actions

This report provides total actions for procurement actions for each FY quarter for the fiscal year 2006 and the ten previous fiscal years. Beginning in FY 2004 these action counts began to include individual actions that in previous years were reported as summary contract actions. Only awards (Delivery/Task Order, Purchase Order, Definitive Contract, and BPA Call) in final status are included in the report. NASA-specific award types such as Intragovernmental, Cooperative Agreement, Grant for Research, Funded Space Act Agreement, and Training Grant are not included in the report. Indefinite Delivery Vehicle Awards (IDVs) are not included in this report, but delivery orders and BPA Calls placed against IDVs are included.

Procurement History by Quarter Dollars

This report provides the total dollars obligated for each FY quarter for the fiscal year 2006 and the ten previous fiscal years. Beginning in FY 2004 these dollars amounts began to include individual actions that in previous years were reported as summary contract actions. Only awards (Delivery/Task Order, Purchase Order, Definitive Contract, and BPA Call) in final status are included in the report. NASA-specific awards such as Intragovernmental, Cooperative Agreement, Grant for Research, Funded Space Act Agreement, and Training Grant are not included in the report. Indefinite Delivery Vehicle awards (IDVs) are not included in this report, but delivery orders and BPA Calls placed against IDVs are included.

Small Business Ownership Report – Number of New Businesses by Ethnic Group
This report provides the total number of *new business actions* [contractors registered in Central
Contractor Registry (CCR) for the first time in FY 2006 for Department of Defense Agencies and
Civilian Agencies for the following categories:

Columns

- Women-Owned Small Business Firms Awards made to Women-owned businesses determined by the Contracting Officer to be a "Small Business" for this procurement.
- Women-Owned Small Disadvantaged Business Firms Awards made to Women-owned businesses that are also Small Disadvantaged Business firms, determined by the Contracting Officer to be a "Small Business" for this procurement.
- Small Disadvantaged Business Firms Awards made to Small Disadvantaged Business firms determined by the Contracting Officer to be a "Small Business" for this procurement.

Each of these categories is combined with one of the ethnic groups listed below and limited to businesses that registered in the Central Contractor Registry in the Fiscal Year 2006.

- Asian-Indian American Contracts with Socio Economic indicator as Asian-Indian American.
- Asian-Pacific American Contracts with Socio Economic indicator as Asian-Pacific American.
- Black American Contracts with Socio Economic indicator as Black American.
- Hispanic American Contracts with Socio Economic indicator as Hispanic American.
- Native American Contracts with Socio Economic indicator as Native American.
- No Representation Contracts with Socio Economic indicators other than those listed above.

New businesses are defined as contractors registered in the Central Contractor Registry for the first time in the fiscal year 2006.

Beginning in FY 2004 these action counts and dollars began to include individual actions that in previous years were reported as summary contract actions.

This report is limited to awards (Delivery/Task Order, Purchase Order, Definitive Contract and BPA Call) in final status. NASA specific award types such as Intragovernmental, Cooperative Agreement, Grant for Research, Funded Space Act Agreement, and Training Grant are not included in the report. Indefinite Delivery Vehicle Awards (IDVs) are not included in this report, but delivery orders and BPA Calls placed against IDVs are included.

Small Business Ownership Report – Number of New Businesses by Department
This report displays the same information as the "Small Business Ownership Report – Number
of New Businesses by Ethnic Group" report, broken down by US Government Department
rather than ethnic group.

Columns

- Women-Owned Small Business Firms Awards made to Women-owned businesses determined by the Contracting Officer to be a "Small Business" for this procurement.
- Women-Owned Small Disadvantaged Business Firms Awards made to Women-owned businesses that are also Small Disadvantaged Business firms, determined by the Contracting Officer to be a "Small Business" for this procurement.
- Small Disadvantaged Business Firms Awards made to Small Disadvantaged Business firms determined by the Contracting Officer to be a "Small Business" for this procurement.

Each of these categories is combined with one of the federal government departments and limited to businesses that registered in the Central Contractor Registry in the Fiscal Year 2006.

Rows

Federal Government Departments

New businesses are defined as the contractors registered in the Central Contractor Registry for the first time in the Fiscal Year 2006.

Beginning in FY 2004 these action counts and dollars began to include individual actions that in previous years were reported as summary contract actions.

This report is limited to awards (Delivery/Task Order, Purchase Order, Definitive Contract and BPA Call) in final status. NASA specific award types such as Intragovernmental, Cooperative Agreement, Grant for Research, Funded Space Act Agreement, and Training Grant are not included in the report. Indefinite Delivery Vehicle Awards (IDVs) are not included in this report, but delivery orders and BPA Calls placed against IDVs are included.

Note: Some departments and agencies may have an unusually high number of businesses considered to be doing business with the Federal government for the first time because this report shows businesses registering with the Central Contractor Registry (CCR) for the first time. FY2004 was the first year in which businesses were required to register in CCR to be eligible to get government contracts. Previously, some Federal organizations had not required contractors to register with CCR in order to do business.

Report on Method of Awards – Small Business

This report provides total actions and total dollars obligated to Small Businesses for federal government department in the following three competition categories:

- Non Competitive Awards with Extent Competed as 'Not available for competition' or 'Not Competed' or 'Follow on to competed action' or 'Non competitive Delivery Order'
- Restricted Competition Extent Competed is "Full and Open after Exclusion of Sources."
- *Unrestricted Competition* Extent competed as 'Full and Open Competition' or 'Full and Open Competition after exclusion of sources' or 'Competed under SAT'

A S*mall business* is a business determined by the Contracting Officer to be a "Small Business" for this procurement.

Beginning in FY 2004 these action counts and dollars began to include individual actions that in previous years were reported as summary contract actions.

This report is limited to awards (Delivery/Task Order, Purchase Order, Definitive Contract, and BPA Call) in final status. NASA-specific awards such as Intragovernmental, Cooperative Agreement, Grant for Research, Funded Space Act Agreement, and Training Grant are not included in the report. Indefinite Delivery Vehicle Awards (IDVs) are not included in this report, but delivery orders and BPA Calls placed against IDVs are included.

Report on Method of Awards – Small Disadvantaged Business

The report provides, by federal government department, the total actions and total dollars obligated to Small disadvantaged businesses in the following three competition categories:

- Non Competitive Awards with Extent Competed as "Not available for competition," or "Not Competed," or "Follow on to competed action," or "Non competitive Delivery Order."
- Restricted Competition Extent Competed is "Full and Open after Exclusion of Sources."
- *Un-restricted Competition* Extent competed as 'Full and Open Competition' or 'Full and Open Competition after exclusion of sources' or 'Competed under SAT'

A Small Disadvantaged Business is a business determined by Contracting Officer to be a Small Disadvantaged Business" for this procurement.

Beginning in FY 2004 these action counts and dollars began to include individual actions that in previous years were reported as summary contract actions.

This report is limited to awards (Delivery/Task Order, Purchase Order, Definitive Contract, and BPA Call) in final status. NASA-specific awards such as Intragovernmental, Cooperative Agreement, Grant for Research, Funded Space Act Agreement, and Training Grant are not included in the report. Indefinite Delivery Vehicle Awards (IDVs) are not included in this report, but delivery orders and BPA Calls placed against IDVs are included.

Contract Actions by Dollar Value

The report provides total actions and total Dollars Obligated for transactions having dollars obligated amounts in the following dollar ranges: (1) \$ 0 to \$25,000; (2) between \$25,000 and \$100,000; (3) between \$100,000 and \$1,000,000 and (4) greater than or equal to \$1,000,000.

Beginning in FY 2004 these action counts and dollars began to include individual actions that in previous years were reported as summary contract actions.

This report is limited to awards (Delivery/Task Order, Purchase Order, Definitive Contract, and BPA Call) in final status. NASA-specific awards such as Intragovernmental, Cooperative Agreement, Grant for Research, Funded Space Act Agreement, and Training Grant are not included in the report. Indefinite Delivery Vehicle Awards (IDVs) are not included in this report, but delivery orders and BPA Calls placed against IDVs are included.

Contract Dollars by Executive Departments and Agencies

This report displays the total dollars obligated for the Department of Defense and ten Civilian Agencies for Fiscal Year 2006.

Beginning in FY 2004 these action counts and dollars began to include individual actions that in previous years were reported as summary contract actions. Summary contract data was reported by the Department of Agriculture and Veterans Affairs. The other agencies on this chart reported all contract actions individually. If summary data had been reported individually the ranks for these two agencies would have been higher.

This report is limited to awards (Delivery/Task Order, Purchase Order, Definitive Contract and BPA Call) in final status. NASA-specific awards such as Intragovernmental, Cooperative Agreement, Grant for Research, Funded Space Act Agreement, and Training Grant are not included in the report. Indefinite Delivery Vehicle Awards (IDVs) are not included in this report, but delivery orders and BPA Calls placed against IDVs are included.

Procurements Performed Outside U.S. and U.S. Territories by Continent

This report displays the total dollars obligated for contracts performed outside of the U.S (and U.S territories) for the Fiscal Year 2006 by continent or major island group.

The report excludes contracts with Place of Performance in the U.S., country codes belonging to the U.S territories: American Samoa, Federated States / Micronesia, Guam, Northern Mariana Islands, Marshall Islands, Palau, Puerto Rico, U.S. Minor Outlying Islands, and U.S. Virgin Islands and where Place of Performance is not reported.

Beginning in FY 2004 these action counts and dollars began to include individual actions that in previous years were reported as summary contract actions.

This report is limited to awards (Delivery/Task Order, Purchase Order, Definitive Contract, and BPA Call) in final status. NASA-specific awards such as Intragovernmental, Cooperative Agreement, Grant for Research, Funded Space Act Agreement, and Training Grant are not included in the report. Indefinite Delivery Vehicle Awards (IDVs) are not included in this report, but delivery orders and BPA Calls placed against IDVs are included.

Research and Development – Summary by R&D Category

This report displays the total actions and dollars obligated in Fiscal Year 2006 for R&D categories which are Product and Service Codes (PSC) starting with the letter A.

Beginning in FY 2004 these action counts and dollars began to include individual actions that in previous years were reported as summary contract actions.

This report is limited to awards (Delivery/Task Order, Purchase Order, Definitive Contract, and BPA Call) in final status. NASA-specific awards such as Intragovernmental, Cooperative Agreement, Grant for Research, Funded Space Act Agreement, and Training Grant are not included in the report. Indefinite Delivery Vehicle Awards (IDVs) are not included in this report, but delivery orders and BPA Calls placed against IDVs are included.

Other Services and Construction – Summary by Service Category

This report displays the total actions and total dollars obligated in Fiscal Year 2006 for "Other Services and Construction" categories (PSC codes starting with B, C, D, F, G, H, J, K, L, M, N,P, Q, R, S, T, U, V, W, X, Y, or Z).

Beginning in FY 2004 these action counts and dollars began to include individual actions that in previous years were reported as summary contract actions.

This report is limited to awards (Delivery/Task Order, Purchase Order, Definitive Contract, and BPA Call) in final status. NASA-specific awards such as Intragovernmental, Cooperative Agreement, Grant for Research, Funded Space Act Agreement, and Training Grant are not included in the report. Indefinite Delivery Vehicle Awards (IDVs) are not included in this report, but delivery orders and BPA Calls placed against IDVs are included.

Supplies and Equipment – Summary by PSC Group

This report displays the total actions and total dollars obligated in Fiscal Year 2006 for supplies and equipments.

Beginning in FY 2004 these action counts and dollars began to include individual actions that in previous years were reported as summary contract actions.

This report is limited to awards (Delivery/Task Order, Purchase Order, Definitive Contract, and BPA Call) in final status. NASA-specific awards such as Intragovernmental, Cooperative Agreement, Grant for Research, Funded Space Act Agreement, and Training Grant are not included in the report. Indefinite Delivery Vehicle Awards (IDVs) are not included in this report, but delivery orders and BPA Calls placed against IDVs are included.

North American Industry Classification System Code – Summary by NAICS Group This report provides the total actions and total dollars obligated in fiscal year 2006 by NAICS code categories using the first two positions of the NAICS code.

Beginning in FY 2004 these action counts and dollars began to include individual actions that in previous years were reported as summary contract actions.

This report is limited to awards (Delivery/Task Order, Purchase Order, Definitive Contract, and BPA Call) in final status. NASA-specific awards such as Intragovernmental, Cooperative Agreement, Grant for Research, Funded Space Act Agreement, and Training Grant are not included in the report. Indefinite Delivery Vehicle Awards (IDVs) are not included in this report, but delivery orders and BPA Calls placed against IDVs are included.

Note: Actions are calculated to the nearest whole percent and dollars to the nearest 100th of a percent.

Small Business Goaling Report

This report displays goaling data for Federal government departments' awards to small businesses in fiscal year 2006.

Exclusions: The Small Business Administration has specified that the following types of transactions shall be excluded from the Small Business Goaling Report.

- Awards to JWOD organizations, previously known as Sheltered Workshops.
- Awards to Federal Prison Industries also known as UNICOR.
- Awards to the American Institute in Taiwan (DUNS number 161174503)
- Contracts awarded and performed outside of the United States.
- Acquisitions by agencies on behalf of foreign governments or entities, or international organizations.
- Contracts funded by agencies using non-appropriated funds following or not required by the FAR or DFARS to report to FPDS-NG. In general, these Federal Government agencies are excluded:
 - o FDIC, 5100
 - o Postal Service, 1800
 - Bureau of Engraving and Printing, 2041
 - o United States Mint, 2044
 - Office of the Comptroller of the Currency, 2046
 - o Office of Thrift Supervision, 2047
 - o Transportation Security Administration, 6965; 7013
 - Federal Aviation Administration, 6920
 - Tennessee Valley Authority, 6400
 - o Administrative Office of the US Courts, 1027
 - Architect of the Capitol, 0100
 - Bankruptcy Courts, 1021
 - o Central Intelligence Agency, 5600
 - o Congressional Budget Office, 0800
 - Court Services and Offender Supervision Agency, 9594
 - Pretrial Services Agency, 959P
 - o Federal Judicial Center, 1028
 - Overseas Private Investment Corporation, 7100
 - Supreme Court of the US, 1001
 - o US Courts of Appeals Judicial Circuits, 1002
 - US District and Territorial Courts, 1012
- Contracts awarded for Defense Commissary Agency (DeCA) are excluded because they are buying for a commissary for resale.
- Awards where Reason Not Competed is Resale.

Category DefinitionsThe following are the definitions of the categories; all exclude the categories listed above:

Total Astions and Dall	Total Actions and Dallace to a today
Total Actions and Dollars	Total Actions and Dollars for federal government departments for the fiscal year 2006.
Small Business Concerns	Awards are included in the Small Business category when the Contracting Officer's selection of Business Size is Small Business.
Small Disadvantaged Business Concerns (SDB)	Awards are included when the vendor is listed in the Central Contractor Registry as either a small disadvantaged business or as an 8(A) firm.
	For DoD, NASA, and the United States Coast Guard, Historically Black Colleges or Universities (HBCU) and Minority Institutions (MI) are also included in the Small Disadvantaged Business Program goaling category.
8(a) Contractors	Awards are included in the 8(a) Program small business goaling category when the Type of Set Aside used is one of: 8(a) Sole Source or 8(a) Competed or 8(a) with HUBZone.
Other SDB Contractors	Awards to Small Disadvantaged Businesses that are not 8(a) Businesses.
HUBZONE Small Businesses	Awards to HUBZone small businesses where the Contracting Officer's Business Size selection is Small Business and the vendor is designated as a HUBZone business in the Central Contractor Registry.
Women Owned Small Business Concerns	Awards to Women Owned Small Businesses where the Contracting Officer's Business Size selection is Small Business and the vendor is designated as a Women Owned business in the Central Contractor Registry.
Service Disabled Veteran Owned Business	Awards to Service Disabled Veteran Owned Business where the Contracting Officer's Business Size selection is Small Business and the vendor is designated as Service Disabled Veteran Owned Business in the Central Contractor Registry.