

# Federal Transition Framework (FTF) Metamodel Reference

Version 2.0 January 2008

# **Table of Contents**

1	INT	RODUCTION	1
	1.1 1.2 1.3 1.4 1.5 1.6	OVERVIEW ABOUT THE FTF PACKAGE ABOUT THIS DOCUMENT CHANGES IN THIS VERSION MAINTENANCE OF THE FTF METAMODEL. FTF CONTACT INFORMATION.	1 1 2
2	ME	FAMODEL OVERVIEW	3
	2.1 2.2 2.3 2.4	KEY METAMODEL CONCEPTS  FTF CROSS-AGENCY INITIATIVES (CAIS)  FTF LAYERS  COMMON OBJECT ATTRIBUTES	3 3 6
3	FTF	METAMODEL ELEMENTS BY LAYER	7
	3.1 3.2 3.3 3.4 3.5 3.6 3.7	INITIATIVE LAYER STRATEGY AND PERFORMANCE LAYER BUSINESS LAYER DATA LAYER SERVICE COMPONENT LAYER TECHNOLOGY LAYER OTHER TYPES	9 11 13 17 19
Δ	PPFNI	DIX A: DOCUMENTING THE ETE METAMODEI	23

### 1 Introduction

#### 1.1 OVERVIEW

The Federal Transition Framework (FTF) provides clear and consistent information to describe government-wide IT policy objectives and cross-agency initiatives.

The FTF does not create IT policy. It provides a simple structure to organize and publish existing information to:

- Enhance the quality and consistency of information on cross-agency initiatives
- Increase the level and speed of adoption of cross-agency initiatives
- Improve the overall effectiveness and efficiency of IT investments and programs related to cross-agency initiatives.

#### 1.2 ABOUT THE FTF PACKAGE

Three documents are provided to describe the content and structure of the Federal Transition Framework and how it should be used:

- FTF Usage Guide: Provides guidance to agency decision-makers and crossagency stakeholders on how to apply and extend the FTF. This is the first document to read when starting to learn about the FTF and how it should be used.
- FTF Catalog: Provides a written description and information references for cross-agency initiatives included in the FTF.
- FTF Metamodel Reference: Provides information on the internal structure of the FTF. This document is provided as a technical reference for architects.

#### 1.3 ABOUT THIS DOCUMENT

This document is a companion to the FTF Catalog. The Metamodel Reference describes the structure of the FTF, including the types of information contained within the FTF and the relationships among these types. These structural aspects of the FTF are known as a metamodel. This document is intended to be used by agency enterprise architects who are responsible for integrating their agency's target enterprise architecture with the FTF, and by tool vendors who intend to integrate FTF content into their EA repository and modeling products.

This document is organized into the following sections:

- Metamodel Overview: This section introduces key concepts associated with the FTF metamodel, provides an overview of the metamodel layers and explains the idea behind FTF Cross-Agency Initiatives (CAIs).
- FTF Model Elements by Layer: This section describes each metamodel element in detail. This includes all entity types, type attributes, and relationships. These elements are grouped logically into metamodel layers.

January 2008

• **Documenting the FTF Metamodel**: This appendix explains the conventions used to document the metamodel, including UML notation

#### 1.4 CHANGES IN THIS VERSION

Version 2.0 of the FTF Metamodel primarily consists of incremental changes from the previous 1.0 release. The changes can be summarized as follows:

- A new type called Deliverable has been added to the Initiative layer; it describes products generated by the cross-agency initiative of use by agencies
- A new type called Party has been added to capture organizational or personal contact information previously stored using attributes such as Contact Name, Contact Email, etc. in many other metamodel types
- More clarity about the relationship between the FTF metamodel and the FEA CRM models has been provided
- The XML Schema version of the FTF Metamodel has been redesigned to be more conformant with XMI (XML Metadata Interchange) and provide more descriptive information about relationships between objects.

# 1.5 MAINTENANCE OF THE FTF METAMODEL

The FEA PMO has partnered with the Object Management Group (OMG), a voluntary consensus standards body, to implement further refinements to the FTF Metamodel, including both UML (Unified Modeling Language) and XML Schema representations. This activity is being performed through the OMG Government Domain Task Force (GovDTF), which has established the Federal Transition Framework Metamodel Working Group. Participation in this Working Group is welcomed. For further information, please visit <a href="http://gov.omg.org/gov-wg-usgov-ftf.htm">http://gov.omg.org/gov-wg-usgov-ftf.htm</a>.

#### 1.6 FTF CONTACT INFORMATION

Email: fea@omb.eop.gov

#### 2 Metamodel Overview

#### 2.1 KEY METAMODEL CONCEPTS

In order to best understand this document, it is important to understand some of the key concepts of enterprise architecture modeling.

The metamodel defines the kinds of information recorded in the Federal Transition Framework. The kinds of data the metamodel describes are called entity types. Entity types are analogous to tables in database theory or to classes in object-oriented theory. Conceptually related entity types are grouped together into layers, described in further detail below.

Entity types represent an important concept or abstraction of the enterprise architecture; they are the "nouns". Each entity type contains one or more **attributes** describing the entity. Further, each entity type may be conceptually linked to one or more other entity types in a **relationship** of some kind. The entity types, attributes, and relationships can be represented in graphical notation using the Unified Modeling Language, as described in section 3 below. A brief overview of UML notation is provided in Appendix A.

# 2.2 FTF CROSS-AGENCY INITIATIVES (CAIS)

It is important to note the FTF does not claim to be a comprehensive representation of all common architecture elements across the Federal government. Instead, the FTF's primary focus is in organizing elements of federal cross-agency initiatives into a single, consistent and reusable architectural framework. The Federal Transition Framework version 2.0 includes a wide variety of cross-agency initiatives, including E-Government initiatives, OMB Line of Business initiatives and others.

#### 2.3 FTF LAYERS

A common characteristic of many enterprise architecture frameworks is they are organized into layers, or perspectives. The Federal Enterprise Architecture Framework Reference Models defines five layers of an enterprise architecture (Performance, Business, Data, Service Component and Technology). In addition to the five Reference Model layers, the design of the FTF also incorporates the idea of EA Cross-Agency Initiatives, described in the previous section. As such, the FTF has six layers:

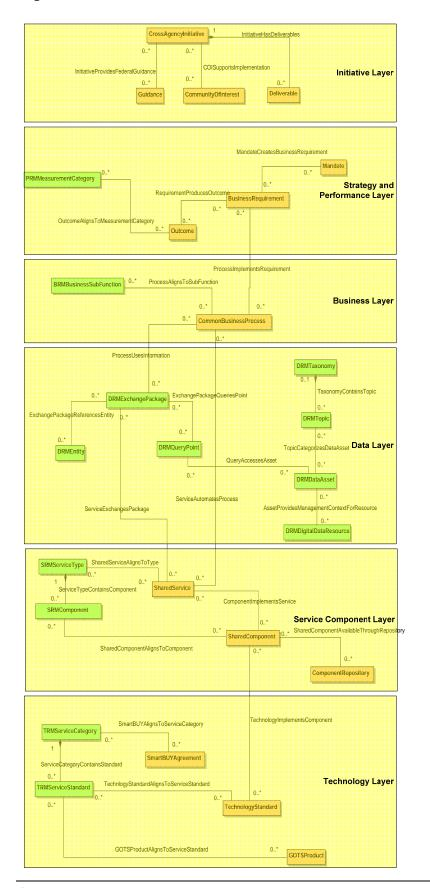
- Initiative: Describes a specific federal cross-agency initiative represented in the FTF, including initiative deliverables, approved implementation guidance for agencies and any communities of interest supporting the CAI.
- Strategy and Performance: Describes the outcomes, objectives and mandates representing the strategic goals of a given CAI, aligned to the FEA Performance Reference Model
- Business: Describes the common business processes and initiatives specific to the CAI, aligned to the FEA Business Reference Model

- Data: Describes the common information exchange packages, data repositories and standards of a given CAI, which are structured using the framework of the FEA Data Reference Model (version 2.0)
- Service Component: Describes the common shared IT services, components and component repositories specific to a given CAI, aligned to the FEA Service Component Reference Model
- Technology: Describes the common technology standards, government off-theshelf products and shared licensing opportunities specific to a given CAI, aligned to the FEA Technical Reference Model

The following diagram provides an overview of the relationships among the layers, and the entity types existing within each layer. The layers are organized from top to bottom in the order described above. Orange-colored types are those defined by the FTF; green types are defined by the FEA Consolidated Reference Model, and yellow-colored types represent person or organization types.

January 2008

Figure 1: The Federal Transition Framework



### 2.4 COMMON OBJECT ATTRIBUTES

There is a set of entity attributes common to all entity types in the FTF, with the exception of the types derived from the FEA Consolidated Reference Model, and the Party type. These attributes are:

Attribute	Туре	Description
Name	String	Instance name. Should be brief and natural, and it should uniquely identify the entity instance.
Description	String	Brief description of the entity instance
URL	String	Internet Uniform Resource Locator that provides additional information pertinent to a specific object within the FTF.

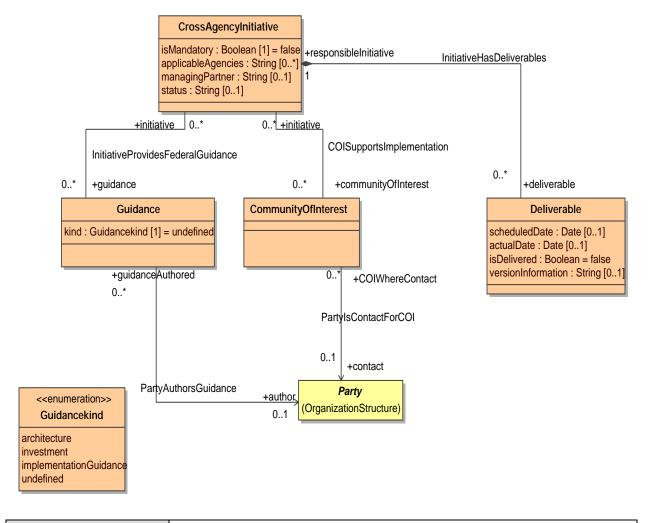
The common attributes will not be repeated in the descriptions unless there is a special provision for how the attribute is used with a particular entity.

# **3 FTF Metamodel Elements By Layer**

#### 3.1 INITIATIVE LAYER

The Initiative Layer describes important elements of common federal cross-agency initiatives including:

- The initiatives themselves
- Relevant sources of federal guidance
- Communities of interest within the Federal government providing support to agencies implementing the initiative
- Deliverables produced by the initiative that may be of value to agencies



Entity Name	Cross-Agency Initiative (CAI)
<b>Entity Description</b>	Describes a common federal initiative or IT management requirement
Relationships	Deliverable, Community of Interest, Guidance
Examples	IPv6, IT Infrastructure Optimization LOB, Grants LOB, e- Authentication Service Component
Entity Source	OMB

Unique Attributes	Туре	Description
Mandatory / Informational	True/False	Agencies are expected to incorporate the FTF Catalog content for all CAIs designated as Mandatory, providing that the CAI is relevant to the agency's lines of business (see "Applicable Agencies"), below. Non-Mandatory CAIs are designated as Informational, meaning that agencies may elect to incorporate the FTF content for that CAI into their target architectures, but are not required to do so.
Applicable Agencies	String	Describes criteria to determine which federal agencies this initiative applies to
Managing Partner	String	Name of agency responsible for managing the crossagency initiative

Entity Name	Guidance		
Entity Description	Document(s) that provide approved federal guidance to federal agencies in implementing the CAI. The source of this guidance may be OMB, the CIO Council or other designated agencies or bodies.		
Relationships	Cross-Agency Initiative, Party		
Examples	"Integrating IPv6 into Agency EA Planning" (pub. by the CIO Council)		
Entity Source	OMB, CIO Council		
Unique Attributes	Туре	Description	
Author	String	Organization responsible for producing guidance	

<b>Entity Name</b>	Deliverable		
Entity Description	Products (including documents, models, components and other architecture artifacts) published by the initiative that may be of benefit to individual agencies. This information can be used to generate a timeline view of the cross-agency initiative efforts.		
Relationships	Cross-Agency I	nitiative	
Examples	Guidance documents, architecture models, software components		
Entity Source	OMB, CIO Council		
Unique Attributes	Type	Description	
Scheduled Date	Date	Date deliverable is or was expected to be available (may be in the future)	
Actual Date	Date	Date deliverable was actually made available	
Is Delivered	Boolean	Whether deliverable is currently available for download and/or use by agencies	
Version Information	String	Current version of the deliverable	

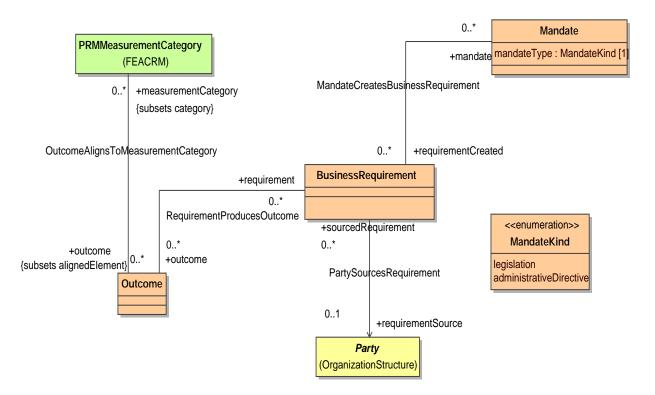
Entity Name	Community of	of Interest	
<b>Entity Description</b>	Group established within the Federal government to promote and support implementation efforts for this CAI by Federal agencies		
Relationships	Cross-Agency I	nitiative	
Examples	AIC IPv6 Worki	ng Group	
Entity Source	Any Federal ag	ency	
Unique Attributes	Туре	Description	
No additional attributes	No additional attributes		

January 2008

#### 3.2 STRATEGY AND PERFORMANCE LAYER

The Strategy and Performance Layer describes important elements of CAIs including:

- Federal mandates for IT management and specific agency requirements associated with them
- Expected performance outcomes for the initiative, linked to the FEA Performance Reference Model



<b>Entity Name</b>	PRM Measurement Category		
<b>Entity Description</b>	Provides general classifications of measurement indicators within the Performance Reference Model (PRM)		
Relationships	Outcome		
Examples	Community and	Social Services, Defense and National Security	
Entity Source	FEA Consolidated Reference Model		
Unique Attributes	Туре	Description	
No additional attributes			

Entity Name	Outcome	
Entity Description	Measurable agency performance outcome expected as a result of initiative. Performance improvements may be in the areas of business process improvements, cost savings and cost avoidance, technology implementation or other measures as enumerated within the PRM.	
Relationships	Business Requirement	
Examples	"25% improvement in vaccination delivery schedule"	
Entity Source	Cross-Agency Initiative Managing Partner	

Unique Attributes	Type	Description
No additional attributes		

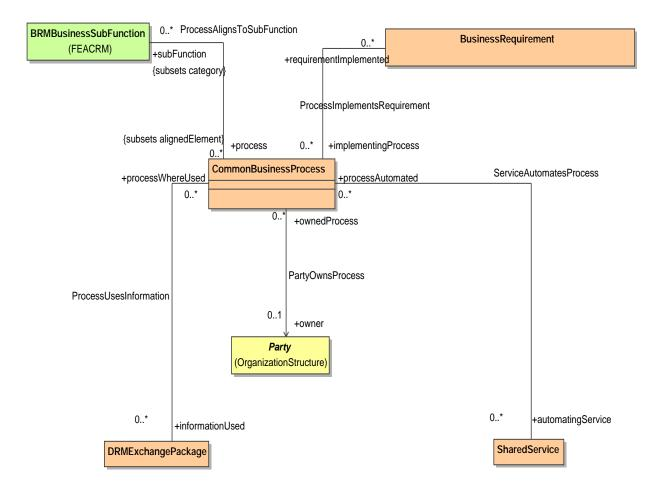
Entity Name	Mandate	
Entity Description	Federal legislation or administrative directive that serves a source for compliance requirements for Federal agencies	
Relationships	Business Requi	irement
Examples	E-Government Act, OMB Memorandum 05-22	
Entity Source	OMB, Congress, Policy Authority	
Unique Attributes	Type	Description
Туре	Enumeration	Indicates whether mandate is legislation or administrative directive

Entity Name	Business Requirement		
Entity Description	Specific agency requirement for compliance with this initiative that derives from a Mandate (see above). A Requirement describes a specific, measurable expectation for agency conformance.		
Relationships	Outcome, Mandate, Party		
Examples	"all agencies' infrastructure (network backbones) must be using IPv6, and agency networks must interface with this infrastructure, by June 30, 2008."		
Entity Source	OMB, Congress, Policy Authority		
Unique Attributes	Type	Description	
Requirement Source	String	Mandate instituting the requirement	

#### 3.3 BUSINESS LAYER

The Business Layer encompasses entities and relationships pertaining to cross-agency business activities, including:

- Common cross-agency business processes defined by the CAI for their line of business
- Linkage to the FEA Business Reference Model
- Linkage to related strategic requirements, shared services, and information exchange packages



Entity Name	BRM Business Subfunction	
<b>Entity Description</b>	Breaks a line of business down into smaller, more concrete functions	
Relationships	Common Business Process	
Examples	Public Relations, Record Retention	
Entity Source	FEA Consolidated Reference Model	
Unique Attributes	Type	Description
Number	Integer	Unique identity code assigned by FEA to each
		Subfunction

Entity Name	Common Business Process
<b>Entity Description</b>	A business process is an activity performed by agencies that yields a

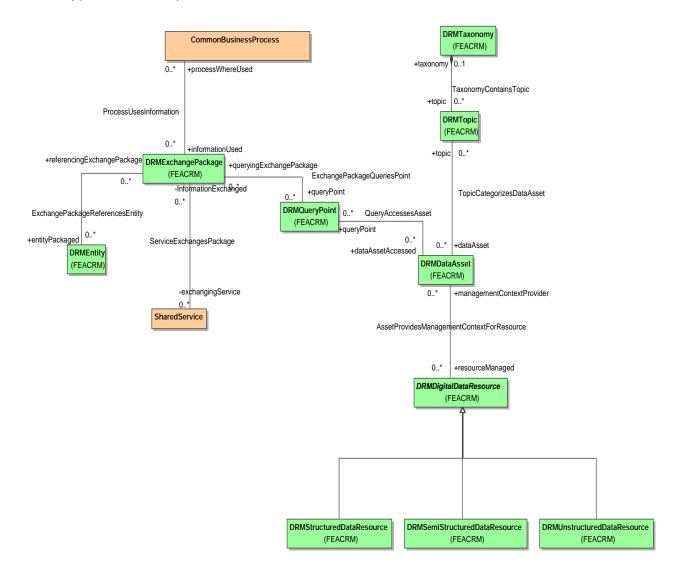
	result of measurable value to one or more stakeholders. Each BRM Business Subfunction can be further decomposed into multiple business processes	
Relationships	BRM Business Subfunction, Business Requirement, DRM Exchange Package, Shared Service	
Examples	"IPv6 Address Space Acquisition"	
Entity Source	Cross-Agency Initiative Task Force	
Unique Attributes	Type	Description
Process Owner	String	Agency formally charged with ownership of the common process

#### 3.4 DATA LAYER

The Data layer encompasses entities and relationships pertaining to data exchanged as part of a common business process, including

- Information exchange packages defining the format for data sharing
- Data resources such as databases containing common federal data
- Data taxonomies for this cross-agency initiative

All of the entity types defined within the FTF Data Layer are defined within the FEA Data Reference Model 2.0. The entity type descriptions and attributes are taken directly from the DRM. The cross-agency initiatives are responsible for creating the instances of these types for their specific initiatives.



Entity Name	DRM Taxonomy		
Entity Description	A collection of controlled vocabulary terms organized into a hierarchical structure. Taxonomies provide a means for categorizing or classifying information within a reasonably well-defined associative structure. Each term in a taxonomy is in one or more parent/child (broader/narrower) relationships to other terms.		
Relationships	DRM Topic		
Examples	A taxonomy expressed in W3C Web Ontology Language (OWL) format.		
Entity Source	FEA Data Reference Model 2.0		
Unique Attributes	Type	Description	
No additional attributes			

<b>Entity Name</b>	DRM Topic	
Entity Description	A category within a Taxonomy. A Topic is the central concept for applying context to data. For example, an agency may have a Taxonomy representing their organizational structure. In such a Taxonomy, each role in the organizational structure (e.g. CIO) represents a Topic. Topic is often synonymous with "node".	
Relationships	DRM Taxonomy, DRM Data Asset	
Examples	Country	
Entity Source	FEA Data Reference Model 2.0	
Unique Attributes	Type	Description
No additional attributes		·

Entity Name	DRM Data As	sset
Entity Description	A managed container for data. In many cases, this will be a relational database; however, a Data Asset may also be a Web site, a document repository, directory or data service.	
Relationships	DRM Topic, DRM Digital Data Resource, DRM Query Point	
Examples	Relational databases, web services, directory, document repository	
<b>Entity Source</b>	FEA Data Reference Model 2.0	
Unique Attributes	Type	Description
Туре	String	Type of Data Asset – e.g. database, Web site, registry, directory, data service, etc.
Geospatial Enabled	True/False	Designates whether or not the Data Asset supports or provides Geospatial data.

Entity Name	DRM Digital Data Resource	
Entity Description	A digital container for information, which may be stored in structured, semi-structured on unstructured forms. This type is furthers subtyped into Structured, Semi-Structured and Unstructured Data Resource, as per the DRM 2.0.	
Relationships	DRM Data Asset	
Examples	Relational databases, semi-structured data files, unstructured documents	
Entity Source	FEA Data Reference Model 2.0	
Unique Attributes	Туре	Description
Туре	Enumeration	Type of Resource – structured, semi-structured or unstructured

Entity Name	DRM Query F	Point
Entity Description	An endpoint providing an interface for accessing and querying a Data Asset. A concrete representation of a Query Point may be a specific URL at which a query Web Service may be invoked. A Query Point returns a result set specified in an Exchange Package.	
Relationships	DRM Data Asset, DRM Exchange Package	
Examples	"http://www.example.com/querypoint3"	
<b>Entity Source</b>	FEA Data Reference Model 2.0	
Unique Attributes	Type	Description
Query Languages	String	A stipulation of the query languages supported by a Query Point (e.g. SQL-92, CQL (Z39.50), XQuery, HTTP GET, etc.).

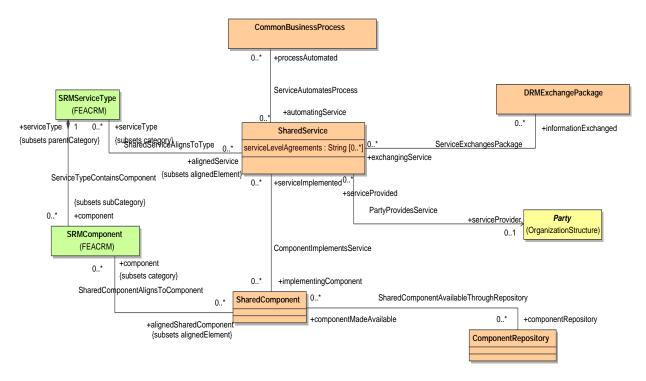
Entity Name	DRM Exchange Package	
Entity Description	A description of a specific recurring data exchange between a supplier and a consumer. An Exchange Package contains information (metadata) relating to the exchange (such as Supplier ID, Consumer ID, validity period for data, etc.), as well as a reference to the Payload (message content) for the exchange. An Exchange Package can also be used to define the result format for a query accepted and processed by a Query Point in a data sharing scenario.	
Relationships	Common Business Process, DRM Entity, DRM Query Point, Shared Service	
Examples	Electronic Healthcare Record	
Entity Source	FEA Data Reference Model 2.0	
Unique Attributes	Type Description	
Classification	String	The security classification for an Exchange Package.
Frequency	String	The frequency at which the exchange occurs

Entity Name	DRM Entity	
Entity Description	An abstraction for a person, place, object, event, or concept described (or characterized) by common Attributes. For example, "Person" and "Agency" are Entities. An instance of an Entity represents one particular occurrence of the Entity, such as a specific person or a specific agency.	
Relationships	DRM Exchange Package	
Examples	Person, Agency	
Entity Source	FEA Data Reference Model 2.0	
Unique Attributes	Туре	Description
No additional attributes	-	·

#### 3.5 SERVICE COMPONENT LAYER

The Service Component Layer encompasses entities and relationships pertaining to shared IT services and components utilized by the CAI, including

- Shared IT services (e.g., Grants.gov)
- Potentially shareable service components (e.g., e-Authentication)
- Relevant Federal repositories of components for this CAI (e.g., Core.gov)



Entity Name	SRM Service Type		
Entity Description	Defines the second level of detail describing a business-oriented		
Littly Description	service		
Examples	Tracking and Workflow, Routing and Scheduling		
Relationships	SRM Component, Shared Service		
Entity Source	FEA Consolidated Reference Model		
Unique Attributes	Type Description		
No additional attributes	-	•	

Entity Name	SRM Compoi	nent
<b>Entity Description</b>	A self contained business process or service with predetermined functionality exposed through a business or technology interface	
Relationships	SRM Service Type, Shared Component	
Examples	Process Tracking, Case Management, Conflict Resolution	
Entity Source	FEA Consolidated Reference Model	
Unique Attributes	Type	Description
No additional attributes	-	·

Entity Name	Shared Service	
Entity Description	Shared services are federal e-government implementations such as Line of Business Centers of Excellence or other services shared across multiple agencies	
Relationships	SRM Service Type, Common Business Process, DRM Exchange Package, Party, Shared Component	
Examples	HR Centers of Excellence	
Entity Source	Line of Business or E-Government Initiative	
Unique Attributes	Type	Description
Service Level	String	Description of service level agreements established
Agreements		for this service
Service Provider	String	Name of organization providing the shared service

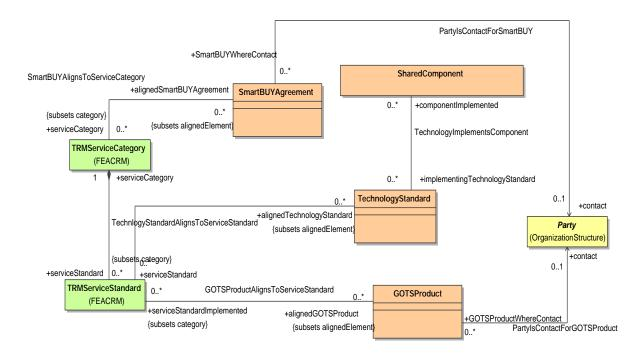
Entity Name	Shared Component		
<b>Entity Description</b>	Logical "building blocks" of a shared service		
Relationships	SRM Component, Component Repository		
Examples	e-Authentication		
Entity Source	Line of Business or E-Government Initiative		
Unique Attributes	Туре	Description	
No additional attributes			

Entity Name	Component Repository		
<b>Entity Description</b>	Online service hosting components for reuse by federal agencies		
Relationships	Shared Component		
Examples	CORE.gov		
Entity Source	Line of Business or E-Government Initiative		
Unique Attributes	Type	Description	
No additional attributes	-	·	

#### 3.6 TECHNOLOGY LAYER

The Technology Layer encompasses entities and relationships pertaining to common Federal technology infrastructure elements, including:

- Technology specifications, including NIST standards and approved industry standards
- Government off-the-shelf (GOTS) applications
- Approved SmartBUY licensing agreements for this CAI



Entity Name	TRM Service Category		
Entity Description	Used to classify lower levels of technologies, standards, and specifications in respect to the business or technology function they serve		
Relationships	TRM Service Standard, SmartBUY Agreement		
Examples	Access Channels, Service Transport		
Entity Source	FEA Consolidated Reference Model		
Unique Attributes	Туре	Description	
No additional attributes		•	

Entity Name	TRM Service Standard		
Entity Description	Used to define the standards and technologies supporting the Service		
	Category		
Relationships	TRM Service C	ategory, Technology Standard, GOTS Product	
Examples	Web Browser, Wireless/PDA		
Entity Source	FEA Consolidated Reference Model		
Unique Attributes	Type	Description	
No additional attributes			

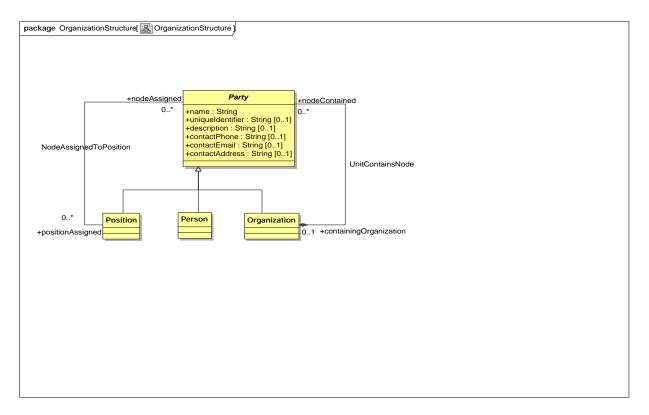
Entity Name	Technology Standard	
Entity Description	Approved federal technologies, standards, and specifications in respect to the business or technology function they serve	
Relationships	TRM Service Standard, Shared Component	
Examples	NIST Standards, Voluntary Consensus Standards	
<b>Entity Source</b>	OMB	
Unique Attributes	Type	Description
No additional attributes		

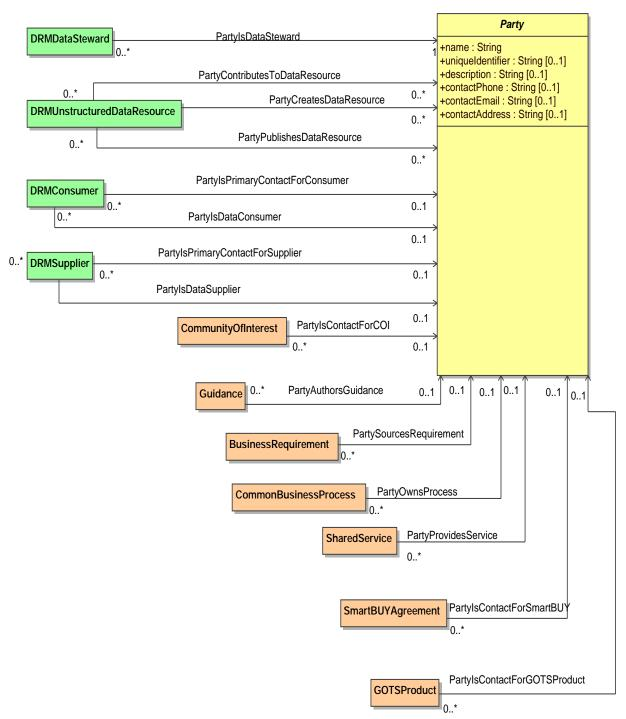
Entity Name	GOTS Product		
Entity Description	Government off-the-shelf technology products agencies can utilize without the payment of license fees. Note: the inclusion of a GOTS product within the FTF does not mandate agencies adopt this product or prefer it to a commercial product (unless otherwise specified); it merely indicates a product is available for usage by agencies should they elect to do so		
Relationships	TRM Service Standard, Party		
Examples	e-CPIC		
Entity Source	Any Federal agency		
Unique Attributes	Type	Description	
No additional attributes	-	·	

Entity Name	SmartBUY Agreement	
Entity Description	Government-wide blanket purchase agreement for specific vendors	
	approved under the OMB SmartBUY program	
Relationships	TRM Service Category, Party	
Examples	Prosight, Oracle	
Entity Source	OMB	
Unique Attributes	Type	Description
No additional attributes		

#### 3.7 OTHER TYPES

One additional type has been added to the FTF Metamodel to represent persons and organizations consistently as entities within the metamodel. This type is known as Party:





	1	
Entity Name	Party	
<b>Entity Description</b>	Person or organization associated with some other type defined in the FTF metamodel	
Examples	John Smith, Bureau of Industry	
Entity Source	OMB	
Unique Attributes	Type	Description
Contact Phone	String	Individual contact for agreement
Contact E-Mail	String	E-mail address of contact
Contact Address	String	Individual contact for community

# **Appendix A: Documenting the FTF Metamodel**

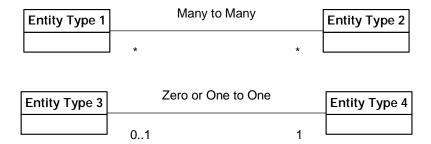
The metamodel diagrams below follow Unified Modeling Language (UML) standard. Here are a few notes on the UML notation.

 Entity types (classes) are shown as rectangles. Attributes are listed inside the rectangles.

Entity Type 5

-Attribute 1 : Date
-Attribute 2 : Boolean
-/Derived Attribute : String

Relations (associations) are shown as lines; Relationship multiplicity, i.e., one-to-many, many-to-many, etc. is shown with a cardinality symbol at each end of a relationship. Cardinality can be shown as a range ("0..1"), a number ("1"), or as "\*" meaning "0 or many".



 An aggregation is a one-to-many relationship. It uses the symbol of a line with a diamond in the aggregate end. A black diamond represents containment which is a strict "part-of" relationship. An open diamond is the general aggregation, which allows aggregates to share elements.

