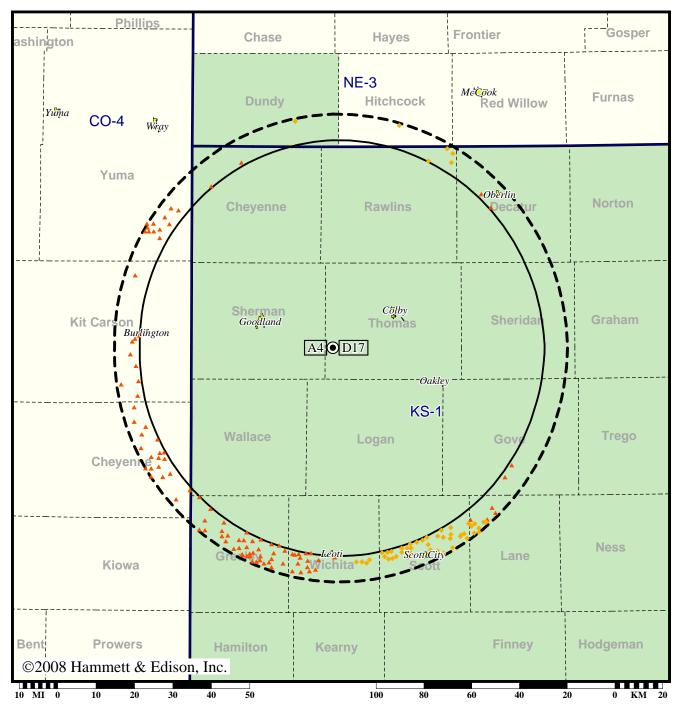
TV Station KLBY • Analog Channel 4, DTV Channel 17 • Colby, KS

Expected Change In Coverage: Granted Construction Permit

CP (solid): 625 kW ERP at 223 m HAAT, Network: ABC vs. Analog (dashed): 100 kW ERP at 226 m HAAT, Network: ABC

Market: Wichita-Hutchinson, KS



(no symbol) No change in coverage

Coverage lost but still served by same network

Coverage lost and no other service by same network

KLBY

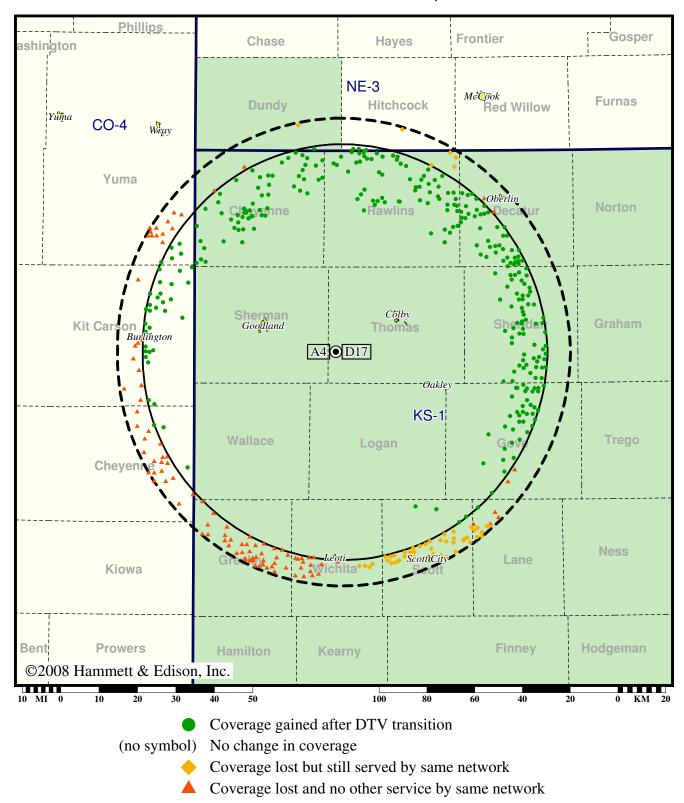
Population Receiving Analog Service	33,302
Population Receiving Digital Service	36,957
The following statistics pertain only to the the analog service contour:	e area outside
Analog Population Losing Service	2,003
Population Gaining Digital Service	0
Net Gain	-2 003

TV Station KLBY • Analog Channel 4, DTV Channel 17 • Colby, KS

Expected Change In Coverage: Granted Construction Permit

CP (solid): 625 kW ERP at 223 m HAAT, Network: ABC vs. Analog (dashed): 100 kW ERP at 226 m HAAT, Network: ABC

Market: Wichita-Hutchinson, KS



KLBY

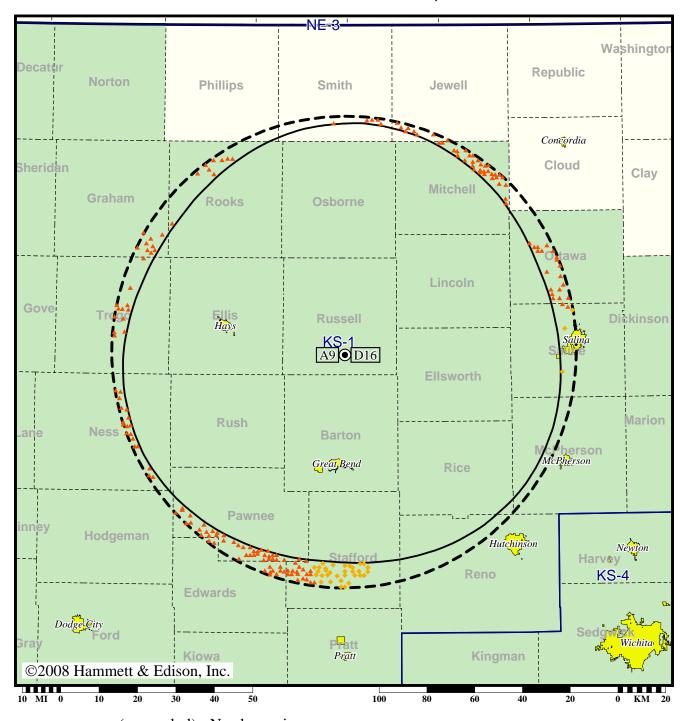
Population Receiving Analog Service	33,302
Population Receiving Digital Service	36,957
Analog Population Losing Service	2,238
Population Gaining Digital Service	5,893
Net Gain	3,655

TV Station KOOD • Analog Channel 9, DTV Channel 16 • Hays, KS

Expected Change In Coverage: Licensed Operation

Licensed (solid): 496 kW ERP at 304 m HAAT, Network: PBS vs. Analog (dashed): 316 kW ERP at 332 m HAAT, Network: PBS

Market: Wichita-Hutchinson, KS



(no symbol) No change in coverage

Coverage lost but still served by same network

Coverage lost and no other service by same network

KOOD

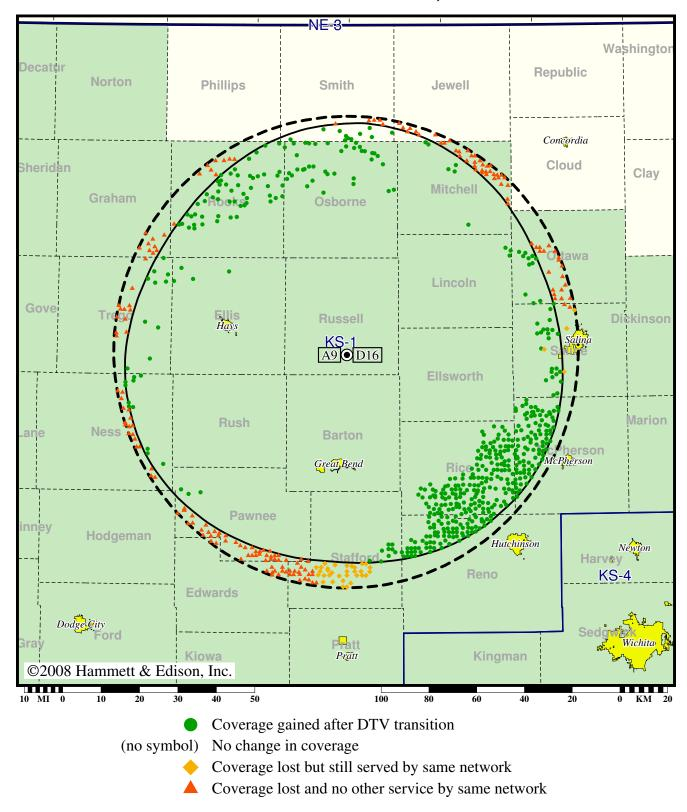
Population Receiving Analog Service	111,901
Population Receiving Digital Service	117,398
The following statistics pertain only to the the analog service contour:	area outside
Analog Population Losing Service	•
Population Gaining Digital Service	0
Net Gain	-4 812

TV Station KOOD • Analog Channel 9, DTV Channel 16 • Hays, KS

Expected Change In Coverage: Licensed Operation

Licensed (solid): 496 kW ERP at 304 m HAAT, Network: PBS vs. Analog (dashed): 316 kW ERP at 332 m HAAT, Network: PBS

Market: Wichita-Hutchinson, KS



KOOD

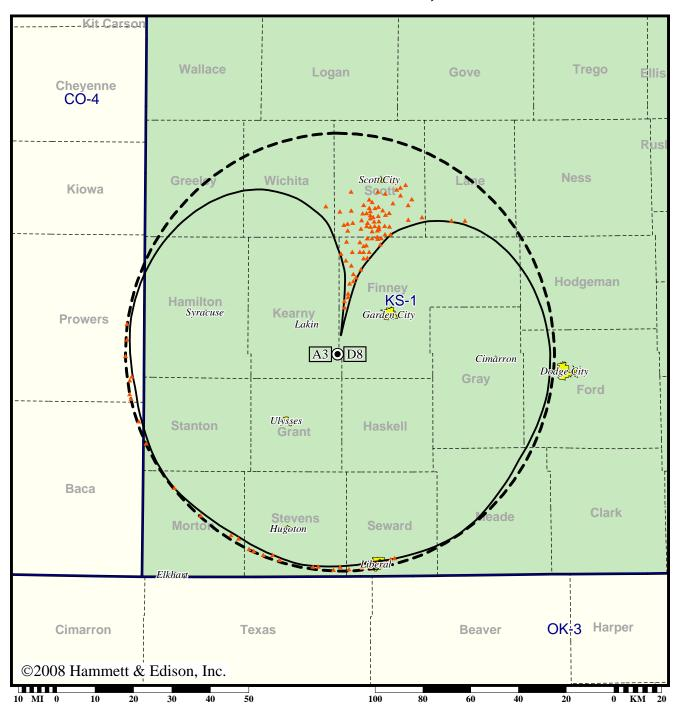
Population Receiving Analog Service	111,901
Population Receiving Digital Service	117,398
Analog Population Losing Service	4,835
Population Gaining Digital Service	10,332
Net Gain	5,497

TV Station KSWK • Analog Channel 3, DTV Channel 8 • Lakin, KS

Expected Change In Coverage: Licensed Operation

Licensed (solid): 33.0 kW ERP at 153 m HAAT, Network: PBS vs. Analog (dashed): 100 kW ERP at 171 m HAAT, Network: PBS

Market: Wichita-Hutchinson, KS



(no symbol) No change in coverage

Coverage lost after DTV transition

KSWK

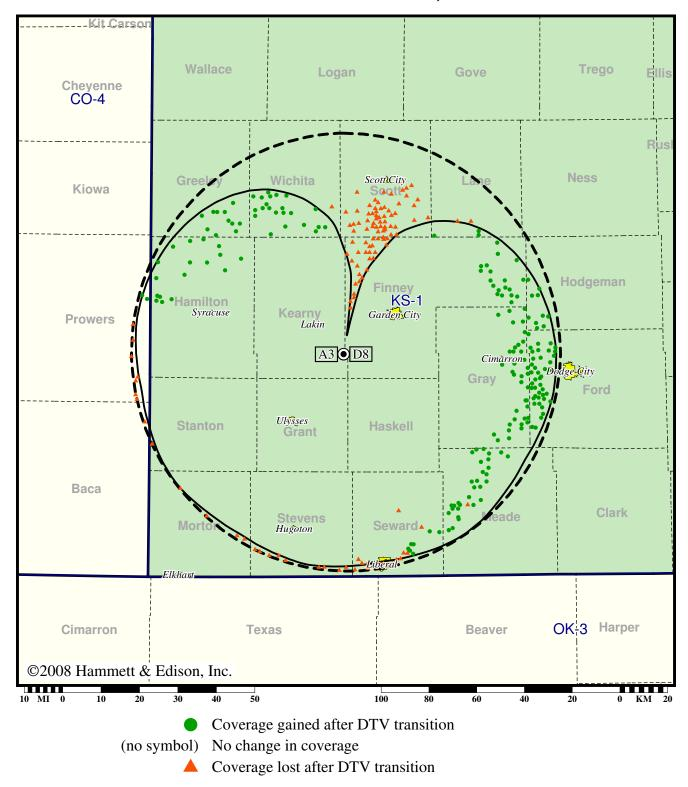
Population Receiving Analog Service	88,560
Population Receiving Digital Service	81,153
The following statistics pertain only to the the analog service contour:	e area outside
Analog Population Losing Service	9,952
Population Gaining Digital Service	0
Net Gain	-9 952

TV Station KSWK • Analog Channel 3, DTV Channel 8 • Lakin, KS

Expected Change In Coverage: Licensed Operation

Licensed (solid): 33.0 kW ERP at 153 m HAAT, Network: PBS vs. Analog (dashed): 100 kW ERP at 171 m HAAT, Network: PBS

Market: Wichita-Hutchinson, KS



KSWK

Population Receiving Analog Service	88,560
Population Receiving Digital Service	81,153
Analog Population Losing Service	10,163
Population Gaining Digital Service	2,756
Net Gain	7.407