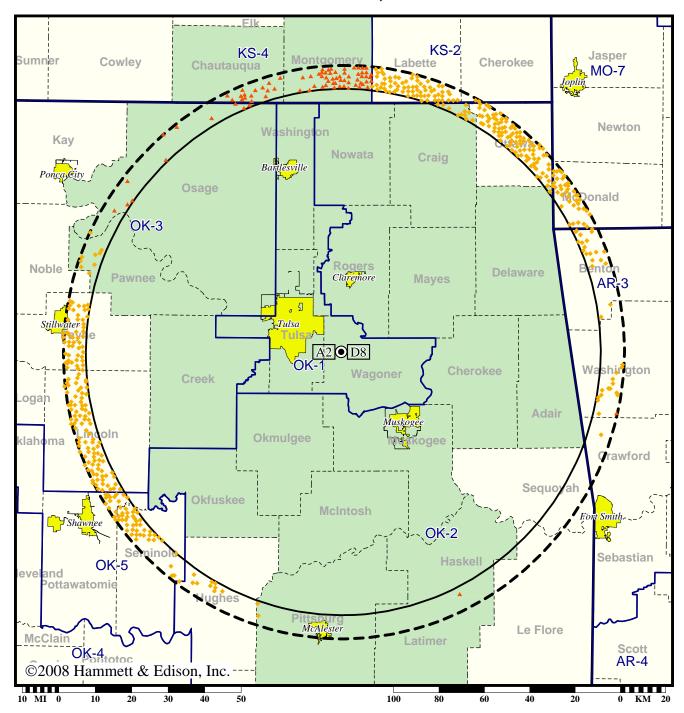
TV Station KJRH • Analog Channel 2, DTV Channel 8 • Tulsa, OK

Expected Change In Coverage: Granted Construction Permit

CP (solid): 15.9 kW ERP at 572 m HAAT, Network: NBC vs. Analog (dashed): 100 kW ERP at 558 m HAAT, Network: NBC

Market: Tulsa, OK



(no symbol) No change in coverage

Coverage lost but still served by same network

Coverage lost and no other service by same network

KJRH

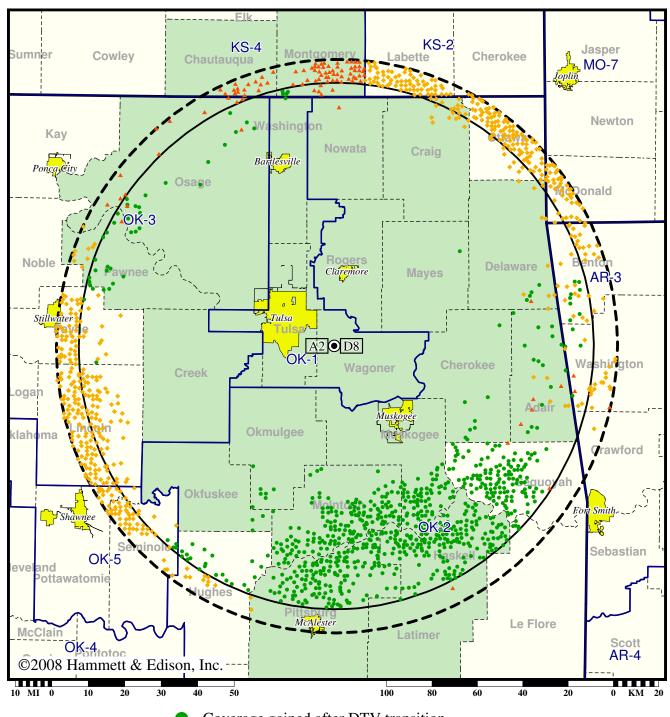
| Population Receiving Analog Service | 1,268,641 |
|--|-----------------|
| Population Receiving Digital Service | 1,265,261 |
| The following statistics pertain only to the analog service contour: | ne area outside |
| Analog Population Losing Service | 44,762 |
| Population Gaining Digital Service | 0 |
| Net Gain | -44 762 |

TV Station KJRH • Analog Channel 2, DTV Channel 8 • Tulsa, OK

Expected Change In Coverage: Granted Construction Permit

CP (solid): 15.9 kW ERP at 572 m HAAT, Network: NBC vs. Analog (dashed): 100 kW ERP at 558 m HAAT, Network: NBC

Market: Tulsa, OK



Coverage gained after DTV transition

(no symbol) No change in coverage

• Coverage lost but still served by same network

▲ Coverage lost and no other service by same network

KJRH

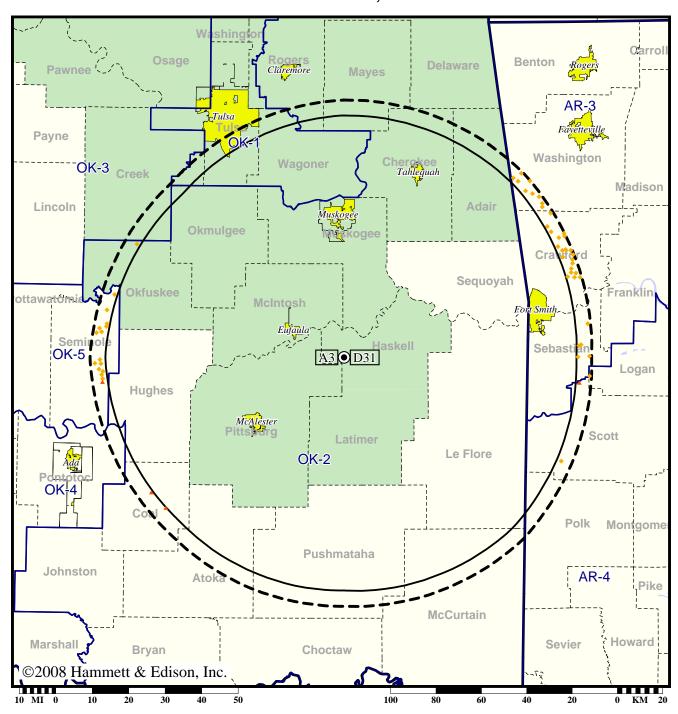
| Population Receiving Analog Service | 1,268,641 |
|--------------------------------------|-----------|
| Population Receiving Digital Service | 1,265,261 |
| Analog Population Losing Service | 56,258 |
| Population Gaining Digital Service | 52,878 |
| Net Gain | 3.380 |

TV Station KOET • Analog Channel 3, DTV Channel 31 • Eufaula, OK

Expected Change In Coverage: Licensed Operation

Licensed (solid): 1000 kW ERP at 364 m HAAT, Network: PBS vs. Analog (dashed): 100 kW ERP at 399 m HAAT, Network: PBS

Market: Tulsa, OK



(no symbol) No change in coverage

Coverage lost but still served by same network

Coverage lost and no other service by same network

KOET

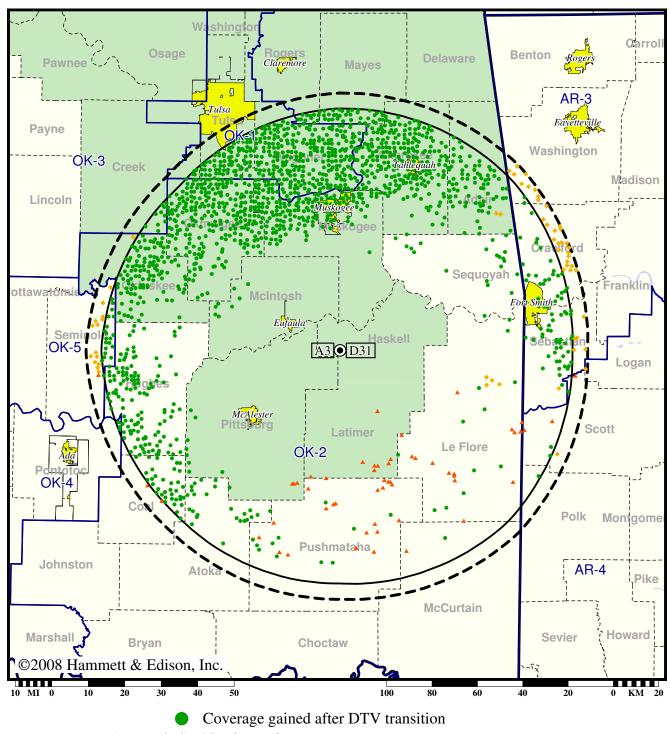
| Population Receiving Analog Service | 336,015 |
|--|--------------|
| Population Receiving Digital Service | 582,884 |
| The following statistics pertain only to the the analog service contour: | area outside |
| Analog Population Losing Service | 5,294 |
| Population Gaining Digital Service | 0 |
| Net Gain | -5 294 |

TV Station KOET • Analog Channel 3, DTV Channel 31 • Eufaula, OK

Expected Change In Coverage: Licensed Operation

Licensed (solid): 1000 kW ERP at 364 m HAAT, Network: PBS vs. Analog (dashed): 100 kW ERP at 399 m HAAT, Network: PBS

Market: Tulsa, OK



(no symbol) No change in coverage

Coverage lost but still served by same network

▲ Coverage lost and no other service by same network

KOET

| Population Receiving Analog Service | 336,015 |
|--------------------------------------|---------|
| Population Receiving Digital Service | 582,884 |
| Analog Population Losing Service | 9,586 |
| Population Gaining Digital Service | 256,455 |
| Net Gain | 246,869 |